Auction-Based Ex-Post-Payment Incentive Mechanism Design for Horizontal Federated Learning with Reputation and Contribution Measurement

Jingwen Zhang, Yuezhou Wu and Rong Pan

Abstract

Federated learning trains models across devices with distributed data, while protecting the privacy and obtaining a model similar to that of centralized ML. A large number of workers with data and computing power are the foundation of federated learning. However, the inevitable costs prevent selfinterested workers from serving for free. Moreover, due to data isolation, task publishers lack effective methods to select, evaluate and pay reliable workers with high-quality data. Therefore, we design an auction-based incentive mechanism for horizontal federated learning with reputation and contribution measurement. By designing a reasonable method of measuring contribution, we establish the reputation of workers, which is easy to decline and difficult to improve. Through reverse auctions, workers bid for tasks, and the task publisher selects workers by combining reputation and bid price. With the budget constraint, winning workers are paid based on performance. We prove that our mechanism satisfies the individual rationality of the honest workers, budget feasibility, truthfulness, and computational efficiency. The experimental results show its effectiveness compared to the benchmarks.

1 Introduction

Federated learning (FL) is a novel machine learning framework that uses distributed data and trains models across devices [Yang *et al.*, 2019a]. Everyone keeps the data locally, and trains a global model collaboratively without sharing data but only sharing the model's parameters. FL effectively breaks down data silos, makes full use of everyone's storage and computing capabilities, and satisfies privacy protection, data security, and government laws. FL is used in banking [Yang *et al.*, 2019b], healthcare [Dayan *et al.*, 2021], transportation [Liu *et al.*, 2020], etc. Researches on FL mainly focus on privacy protection [So *et al.*, 2020], heterogeneity [Wang *et al.*, 2020a], communication efficiency [Chen *et al.*, 2021], etc., where workers voluntarily participate in FL. However, due to the inevitable costs, self-interested workers will not serve for free. Moreover, due to data isolation, the publisher cannot know the worker's data quality and reliability. It is impractical to require workers to report these truthfully. Therefore, task publishers lack the means to select as many high-quality workers as possible. In addition, even if workers are selected and rewarded, allocating rewards fairly remains a great challenge. This requires designing an effective method for measuring the contribution, quantifying the performance and reflecting the nature of workers.

We designed a reverse auction-based ex-post-payment incentive mechanism for horizontal federated learning with reputation and contribution measurement to motivate more workers and help publishers to select, evaluate, and pay workers rationally. By designing a reasonable contribution measurement method, we establish the reputation of workers. Reputation can indirectly reflect the quality and reliability of workers. Through the reverse auction, workers submit bid prices. Because of their pricing power, workers are motivated. The publisher selects workers with a high reputation and low bid price and pays them according to their performance. The contributions of the paper can be summarized as follows.

- We propose a method of contribution measurement.
- We have established a reputation system. The reputation is easy to decline and difficult to improve.
- Combining reputation and auction, we propose a mechanism to select workers and pay based on performance.
- We prove that our mechanism satisfies individual rationality of the honest workers, budget feasibility, truthfulness, and computational efficiency. The experimental resultse demonstrate its effectiveness.

The rest of the paper is organized as follows. Section 2 introduces related work. Section 3 describes the system model and problem definition. Section 4 designs the mechanism in detail. Section 5 conducts theoretical analysis and Section 6 shows the simulation results.

2 Related Work

Shapley Value (SV) is used to measure the contribution of workers [Wei *et al.*, 2020]. SV is approximated by group testing [Liu *et al.*, 2021] or sampling [Wang *et al.*, 2020b], which still takes a long time. The local model accuracy is indirectly or directly as the contribution [Nishio *et al.*, 2020],

but it cannot express their mutual influence. The similarity or distance of model parameters is used for contribution measurement [Xu and Lyu, 2021], which may make the reputation of high-quality workers low. Zhang et al. [2021b] leverages contributions to update workers' reputations. Kang et al. [2019] proposes a subjective logic model, combining local and recommended opinions to calculate reputation. Zhao et al. [2020] sets an initial reputation. When submitting a useful model, reputation increases by 1, otherwise, decreases by 1. However, the granularity of reputation is large and lacks discrimination. Le et al. [2021] uses reverse auction to help task publishers select workers to maximize social welfare. Zeng et al. [2020] proposes a multi-directional auction mechanism that takes resource differences into account. Le et al. [2020] adoptes a random reverse auction mechanism to minimize social costs. Sarikaya and Ercetin [2019] model the interaction between workers and the publisher as a Stackelberg game to motivate and coordinate each worker. Kang et al. [2019] uses contract theory to design an incentive mechanism. Workers with different data quality choose a contract item to maximize their utilities. These papers determine workers' rewards before the task and do not consider that the workers might not work according to the claimed plan.

3 System Model and Problem Definition

3.1 System Model

A federated learning system consists of a task publisher and lots of workers. Workers are users or companies of smart devices with data. They are independent and non-colluding, wanting to participate in FL tasks to obtain profits. Their accumulated reputation Re_i is public, but the data quality, quantity, and task cost c_i are private. The task publisher with a budget of B releases a task to recruit workers. His data serves as the test set and validation set. The interaction between the publisher and the workers is modeled as a reverse auction. The worker *i* submits the sealed bid price b_i . Since workers are rational, and follow the strategy to maximize their utilities, the bid price b_i may not be equal to the true cost c_i . The publisher obtains the accumulated reputation of each worker and selects the worker combining the bid price. Then the FL task starts. In each global round, the publisher checks the quality of each local model and measures each worker's contribution. Finally, the publisher calculates the internal reputation of the winning worker *i*, updates his accumulated reputation, and pays p_i . Figure 1 describes the detailed process.

3.2 **Problem Definition**

To select more high-quality workers to obtain a higher-quality model with a limited budget, it is necessary to design an incentive mechanism $\mathbb{M}(\mathbf{f}, \mathbf{p})$, including a selection mechanism \mathbf{f} and a payment mechanism \mathbf{p} . Suppose the selected workers form the set S. The utility u_i of the worker *i* is

$$u_i = \begin{cases} 0, & i \notin S, \\ p_i - c_i, & i \in S. \end{cases}$$
(1)

Since the budget is limited, $\sum_{i \in S} p_i \leq B$ need to be satisfied. The publisher wants to select as many high-quality workers as

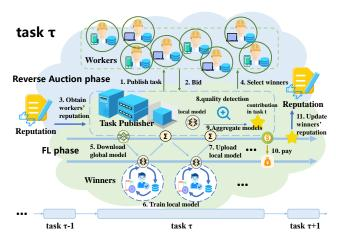


Figure 1: System Model

possible. Since the accumulated reputation indirectly reflects quality, we model the publisher's utility as $\mathcal{U} = \sum_{i \in S} Re_i$. The goal of our mechanism is to maximize \mathcal{U} by determining the winning worker set S while satisfying the following four economic properties. *Individual Rationality of the Honest Workers*: Honest workers have non-negative utility. *Budget Feasibility*: The total payment cannot exceed the budget. *Computational Efficiency*: The time complexity of the mechanism is polynomial. *Truthfulness*: Reporting true cost can maximize the utility of the worker.

4 Mechanism Design

4.1 Contribution Measurement

An intuitive method to measure the contribution is to evaluate the performance of the local model on the validation set, such as accuracy and loss [Lyu et al., 2020]. However, it is not fair, because the prediction difficulty of different validation samples is different. The prediction difficulty of a certain validation sample is low when many workers predict it correctly. Even if one of the workers is removed, the global model is still very likely to predict it correctly. The value of this sample being correctly predicted is relatively small. On the contrary, when a sample is difficult to predict, the workers who can correctly predict it are more important in this sample. The value of this sample being correctly predicted is relatively large. Therefore, the sample that is more difficult to predict is given a larger weight, and the contribution of workers is according to their performance on the weighted samples. Directly leveraging accuracy as worker contribution is equivalent to assigning equal weight to each validation sample, which may lack fairness. Our contribution measurement is divided into two steps. First, determine the weight of each sample, and then evaluate the worker's performance on the weighted sample. The weight of the validation sample is determined by the predictive ability of all workers, and the predictive ability is determined by the probability that the predicted result is the true label. The probability that the worker i in the worker set U correctly predicts the sample j in the validation set D is $P_{i,j}$, then the weight of the sample j is

$$w_{j} = \frac{\sum_{i \in U} -\ln P_{i,j}}{\sum_{i \in U} \sum_{j \in D} -\ln P_{i,j}}.$$
 (2)

Taking $P_{i,j}$ as the performance of worker *i* on sample *j*, the contribution of worker *i* is computed by

$$contrib_i = \sum_{j \in D} P_{i,j} w_j.$$
(3)

The above is the contribution of worker i in a global round. Denote the contribution of the worker i in the round t as $contrib_i^t$, and standardized it by $contrib_i^t = \frac{contrib_i^t}{\max_{k \in U}(contrib_k^t)}$. The contribution $contrib_i$ of worker i to the task is calculated by $contrib_i = \frac{\sum_{t \in T} contrib_i^t}{|\mathcal{T}|}$, where \mathcal{T} is all global rounds that worker i participated in.

4.2 Reputation Modeling

Reputation is a rating of the quality and reliability of workers, allowing publishers to select high-quality workers. First, we model the reputation of a worker in a certain task as internal reputation and then integrate the reputation in all historical tasks as the accumulated reputation. The internal reputation represents the performance of the worker in the current task, which is related to his contribution and the quality detection of his local model. We use the method proposed by Zhang [2021a] to check the quality of the local model. The loss of the global model in the validation set when the worker *i* participates and does not participate in the model aggregation is l and l_{-i} respectively. Set a predefined threshold $\delta = -0.005$, if $\Delta l_i = l_{-i} - l \geq \delta$, worker *i* passes the detection, and only the passed local model can participate in the model aggregation. To model the internal reputation, we introduce the trustworthiness $trust_i$ of worker *i*, which indicates the degree of acceptance of his local model. $trust_i$ is the output of the Gompertz function, and the input is shown in Eq. (4), where n_i^{pass} and n_i^{fail} are the number of times that the worker *i* passed and failed the detection, respectively, and $\theta \in (0, 0.5)$ is a predefined parameter, meaning that more attention is paid to failing the detection. We set $\theta = 0.4$.

$$x_i = \frac{\theta \cdot n_i^{pass} - (1 - \theta) \cdot n_i^{fail}}{\theta \cdot n_i^{pass} + (1 - \theta) \cdot n_i^{fail}}.$$
(4)

The Gompertz function is a growth curve, suitable for modeling the trust of individual interactions [Zhang *et al.*, 2021a]. The Gompertz function is described as $y = a \exp(b \exp(c \cdot x))$, where *a*, *b*, and *c* are parameters, *x* is input, and *y* is output. We set a = 1, b = -1, c = -5.5. The trustworthiness of worker *i* is $trust_i = \exp(-\exp(-5.5x_i))$. Then, combine the $contrib_i \in [0, 1]$ and $trust_i \in [0, 1]$ of the worker *i* in the task τ to obtain his internal reputation $re_i^{\tau} \in [0, 1]$. Omit the superscript τ without confusion, as

$$re_i = contrib_i \cdot trust_i \tag{5}$$

The accumulated reputation Re_i^{τ} of the worker *i* is derived from the internal reputation of all historical tasks. The newer the internal reputation, the more it reflects the nature of the worker. Thus using the moving average method to model the accumulated reputation of workers i, as shown in the Eq. (6), where α is the attenuation coefficient and the weight of the latest internal reputation.

$$Re_i^{\tau} = \alpha \cdot re_i^{\tau} + (1 - \alpha) \cdot Re_i^{\tau - 1}.$$
 (6)

When workers perform good tasks continuously, their accumulated reputation should gradually increase slightly. Once a bad task is done, their accumulated reputation should immediately drop significantly. Therefore, we consider the number of consecutive good and bad tasks and the latest internal reputation as factors to dynamically determine the attenuation coefficient α . The related concepts are defined below.

Definition 1 (Honest worker, Dishonest worker). *If a winning worker's internal reputation in the current task is not less than his accumulated reputation beforehand, then he is called an honest worker, otherwise, a dishonest worker.*

Definition 2 (Number of consecutive good tasks). From the initial task or the last bad task to the present, the number of tasks where worker *i* continuously performs honestly is called the number of consecutive good tasks n_i^+ , which satisfies

$$n_i^+ = \begin{cases} 0, & re_i^\tau < Re_i^{\tau-1}, \\ n_i^+ + 1, & re_i^\tau \ge Re_i^{\tau-1}. \end{cases}$$
(7)

Definition 3 (Number of consecutive bad tasks). From the initial task or the last good task to the present, the number of tasks where worker i continuously performs dishonestly is called the number of consecutive bad tasks n_i^- , which is

$$n_{i}^{-} = \begin{cases} 0, & re_{i}^{\tau} \ge Re_{i}^{\tau-1}, \\ n_{i}^{-} + 1, & re_{i}^{\tau} < Re_{i}^{\tau-1}. \end{cases}$$
(8)

Honest performance will slightly increase accumulated reputation, while dishonest performance will greatly reduce it. That is, the smaller re_i^{τ} , the greater α . We introduce $h(re^{\tau})$ to represent the influence of re^{τ} on α . $h(re^{\tau})$ is the decreasing function of $re^{\tau} \in [0, 1]$ and ensure that when $Re_i^{\tau-1} = Re_j^{\tau-1}$ and ignore the number of consecutive good and bad tasks, if $re_i^{\tau} > re_j^{\tau}$, then $Re_i^{\tau} > Re_j^{\tau}$. To determine the form of $h(re^{\tau})$, we make the difference between Re_i^{τ} and Re_j^{τ} , as shown in Eq. (9). Since $Re_i^{\tau-1} = Re_j^{\tau-1}$, the two are abbreviated as $Re^{\tau-1}$.

$$Re_i^{\tau} - Re_j^{\tau} = (h(re_i^{\tau})re_i^{\tau} - h(re_j^{\tau})re_j^{\tau}) - (h(re_i^{\tau}) - h(re_j^{\tau}))Re^{\tau}.$$
(9)

To satisfy $Re_i^{\tau} > Re_j^{\tau}$, only $h(re_i^{\tau})re_i^{\tau} - h(re_j^{\tau})re_j^{\tau} > 0$ is required, meaning that $q(re^{\tau}) = h(re^{\tau})re^{\tau}$ is an increasing function of re^{τ} . Based on the above analysis, $h(re^{\tau})$ is

$$h(re^{\tau}) = -\frac{19}{10\pi} \arctan(\frac{10re^{\tau}}{\pi}) + 1.$$
 (10)

With the same other factors, the more the number of consecutive good tasks, the higher the accumulated reputation. That is, when $re_i^{\tau} \ge Re_i^{\tau-1}$, the larger n_i^+ , the smaller the weight of $Re_i^{\tau-1}$. We introduce $g(n^+)$ to represent the influence of n_i^+ on $(1 - \alpha)$. $g(n^+)$ is the decreasing function of n^+ . With the same other factors, the more the number of consecutive bad tasks, the lower the accumulated reputation. That is, when $re_i^{\tau} < Re_i^{\tau-1}$, the larger n_i^{-} , the smaller the weight of $Re_i^{\tau-1}$. For simplicity, we also leverage $g(n^-)$ to represent the influence of n^- on $(1 - \alpha)$. g(n) satisfies g(n) > 0, and has its upper and lower bounds. When $n^+ = 0$ or $n^- = 0$, it does not affect $(1 - \alpha)$, so g(0) = 1 must be satisfied. And when n^+ or n^- grows, g(n) tends to a certain value but not 0. We set g(n) to be

$$g(n) = \frac{2(1 - \beta_2)}{1 + \exp(\beta_1 n)} + \beta_2,$$
(11)

where β_1 and β_2 are parameters. The larger the β_1 , the faster the decline of g(n). β_2 controls the asymptotes of g(n). We set $\beta_1 = \frac{1}{2}$, $\beta_2 = \frac{1}{4}$. Combine the effects of n^+ and n^- on $(1 - \alpha)$ as $f(n^+, n^-) = g(n^+)g(n^-)$. Eqs. (12) and (13) model the accumulated reputation of workers *i*.

$$\alpha_i = \frac{h(re_i^{\tau})}{h(re_i^{\tau}) + (1 - h(re_i^{\tau}))f(n_i^+, n_i^-)}.$$
 (12)

$$Re_i^{\tau} = \alpha_i \cdot re_i^{\tau} + (1 - \alpha_i) \cdot Re_i^{\tau-1}.$$
 (13)

FedAvg [McMahan *et al.*, 2016] is a method of aggregating models according to the amount of data. However, workers are likely to lie about the amount, which leads to a poor global model. If local models are aggregated by direct averaging, better local models will not receive enough attention, which slows down global convergence. Therefore, when aggregating, we assign different weights to local models according to performance. Define the contribution score of worker i as $contrib_score_i^t = \max(0, contrib_i^t)$. Define the quality detection score of worker i as $quality_score_i^t = \frac{s_0+s_i}{\sum_k(s_0+s_k)}$, where s_0 is a constant, usually $s_0 = 1$, and s_i is defined as $s_i = \frac{\Delta l_i - min_j(\Delta l_j)}{\sum_k(\Delta l_k - min_j(\Delta l_j))}$. Finally, the aggregate weight of the worker i is $\omega_i = \frac{contrib_score_j^t \cdot quality_score_i^t}{\sum_j contrib_score_j^t \cdot quality_score_i^t}$.

4.3 Workers Selection and Payment

Existing auction-based researches determines the final reward of workers before the task. Since reward has nothing to do with actual performance, workers may not work according to the claimed plan, which will affect the global model. To solve the above challenges, we designed an ex-post payment incentive mechanism $\mathbb{M}(\mathbf{f}, \mathbf{p})$ based on reputation and proportional share reverse auction [Singer, 2010]. Our selection mechanism \mathbf{f} is consistent with the proportional share mechanism, while our payment mechanism \mathbf{p} is improved based on it so that the reward is determined according to the worker's performance. That is the so-called *ex-post payment*. Algorithm 1 describes the process of the mechanism.

The publisher needs to select more high-quality workers to get a high-precision model. To select more workers, the publisher tend to select workers with lower bid prices. To select higher-quality workers, he tends to select workers with higher accumulated reputations. Balancing the bid price and accumulated reputation, we define the worker's unit accumulated reputation bid price as his cost density $\rho_i = \frac{b_i}{Re_i}$. We sort all workers in non-descending order of their cost density. According to the proportional share allocation rule, we

Algorithm 1 Workers Selection and Payment

Input: Budget B; Worker Set U; 1: Sort the workers in U so that $\frac{b_1}{Re_1} \leq ... \leq \frac{b_{|U|}}{Re_{|U|}}$; 2: $i = 1; S = \phi$; 3: while $\frac{b_i}{Re_i} \leq \frac{B}{Re_i + \sum_{j \in S} Re_j}$ do 4: $S = S \cup \{i\}; i = i + 1;$ 5: end while 6: for each worker $i \in U \setminus S$ do 7: $p_i = 0;$ 8: end for 9: $k = i - 1; \rho^* = \min(\frac{b_{k+1}}{Re_{k+1}}, \frac{B}{\sum_{j \in S} Re_j});$ 10: for each worker $i \in S$ do 11: $p_i^{up} = Re_i \cdot \rho^*;$ 12: end for 13: $/^*After$ the task:*/ 14: for each worker $i \in S$ do 15: $p'_i = \max(\frac{B \cdot re_i}{\sum_{j \in S} re_j}, \rho^* \cdot re_i); p_i = \min(p_i^{up}, p'_i);$ 16: end for

find the last worker k in the sequence that satisfies $\rho_k \leq B/(Re_k + \sum_{i=1}^{k-1} Re_i)$ from front to back. The first k workers in the sequence form the winning worker set S. To determine the reward, we define the payment density threshold ρ^* as

$$\rho^* = \min(\frac{B}{\sum_{i \in S} Re_i}, \frac{b_{k+1}}{Re_{k+1}}).$$
 (14)

The losing worker is paid 0. The winning worker has a reward upper bound which ensure truthfulness and budget feasibility. The reward upper bound of the winning worker $i \in S$ is

$$p_i^{up} = Re_i \cdot \rho^*. \tag{15}$$

After the task, the internal reputation re_i of each winning worker *i* is evaluated and his temporary reward is $p'_i = re_i \cdot \max(\frac{B}{\sum_{j \in S} re_j}, \rho^*)$. His final reward is

$$p_i = \min(p_i^{up}, p_i'). \tag{16}$$

5 Theoretical Analysis

Theorem 1. Our mechanism satisfies the individual rationality of the honest workers.

Proof. Worker *i* is honest, meaning that he wins and
$$re_i \geq Re_i$$
. $p'_i = \max(\rho^* re_i, \frac{B \cdot re_i}{\sum_{j \in S} Re_j}) \geq \rho^* re_i \geq \rho^* Re_i = p_i^{up}$. Thus, $p_i = \min(p'_i, p_i^{up}) = p_i^{up}$. Worker *i* wins, so $\frac{b_i}{Re_i} \leq \frac{b_{k+1}}{Re_{k+1}}$ and $\frac{b_i}{Re_i} \leq \frac{B}{\sum_{j \in S} Re_j}$. Thus $b_i \leq \min(\frac{b_{k+1} \cdot Re_i}{Re_{k+1}}, \frac{B \cdot Re_i}{\sum_{j \in S} Re_j}) = p_i^{up} = p_i$.

Theorem 2. Our mechanism satisfies budget feasibility.

Proof. Total reward is
$$\sum_{i \in S} p_i \leq \sum_{i \in S} p_i^{up} = \sum_{i \in S} \min(\frac{b_{k+1} \cdot Re_i}{Re_{k+1}}, \frac{B \cdot Re_i}{\sum_{j \in S} Re_j}) \leq \frac{\sum_{i \in S} B \cdot Re_i}{\sum_{j \in S} Re_j} = B.$$

Theorem 3. Our mechanism satisfies computational efficiency.

Proof. In Algorithm 1, the time complexity of sorting the workers in U (line 1) is $O(n \log_2 |U|)$, that of selecting workers (line 3-5) is O(|S|), that of computing the reward of the losing worker and the reward upper bound of the winning worker (line 6-12) is O(|U|) and that of calculating the final reward (line 14-16) is O(|S|). Therefore, the time complexity of Algorithm 1 is $O(|U| \log_2 |U|)$.

Theorem 4. Our mechanism satisfies truthfulness.

Proof. Assume that regardless of the bid price, re_i is the same. Consider the scenario where $b_i > c_i$ first.

Case 1: worker *i* wins with both b_i and c_i . The winning workers set remains unchanged, resulting in the same payment density. Since re_i is the same, $u(c_i, b_{-i}) = u(b_i, b_{-i})$. **Case 2:** worker *i* wins with c_i but loses with b_i . Submitting b_i leads to $u(b_i, b_{-i}) = 0$. As long as $re_i \ge Re_i$, submitting c_i leads to $u(c_i, b_{-i}) = p_i - c_i = \min(\max(\frac{B \cdot re_i}{\sum_{j \in S} re_j}, \rho^* \cdot re_i), \rho^* \cdot Re_i) - c_i = \rho^* \cdot Re_i - c_i \ge 0 = u(b_i, b_{-i})$. **Case 3:** worker *i* wins with b_i but loses with c_i . This means $\frac{b_i}{\sum_{j \in S} re_j} < \frac{c_i}{\sum_{j \in S} re_j}$ which contradicts $b_i \ge c_i$. Thus it is impossible

 $\frac{b_i}{Re_i} \leq \frac{c_i}{Re_i}$, which contradicts $b_i > c_i$. Thus it is impossible. **Case 4: worker** *i* **loses with both** c_i **and** b_i . This means $u(c_i, b_{-i}) = u(b_i, b_{-i}) = 0$. Next, discuss the scenario where $b_i < c_i$.

Case 1: worker *i* wins with both b_i and c_i . The winning workers set remains unchanged, resulting in the same payment density. Since re_i is the same, $u(c_i, b_{-i}) = u(b_i, b_{-i})$. **Case 2:** worker *i* wins with c_i but loses with b_i . This means $\frac{c_i}{Re_i} \leq \frac{b_i}{Re_i}$, which contradicts $b_i < c_i$. Thus it is impossible. **Case 3:** worker *i* wins with b_i but loses with c_i . When submitting c_i , *k* workers win, not including worker *i*, so $u(c_i, b_{-i}) = 0$ and $\frac{b_{k+1}}{Re_{k+1}} \leq \frac{c_i}{Re_i}$. When submitting b_i , k'workers win, including worker *i*, so $\frac{b_i}{Re_i} \leq \frac{B}{Re_i + \sum_{j \in S} Re_j}$ and $\frac{b_i}{Re_i} \leq \frac{b_{k'+1}}{Re_{k'+1}}$. Compared with c_i , when submitting b_i , $k' \leq k$. Thus $\frac{b_i}{Re_i} \leq \frac{b_{k'+1}}{Re_{k'+1}} \leq \frac{b_{k+1}}{Re_{k+1}} \leq \frac{c_i}{Re_i}$. When submitting b_i , utility of worker *i* is $u(b_i, b_{-i}) = p_i - c_i \leq \rho^* \cdot Re_i - c_i \leq \frac{b_{k'+1}}{Re_{k'+1}} Re_i - c_i \leq \frac{c_i}{Re_i} Re_i - c_i = 0 = u(c_i, b_{-i})$. **Case 4:** worker *i* loses with both c_i and b_i . This means $u(c_i, b_{-i}) = u(b_i, b_{-i}) = 0$.

6 Experiment

We conduct experiments using the MNIST dataset with a fully connected model and the FashionMNIST dataset with the LeNet model. The publisher has a validation set and a test set, both of size 5000. Each worker has a training set of size 1000, which is randomly sampled from the corresponding dataset. By modifying the label to another, the data accuracy of each worker may be different. The winning worker will train the local model for 1 epoch with a learning rate of 0.05 and a batch size of 128.

We use the equal-weighted sample-based method as a benchmark which is the same as our weighted sample-based method, but the weights of the samples are equal. We compare our contribution measure with this benchmark using the MNIST dataset in two cases. The first case is that the data of 10 workers is iid, whose accuracy decreases sequentially by

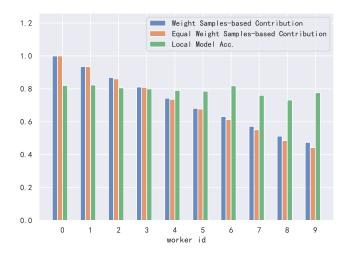


Figure 2: Contribution measurement results in Case 1

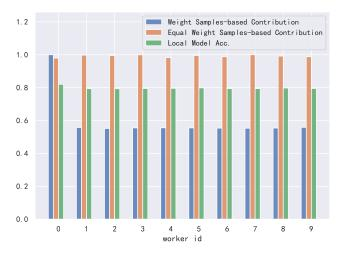


Figure 3: Contribution measurement results in Case 2

0.1 from 1.0 to 0.1. The second case is that the data of 10 workers is non-iid and the accuracy is 1.0, in which worker 0 has data of all labels and the others lack data of a certain label. Figure 2 shows the results for Case 1, where the contribution decreases as the data accuracy decreases in both ours and the benchmark. However, the accuracy of the local model is similar, which cannot reflect the data quality. Figure 3 shows the results for Case 2, where our method can highlight the contribution of higher-quality worker 0 compared to the benchmark and local model accuracy. These results demonstrate that our method can effectively and fairly measure contribution.

We compare our mechanism with the following benchmarks. The first is RRAFL. The second is Vanilla FL, where workers are randomly selected until the budget is exhausted. The third is the Proportional Share mechanism. The fourth is Bid Greedy, where workers with low bids are preferentially selected until the budget is exhausted. The fifth is Reputation Greedy, preferring high-reputation workers until the budget runs out. The sixth is an Approximate Optimal approach which has full knowledge about all workers' information.

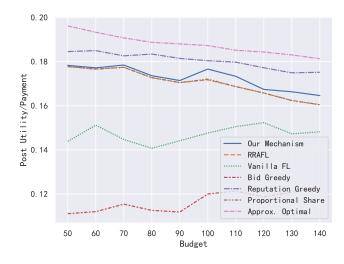


Figure 4: Impact of budget on the ex-post utility of unit payments



Figure 5: Impact of the number of workers on the ex-post utility of unit payments

We first set up 100 workers whose Re_i , b_i and re_i are uniformly generated from [0.1, 1], $[\frac{10}{3}Re_i + \frac{2}{3}, \frac{10}{3}Re_i + \frac{8}{3}]$ and $[\max(0, Re_i - 0.1), \min(1, Re_i + 0.1)]$, respectively. Figure 4 implies the impact on the ex-post utility of unit payments as the budget increases. When the budget is 125, Figure 5 shows the effect of the number of workers. The Approx. Optimal and the Reputation Greedy mechanism well perform because full knowledge of all workers are known a priori or prefer high reputation but do not guarantee truthfulness. Our mechanism sacrifices utility to achieve truthfulness while outperforming other benchmarks. These mean that our mechanism can help to get as much utility as possible in unit payment.

Then we set up 30 workers whose data is iid. The data accuracies *dacc* of 15, 5, 5, and 5 workers are 1.0, 0.7, 0.4, and 0.1, respectively. b_i is randomly generated from $\left[\frac{10}{3}dacc + \frac{2}{3}, \frac{10}{3}dacc + \frac{8}{3}\right]$. Run 50 tasks with 10 global iterations for the MNIST and Fashion MNIST dataset, respectively, using the last 45 tasks to evaluate the mechanism. Ta-

Dataset	Data Acc.	0.1	0.4	0.7	1.0
MNIST	Contribution Reputation Payment	$\begin{array}{c} 0.430\\ 0\\ 0\end{array}$	0.626 0.421 2.203	0.824 0.556 2.663	0.988 0.985 5.533
Fashion MNIST	Contribution Reputation Reward	0.734 0.291 0.999	0.785 0.549 2.539	0.867 0.666 3.235	0.929 0.905 5.527

Table 1: Contribution, reputation and payment for different data acc.

Mechanism	MNIST	Fashion MNIST	
Our Mechanism	1.000	1.000	
RRAFL	1.000	1.000	
Vanilla FL	0.4903	0.4879	
Bid Greedy	0.2830	0.3134	
Reputation Greedy	0.9512	0.9602	

Table 2: Proportion of workers with a data accuracy of 1.0 among the selected workers

ble 1 shows the average contribution, reputation, and reward of workers with different data accuracies in 50 tasks. We can observe that workers with higher data accuracy can obtain higher contributions, reputations, and rewards. This demonstrates that our method can effectively measure contributions and establish appropriate reputations.

Table 2 shows that in the last 45 tasks, the workers selected through ours and the RRAFL mechanism are all workers with a data accuracy of 1.0. In our mechanism and RRAFL, the proportion of workers with a data accuracy of 1.0 is higher than in the others, especially Vanilla FL and Bid Greedy. Our mechanism helps task publishers select high-quality workers.

Mechanism	MNIST	Fashion MNIST
Our Mechanism	0.3747	0.8924
RRAFL	0.3749	0.8944
Vanilla FL	0.4409	1.0082
Bid Greedy	0.4977	1.1585
Reputation Greedy	0.3769	0.8942

Table 3: Average loss of global models with different mechanisms

Table 3 shows that the average loss of the global model obtained by our mechanism is the smallest and much lower than that of Vanilla FL and Bid Greedy, meaning that our mechanism outperforms others and can improve the model.

7 Conclusion

We designed an auction-based ex-post-payment federated learning incentive mechanism with reputation and contribution measurement. First, we propose a fair contribution measurement method. Second, we establish a reputation system. Third, combining reputation and reverse auction, we design a mechanism for selecting and paying workers. Finally, theoretical analysis shows the effectiveness of our mechanism and experiments show the effectiveness of our mechanism.

References

- [Chen *et al.*, 2021] Mingzhe Chen, Nir Shlezinger, H Vincent Poor, Yonina C Eldar, and Shuguang Cui. Communication-efficient federated learning. *Proceedings* of the National Academy of Sciences, 118(17), 2021.
- [Dayan et al., 2021] Ittai Dayan, Holger R Roth, Aoxiao Zhong, Ahmed Harouni, Amilcare Gentili, Anas Z Abidin, Andrew Liu, Anthony Beardsworth Costa, Bradford J Wood, Chien-Sung Tsai, et al. Federated learning for predicting clinical outcomes in patients with covid-19. *Nature medicine*, 27(10):1735–1743, 2021.
- [Kang *et al.*, 2019] Jiawen Kang, Zehui Xiong, Dusit Niyato, Shengli Xie, and Junshan Zhang. Incentive mechanism for reliable federated learning: A joint optimization approach to combining reputation and contract theory. *IEEE Internet of Things Journal*, 6(6):10700–10714, 2019.
- [Le *et al.*, 2020] Tra Huong Thi Le, Nguyen H Tran, Yan Kyaw Tun, Zhu Han, and Choong Seon Hong. Auction based incentive design for efficient federated learning in cellular wireless networks. In 2020 IEEE Wireless Communications and Networking Conference (WCNC), pages 1–6. IEEE, 2020.
- [Le *et al.*, 2021] Tra Huong Thi Le, Nguyen H Tran, Yan Kyaw Tun, Minh NH Nguyen, Shashi Raj Pandey, Zhu Han, and Choong Seon Hong. An incentive mechanism for federated learning in wireless cellular network: An auction approach. *IEEE Transactions on Wireless Communications*, 2021.
- [Liu et al., 2020] Yi Liu, JQ James, Jiawen Kang, Dusit Niyato, and Shuyu Zhang. Privacy-preserving traffic flow prediction: A federated learning approach. *IEEE Internet of Things Journal*, 7(8):7751–7763, 2020.
- [Liu *et al.*, 2021] Zelei Liu, Yuanyuan Chen, Han Yu, Yang Liu, and Lizhen Cui. Gtg-shapley: Efficient and accurate participant contribution evaluation in federated learning. *arXiv preprint arXiv:2109.02053*, 2021.
- [Lyu *et al.*, 2020] Lingjuan Lyu, Xinyi Xu, Qian Wang, and Han Yu. Collaborative fairness in federated learning. In *Federated Learning*, pages 189–204. Springer, 2020.
- [McMahan *et al.*, 2016] H Brendan McMahan, Eider Moore, Daniel Ramage, and Blaise Agüera y Arcas. Federated learning of deep networks using model averaging. *arXiv preprint arXiv:1602.05629*, 2016.
- [Nishio *et al.*, 2020] Takayuki Nishio, Ryoichi Shinkuma, and Narayan B Mandayam. Estimation of individual device contributions for incentivizing federated learning. In 2020 IEEE Globecom Workshops (GC Wkshps, pages 1–6. IEEE, 2020.
- [Sarikaya and Ercetin, 2019] Yunus Sarikaya and Ozgur Ercetin. Motivating workers in federated learning: A stackelberg game perspective. *IEEE Networking Letters*, 2(1):23–27, 2019.

- [Singer, 2010] Yaron Singer. Budget feasible mechanisms. In 2010 IEEE 51st Annual Symposium on foundations of computer science, pages 765–774. IEEE, 2010.
- [So *et al.*, 2020] Jinhyun So, Başak Güler, and A Salman Avestimehr. Byzantine-resilient secure federated learning. *IEEE Journal on Selected Areas in Communications*, 2020.
- [Wang et al., 2020a] Hao Wang, Zakhary Kaplan, Di Niu, and Baochun Li. Optimizing federated learning on noniid data with reinforcement learning. In *IEEE INFO-COM 2020-IEEE Conference on Computer Communications*, pages 1698–1707. IEEE, 2020.
- [Wang *et al.*, 2020b] Tianhao Wang, Johannes Rausch, Ce Zhang, Ruoxi Jia, and Dawn Song. A principled approach to data valuation for federated learning. In *Federated Learning*, pages 153–167. Springer, 2020.
- [Wei *et al.*, 2020] Shuyue Wei, Yongxin Tong, Zimu Zhou, and Tianshu Song. Efficient and fair data valuation for horizontal federated learning. In *Federated Learning*, pages 139–152. Springer, 2020.
- [Xu and Lyu, 2021] Xinyi Xu and Lingjuan Lyu. A reputation mechanism is all you need: Collaborative fairness and adversarial robustness in federated learning. In *Proc. ICML Workshop on Federated Learning for User Privacy and Data Confidentiality*, 2021.
- [Yang *et al.*, 2019a] Qiang Yang, Yang Liu, Tianjian Chen, and Yongxin Tong. Federated machine learning: Concept and applications. *ACM Transactions on Intelligent Systems and Technology (TIST)*, 10(2):1–19, 2019.
- [Yang *et al.*, 2019b] Wensi Yang, Yuhang Zhang, Kejiang Ye, Li Li, and Cheng-Zhong Xu. Ffd: A federated learning based method for credit card fraud detection. In *International conference on big data*, pages 18–32. Springer, 2019.
- [Zeng et al., 2020] Rongfei Zeng, Shixun Zhang, Jiaqi Wang, and Xiaowen Chu. Fmore: An incentive scheme of multi-dimensional auction for federated learning in mec. In 2020 IEEE 40th International Conference on Distributed Computing Systems (ICDCS), pages 278–288. IEEE, 2020.
- [Zhang *et al.*, 2021a] Jingwen Zhang, Yuezhou Wu, and Rong Pan. Incentive mechanism for horizontal federated learning based on reputation and reverse auction. In *Proceedings of the Web Conference 2021*, pages 947–956, 2021.
- [Zhang et al., 2021b] Qinnan Zhang, Qingyang Ding, Jianming Zhu, and Dandan Li. Blockchain empowered reliable federated learning by worker selection: A trustworthy reputation evaluation method. In 2021 IEEE Wireless Communications and Networking Conference Workshops (WCNCW), pages 1–6. IEEE, 2021.
- [Zhao *et al.*, 2020] Yang Zhao, Jun Zhao, Linshan Jiang, Rui Tan, and Dusit Niyato. Mobile edge computing, blockchain and reputation-based crowdsourcing iot federated learning: A secure, decentralized and privacypreserving system. 2020.