Long-Term CSI-based Design for RIS-Aided Multiuser MISO Systems Exploiting Deep Reinforcement Learning

Hong Ren, Cunhua Pan, Liang Wang, Zhoubing Kou, and Kezhi Wang

Abstract—In this paper, we study the transmission design for reconfigurable intelligent surface (RIS)-aided multiuser communication networks. Different from most of the existing contributions, we consider long-term CSI-based transmission design, where both the beamforming vectors at the base station (BS) and the phase shifts at the RIS are designed based on long-term CSI, which can significantly reduce the channel estimation overhead. Due to the lack of explicit ergodic data rate expression, we propose a novel deep deterministic policy gradient (DDPG) based algorithm to solve the optimization problem, which was trained by using the channel vectors generated in an offline manner. Simulation results demonstrate that the achievable net throughput is higher than that achieved by the conventional instantaneous-CSI based scheme when taking the channel estimation overhead into account.

Index Terms—Reconfigurable intelligent surface (RIS), intelligent reflecting surface (IRS), deep reinforcement learning.

I. INTRODUCTION

Due to its appealing features of low hardware cost and energy consumption, reconfigurable intelligent surface (RIS) has been widely regarded as one of the promising technologies in the future wireless networks [1]-[3]. To reap the benefits brought by the RIS, the active beamforming at the base station (BS) and phase shifts at the RIS should be carefully designed. Hence, extensive research efforts have been devoted to the transmission design for RIS-aided various wireless communication systems, such as multicell networks [4], simultaneous wireless information and power transfer (SWIPT) [5], physical layer security [6], and mobile edge computing [7]. The above contributions were based on the assumption that perfect instantaneous channel state information (CSI) is available at the BS, which will entail excessive amount of channel estimation overhead that is proportional to the number of reflecting elements.

One alternative method to address the above challenge is to adopt the long-term CSI [8]–[13], which varies much more slowly than the instantaneous CSI and is relatively easy to obtain. Specifically, the contributions in [8]–[12] focused on the two-timescale design, in which the phase shifts at the RIS were designed based on the long-term CSI such as angle information or/and channel covariance matrices, while the BS still needs the instantaneous aggregate CSI for the active beamforming design. Most recently, the authors in [13] proposed a transceiver design, where both the active beamforming at the BS and phase shifts were designed based on the longterm CSI. However, only one user was considered in [13], and closed-form solution can be readily derived. Most recently, the authors studied the ergodic sum rate maximization problem in [14], [15] for multi-user communication systems based on fully long-term CSI and Jensen's inequality was adopted to approximate the ergodic data rate expression. However, the fairness issue cannot be guaranteed in [14], [15].

Against the above background, the main contributions of this paper are summarized as follows:

- We first consider the fairness design for RIS-aided multiuser communications based on long-term CSI with the aim of maximizing the minimum ergodic user data rate.
- Unlike the single-user case in [13], the explicit closedform expression of the ergodic data rate cannot be obtained. In addition, the max-min objective function is non-differentiable. To address this issue, we propose a novel deep deterministic policy gradient (DDPG) based algorithm to solve the optimization problem. In specific, we first estimate the long-term CSI. Then, we generate a set of channels based on the Rician distribution, which were used to train the DDPG networks. The solution produced by the DDPG networks can then be used in the remaining channel coherence time intervals where the long-term CSI keeps fixed.

II. SYSTEM MODEL

Consider a downlink MISO system where an *M*-antenna BS communicates with *K* single-antenna users. An RIS with *N* reflecting elements is deployed between the users and the BS to improve the communication quality. The RIS configuration matrix can be denoted as $\mathbf{\Phi} = \text{diag} \{\phi_1, \phi_2, \dots, \phi_N\}$, where ϕ_n is the phase shift of the *n*-th element and $|\phi_n| = 1, n = 1, 2, \dots, N$. Let us denote \mathbf{h}_k and \mathbf{g}_k as the channel vector between the *k*-th user and the RIS and the direct channel between the *k*-th user and the RIS is denoted as \mathbf{G} .

The beamforming vector for the k-th user is denoted as \mathbf{w}_k . The set of all beamforming vectors is denoted as $\mathbf{W} = [\mathbf{w}_1, \cdots, \mathbf{w}_K]$. Then, the transmitted complex baseband signal $\mathbf{x} \in \mathbb{C}^{M \times 1}$ is given by $\mathbf{x} = \mathbf{W}\mathbf{s}$, where $\mathbf{s} \in \mathbb{C}^{K \times 1} = [s_1, s_2, \dots, s_K]^T$ denotes data streams to K users, and $\mathbb{E}\{\mathbf{ss}^H\} = \mathbf{I}_K$.

⁽Corresponding author: Cunhua Pan) H. Ren and Zhoubing Kou are with Southeast University, Nanjing 210096, China. (e-mail: hren, zbkou@seu.edu.cn). C. Pan is with Queen Mary University of London, London E1 4NS, U.K. (e-mail: c.pan@qmul.ac.uk). K. Wang and Liang Wang are with Northumbria University, UK. (e-mail: kezhi.wang, Liang.wang@northumbria.ac.uk).

2

The received signal of the k-th user is given by

$$y_k = (\mathbf{h}_k^T \mathbf{\Phi} \mathbf{G} + \mathbf{g}_k^T) \sum_{j=1}^K \mathbf{w}_j s_j + n_k, \qquad (1)$$

where $n_k \sim C\mathcal{N}(0, \sigma^2)$ is the additive white Gaussian noise (AWGN) at the k-th user.

The Rician channel model is adopted, and thus all the channels can be represented as

$$\mathbf{G} = \sqrt{\kappa} \left(\sqrt{\frac{\delta}{\delta+1}} \bar{\mathbf{G}} + \sqrt{\frac{1}{\delta+1}} \tilde{\mathbf{G}} \right), \tag{2}$$

$$\mathbf{g}_{k} = \sqrt{\beta_{k}} \left(\sqrt{\frac{\varepsilon_{k}}{\varepsilon_{k}+1}} \bar{\mathbf{g}}_{k} + \sqrt{\frac{1}{\varepsilon_{k}+1}} \tilde{\mathbf{g}}_{k} \right), \qquad (3)$$

$$\mathbf{h}_{k} = \sqrt{\gamma_{k}} \left(\sqrt{\frac{\eta_{k}}{\eta_{k}+1}} \bar{\mathbf{h}}_{k} + \sqrt{\frac{1}{\eta_{k}+1}} \tilde{\mathbf{h}}_{k} \right), \qquad (4)$$

where κ denotes the large-scale path-loss factor from the BS to the RIS, β_k and γ_k are the large-scale path-loss factors from the RIS and the BS to the *k*-th user, respectively. $\tilde{\mathbf{G}}$, $\tilde{\mathbf{g}}_k$ and $\tilde{\mathbf{h}}_k$ denote the non-LoS components that represent the scattering components, each element of which follows zero mean and unit variance complex Gaussian distribution. δ , ε_k and η_k are Rician factors. $\bar{\mathbf{G}}$, $\bar{\mathbf{g}}_k$ and $\bar{\mathbf{h}}_k$ represent LoS components that are given by uniform linear antenna array response as follows

$$\overline{\mathbf{G}} = \sum_{i=1}^{I} \mathbf{a}_{N}(\phi_{AoA,i}) \mathbf{a}_{M}^{T}(\phi_{AoD,i}),$$
(5)

$$\bar{\mathbf{g}}_k = \mathbf{a}_N(\theta_{AoD}^k),\tag{6}$$

$$\bar{\mathbf{h}}_k = \mathbf{a}_M(\psi_{AoD}^k),\tag{7}$$

where *I* is the number of links from the BS to the RIS, ϕ_{AoA} denotes the arrival of angle (AoA) from the BS to the RIS, ϕ_{AoD} is the angle of departure (AoD) from the BS to the RIS, θ_{AoD}^k is the AoD from the RIS to the *k*-th user, ψ_{AoD}^k is the AoD from the BS to the *k*-th user, and $\mathbf{a}_x(\theta) = [1, e^{j\theta}, \dots, e^{j(x-1)\theta}]^T$. Therefore, $\mathbf{\bar{G}}$, $\mathbf{\bar{g}}_k$ and $\mathbf{\bar{h}}_k$ are only related to the AoD and AoA of signals that are named as long-term CSI.

Herein, the k-th user's instantaneous signal-to-interferenceplus-noise ratio (SINR) can be written as

$$\operatorname{SINR}_{k} = \frac{|(\mathbf{h}_{k}^{T} \mathbf{\Phi} \mathbf{G} + \mathbf{g}_{k}^{T})\mathbf{w}_{k}|^{2}}{\sum_{j=1, j \neq k}^{K} |(\mathbf{h}_{k}^{T} \mathbf{\Phi} \mathbf{G} + \mathbf{g}_{k}^{T})\mathbf{w}_{j}|^{2} + \sigma_{k}^{2}}.$$
 (8)

The instantaneous data rate of the k-th user is given by

$$R_k = \log_2(1 + \mathrm{SINR}_k). \tag{9}$$

In this paper, we aim to jointly optimize the precoding matrix \mathbf{W} and the configuration matrix $\boldsymbol{\Phi}$ to maximize the minimum ergodic transmission data rate of K users, where the expectation is taken over the non-LoS components of all channels. Mathematically, the optimization problem is formulated as

$$\max_{\mathbf{W}, \mathbf{\Phi}} \min_{k} \quad \mathbb{E}[R_{k}]$$

s.t.
$$\mathbf{C1} : \operatorname{tr}\{\mathbf{WW}^{H}\} \leq P_{t}, \qquad (10)$$
$$\mathbf{C2} : |\phi_{n}| = 1, \forall n = 1, 2, \dots, N,$$

where C1 is the power constraint at the BS and P_t is the maximum power limit, C2 represents unit-modulus constraint of the reflecting elements. Since the closed-form expression of the ergodic data rate is not available, Problem (10) is challenging to solve. In addition, the max-min objective function is nondifferentiable and the existing algorithms developed for sum rate maximization problem in [14], [15] are not applicable.

III. PROPOSED ALGORITHM

In this section, we first introduce the transmission scheme and then provide a DDPG based algorithm to solve the problem.

A. Transmission Scheme

In this paper, we consider a series of consecutive channel coherence time intervals (CCTIs) as shown in Fig. 1, in which the long-term CSI keeps invariant and non-LoS components vary in each CCTI.

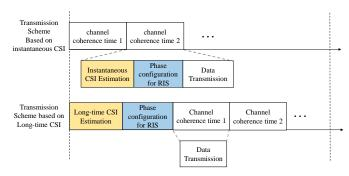


Fig. 1: Two Transmission Schemes

Most of the existing contributions considered the first transmission scheme as shown in Fig. 1, where the precoding matrix and the phase shift matrix are designed based on the instantaneous CSI. In specific, in each CCTI, the instantaneous CSI should be estimated, based on which the beamforming and phase shift should be optimized. Finally, the data is transmitted in the remaining part of the CCTI. However, this scheme has three drawbacks. First, the training overhead is high as it needs to estimate the instantaneous cascaded BS-RIS-user channel and the direct BS-user channel, the amount of which is proportional to the number of reflecting elements that is excessive. Second, in each CCTI, the BS needs to calculate the precoding matrix and phase shift matrix, which incurs high computational complexity. Third, in each CCTI, the calculated phase shift matrix needs to be sent back to the RIS controller, which induces high feedback overhead.

To address the above issues, this paper considers the longterm CSI-based transmission scheme shown in the lower part of Fig. 1. In this scheme, the BS first estimates the longterm CSI (angle information). Based on the estimated angle information, the precoding matrix and phase shift matrix are designed, which will be used in the remaining CCTIs. Note that the precoding matrix and the phase shift matrix only need to be calculated once in the considered time intervals. In addition, the long-term CSI is only estimated once, which significantly reduces the channel estimation overhead. Note that in the considered time intervals, all the time slots are dedicated for data transmission.

Next, we derive the ergodic net data rate by considering the channel estimation overhead. Assume that there are a total of T CCTIs, and there are τ_c time slots in each CCTI.

For the instantaneous CSI-based scheme, one needs to estimate the cascaded channel matrix $\mathbf{G}_k = \mathbf{G} \operatorname{diag}\{\mathbf{h}_k\}$ and the direct channel matrix \mathbf{g}_k for each CCTI. Based on [16], the minimum number of time slots for channel training that is denoted as τ should satisfy:

$$\tau \ge 2K + N - 1. \tag{11}$$

Then, at the t-th CCTI, the net instantaneous data rate is given by

$$R_{k,\text{ins}}^{(t)} = \left(1 - \frac{2K + N - 1}{\tau_c}\right) \log_2\left(1 + \text{SINR}_{k,\text{ins}}^{(t)}\right), \quad (12)$$

where $SINR_{k,ins}^{(t)}$ is given by

$$\operatorname{SINR}_{k,\operatorname{ins}}^{(t)} = \frac{|(\mathbf{h}_{k}^{(t)T} \mathbf{\Phi}^{(t)} \mathbf{G}^{(t)} + \mathbf{g}_{k}^{(t)T}) \mathbf{w}_{k}^{(t)}|^{2}}{\sum_{j=1, j \neq k}^{K} |(\mathbf{h}_{k}^{(t)T} \mathbf{\Phi}^{(t)} \mathbf{G}^{(t)} + \mathbf{g}_{k}^{(t)T}) \mathbf{w}_{j}^{(t)}|^{2} + \sigma_{k}^{2}}.$$

For the long-term CSI based design, we ignore the channel estimation overhead incurred by the angle information estimation as it can be estimated with limited overhead and only needs to be estimated at the start of the considered time intervals. Hence, at the *t*-th CCTI, the net instantaneous data rate is given by

$$R_{k,\text{sta}}^{(t)} = \log_2\left(1 + \text{SINR}_{k,\text{lon}}^{(t)}\right).$$
(13)

where $SINR_{k,lon}^{(t)}$ is given by

$$\operatorname{SINR}_{k,\operatorname{lon}}^{(t)} = \frac{|(\mathbf{h}_k^{(t)T} \mathbf{\Phi} \mathbf{G}^{(t)} + \mathbf{g}_k^{(t)T})\mathbf{w}_k|^2}{\sum_{j=1, j \neq k}^{K} |(\mathbf{h}_k^{(t)T} \mathbf{\Phi} \mathbf{G}^{(t)} + \mathbf{g}_k^{(t)T})\mathbf{w}_j|^2 + \sigma_k^2}.$$

B. DRL description

As shown at the lower part of Fig. 1, one algorithm needs to be developed to solve the optimization problem based on the long-term CSI. Since the closed-form analytical expression of the ergodic data rate is not available, we propose a novel DDPG-based method to solve Problem (10).

In a standard architecture of DRL, the optimization problem can be viewed as the Markov Decision process (MDP) problem, which means an agent is deployed to interact with the environment in discrete time steps (time slots). In each time step, the agent consistently observes the state $s^{(t)}$, executes the action $a^{(t)}$, and receives a reward $r^{(t)}$ from the environment. During the training process, the agent learns to find the optimal policy $\pi(a|s)$ that maps the action set a and state set s, where $a^{(t)} \in a, s^{(t)} \in s$, aiming at maximizing the accumulated reward $R^{(t)} = \sum_{t'=t}^{T} \gamma^{t'-t} r^{(t')}$, where T is the overall number of time steps, and $\gamma \in [0, 1]$ is the discount factor. Furthermore, a DNN is implemented to approximately calculate the Q-value, which can be expressed as

$$Q(s^{(t)}, a^{(t)}) = \mathbb{E}[R^{(t)}|s^{(t)}, a^{(t)}], \qquad (14)$$

where $\mathbb{E}[\cdot]$ denotes the expectation operator. *C. Proposed Algorithm based on DDPG*

In order to tackle the above optimization problem, we propose a novel algorithm based on DDPG for determining the phase shift of reflecting elements of RIS and the precoding matrix at the BS. The proposed framework is presented in Fig. 2. To this end, we first generate a set of offline instantaneous CSI { $\mathbf{G}^{(t)}, \mathbf{g}_k^{(t)}, \mathbf{h}_k^{(t)}, t = 1, 2, \cdots, \forall k$ } based on the Rician fading distribution and the long-term CSI.

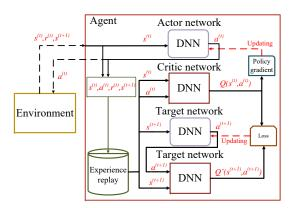


Fig. 2: The DRL-based precoding matrix and phase shift design framework using DDPG

Specifically, in the framework of our proposed algorithm, we view the system model as the environment, an agent is deployed at the BS. A DNN named actor $\pi(a^{(t)}, s^{(t)}|\omega^{\pi})$ is deployed to generate the optimal action $a^{(t)}$ based on the given state $s^{(t)}$, another DNN named critic $Q(s^{(t)}, a^{(t)}|\omega^Q)$ is deployed to generate Q-value, with the input of $a^{(t)}$ and $s^{(t)}$, where ω^{π}, ω^Q are the parameters of actor and critic separately. Besides, both actor and critic have their target networks with the same structure, which can be expressed as $\pi'(a^{(t)}, s^{(t)}|\omega^{\pi'})$ and $Q'(s^{(t)}, a^{(t)}|\omega^{Q'})$ with parameters $\omega^{\pi'}, \omega^{Q'}$. For achieving better convergence performance and stabilizing the training process, a memory named experience replay is deployed to store the experience which consists of $[s^{(t)}, a^{(t)}, r^{(t)}, s^{(t+1)}]$. We define the state $s^{(t)}$, action $a^{(t)}$, and reward $r^{(t)}$ as follows:

- State s^(t): The state s^(t) in the t-th time step is defined as a vector containing three parts. The first part is the set that includes the current real and imaginary part of precoding matrix W; The second part is the set that contains the real part and imaginary part of the current phase shift of reflecting elements of RIS Φ; The third part is the set that has the real part and imaginary part of the CSI, i.e., G^(t), g^(t)_k, h^(t)_k, k = 1, 2, ..., K.
 Action a^(t): The action a^(t) is defined as a vector in Part of the CSI in the set of the current phase shift of the current phase has the real part and imaginary part of the CSI in the set that has the real part and imaginary part of the CSI in the set that has the real part and imaginary part of the CSI in the set that has the real part and imaginary part of the CSI in the set that has the real part and imaginary part of the CSI in the set that has the real part and imaginary part of the CSI in the set that has the real part and imaginary part of the CSI in the set that has the real part and imaginary part of the CSI in the set that has the real part and imaginary part of the CSI in the set that has the real part and imaginary part of the CSI in the set that has the real part and imaginary part of the CSI in the set that has the real part and imaginary part of the CSI is the set that has the real part and imaginary part of the CSI is the set that has the real part and imaginary part of the CSI is the set that has the real part and imaginary part of the CSI is the set that has the real part and imaginary part of the CSI is the set that has the real part and imaginary part of the CSI is the set that has the real part and imaginary part of the CSI is the set that has the real part and imaginary part of the CSI is the set that has the real part and imaginary part of the CSI is the set that has the real part and imaginary part of the current part of the CSI is the set the set that has the real part of the CSI is that the set t
- Action a^(t): The action a^(t) is defined as a vector in ^{2MK+N} that contains two kinds of components. Note that the activation function applied in the actor network is tanh(·), the output value should be within [−1, 1]. Thus, the actor network can directly generate the real part and imaginary part of each element in precoding matrix *W*. Then, we normalize and reformulate the

optimized precoding matrix as follows:

$$\boldsymbol{W} \leftarrow \frac{\sqrt{P_t} \boldsymbol{W}}{\|\boldsymbol{W}\|_F}.$$
(15)

Additionally, as the continuous phase shift is applied in this paper and according to the Euler's formulation, the *n*-th phase shift ϕ_n can be represented by an angle ϕ_n^a within $[0, 2\pi]$, which can be expressed as

$$\phi_n = \cos(\phi_n^a) + j \cdot \sin(\phi_n^a). \tag{16}$$

Then, given the *i*-th action value in $\mathbf{a}^{(t)}$ (denoted as $a_i^{(t)} \in [-1, 1]$) and the current phase shift angle ϕ_n^a , the optimized phase shift angle can be given by

$$\phi_n^a \leftarrow \phi_n^a + a_i^{(t)} \pi. \tag{17}$$

For the above defined action vector, the constraints in the optimization problem such as C1 and C2 are always satisfied.

3) **Reward** $r^{(t)}$: The reward function is defined as follows:

$$r^{(t)} = \min_{k} R_k^{(t)},$$
 (18)

where $R_k^{(t)}$ can be calculated by using Eq. (9) and the *t*-th offline instantaneous CSI.

We also give the overall algorithm design in Algorithm. 1.

Algorithm 1 Proposed Algorithm

- 1: Initialize actor $\pi(\cdot|\omega^{\pi})$, critic $Q(\cdot|\omega^{Q})$ networks with parameters ω^{π} and ω^{Q} ;
- 2: Initialize target networks with parameters $\omega^{\pi'} = \omega^{\pi}$ and $\omega^{Q'} = \omega^{Q}$;
- 3: Initialize experience replay memory with size Z, sample size V;
- 4: **for** epoch = 1,2,... **do**
- 5: Initialize $s^{(t)}$;
- 6: **for** t = 1,2,... **do**
- 7: Obtain $s^{(t)}$;
- 8: Obtain action $\pi(a^{(t)}, s^{(t)}|\omega^{\pi}) + \lambda \rho^{a}$;
- 9: Execute action $a^{(t)}$;
- 10: Obtain reward $r^{(t)}$ according to Eq. (18);
- 11: Store experience $[s^{(t)}, a^{(t)}, r^{(t)}, s^{(t+1)}]$ into experience replay memory;
- 12: **if** the learning process starts **then**
- 13: Randomly sample V experiences from experience replay memory;
- 14: Update critic according to Eq. (19);
- 15: Update actor according to Eq. (20);
- 16: Update target networks with rate η :

17: $\omega^{\tilde{\pi}'} \leftarrow \eta \omega^{\tilde{\pi}} + (1-\eta)\omega^{\pi'}$

18:
$$\omega^Q \leftarrow \eta \omega^Q + (1 - \eta) \omega^Q$$

- 20: end for
- 21: end for

Precisely, we first initialize the actor, critic networks, two target networks, and experience replay memory separately. In each training epoch, the state $s^{(t)}$ can be obtained from the environment. In Line 8, the action is generated by the actor

network. Note that a random noise ρ^a is added, which decays with rate λ , for better exploration. After executing the action, the reward $r^{(t)}$ can be obtained by Eq. (18). Then, the experience is stored into the memory. When the learning process starts, V experiences are randomly sampled for training the networks. The critic network is updated through minimizing the loss function, which is expressed as:

$$L = \frac{1}{V} \sum_{i=1}^{V} \left(r^{i} + \gamma Q'(s^{(i+1)}, a^{(i+1)} | \omega^{Q'}) - Q(s^{i}, a^{i} | \omega^{Q}) \right)^{2}.$$
 (19)

The actor network can be trained with the policy gradient, which is described as follows:

$$\nabla_{\omega^{\pi}} J \approx \frac{1}{V} \sum_{i=1}^{V} \nabla_{a^{i}} Q(s^{i}, a^{i} | \omega^{Q}) \nabla_{\omega^{\pi}} \pi(a^{i}, s^{i} | \omega^{\pi}).$$
(20)

Finally, we update two target networks with rate η .

IV. SIMULATION RESULTS

In this section, simulation results are provided to evaluate the performance of our proposed algorithm. The BS and the RIS are located at (0, 0, 30 m) and (100 m, 20 m, 10 m), respectively. The users are uniformly and randomly placed in a circle centered at (150 m, 0, 1.5 m) with radius of 20 m. The large-scale path loss is given by PL = $PL_0 - 10\alpha \log_{10} (d/d_0)$, where PL_0 is the path loss with the reference distance d_0 , α is the path loss exponent, and d is the communication distance. Unless otherwise stated, the simulation parameters are set as follows: Noise power density of -174 dBm/Hz, channel bandwidth of 1 MHz, reference path loss of $PL_0 = -30$ dB, reference distance of $d_0 = 1 m$, the number of antennas at the BS of M = 8, Rician factors of $\delta = 2.2$, $\varepsilon_k = 3.75$ and $\eta_k = 2.2$. There are a total of T = 150CCTIs, and $\tau_c = 150$ time slots in each CCTI.

In Fig. 3, we first illustrate the convergence behaviour of the proposed DDPG algorithm. The numbers of reflecting elements and users are set as N = 80 and K = 10, respectively. The number of links from BS to RIS is I = 2. There are two curves in Fig. 3. One curve named as 'Reward' is obtained by:

$$\tilde{r}^{(t)} = \min_{k} \frac{1}{t} \sum_{l=1}^{t} R_k^{(t)}.$$
(21)

Note that $\tilde{r}^{(t)}$ is different from that in (18) due to the fact that the latter has lower computational complexity in the training process. The second curve named as 'Smooth processing' can be obtained as follows:

$$r_{\text{smooth}}^{(t)} = w * r_{\text{smooth}}^{(t-1)} + (1-w) * r^{(t)}.$$
 (22)

It can be observed from Fig. 3 that the DDPG converges rapidly and generally 1000 episodes are enough for the convergence.

In Fig. 4, we illustrate the minimum average user date (MAUR) versus the number of RIS reflecting elements. Four users are considered, and I is set to one. Our proposed long-term CSI-based scheme is compared with the existing scheme that is based on instantaneous CSI [17], [18]. The data rates for both schemes are calculated based on (12) and (13). Results

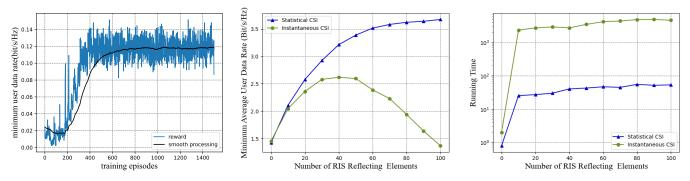


Fig. 3: Convergence behaviour of theFig. 4: Minimum average user data rate Fig. 5: Minimum user data rate versus the DDPG algorithm.

in Fig. 4 show that the MAUR achieved by the long-term CSIbased algorithm always increases with the number of reflecting elements. However, the MAUR achieved by the conventional instantaneous CSI-based scheme first increases with the number of the reflecting elements, and then decreases with it. The main reason is that, when the number of reflecting elements is small, the increased passive beamforming gain brought by the RIS outweigh the penalty due to the increased pilot overhead. However, when additionally increasing the number of reflecting elements, the detrimental effect of increased pilot overhead starts to dominate the system performance.

Finally, we provide Fig. 5 to compare the computational complexity of the two algorithms. It is observed that the total computational complexity of the proposed algorithm is much lower than the conventional instantaneous CSI-based algorithm. The reason is as follows. For the instantaneous CSI-based design, the algorithm needs to be implemented in each CCTI, while the statistical-CSI-based scheme only needs to run the DDPG algorithm once in the considered time intervals.

V. CONCLUSIONS

In this paper, we have proposed a DDPG algorithm to solve the RIS-aided multiuser communication systems, where both the beamforming vectors at the BS and the phase shifts at the RIS are designed based on the statistical CSI. Simulation results show that the proposed algorithm converges rapidly. In addition, compared with the conventional instantaneous CSI-based scheme, the proposed algorithm has much lower computational complexity and higher net throughput.

REFERENCES

- Q. Wu and R. Zhang, "Towards smart and reconfigurable environment: Intelligent reflecting surface aided wireless network," *IEEE Commun. Mag.*, vol. 58, no. 1, pp. 106–112, 2020.
- [2] C. Huang, A. Zappone, G. C. Alexandropoulos, M. Debbah, and C. Yuen, "Reconfigurable intelligent surfaces for energy efficiency in wireless communication," *IEEE Trans. Wireless Commun.*, vol. 18, no. 8, pp. 4157–4170, 2019.
- [3] C. Pan, H. Ren, K. Wang, J. F. Kolb, M. Elkashlan, M. Chen, M. Di Renzo, Y. Hao, J. Wang, A. L. Swindlehurst, X. You, and L. Hanzo, "Reconfigurable intelligent surfaces for 6G systems: Principles, applications, and research directions," *IEEE Commun. Mag.*, vol. 59, no. 6, pp. 14–20, June 2021.

- [4] C. Pan, H. Ren, K. Wang, W. Xu, M. Elkashlan, A. Nallanathan, and L. Hanzo, "Multicell MIMO communications relying on intelligent reflecting surfaces," *IEEE Trans. Wireless Commun.*, vol. 19, no. 8, pp. 5218–5233, 2020.
- [5] C. Pan, H. Ren, K. Wang, M. Elkashlan, A. Nallanathan, J. Wang, and L. Hanzo, "Intelligent reflecting surface aided MIMO broadcasting for simultaneous wireless information and power transfer," *IEEE J. Sel. Areas Commun.*, vol. 38, no. 8, pp. 1719–1734, 2020.
- [6] S. Hong, C. Pan, H. Ren, K. Wang, and A. Nallanathan, "Artificial-noiseaided secure MIMO wireless communications via intelligent reflecting surface," *IEEE Trans. Commun.*, vol. 68, no. 12, pp. 7851–7866, 2020.
- [7] T. Bai, C. Pan, Y. Deng, M. Elkashlan, A. Nallanathan, and L. Hanzo, "Latency minimization for intelligent reflecting surface aided mobile edge computing," *IEEE J. Sel. Areas Commun.*, vol. 38, no. 11, pp. 2666–2682, 2020.
- [8] Y. Han, W. Tang, S. Jin, C.-K. Wen, and X. Ma, "Large intelligent surface-assisted wireless communication exploiting statistical CSI," *IEEE Trans. Veh. Tech.*, vol. 68, no. 8, pp. 8238–8242, 2019.
- [9] M.-M. Zhao, Q. Wu, M.-J. Zhao, and R. Zhang, "Intelligent reflecting surface enhanced wireless networks: Two-timescale beamforming optimization," *IEEE Trans. Wireless Commun.*, vol. 20, no. 1, pp. 2–17, 2021.
- [10] K. Zhi, C. Pan, H. Ren, and K. Wang, "Statistical CSI-based design for reconfigurable intelligent surface-aided massive MIMO systems with direct links," *IEEE Wireless Commun. Lett.*, vol. 10, no. 5, pp. 1128– 1132, 2021.
- [11] A. Papazafeiropoulos, C. Pan, P. Kourtessis, S. Chatzinotas, and J. Senior, "Intelligent reflecting surface-assisted MU-MISO systems with imperfect hardware: Channel estimation, beamforming design." [Online]. Available: https://arxiv.org/abs/2102.05333
- [12] K. Zhi, C. Pan, H. Ren, and K. Wang, "Ergodic rate analysis of reconfigurable intelligent surface-aided massive MIMO systems with ZF detectors," *IEEE Commun. Lett.*, pp. 1–1, 2021.
- [13] X. Hu, J. Wang, and C. Zhong, "Statistical CSI based design for intelligent reflecting surface assisted miso systems," *Science China Information Sciences*, vol. 63, no. 12, pp. 1–10, 2020.
- [14] J. Wang, H. Wang, Y. Han, S. Jin, and X. Li, "Joint transmit beamforming and phase shift design for reconfigurable intelligent surface assisted MIMO systems," *IEEE Trans. Cogn. Commun. Netw.*, vol. 7, no. 2, pp. 354–368, 2021.
- [15] X. Gan, C. Zhong, C. Huang, and Z. Zhang, "RIS-assisted multiuser MISO communications exploiting statistical CSI," *IEEE Trans. Commun.*, vol. 69, no. 10, pp. 6781–6792, 2021.
- [16] Z. Wang, L. Liu, and S. Cui, "Channel estimation for intelligent reflecting surface assisted multiuser communications: Framework, algorithms, and analysis," *IEEE Trans. Wireless Commun.*, vol. 19, no. 10, pp. 6607– 6620, 2020.
- [17] C. Huang, R. Mo, and C. Yuen, "Reconfigurable intelligent surface assisted multiuser MISO systems exploiting deep reinforcement learning," *IEEE J. Sel. Areas Commun.*, vol. 38, no. 8, pp. 1839–1850, 2020.
- [18] K. Feng, Q. Wang, X. Li, and C.-K. Wen, "Deep reinforcement learning based intelligent reflecting surface optimization for MISO communication systems," *IEEE Wireless Commun. Lett.*, vol. 9, no. 5, pp. 745–749, 2020.