An Asymptotic Equivalence between the Mean-Shift Algorithm and the Cluster Tree

Ery Arias-Castro^{*} Wanli Qiao[†]

Abstract

Two important nonparametric approaches to clustering emerged in the 1970's: clustering by level sets or cluster tree as proposed by Hartigan, and clustering by gradient lines or gradient flow as proposed by Fukunaga and Hosteler. In a recent paper [2], we argue the thesis that these two approaches are fundamentally the same by showing that the gradient flow provides a way to move along the cluster tree. In making a stronger case, we are confronted with the fact the cluster tree does not define a partition of the entire support of the underlying density, while the gradient flow does. In the present paper, we resolve this conundrum by proposing two ways of obtaining a partition from the cluster tree — each one of them very natural in its own right — and showing that both of them reduce to the partition given by the gradient flow under standard assumptions on the sampling density.

Keywords and phrases: clustering; level sets; cluster tree; gradient lines; gradient flow; MeanShift algorithm; dynamical systems; ordinary differential equations

1 Introduction

In the 1970's, two distinctively nonparametric approaches to clustering were proposed, and we argue in this paper that they are fundamentally the same.

1.1 The cluster tree

One of these approaches was the one that Hartigan proposed in his pioneering book on the topic [23], which was published in 1975. In this perspective, the connected components of the upper-level sets of the population density are the candidate clusters, and are seen as "regions of high density separated from other such regions by regions of low density". (Similar takes on clustering emerged around the same time, including in [28], but historically this perspective has been attributed to Hartigan.) This view of clustering is not complete in the sense that it depends on a choice of level, which is not at all obvious. Adopting an exploratory stance, Hartigan recommended looking at the entire tree structure, which he called the "density-contour tree" and is now better known as the *cluster tree*. This structure is the partial ordering between clusters that comes with the set inclusion operation: indeed, as defined, two clusters are either disjoint or one of them contains the other. It is important to note that *the cluster tree does not provide a complete partitioning of the space*. It is in fact common to see the region outside the identified clusters as noise, even though in

^{*}University of California, San Diego, California, USA (https://math.ucsd.edu/~eariasca/)

[†]George Mason University, Fairfax, Virginia, USA (https://mason.gmu.edu/~wqiao/)

the typical situation this distinction or labeling does not appear natural. See Figures 1 and 2 for illustrations in dimension 1 and 2, respectively.

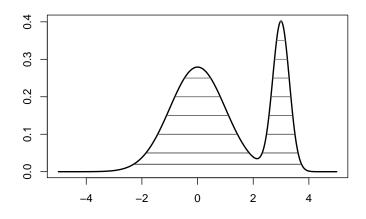


Figure 1: A sample of upper level sets of a density in dimension d = 1 with two modes (which happens to be the mixture of two normal distributions). At any level $0 < t \le t_0$, where $t_0 \approx 0.0348$ is the value of the density at the local minimum, \mathcal{U}_t is connected, and thus corresponds to the cluster at the level. At any level $t_0 < t \le t_1$, where $t_1 \approx 0.2792$ is the value of the density at its local maximum near x = 0, \mathcal{U}_t has exactly two connected components, and these are the clusters at that level. (At $t = t_1$, one of the clusters is a singleton.) Finally, at $t_1 < t \le t_2$, where $t_2 \approx 0.4021$ is the value of the density at its global maximum (near x = 3), \mathcal{U}_t is again connected, and is thus the cluster at that level. (At $t = t_2$, the cluster is a singleton.)

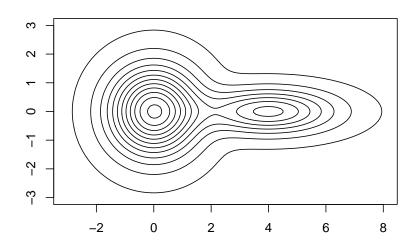


Figure 2: A sample of upper level sets of a density in dimension d = 2 with two modes (which happens to be the mixture of two normal distributions, one with a non-scalar covariance matrix). The situation is similar to that of Figure 1, where the number of connected components of the upper level set at t is = 1 one when $0 < t \le t_0$, where t_0 is the value of the density at the saddle point; = 2 when $t_0 < t \le t_1$, where t_1 is the value of the density at the local (but not global) maximum; and = 1 again when $t_1 < t \le t_2$, where t_2 is the maximum value of the density.

Despite not providing an actual clustering of the population (or sample, in practice), the perspective offered in the form of the cluster tree has been influential in statistical research: the estimation of the cluster tree is studied, for example, in [12, 19, 38, 48, 49, 54], and the choice of threshold the level is considered, for example, in [45–47]. The estimation of level sets has itself received a lot of attention in the literature [13, 31, 36, 37, 39, 44, 51, 53].

1.2 The gradient flow

The other approach is the one that Fukunaga and Hosteler proposed in an article [21], incidentally also published in 1975. In that article, they proposed to use the gradient lines of the population density to move an arbitrary a point upward along the curve of steepest ascent in the topography given by the density. Under some regularity conditions related to Morse theory [9], almost all points in the support of the density (i.e., the population) are in this way moved to a mode (i.e., a local maximum) of the density, and a partition of the population is obtained by grouping together the points ending at the same mode. See Figure 3 for an illustration.

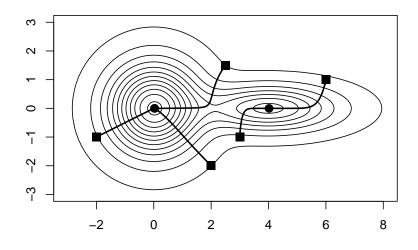


Figure 3: A sample of gradient ascent lines for the density of Figure 2. The square points are the starting points, while the round points are the end points, which are not only critical points but also local maxima (modes) in this example.

This approach to clustering has been rediscovered over the years [15, 30, 40]. It has also generated a lot of activity on the methodology side. This was started by Fukunaga and Hosteler themselves as they proposed a method in their original paper which is today known as the *blurring MeanShift* algorithm. Interestingly, this method is not strictly plug-in, and in fact behaves quite differently. Plug-in methods came later, when Cheng [16] proposed what is now known as the *MeanShift* algorithm. Since then, other methods been proposed, including *MedoidShift* [42], *QuickShift* [52], *MedianShift* [41], and more [6, 7, 10]. The maximum slope approach of Koontz et al. [29] is also in that family. Carreira-Perpiñán [8] provides a fairly recent review of this work. The MeanShift algorithm, and the twin problem of estimating the gradient lines of a density, are now well-understood [1, 5, 15–17]. The behavior of the blurring MeanShift algorithm is not as well understood, although some results do exist [6, 7, 16]. In this gradient flow approach to clustering, the density modes represent clusters, and this may have also contributed to motivate research work on the estimation of density modes [4, 18, 22, 24, 34, 43], some of the methods being based on the gradient flow [26, 50]. (Note that modes have been recognized as important features of a density for much longer, at least since Pearson [35].)

1.3 Contribution

The cluster tree proposed by Hartigan [23] and the gradient flow proposed by Fukunaga and Hostetler [21] are clearly related by the central role that modes play in both of them: in the cluster tree, the modes correspond to the leaves; in the gradient flow, the modes correspond to the end points. And, indeed, recent survey papers in the area by Chacón [11], Menardi [32] discuss them together under the umbrella name of *modal clustering*.

In a recent paper [2], we go a step further and highlight even stronger ties. We do so by noting that the gradient flow is in a sense compatible with the cluster tree, in that a gradient line does not cross from one cluster to another at the same level and thus respects the partial ordering given by the cluster tree; and by showing how the gradient flow provides a way to move up and down the cluster tree, in the sense that between critical levels, the gradient flow yields a homeomorphism between a cluster and any of its descendants.

In the present paper, we draw more concrete, and arguably even more closer, ties, which we believe establish these two approaches as being essentially equivalent. By necessity, we work under standard regularity assumptions on the density that guarantee that the gradient flow is well-defined and behaves appropriately. And we do so by suggesting a couple of ways — which we believe to be very natural — to obtain a partition from the cluster tree, and then prove that this partition coincides with the partition given by the gradient flow.

The remainder of the paper is organized as follows. Section 2 provides the framework, introduces some concepts and the related notation. Section 3 is the heart of the paper and is where we describe the two algorithms for obtain a partition from the cluster tree (Algorithm 1 and Algorithm 2), and where we state our main results (Theorem 3.1 and Theorem 3.2). Section 4 is a discussion section. The technical proofs are gathered in Section 5.

2 Setting and preliminaries

Since we discuss approaches to clustering that are both defined based on the sampling density, we discuss and compare them in that context: we have full access to the underlying density, denoted f throughout. All the features that we mention in the paper, in particular (upper) level sets and the cluster tree, gradient lines and the gradient flow, and modes, are always understood in reference to that density.

The density f is with respect to the Lebesgue measure on \mathbb{R}^d and is assumed to satisfy the following conditions:

- Zero at infinity. f converges to zero at infinity, meaning, $f(x) \to 0$ as $||x|| \to \infty$.
- $Twice \ differentiable. \ f$ is twice continuously differentiable everywhere with bounded zeroth, first, and second derivatives.
- Non-degenerate critical points. The Hessian is non-singular at every critical point of f.

The first condition is equivalent to f having bounded positive (upper) level sets — see below. A function that satisfies the last condition is sometimes referred to as a *Morse function* [33]. Similar conditions are standard in the literature cited in the Introduction. We discuss possible extensions in Section 4.2.

Remark 2.1. The reader will notice that the dimension of the observation space does not play an important role. Of course, in practice, the related methodology has to contend with a standard curse of dimensionality.

2.1 Level sets and cluster tree

For a positive real number t > 0, the t-level set of f is given by

$$\mathcal{L}_t \coloneqq \{x \colon f(x) = t\}. \tag{1}$$

while the t-upper level set of f is given by

$$\mathcal{U}_t \coloneqq \{x \colon f(x) \ge t\}. \tag{2}$$

Throughout, whether specified or not, we will only consider levels that are in $(0, \max f)$. Note that, because f converges to zero at infinity and is continuous, its (upper) level sets are compact.

In the level set view of clustering, any connected component of any upper level set is considered a (potential) cluster. The cluster tree, as we consider it here, is then the partial ordering that results from the fact that two clusters are either disjoint or one of them includes the other. (The reader is invited to verify this statement, which comes from the fact that $\mathcal{U}_t \subset \mathcal{U}_s$ when $s \leq t$, as is obvious from the definition in (2).)

We say that \mathcal{C} is a *cluster* if it is a connected component of an upper level set. We say it is a *leaf cluster* if the cluster tree does not branch out past \mathcal{C} , or said differently, if all the descendants of \mathcal{C} have at most one child. The last descendant of a leaf cluster is a singleton defined by a mode, and we will use that mode to represent the corresponding lineage. For a point x and $t \leq f(x)$, let $\mathcal{C}_t(x)$ denote the connected component of \mathcal{U}_t that contains x.

2.2 Gradient lines and gradient flow

Fukunaga and Hostetler [21] suggest to "assign each [point] to the nearest mode along the direction of the gradient". Formally, the gradient ascent line starting at a point x is the curve given by the image of γ_x , the parameterized curve defined by the the following ordinary differential equation (ODE)

$$\gamma_x(0) = x; \quad \dot{\gamma}_x(t) = \nabla f(\gamma_x(t)). \tag{3}$$

Under our conditions on f, ∇f is Lipschitz, and this is enough for standard theory for ODEs [25, Sec 17.1] to justify this definition. This, and the fact that this is a gradient flow [25, Sec 9.3], gives the following.

Lemma 2.2. For any x, the function γ_x defined in (3) is well-defined on $[0, \infty)$, with $\gamma_x(t)$ converging to a critical point of f as $t \to \infty$.

Checking that $s \mapsto f(\gamma_x(s))$ is non-decreasing is simply due to

$$\frac{\mathrm{d}}{\mathrm{d}s}f(\gamma_x(s)) = \|\nabla f(\gamma_x(s))\|^2 \ge 0.$$
(4)

The basin of attraction of a point x_0 is defined as $\{x : \gamma_x(\infty) = x_0\}$. Note that this set is empty unless x_0 is a critical point (i.e., $\nabla f(x_0) = 0$).

In the gradient line view of clustering, we call a cluster any basin of attraction of a mode. It turns out that, if f is a Morse function [33], then all these basins of attraction, sometimes called stable manifolds, provide a partition of the support up to a set of zero measure.

Lemma 2.3. Under the assumed regularity conditions, the basins of attraction of the local maxima, by themselves, cover the population, except for a set of zero measure.

Indeed, by Lemma 2.2, the basins of attraction partition the entire population. In addition, the set of critical points is discrete [3, Cor 3.3], the basin of attraction of each critical point that is not a local maximum is a (differentiable) submanifold of co-dimension at least one¹ [3, Th 4.2], and therefore has zero Lebesgue measure. For more background on Morse functions and their use in statistics, see the recent articles of Chacón [9] and Chen et al. [14].

In their paper, Fukunaga and Hostetler [21] propose to discretize the following variant of the gradient ascent flow

$$\xi_x(0) = x; \quad \dot{\xi}_x(t) = \frac{\nabla f(\xi_x(t))}{f(\xi_x(t))}.$$
(5)

Note that this is the gradient flow given by $\log f$, while the flow defined in (3) is the gradient flow given by f itself. The rationale given in [21] is that the latter helps move points in low-density regions upward more quickly, but note that, regardless, the gradient lines defined by these two flows coincide — only the speed at which a line is traveled changes. Later in the paper, we use another variant: the gradient line parameterized by the level, which takes the form

$$\zeta_x(0) = x; \quad \dot{\zeta}_x(t) = \frac{\nabla f(\zeta_x(t))}{\|\nabla f(\zeta_x(t))\|^2}.$$
(6)

Indeed, $\dot{\zeta}_x(t) \propto \nabla f(\zeta_x(t))$, so that ζ_x traces the same gradient line as γ_x defined in (3), and elementary derivations show that $f(\zeta_x(t)) = t - f(x)$ for all applicable t, knowing that here the flow is only defined for $t \in [0, f(x_*) - f(x))$, where x_* denotes the critical point to which x is attracted. In Lemma 5.8, we show that $\zeta_x(t)$ converges to x_* as $t \nearrow f(x_*) - f(x)$, as expected.

Remark 2.4. The difference between the MeanShift algorithm and the blurring MeanShift algorithm does not arise at the population level, but at the sample level, and has to do, roughly, with whether the data points remain fixed or are updated with each iteration of a Euler discretization of (5).

2.3 Metric projection and reach

The concepts of metric projection and reach, the latter introduced by Federer [20], will play an important role. For a point x and $\delta > 0$, $B(x, \delta)$ is the open ball centered at x of radius δ . For $\mathcal{A} \subset \mathbb{R}^d$ and $\delta > 0$, define its δ -neighborhood as

$$B(\mathcal{A},\delta) \coloneqq \bigcup_{a \in \mathcal{A}} B(a,\delta) = \{x : \operatorname{dist}(x,\mathcal{A}) < \delta\},\tag{7}$$

where $\operatorname{dist}(x, \mathcal{A}) \coloneqq \inf\{\|x - a\| : a \in \mathcal{A}\}$. The projection (aka metric projection) of a point x onto a closed set \mathcal{A} is the subset points in \mathcal{A} that are closest to x. That subset is nonempty if \mathcal{A} is non-empty. We say that x has a unique projection onto \mathcal{A} if its projection is a singleton. The reach of $\mathcal{A} \subset \mathbb{R}^d$, denoted $\rho(\mathcal{A})$, is defined as the infimum over $\delta > 0$ such that every point in $B(\mathcal{A}, \delta)$ has a unique projection onto \mathcal{A} . Thus the projection on a set \mathcal{A} is well-defined on $B(\mathcal{A}, \rho(\mathcal{A}))$.

3 Cluster tree: A successive projection algorithm

The cluster tree was presented by Hartigan [23] as a partial order structure on the clusters defined by the level sets. To this day, there is no clear proposal for a partition of the entire population

¹The requirement in that theorem that the function be compactly supported is clearly not essential.

based on the cluster tree. (When we say 'entire population', we mean the support of the density understood as being up to a set of measure zero.) We present below what we see as a natural definition. The core idea is intuitive enough: each point in the population is moved upward the cluster tree to a leaf mode. The implementation of this idea is not as straightforward, although it remains natural: discretize the levels and project on successively higher and higher level sets. It turns out that, as the level discretization becomes finer and finer, this algorithm is well-defined for a larger and larger proportion of the population, covering almost all the population, eventually. And this behavior does not depend on the particular discretization. Moreover, the limiting sequence obtained in this fashion converges in a proper sense to the gradient ascent line with origin the starting point, implying, therefore, that clustering according to the cluster tree — if understood as doing the above — coincides with clustering according to the gradient flow. And this is our central message, announced in the Introduction.

3.1 Moving up the cluster tree: Algorithm 1

We define a way — which we believe to be very natural — of moving up the cluster tree, starting at an arbitrary point in the population and ending at a leaf cluster. This process will result in a partitioning of the entire population. In this first version, we discretize the levels. Let η denote the size of the discretization step.

Algorithm 1. Given any point x in the support of f, define the sequence of levels: set $t_0 = f(x)$, and for $k \ge 1$, let $t_k = t_0 + k\eta$. Then build the following sequence of points: set $q_0 = x$, and for $k \ge 1$, let q_k denote a metric projection of q_{k-1} onto \mathcal{L}_{t_k} ; if $q_k \notin \mathcal{C}_{t_{k-1}}(q_{k-1})$ or if $\mathcal{L}_{t_k} = \emptyset$, stop and return $\arg \max_{\mathcal{C}_{t_{k-1}}(q_{k-1})} f$.

Note that the algorithm must end in a finite number of steps since the level increases by η are every step. The condition that the new projection point remains inside the cluster associated with the current point is there to ensure that the sequence respects the partial ordering that is the cluster tree, and in particular prevents long jumps across the cluster tree.

We also remark that other options include stopping when a projection is not unique; stopping when reaching a leaf cluster; and pursuing all possible paths when a projection is not unique and returning all the leaf clusters reached in that a way. It turns out that these options are essentially equivalent for almost all the points in the population under the regularity assumed of the density.

Theorem 3.1. Suppose that x is in the basin of attraction of a mode x_* . Then, for η small enough, Algorithm 1 given x as starting point returns the mode x_* Furthermore, as $\eta \to 0$, the polygonal line connecting the sequence (q_k) computed by the algorithm converges to the gradient ascent line originating at x.

The first part of the theorem is established by showing that the sequence that the algorithm computes enters a leaf cluster containing x_* , and once this is established, the sequence must remain there by construction. This is done by comparing the sequence with the following sequence sampled from the gradient line: $z_0 = x$, and for $k \ge 1$, $z_k = \zeta_x(t_k - t_0)$. In the second part, convergence is with respect to the Hausdorff metric for subsets in \mathbb{R}^d — see (19).

By Lemma 2.3, the result applies to almost all points in the support of f. The theorem thus shows that the way of partitioning the population according to the cluster tree provided by Algorithm 1 in the infinitesimal limit $\eta \to 0$ — which again we find rather natural — is equivalent to partitioning the population according to the gradient flow.

3.2 Moving up the cluster tree: Algorithm 2

We look at another natural way of moving up the cluster tree. In this second variant, we control the spatial step size as opposed to the level step size in the previous algorithm. Let the spatial step size be $\varepsilon > 0$.

Algorithm 2. Given a point x in the population, successively project onto the highest level set within distance ε : set $t_0 = f(x)$ and $q_0 = x$, and for $k \ge 1$, let $t_k = \max\{f(y) : ||y - q_{k-1}|| \le \varepsilon\}$, and let q_k denote a projection of q_{k-1} onto \mathcal{L}_{t_k} ; if $q_k = q_{k-1}$, stop and return that point.

Unlike the previous algorithm, it is not obvious that Algorithm 2 will end in a finite number of steps. We note that, as before, other options are possible, but again, they would be equivalent for almost all points in the population.

Theorem 3.2. Suppose that x is in the basin of attraction of a mode x_* . Then, for ε small enough, Algorithm 2 given x as starting point returns the mode x_* . Furthermore, as $\varepsilon \to 0$, the polygonal line connecting the sequence (q_k) computed by the algorithm converges to the gradient ascent line originating at x.

The first part of the theorem is established by showing that the sequence that the algorithm computes converges to the mode. We note that such a convergence, if it happens, must happen in a finite number of steps since the moment x_* is within distance ε of q_k , we have $q_{k+1} = x_*$ and the process stop. The technical arguments are otherwise similar to those underlying Theorem 3.1.

As before, by Lemma 2.3, the result above applies to almost all points in the population, thus establishing that partition given by Algorithm 2 in the infinitesimal limit $\eta \to 0$ — another natural way of dividing the support according to the cluster tree — is equivalent to partitioning the population according to the gradient flow.

4 Discussion

4.1 Comparison with Euler's methods

The forward and the backward Euler methods are two well-known numerical methods for solving ODEs. Fukunaga and Hostetler [21] suggested to use the forward Euler method to approximate the gradient flow of (5): for a fixed small $\varepsilon > 0$, starting from a given point $x_0 = x$, successively compute

$$x_{i+1} = x_i + \varepsilon \frac{\nabla f(x_i)}{f(x_i)}, \quad i = 0, 1, 2, \dots,$$
 (8)

until convergence, where the gradient of $\log f$ at the current location is explicitly used to generate the next point in the sequence. As remarked in Section 1.2, the method that they proposed now known as the blurring MeanShift algorithm — is not a plug in implementation of this. Such a method came later from Cheng [16] — a method now known as the MeanShift algorithm. A more detailed discussion of the connection between the MeanShift algorithm and the forward Euler method is given in [1].

In contrast to the forward Euler method, the backward Euler method is an implicit approach: for a fixed small $\varepsilon > 0$, starting from a given point $x_0 = x$, the backward Euler method computes

$$x_{i+1} = x_i + \varepsilon \nabla f(x_{i+1}), \quad i = 0, 1, 2, \dots,$$
(9)

until convergence. Below we argue that our Algorithm 1 and Algorithm 2 can be viewed as two variants of the backward Euler method. The backward Euler method is known to be stable and the generated sequence has a monotonic property, which is also shared by our two algorithms. Algorithm 1: recall that before the algorithm stops, q_k is a metric projection of q_{k-1} onto \mathcal{L}_{t_k} , where $t_k = t_0 + k\eta$. When η is small enough, $q_{k-1} - q_k$ is normal to \mathcal{L}_{t_k} at q_k , so that we can write

$$q_k = q_{k-1} + \varepsilon_k \nabla f(q_k), \tag{10}$$

where, this time, ε_k depends on k and is determined by the property that it is smallest such as to guarantee that $q_k \in \mathcal{L}_{t_k}$. The dynamical systems (9) and (10) are otherwise the same. It is in this sense that we view Algorithm 1 as being a variant of the backward Euler method.

Algorithm 2: similar to Algorithm 1, q_k is a projection of q_{k-1} onto \mathcal{L}_{t_k} but using a different definition of $t_k = \max\{f(y) : \|y - q_{k-1}\| \leq \varepsilon\}$. We can, of course, use the expression in (10) again to interpret Algorithm 2 as a variant of the backward Euler method. There is also a different perspective: In Algorithm 2, the metric projection of q_{k-1} to \mathcal{L}_{t_k} and the maximization of f over $\partial B(q_{k-1}, \varepsilon)$ are in fact the same thing except for the very last step. (This is not completely obvious, but not hard to anticipate, and we omit further details.) That is, the projection point q_k , unless it is the final output, is the solution to the following maximization problem with a constraint:

maximize
$$f(y)$$
, subject to $||y - q_{k-1}||^2 = \varepsilon^2$. (11)

With a Lagrange multiplier λ , the corresponding Lagrange function of the above problem is

$$L(y,\lambda) \coloneqq f(y) - \lambda(\|y - q_{k-1}\|^2 - \varepsilon^2).$$

$$\tag{12}$$

Taking the gradient of L with respect to y and equating it to 0, we obtain

$$\nabla f(y) = 2\lambda(y - q_{k-1}). \tag{13}$$

Since we know q_k is the solution, we can write

$$q_k = q_{k-1} + \frac{1}{2\lambda} \nabla f(q_k), \tag{14}$$

where λ has to be solved using (13) and the constraint in (11). We have thus argued that, compared with the original backward Euler method in (9), (14) can also be considered as a variant with a varying step size, which here needs to be determined to guarantee that $||q_k - q_{k-1}|| = \varepsilon$ before the very last step.

4.2 Milder assumptions on the density

The assumptions that we made of the density are very standard in this literature, and they are mostly driven by the necessity to have gradient lines be well-defined and well-behaved, and to have Morse theory apply. But if this can be guaranteed in other ways, then it seems possible to extend the results to other densities.

A case in point — one that is relatively easy to address — is the assumption that the modes are non-degenerate. It's not hard to extend the first part of Theorem 3.1 and first part of Theorem 3.2 — which are the main parts since they imply the equivalence that is the thesis of this paper — to a setting where some modes are degenerate. We do assume that the modes are isolated, however, and this is now a separate assumption. (Non-degenerate modes are automatically isolated.) Indeed, take Algorithm 1, and notice that the first part of Theorem 3.1 is stated for fixed η . Then the idea is very simple: modify the density within the very last level set containing the mode (or the second-to-last if the last level corresponds to the mode's level) in such a way that the resulting function has a non-degenerate mode at the same location and no other mode within the region of modification. Then, since the algorithm builds the sequence without having to access the values of the density inside that region, the sequence it builds is identical up to the second-to-last step, but also the very last step since it also corresponds to jumping directly to the mode. Formalizing this is rather straightforward, but tedious, and we do not provide further details.

Another similar extension is to situations in which the density has a flat top. This is a situation in which a level set has non-empty interior, in which case each connected component of such a level set that has non-empty interior is considered a flat top and is for an end leaf in the cluster tree. The algorithms that we have considered continue to work. From the gradient flow perspective, points whose gradient ascent lines end at the same flat top are clustered together. And it is not hard to see that the equivalence remains the same in that the first part of Theorem 3.1 and first part of Theorem 3.2 continue to apply. This can be argued in the same way, by modifying the density a little bit within each flat top to make it of Morse-type. Again, making this rigorous is not hard to do, but laborious.

Where the results do not apply, and in fact the equivalence because rather questionable, is when the density has discontinuities. In that case, clustering by gradient flow seems less appropriate (even if the density is piecewise smooth), as the discontinuity imply a saliency of a larger magnitude that is better captured by a level set approach to clustering.

4.3 Bound on the Hausdorff distance

We designed Algorithm 1 and Algorithm 2 as natural ways to obtain a partition from the cluster tree, and the analysis we provide for them in Theorem 3.1 and Theorem 3.2 establishes that both are equivalent to the partition defined by the gradient flow when the step size converges to zero — which really is also natural given the context. As this was our main goal, this qualitative analysis is enough for our purposes.

However, it turns out that our proof arguments can be easily augmented to yield a convergence rate for the polygonal line generated by any one of these two algorithms and the corresponding gradient line. A relatively small elaboration of these arguments yields that the Hausdorff distance between these two lines is $O(\sqrt{\eta})$ for Algorithm 1 and $O(\varepsilon)$ for Algorithm 2.

We provide more formal arguments establishing these rates in Section 5.2.3 and Section 5.3.3. We do not know if these rates are sharp, but this is very tangential to our main purpose here.

4.4 Uniform consistency of Algorithm 1 and Algorithm 2

Theorem 3.1 and Theorem 3.2 only give pointwise (i.e., for a fixed x as the starting point) convergence results for the two algorithms. It turns out that this convergence behavior is also uniform in the following sense. For Algorithm 1, there is a measurable set Ω_{η} with probability at least $1 - g(\eta)$ for some $g(\eta) \to 0$ as $\eta \to 0$ such that Algorithm 1 applied to any $x \in \Omega_{\eta}$ returns the associated mode, meaning, $\lim_{t\to\infty} \gamma_x(t)$. And an analogous result applies for Algorithm 2.

We give more formal arguments in Section 5.2.4 and Section 5.3.4.

A rate of convergence of the order of $g(\eta) = O(\sqrt{\eta})$ can also be obtained if one adopts the framework of Chen et al. [14], and assumes the same conditions of the density, including the assumption (D) there that requires that "the gradient flow to move away from the boundaries of clusters", where a "cluster" refers to the basin of attraction of a mode. Other conditions include that f is a Morse function with bounded support and is thrice differentiable with bounded third derivatives. Details are omitted.

4.5 Methodology inspired by Algorithm 1 and Algorithm 2

Algorithm 1 and Algorithm 2 were proposed as ways to obtain a partition of the population which, based on successive projections onto higher and higher level sets, may merit to be considered 'natural'. And we showed that both ways lead to the partition given by the gradient flow. This equivalence between level set or cluster tree clustering and gradient lines or gradient flow is exactly what we were aiming for.

At the same time, these algorithms can be easily turned into methods by simply applying them on an estimate of the density instead of the density itself when, in the usual framework where only a sample is available, the latter is not available. This plug-in approach yields the following two clustering methods.

Method 1. Given a sample, $x_1, \ldots, x_n \in \mathbb{R}^d$, estimate the density to obtain \hat{f} . Given some $\eta > 0$, apply Algorithm 1 to each data point with \hat{f} in place of f: let c_i denote what the algorithm returns when applied to x_i . Group the data points according to the distinct elements in $\{c_1, \ldots, c_n\}$.

Method 1 can be related to the *QuickShift* algorithm proposed by Vedaldi and Soatto [52]. QuickShift works as follows: based on a sample and an estimate of the density, starting at an arbitrary point, the algorithm iteratively moves to the closest data point whose estimated density is strictly larger than the current value, as long as this data point is within a given distance. Jiang [26] and Jiang et al. [27] examined the theoretical properties of this method and a variant. In Method 1, the points on a trajectory are forced to be on certain level sets. This guarantees that the level increases by η with every step except possibly for the very last step. Note that, in our context, this was motivated from a need to discretize the process of moving up the cluster tree and not for methodological reasons.

Method 2. Same as Method 1 but with Algorithm 2 (provided with $\varepsilon > 0$) in place of Algorithm 1.

Method 2 can be related to the *MaxShift* algorithm that we are proposing and in the process of studying (work in progress at the moment of writing). MaxShift is a kind of dual to QuickShift, and works as follows: based on a sample and an estimate of the density, starting at an arbitrary point, the algorithm iteratively moves to the data point whose estimated density is largest, as long as this data point is within a given distance. In Method 2, the process is, at least in appearance, a bit more careful in that it has the point move to the closest point at the highest level achieved within a certain range. Note that, again, this design choice is motivated not by methodological considerations, but by the main goal of this paper, which was to propose natural ways of moving up the cluster tree — and then showing that these are in a sense equivalent to follow the gradient lines upward.

In any case, we are not proposing these methods as competitors of these or other MeanShift variants, as their implementation appears to be cumbersome and computationally intensive because of having to estimate very many (as η or ε are chosen small) level sets and having to project onto them. The estimation of the density can be done, for example, by kernel density estimation with bandwidth chosen by leave-one-out cross-validation. Even after having chosen the bandwidth automatically, there remains the choice of η or ε , which is analogous to the choice of step size in a forward Euler implementation of the gradient flow — the MeanShift method of Cheng [16]. This choice is nontrivial, as is often the case for the choice of tuning parameter(s) in a clustering method.

All that being said, these methods can be shown to be consistent. This can be developed in three steps in a typical way as, for example, detailed in the proof of [1, Th 2]. Below we give a brief sketch for these three steps with the intention of convincing the reader that a formal proof is not at all far beyond.

- Step 1: By estimating f by kernel density estimation with an appropriate kernel, for example, we obtain \hat{f} that satisfies all the same assumptions we have required for f. Therefore, Theorem 3.1 and Theorem 3.2 apply to \hat{f} , that is, the polygon lines connecting the sequences generated in Method 1 and Method 2 are close approximations to the gradient flow lines induced by \hat{f} .
- Step 2: When the sample size is large enough, \hat{f} and f, and their derivatives up to the second order, are close to each other, which further implies by some classical stability result for ODEs [25, Sec 17.5], that their induced gradient flow lines are consistent.
- Step 3: Combining the results in Step 1 and Step 2, we can then immediately say that the polygon lines connecting the sequences in Method 1 and Method 2 are consistent estimators of the gradient flow line of f, if their starting points are the same, and the gradient flow line ends at a mode.

In fact, the rates discussed in Section 4.3 in the population setting can be shown — again following standard arguments — to transfer to the sample setting.

5 Technical details

Recall the assumptions placed on the density f in Section 2. In particular, it is differentiable and its gradient is bounded and is Lipschitz. We let κ_1 denote the sup norm of the gradient and let κ_2 denote its Lipschitz constant. Then f is κ_1 -Lipschitz, meaning

$$|f(y) - f(x)| \le \kappa_1 ||y - x||, \quad \forall x, y,$$
 (15)

and ∇f is κ_2 -Lipschitz, meaning

$$\|\nabla f(y) - \nabla f(x)\| \le \kappa_2 \|y - x\|, \quad \forall x, y,$$
(16)

and the following Taylor expansion holds

$$|f(y) - f(x) - \nabla f(x)^{\mathsf{T}} (y - x)| \le \frac{1}{2} \kappa_2 ||y - x||^2, \quad \forall x, y.$$
(17)

We will denote $N(x) \coloneqq \nabla f(x) || \nabla f(x) ||$, which gives the inward-pointing unit normal of $\mathcal{L}_t = \{f = t\}$ at x whenever $\nabla f(x) \neq 0$.

Throughout, we let

$$F(x) \coloneqq \frac{\nabla f(x)}{\|\nabla f(x)\|^2},\tag{18}$$

which is the function that defines the ODE given in (6).

When we speak of distance between sets we mean the Hausdorff distance, which for $\mathcal{A}, \mathcal{B} \subset \mathbb{R}^d$ is defined as

$$d_H(\mathcal{A},\mathcal{B}) \coloneqq \max\left\{d_H(\mathcal{A} \mid \mathcal{B}), d_H(\mathcal{B} \mid \mathcal{A})\right\}, \qquad d_H(\mathcal{A} \mid \mathcal{B}) \coloneqq \sup_{a \in \mathcal{A}} \inf_{b \in \mathcal{B}} \|a - b\|.$$
(19)

5.1 Preliminaries

Following [20], for a set \mathcal{A} and $x \in \mathcal{A}$, $\rho(\mathcal{A}, x)$ denotes the supremum over r > 0 such that the metric projection onto \mathcal{A} is well-defined in the whole of B(x, r). By definition, $\rho(\mathcal{A})$ is the infimum of $\rho(\mathcal{A}, x)$ over $x \in \mathcal{A}$.

The following is an immediate consequence of [20, Lem 4.8(2)].

Lemma 5.1. Take a set \mathcal{A} and $x \in \mathcal{A}$ such that $r := \rho(\mathcal{A}, x) > 0$. Then \mathcal{A} admits a tangent space at x. Also, the metric projection onto \mathcal{A} , denoted P, is well-defined on B(x,r), and for any $y \in B(x,r)$, P(y) = x and x - y is orthogonal to the tangent space of \mathcal{A} at x.

The following is a quantitative version of [20, Lem 4.11], distilled from its own proof.

Lemma 5.2. For any level t > 0 and any $x \in \mathcal{L}_t$, $\rho(\mathcal{L}_t, x) \ge (1/4\kappa_2) \|\nabla f(x)\|$.

Lemma 5.3. Take x such that $\nabla f(x) \neq 0$ and let $t \coloneqq f(x)$. Then, if $\eta > 0$ is small enough that $\eta \leq \|\nabla f(x)\|^2/2\kappa_2$, it holds that $\operatorname{dist}(x, \mathcal{L}_{t+\eta}) \leq 2\eta/\|\nabla f(x)\|$.

Proof. By (17), we have, for u > 0,

$$f(x+uN(x)) \ge f(x)+u \|\nabla f(x)\| - \frac{1}{2}\kappa_2 u^2.$$
(20)

Applying this with $u_0 = \|\nabla f(x)\|/\kappa_2$, and letting $x_0 \coloneqq f(x+u_0N(x))$, gives $f(x_0) \ge t + \|\nabla f(x)\|^2/2\kappa_2$. Because f is continuous on the half-line $\{x + \lambda N(x) : \lambda > 0\}$, if $\eta \le \|\nabla f(x)\|^2/2\kappa_2$, then necessarily, there is $u_1 \le u_0$ such that $f(x+u_1N(x)) = t+\eta$, which then forces $\operatorname{dist}(x, \mathcal{L}_{t+\eta}) \le \|x-(x+u_1N(x))\| = u_1$. And because $f(x+u_1N(x)) \ge t+u_1 \|\nabla f(x)\|/2$, we also have that $u_1 \le 2\eta/\|\nabla f(x)\|$.

Let P_t denote the metric projection onto \mathcal{L}_t , which is well-defined on $B(\mathcal{L}_t, \rho(\mathcal{L}_t))$. Combining the last two lemmas, we get the following

Lemma 5.4. Take x such that $\nabla f(x) \neq 0$ and let $t \coloneqq f(x)$. Then, if $\eta > 0$ is small enough that $\eta \leq \|\nabla f(x)\|^2/16\kappa_2$, it holds that $P_{t+\eta}(x)$ is well-defined and satisfies $\|P_{t+\eta}(x) - x\| \leq 2\eta/\|\nabla f(x)\|$.

Proof. The conditions of Lemma 5.3 are met, so if $y \in \mathcal{L}_{t+\eta}$ is closest to x, then $||y-x|| \leq 2\eta/||\nabla f(x)||$. Now, by (16),

$$\|\nabla f(y)\| \ge \|\nabla f(x)\| - \kappa_2 \|y - x\|$$
(21)

$$\geq \|\nabla f(x)\| - \kappa_2(2\eta/\|\nabla f(x)\|) \tag{22}$$

$$> \frac{1}{2} \|\nabla f(x)\|. \tag{23}$$

Calling in Lemma 5.2, and using the assumed bound on η , we derive

$$\rho(\mathcal{L}_{t+\eta}, y) > (1/4\kappa_2) \|\nabla f(y)\| \ge (1/8\kappa_2) \|\nabla f(x)\| \ge 2\eta/\|\nabla f(x)\| \ge \|y - x\|,$$

implying, by definition, that y is the unique projection of x onto $\mathcal{L}_{t+\eta}$.

Elementary derivations yield the following.

Lemma 5.5. When f is twice differentiable, the function F defined in (18) is once differentiable at any x where $\nabla f(x) \neq 0$, where its derivative is equal to

$$DF(x) = \frac{Hf(x)}{\|\nabla f(x)\|^2} - \frac{2\nabla f(x)\nabla f(x)^{\top} Hf(x)}{\|\nabla f(x)\|^4}.$$
(24)

In particular, $||DF(x)|| \leq 3||Hf(x)||/||\nabla f(x)||^2$ at any such x.

Lemma 5.6. There is a constant C > 0 that depends on f such that the following holds. Consider a level t > 0 and $x \in \mathcal{L}_t$ such that $\nabla f(x) \neq 0$. If $\eta > 0$ is small enough that $\eta \leq (1/C) \|\nabla f(x)\|^2$, then $P_{t+\eta}(x)$ is well-defined and satisfies

$$P_{t+\eta}(x) = x + \eta F(x) \pm \eta^2 \frac{C}{\|\nabla f(x)\|^3}.$$
(25)

Proof. Below, x and t are considered fixed. Let C be large enough that $\eta \leq ||\nabla f(x)||^2/16\kappa_2$, so that Lemma 5.4 applies to give us that $x_\eta \coloneqq P_{t+\eta}(x)$ is well-defined and satisfies

$$\|x_{\eta} - x\| \le 2\eta / \|\nabla f(x)\| \le (2/C) \|\nabla f(x)\|.$$
(26)

By Lemma 5.1, $x_{\eta} - x$ is parallel to $\nabla f(x_{\eta})$, so we can write

$$x_{\eta} - x = c_{\eta} \nabla f(x_{\eta}), \tag{27}$$

for some scalar $c_{\eta} > 0$. Using a Taylor expansion, we have for some $s_{\eta} \in (0, 1)$,

$$\eta = f(x_{\eta}) - f(x) \tag{28}$$

$$= [x_{\eta} - x]^{\mathsf{T}} \nabla f(s_{\eta} x_{\eta} + (1 - s_{\eta})x)$$

$$= c_{\eta} [\nabla f(x_{\eta})]^{\mathsf{T}} \nabla f(s_{\eta} x_{\eta} + (1 - s_{\eta})x).$$
(29)

Extracting the expression of c_{η} from (28) and plugging it into (27), we get

$$\frac{x_{\eta} - x}{\eta} = \frac{\nabla f(x_{\eta})}{[\nabla f(x_{\eta})]^{\mathsf{T}} \nabla f(s_{\eta} x_{\eta} + (1 - s_{\eta}) x)}.$$
(30)

We then develop the denominator using (16), to get

$$[\nabla f(x_{\eta})]^{\mathsf{T}} \nabla f(s_{\eta} x_{\eta} + (1 - s_{\eta}) x)$$
(31)

$$= \left[\nabla f(x_{\eta})\right]^{\mathsf{T}} \left(\nabla f(x_{\eta}) \pm \kappa_{2} \|x_{\eta} - x\|\right)$$
(32)

$$= \|\nabla f(x_{\eta})\|^{2} \pm \kappa_{2} \|x_{\eta} - x\| \|\nabla f(x_{\eta})\|.$$
(33)

Hence,

$$\frac{x_{\eta} - x}{\eta} = \frac{\nabla f(x_{\eta})}{\|\nabla f(x_{\eta})\|^2 \pm \kappa_2 \|x_{\eta} - x\| \|\nabla f(x_{\eta})\|}$$
(34)

$$= \frac{F(x_{\eta})}{1 \pm \kappa_2 \|x_{\eta} - x\| / \|\nabla f(x_{\eta})\|}.$$
(35)

By (16) and (26),

$$\|\nabla f(x_{\eta})\| \ge \|\nabla f(x)\| - \kappa_2 \|x_{\eta} - x\|$$
(36)

$$\geq (1 - \kappa_2(2/C)) \|\nabla f(x)\| \tag{37}$$

$$\geq \frac{1}{2} \|\nabla f(x)\|,\tag{38}$$

for C large enough, which then implies

$$\|x_{\eta} - x\| / \|\nabla f(x_{\eta})\| \le 4/C, \tag{39}$$

so that, taking C as large as needed, we have

$$\frac{x_{\eta} - x}{\eta} = F(x_{\eta}) \left(1 \pm 2\kappa_2 \|x_{\eta} - x\| / \|\nabla f(x_{\eta})\| \right).$$
(40)

Continuing,

$$F(x_{\eta}) = F(x) + \int_{0}^{1} DF(sx_{\eta} + (1 - s)x)(x_{\eta} - x) \mathrm{d}s$$
(41)

$$= F(x) \pm C_1 \|x_\eta - x\| / \|\nabla f(x)\|^2,$$
(42)

based on Lemma 5.5. Plugging this into (40) above, and also using the fact $||F(x)|| = 1/||\nabla f(x)||$, gives

$$x_{\eta} = x + \eta F(x) \pm C_2 \eta \|x_{\eta} - x\| / \|\nabla f(x)\|^2$$
(43)

$$= x + \eta F(x) \pm 2C_2 \eta^2 / \|\nabla f(x)\|^3, \tag{44}$$

using the first inequality in (26).

Lemma 5.7. Take any level $0 < t < \max f$, and any cluster at level t, meaning, any connected component of \mathcal{U}_t . Then that cluster contains at least one mode. Moreover, take any gradient ascent line that ends at a mode: if it intersects that cluster, then it must remain in that cluster and, therefore, end at one of the modes the cluster contains.

Proof. Take any connected component of \mathcal{U}_t and denote it by \mathcal{C}_t .

Since C_t is a compact set, $\mathcal{M} \coloneqq \arg \max_{x \in C_t} f(x)$ is a non-empty subset of C_t . Moreover, we claim that any point in \mathcal{M} is a mode. This is obvious if C_t is a singleton, therefore, assume this is not the case. Then C_t° is a connected component of $\mathcal{U}_t^{\circ} = \{f > t\}$. And a point in \mathcal{M} must be in that interior, by definition, since any point on the boundary of C_t is at level t. Therefore, \mathcal{M} is the set of maximizers in C_t° and from that we deduce that any point in \mathcal{M} is a local maximum, i.e., a mode. Hence, we have established that C_t contains at least one mode.

Take any gradient ascent line, say γ_x as defined in (3). Suppose that this line intersects C_t , so that there is $s \ge 0$ such that $\gamma_x(s) \in C_t$. Then for $r \ge s$, $f(\gamma_x(r)) \ge f(\gamma_x(s)) = t$, and therefore $\{\gamma_x(r) : r \ge s\} \subset U_t$. And since this is a continuous piece of curve, it must be entirely included in a connected component of U_t , and that component must be C_t because of the existing intersection at $\gamma_x(s)$. Finally, by assumption, γ_x converges to a mode, so that if it remains in C_t past a certain point, the mode it converges to must belong to C_t .

Lemma 5.8. Let x_* be a mode of f and let x be in the basin of x_* but $x \neq x_*$. Then

$$\zeta_x(t) \longrightarrow x_* \quad as \quad t \nearrow f(x_*) - f(x). \tag{45}$$

Proof. Let γ_x be the integral curve induced by the vector field ∇f originating from x, as defined in (3). Notice that for any $\tau \in [0, \infty)$,

$$f(\gamma_x(\tau)) - f(x) = \int_0^\tau \nabla f(\gamma_x(s))^\top \dot{\gamma}_x(s) \mathrm{d}s = \int_0^\tau \|\nabla f(\gamma_x(s))\|^2 \mathrm{d}s =: t(\tau).$$
(46)

Since $\|\nabla f(\gamma_x(s))\| > 0$ for any $s \in [0, \infty)$, t is a strictly increasing function of τ , and it has an inverse, denoted by $\tau(t)$, satisfying $\tau(0) = 0$. The definition in (46) and relation between t and τ give that

$$\lim_{\tau \to \infty} t(\tau) = f(x_*) - f(x) \quad \text{and} \quad \lim_{t \not\sim [f(x_*) - f(x)]} \tau(t) = \infty.$$

$$\tag{47}$$

Notice that t is differentiable as a function of τ , and $\dot{t}(\tau) = \|\nabla f(\gamma_x(\tau))\|^2$. Hence τ is also differentiable as a function of t, and

$$\dot{\tau}(t) = \|\nabla f(\gamma_x(\tau(t)))\|^{-2}.$$
(48)

This then leads to

$$\frac{\partial \gamma_x(\tau(t))}{\partial t} = \dot{\gamma}_x(\tau(t)) \,\dot{\tau}(t) = \frac{\nabla f(\gamma_x(\tau(t)))}{\|\nabla f(\gamma_x(\tau(t)))\|^2}, \quad \text{with} \quad \gamma_x(\tau(0)) = \gamma_x(0) = x, \tag{49}$$

which implies that $\zeta_x(t) = \gamma_x(\tau(t))$ for all $t \in [0, f(x_*) - f(x))$. Therefore

$$\lim_{t \nearrow f(x_*) - f(x)} \zeta_x(t) = \lim_{t \nearrow f(x_*) - f(x)} \gamma_x(\tau(t)) = \lim_{\tau \to \infty} \gamma_x(\tau) = x_*.$$

Lemma 5.9. Let x_* be a mode of f and let $t_* = f(x_*)$. For $0 < t < t_*$, let C_t denote the connected component of \mathcal{U}_t that contains x_* . Then there are non-increasing functions δ_- and δ_+ defined on $(0, t_*)$ such that $0 < \delta_- < \delta_+$ and $\delta_+(t) \rightarrow 0$ as $t \rightarrow t_*$, and

$$\bar{B}(x_*, \delta_-(t)) \subset \mathcal{C}_t \subset B(x_*, \delta_+(t)), \quad \text{for all } 0 < t < t_*.$$
(50)

In particular, one may take δ_{-} and δ_{+} such that $\delta_{-}(t) \asymp \delta_{+}(t) \asymp \sqrt{t_{*} - t}$ as $t \nearrow t_{*}$.

Proof. We first focus on (50). Notice that this part of proof only needs the modes to be isolated, but not necessarily non-degenerate, to accompany our comments in Section 4.2. For a fixed constant a > 1, define

$$\delta_{-}(t) = \sup\{\delta \ge 0 : B(x_*, \delta) \subset \mathcal{C}_t\} \quad \text{and} \quad \delta_{+}(t) = a \sup_{x \in \mathcal{C}_t} \|x - x_*\|.$$
(51)

Due to the fact that $C_t \subset C_{t'}$ for any $0 < t' \le t < t_*$, δ_- and δ_+ are non-increasing on $(0, t_*)$. It is also clear that $\delta_- < \delta_+$ and (50) is satisfied, using the compactness of C_t .

Next we show that $\delta_{-}(t) > 0$ for all $t \in (0, t_*)$. Let $\mathcal{B}_t = \mathcal{L}_t \cap \mathcal{C}_t$. Denote $\mathcal{U}_t := \{x : f(x) > t\}$. Then note that $\mathcal{U}_t = \mathcal{U}_t \cup \mathcal{L}_t$, and $\mathcal{C}_t = (\mathcal{C}_t \cap \mathcal{U}_t) \cup \mathcal{B}_t$. It is also clear that $\mathcal{U}_t \cap \mathcal{C}_t \subset \mathcal{C}_t^\circ$. Since \mathcal{C}_t is a compact set, we have $\partial \mathcal{C}_t = \mathcal{C}_t \vee \mathcal{C}_t^\circ \subset \mathcal{B}_t$, that is, f(x) = t for all $x \in \partial \mathcal{C}_t$. Define $\tilde{\delta}_-(t) := \inf_{x \in \mathcal{B}_t} ||x - x_*||$. For any $t \in (0, t_*)$, suppose that there exists $x \in \overline{B}(x_*, \tilde{\delta}_-(t))$ such that f(x) < t. By the continuity of f, there exists an interior point \tilde{x} of the line segment $[x, x_*]$ such that $\tilde{x} \in \partial \mathcal{C}_t \subset \mathcal{B}_t$. This would lead to a contradictory result $||\tilde{x} - x_*|| < \tilde{\delta}_-(t)$. Hence we must have $f(x) \ge t$ for all $x \in \overline{B}(x_*, \tilde{\delta}_-(t))$, which yields $\delta_-(t) \ge \tilde{\delta}_-(t)$ by definition. If $\tilde{\delta}_-(t) = 0$, then $x_* \in \mathcal{B}_t$ implying that $f(x_*) = t$, which is not true. Therefore we have $0 < \tilde{\delta}_-(t) \le \delta_-(t)$.

Then we show that $\delta_+(t) \to 0$ as $t \to t_*$. Since x_* is an isolated mode of f, there exists $\delta_0 > 0$ such that x_* is the only mode in $\overline{B}(x_*, \delta_0)$. For any $\delta \in (0, \delta_0)$, let $t_{\diamond}(\delta) = \sup_{x \in \partial B(x_*, \delta)} f(x)$ and $t_{\dagger}(\delta) = \frac{1}{2}(t_{\diamond}(\delta) + t_*)$. Note that $t_{\diamond}(\delta) < t_{\dagger}(\delta) < t_*$, and $\mathcal{C}_{t_{\dagger}(\delta)} \subset \overline{B}(x_*, \delta)$, with the latter being a result of the following argument: if there exists $x \in \mathcal{C}_{t_{\dagger}(\delta)}$ such that $||x - x_*|| > \delta$, then there exists a path $p[x, x_*]$ connecting x and x_* such that $p[x, x_*] \subset \mathcal{C}_{t_{\dagger}(\delta)}$; however, this path $p[x, x_*]$ must intersect $\partial B(x_*, \delta)$, resulting in $\sup_{x \in \partial B(x_*, \delta)} f(x) \ge t_{\dagger}(\delta) > t_{\diamond}(\delta)$, which is not consistent with the definition of t_{\diamond} . Therefore

$$\delta_+(t_*) \le \delta_+(t_{\dagger}(\delta)) \le a\delta. \tag{52}$$

Since δ_+ is non-increasing and non-negative, there exists $\delta_* \ge 0$ such that $\delta_+(t) \to \delta_*$ as $t \to t_*$. By observing that δ in (52) can be chosen arbitrarily small, we conclude that $\delta_* = 0$.

$$-\frac{1}{2}\lambda_1 \|x - x_*\|^2 \le f(x) - f(x_*) \le -\frac{1}{2}\lambda_0 \|x - x_*\|^2.$$
(53)

It then follows that for any $t \in (t_* - \frac{1}{2}\delta_1\lambda_0, t_*)$,

$$\bar{B}\left(x_{*},\sqrt{2\lambda_{1}^{-1}(t_{*}-t)}\right) \subset \mathcal{C}_{t} \subset \bar{B}\left(x_{*},\sqrt{2\lambda_{0}^{-1}(t_{*}-t)}\right),\tag{54}$$

which gives the desired result in (50).

5.2 Proof of Theorem 3.1

Let $\zeta(t) \coloneqq \zeta_x(t-t_0)$, where ζ_x is the flow defined in (6), that is, the gradient ascent line originating with x parameterized by the level. In what follows, we only consider t in $[t_0, t_*]$, where $t_* \coloneqq f(x_*)$, and note that $f(\zeta(t)) = t$ for any such t. For t in that range, we let $\mathcal{Z}_t \coloneqq \zeta([t_0, t])$, which is the gradient line as a subset of the ambient Euclidean space starting at x and ending when reaching level t.

For k such that $t_k < t_*$, define $z_k \coloneqq \zeta(t_k)$, and note that $f(z_k) = t_k$, so that $z_k \in \mathcal{L}_{t_k}$, just like q_k . Of course, as the level grid becomes finer and finer, the sequence (z_k) is closer and closer to the gradient ascent line, and the basic idea is to compare the sequence (q_k) to the sequence (z_k) . Note that $z_0 = x = q_0$ — which is a good start.

5.2.1 Algorithm returns x_*

It suffices to show that the sequence reaches a leaf cluster. After that, it has to remain there by construction, which forces it to end at a leaf cluster, since all descendants of a leaf cluster are also leaf clusters, by definition. Take $s_* \in (0, t_*)$ close enough to t_* that $\mathcal{C}_* := \mathcal{C}_{s_*}(x_*)$ is a leaf cluster. That such a level s_* exists comes from Lemma 5.9 and the fact that the modes are isolated.

Suppose η is small enough that $\eta \leq \frac{1}{2}(t_*-s_*)$, and let $t_{\#} \coloneqq \frac{1}{2}(t_*+s_*)$. Define $\nu \coloneqq \frac{1}{2}\min\{\|\nabla f(z)\| \colon z \in \mathcal{Z}_{t_{\#}}\}$, and note that $\nu > 0$ by the fact that $t \mapsto \|\nabla f(\zeta(t))\|$ is continuous and positive on $[t_0, t_{\#}]$ because the gradient line traced by ζ does not contain a critical point other than x_* at its very end (at $t = t_* > t_{\#}$). By an application of (16), we have that $\|\nabla f(y)\| \geq \nu$ for all y in the 'tube' $\mathcal{T} \coloneqq B(\mathcal{Z}_{t_{\#}}, \delta_{\text{tube}})$, where $\delta_{\text{tube}} \coloneqq \nu/\kappa_2$. Let $k_{\#} \coloneqq \max\{k : t_k \leq t_{\#}\}$ and note that $t_{\#} - \eta < t_{k_{\#}} \leq t_{\#}$ and $(t_{\#} - t_0)/\eta - 1 < k_{\#} \leq (t_{\#} - t_0)/\eta$.

We show below that, when η is small enough, the sequence (q_k) is uniquely defined up to $k = k_{\#}$ at which step it is inside C_* , which is certainly enough to establish that the algorithm returns x_* .

The sequence (z_k) We first note that ζ is twice differentiable, with $\dot{\zeta}(t) = F(\zeta(t))$ and $\ddot{\zeta}(t) = DF(\zeta(t))\dot{\zeta}(t) = DF(\zeta(t))F(\zeta(t))$. In view of Lemma 5.5 and the fact that $\|\nabla f(\zeta(t))\| \ge 2\nu$ for $t \in [t_0, t_{\#}]$, for such a t it holds that $\|\ddot{\zeta}(t)\| \le (3\kappa_2/(2\nu)^2)(1/2\nu)$. Therefore, a Taylor expansion gives

$$z_k - z_{k-1} = \zeta(t_k) - \zeta(t_{k-1}) \tag{55}$$

$$= (t_k - t_{k-1})\dot{\zeta}(t_{k-1}) \pm C_1(t_k - t_{k-1})^2$$
(56)

$$= \eta F(z_{k-1}) \pm C_1 \eta^2, \tag{57}$$

for any $k \leq k_{\#}$.

In addition, the sequence (z_k) does not come 'close' to any cluster at s_* other than \mathcal{C}_* . Indeed, \mathcal{Z}_{t_*} does not intersect any of these clusters, for otherwise it would end at one of the corresponding modes and not at x_* — see Lemma 5.7. Therefore, by compactness of the leaf clusters and of \mathcal{Z}_{t_*} , there is $\delta_* > 0$ such that \mathcal{Z}_{t_*} is at least δ_* away from any cluster at s_* other than \mathcal{C}_* , and this then applies to the sequence (z_k) since $(z_k) \subset \mathcal{Z}_{t_*}$.

The sequence (q_k) Suppose for now that, for $k \leq k_{\#}$, $d_{k-1} \coloneqq ||q_{k-1} - z_{k-1}|| \leq \delta_{\text{tube}}$ — so that $||\nabla f(q_{k-1})|| \geq \nu$ since $z_{k-1} = \zeta(t_{k-1})$ with $t_{k-1} \leq t_{\#}$ — and consider bounding $d_k = ||q_k - z_k||$. Assume η is small enough that

$$\eta \le \nu^2 / C_2$$
, where C_2 is the constant of Lemma 5.6. (58)

The same lemma then tells us that q_k is well-defined and gives

$$q_{k} = q_{k-1} + (t_{k} - t_{k-1})F(q_{k-1}) \pm (t_{k} - t_{k-1})^{2}C_{2}/\|\nabla f(q_{k-1})\|^{3}$$
(59)

$$= q_{k-1} + \eta F(q_{k-1}) \pm C_3 \eta^2.$$
(60)

The bound (60) combined with (57) gives

$$q_k - z_k = q_k - q_{k-1} + q_{k-1} - z_{k-1} + z_{k-1} - z_k$$
(61)

$$= \eta F(q_{k-1}) \pm C_3 \eta^2 + q_{k-1} - z_{k-1} - \eta F(z_{k-1}) \pm C_1 \eta^2.$$
(62)

Applying the triangle inequality, we further derive

$$d_k \le d_{k-1} + \eta \|F(q_{k-1}) - F(z_{k-1})\| + (C_1 + C_3)\eta^2$$
(63)

$$\leq d_{k-1} + \eta (3\kappa_2/\nu^2) \|q_{k-1} - z_{k-1}\| + C_4 \eta^2 \tag{64}$$

$$= (1 + C_5 \eta) d_{k-1} + C_4 \eta^2, \tag{65}$$

where the second inequality is due to the fact that $||DF(y)|| \leq 3\kappa_2/\nu^2$ inside \mathcal{T} and the segment $[z_{k-1}, q_{k-1}]$ is in that set since that set contains $B(z_{k-1}, \delta_{tube})$ and $||z_{k-1} - q_{k-1}|| = d_{k-1} \leq \delta_{tube}$, by assumption.

Define the sequence

$$a_0 = 0 \text{ and } a_k = (1 + C_5 \eta) a_{k-1} + C_4 \eta^2 \text{ for } k \ge 1.$$
 (66)

As is well-known,

$$a_k \le C_4 \eta^2 \frac{\exp[C_5 \eta k] - 1}{C_5 \eta}, \quad \forall k \ge 0.$$

$$(67)$$

If we only consider $0 \le k \le k_{\#}$, it holds that $a_k \le C_6 \eta$, since over that range $\eta k \le \eta k_{\#} \le t_{\#} - t_0 \le t_*$.

We choose η small enough as to guarantee that $C_6\eta \leq \delta_{\text{tube}}$. This is in addition to the main bound on η assumed in (58). For a recursion, we start at $d_0 = ||q_0 - z_0|| = 0$ and assume that $d_{k-1} \leq a_{k-1}$. Then (65) gives

$$d_k \le (1 + C_5 \eta) d_{k-1} + C_4 \eta^2 \tag{68}$$

$$\leq (1 + C_5 \eta) a_{k-1} + C_4 \eta^2 \tag{69}$$

$$=a_k,$$
 (70)

and thus the recursion can proceed all the way to $k=k_{\#},$ thus establishing that

$$d_k = \|q_k - z_k\| \le C_6 \eta, \quad \forall k = 0, \dots, k_{\#}.$$
(71)

Conclusion We have thus shown that, if η is small enough, the sequence $(q_k : k = 0, ..., k_{\#})$ is well-defined and satisfies (71). In particular, because $||q_{k_{\#}} - z_{k_{\#}}|| \le C_6 \eta$, by (15) we have

$$f(q_{k_{\#}}) \ge f(z_{k_{\#}}) - C_7 \eta = t_{k_{\#}} - C_7 \eta \ge t_{\#} - C_8 \eta.$$
(72)

When η is so small that $t_{\#} - C_8 \eta \ge s_*$, we thus have that $q_{k_{\#}} \in \mathcal{U}_{s_*}$. And when η is so small that $\delta_* - C_6 \eta > 0$, the connected component of \mathcal{U}_{s_*} that $q_{k_{\#}}$ belongs to must be \mathcal{C}_* , since $z_{k_{\#}}$ is at least δ_* away from any other component of \mathcal{U}_{s_*} . Thus, the sequence (q_k) enters \mathcal{C}_* .

5.2.2 Convergence

Given $\delta > 0$, we show that when η is small enough, the Hausdorff distance between the polygonal line $\mathcal{Q} := \bigcup_k [q_{k-1}, q_k]$ and \mathcal{Z}_{t_*} is bounded from above by δ .

We showed that, when s_* is below but close enough to t_* , and when η is sufficiently small, we have $q_k \in \mathcal{C}_* = \mathcal{C}_{s_*}(x_*)$ for all $k \ge k_{\#}$. Hence, if δ_+ is as in Lemma 5.9, then any such q_k belongs to $B(x_*, \delta_+(s_*))$. By convexity of the ball, we must have that past $q_{k_{\#}}$, \mathcal{Q} is inside the same ball. We also saw that $z_{k_{\#}} \in \mathcal{C}_*$, and therefore past that point, \mathcal{Z}_{t_*} must be inside $\mathcal{C}_{s_*}(x_*)$ (since it's the gradient ascent line we are dealing with), and thus inside that same ball. Therefore, past step $k_{\#}$, both the polygonal line and the gradient line are inside a ball of radius $\delta_+(s_*)$, and must therefore be within Hausdorff distance $2\delta_+(s_*)$. We now choose s_* close enough to t_* that $2\delta_+(s_*) \le \delta$.

Now, take any $k = 1, ..., k_{\#}$ and any point $q \in [q_{k-1}, q_k]$. We have

$$\|q - z_{k-1}\| \le \|q - q_{k-1}\| + \|q_{k-1} - z_{k-1}\|$$
(73)

$$\leq \|q_k - q_{k-1}\| + d_{k-1},\tag{74}$$

with, based on (60),

$$\|q_k - q_{k-1}\| \le \eta \|F(q_{k-1})\| + C_3 \eta^2 \le \eta/\nu + C_3 \eta^2 \le C_9 \eta, \tag{75}$$

and with (71) giving $d_{k-1} \leq C_6 \eta$. Hence, $||q - z_{k-1}|| \leq C_{10} \eta$. This is true for any point q on \mathcal{Q} up to step $k_{\#}$. And because $(z_k) \subset \mathcal{Z}_{t_*}$, this implies that this part of \mathcal{Q} is within $C_{10}\eta$ of \mathcal{Z}_{t_*} .

And the same is true the other way around. To be sure, we walk the reader through the same arguments. Take any $k = 1, ..., k_{\#}$ and any point $z = \zeta(t)$ with $t \in [t_{k-1}, t_k]$. We have

$$\|z - q_{k-1}\| \le \|z - z_{k-1}\| + \|z_{k-1} - q_{k-1}\|,$$
(76)

with, exactly as in (57),

$$||z - z_{k-1}|| \le (t - t_{k-1}) ||F(z_{k-1})|| + C_1 (t - t_{k-1})^2$$
(77)

$$\leq \eta \|F(z_{k-1})\| + C_1 \eta^2 \leq \eta/\nu + C_1 \eta^2 \leq C'_9 \eta, \tag{78}$$

and with (71) giving $||z_{k-1} - q_{k-1}|| = d_{k-1} \leq C_6 \eta$, as before. Hence, $||z - q_{k-1}|| \leq C'_{10} \eta$. This is true for any point z on \mathcal{Z}_{t_*} up to $z_{k_{\#}}$. And because $(q_k) \subset \mathcal{Q}$, this implies that this part of \mathcal{Z}_{t_*} is within $C'_{10}\eta$ of \mathcal{Q} .

By choosing η even smaller if needed that $C_{10}\eta \leq \delta$ and $C'_{10}\eta \leq \delta$, we get that \mathcal{Q} and \mathcal{Z}_{t_*} , in their entirety, are within Hausdorff distance δ .

5.2.3 Bound on the Hausdorff distance

We assume here that x_* is non-degenerate. In that case, by the assumption that the density is twice continuously differentiable, there is δ_0 such that, for some $\lambda_0 > 0$, Hf has all its eigenvalues bounded from above by $-\lambda_0$ inside the ball $B_0 \coloneqq B(x_*, \delta_0)$. Now, consider $g(t) \coloneqq \|\nabla f(\zeta(t))\|^2$. It is differentiable, with

$$g'(t) = \frac{2\nabla f(\zeta(t))^{\mathsf{T}} H f(\zeta(t)) \nabla f(\zeta(t))}{\|\nabla f(\zeta(t))\|^2}$$
(79)

so that $g'(t) \leq -2\lambda_0$ whenever $t \geq s_0 \coloneqq \sup\{s : \zeta(s) \notin B_0\}$. From this we deduce that $g(t) \geq 2\lambda_0(t_* - t)$, i.e., for $t \in [s_0, t_*]$,

$$\|\nabla f(\zeta(t))\| \ge \sqrt{2\lambda_0(t_* - t)}.$$
(80)

Define $\nu_0 \coloneqq \frac{1}{2} \min\{\|\nabla f(\zeta(s))\| : 0 \le s \le s_0\}$. Note that $\nu_0 > 0$. In what follows, we take $s_* = t_* - 2a_*\eta$, where $a_* > 0$ will be chosen large enough below but fixed. Note that $t_{\#} = t_* - a_*\eta$. For η small enough that $\mathcal{C}_{t_{\#}} \subset B(x_*, \delta_0)$, we also have

$$2\nu = \min\{\|\nabla f(\zeta(s))\| : 0 \le s \le t_{\#}\}$$
(81)

$$= \min\{\|\nabla f(\zeta(s))\| : 0 \le s \le s_0\} \land \min\{\|\nabla f(\zeta(s))\| : s_0 \le s \le t_\#\}$$
(82)

$$\geq 2\nu_0 \wedge \sqrt{2\lambda_0(t_* - t_\#)}.\tag{83}$$

Therefore, for η small enough, $\nu \ge \sqrt{\lambda_0 a_* \eta}$.

Now, tracing back the necessary conditions on η for the arguments in Section 5.2.1 to work, we see that the more stringent requirement, at least when ν is small enough, is (58). Because of the lower bound on ν above, this requirement is satisfied when $1 \leq \lambda_0 a_*$, in effect, when a_* is large enough.

Taking a_* as such, we now follow the arguments in Section 5.2.2. Note that, here, $\delta_+(t) \approx \sqrt{t_* - t}$, so that $2\delta_+(s_*) \approx \sqrt{\eta}$ for the choice of s_* we made above. Up to step $k_{\#}$, we have that \mathcal{Q} is within $C_{10}\eta$ from \mathcal{Z}_{t*} . Therefore, \mathcal{Q} is within distance $O(\sqrt{\eta} + \eta) = O(\sqrt{\eta})$ of \mathcal{Z}_{t*} . And vice-versa, \mathcal{Z}_{t*} is within Hausdorff distance $O(\sqrt{\eta})$ of \mathcal{Q} .

5.2.4 Uniform convergence

We continue to use the same notation as in this whole section, except that we make the dependence on the starting point x explicit whenever needed as in, e.g., $\nu(x)$ denoting ν when associated with x. Let \mathcal{A}_* be the basin of attraction associated with x_* , that is, $\mathcal{A}_* = \{x \in \mathbb{R}^d : \lim_{t\to\infty} \gamma_x(t) = x_*\}$. Note that \mathcal{A}_* is an open set. We fix $s_* \in (0, t_*)$ close enough to t_* that \mathcal{C}_* is a leaf cluster. Denote $\mathcal{C}_{\#} := \mathcal{C}_{t_{\#}}(x_*)$.

First we show that ν is continuous on $\mathcal{A}_* \setminus \mathcal{C}_{\#}$. Let x be any point in $\mathcal{A}_* \setminus \mathcal{C}_{\#}$. Recall that $\|\nabla f(y)\| \geq \nu(x)$ for all $y \in \mathcal{T}(x) \coloneqq B(\mathcal{Z}_{t_{\#}}(x), \delta_{tube})$. Notice that $\|F(y)\| \leq 1/\nu(x)$ and $\|DF(y)\| \leq 3\kappa_2/\nu(x)^2$ for all $y \in \mathcal{T}(x)$, using Lemma 5.5. Define $\mathcal{V}(x) \coloneqq B(\mathcal{Z}_{t_{\#}}(x), \delta_{tube}/2)$. Let y_1, \ldots, y_m be a $\delta_{tube}/2$ -packing of $\mathcal{V}(x)$, meaning that $\min_{i\neq j} \|y_i - y_j\| > \delta_{tube}/2$ and also that $\max_{y \in \mathcal{V}(x)} \min_i \|y - y_i\| \leq \delta_{tube}/2$. And define $\mathcal{W}(x) \coloneqq \bigcup_i B(y_i, \delta_{tube}/2)$. Note that $\mathcal{W}(x)$ is open with $\mathcal{V}(x) \subset \mathcal{W}(x) \subset \mathcal{T}(x)$, so that $F(y) \leq 1/\nu(x)$ and $\|DF(y)\| \leq 3\kappa_2/\nu(x)^2$ for all $y \in \mathcal{W}(x)$. If $y, z \in \mathcal{W}(x)$ are such that $\|y - z\| \leq \delta_{tube}/4$, there must be i such that $y, z \in B(y_i, \delta_{tube}/2)$, and because that ball is convex, we have

$$\|F(y) - F(z)\| \le (3\kappa_2/\nu(x)^2) \|y - z\|.$$
(84)

If, on the other hand, $||y - z|| > \delta_{tube}/4$, then we can simply write

$$\|F(y) - F(z)\| \le 2/\|\nu(x)\| = \frac{2/\nu(x)}{\delta_{\text{tube}}/4} \delta_{\text{tube}}/4 \le \frac{8}{\nu(x)\delta_{\text{tube}}} \|y - z\|.$$
(85)

Hence, F is Lipschitz on $\mathcal{W}(x)$ with corresponding constant $C \coloneqq \max\{3\kappa_2/\nu(x)^2, 8/(\nu(x)\delta_{\text{tube}})\}$.

Take a positive constant $\delta_{\diamond} \leq \frac{1}{2} \exp\{-C(t_{\#} - t_0)\}\delta_{\text{tube}}$. Suppose that

$$\mathcal{H}(y) \coloneqq \left\{ \zeta_y(\tau) : \tau \in [0, t_\# - t_0], y \in B(x, \delta_\diamond) \right\} \notin \mathcal{V}(x).$$

Then there exist $y \in B(x, \delta_{\diamond})$ and an escaping time $t_{\Box} \in (0, t_{\#} - t_0)$ such that $\zeta_y(t_{\Box}) \in \partial \mathcal{V}(x)$ and $\{\zeta_y(\tau) : \tau \in [0, t_{\Box})\} \subset \mathcal{V}(x)$. This is impossible because applying a standard result on the dependence of the gradient flow on the initial condition, for example, the main theorem in [25, Sec 17.3], we have

$$\|\zeta_x(\tau_{\Box}) - \zeta_y(\tau_{\Box})\| \le \|x - y\| \exp(C\tau_{\Box}) < \frac{1}{2}\delta_{\text{tube}},\tag{86}$$

which would lead to $\zeta_y(t_{\Box}) \in \mathcal{V}(x)$, a contradiction against the definition of t_{\Box} as $\mathcal{V}(x)$ is an open set. Therefore we must have $\mathcal{H}(y) \subset \mathcal{V}(x)$, and

$$\|\zeta_x(\tau) - \zeta_y(\tau)\| \le \|x - y\| \exp(C\tau) \le \frac{1}{2}\delta_{\text{tube}}, \quad \forall \tau \in [0, t_\# - t_0], \quad \forall y \in B(x, \delta_\diamond).$$
(87)

For $y \in B(x, \delta_{\diamond})$, without loss of generality, suppose that $t_0 = f(x) \ge f(y)$. Notice that

$$\mathcal{Z}_{t_{\#}}(y) = \mathcal{Z}_{t_{\#}^{-}(f(y)-t_{0})}(y) \bigcup \left\{ \zeta_{y}(t) : t \in [t_{\#} - t_{0}, t_{\#} - f(y)] \right\}.$$
(88)

With notation $R = \sup_{t \in [t_{\#} - t_0, t_{\#} - f(y)]} \|\zeta_y(t) - \zeta_y(t_{\#} - t_0)\|$, we can write

$$d_H(\mathcal{Z}_{t_{\#}}(x), \mathcal{Z}_{t_{\#}}(y)) \le d_H(\mathcal{Z}_{t_{\#}}(x), \mathcal{Z}_{t_{\#}-[f(y)-t_0]}(y)) + R$$
(89)

$$\leq \sup_{t \in [0, t_{\#} - t_0]} \|\zeta_x(t) - \zeta_y(t)\| + R \tag{90}$$

$$\leq \|x - y\| \exp\{C(t_{\#} - t_0)\} + R, \tag{91}$$

where the last equality is a result of (87).

Below we further require that $\delta_{\diamond} \leq \frac{1}{2\kappa_1} \delta_{\text{tube}} \nu(x)$. We will show that

$$\mathcal{G}_y \coloneqq \left\{ \zeta_y(t) : t \in [t_\# - t_0, t_\# - f(y)] \right\} \subset \mathcal{T}(x).$$
(92)

If this is true, then the length of \mathcal{G}_y is

$$\operatorname{length}(\mathcal{G}_y) = \int_{t_\# - t_0}^{t_\# - f(y)} \|\dot{\zeta}_y(t)\| \mathrm{d}t$$
(93)

$$= \int_{t_{\#}-t_0}^{t_{\#}-f(y)} \|\nabla f(\zeta_y(t))\|^{-1} \mathrm{d}t$$
(94)

$$\leq (f(x) - f(y))/\nu(x) \tag{95}$$

$$\leq \kappa_1 \|x - y\| / \nu(x) \tag{96}$$

$$\leq \kappa_1 \delta_{\diamond} / \nu(x) \leq \frac{1}{2} \delta_{\text{tube}},$$
(97)

where in the 3rd line we used the fact that $t_0 = f(x)$, and in the fourth line we used (15). The above calculation confirms that indeed (92) must be true, because otherwise there exists an escaping time

 $t_{\Delta} \in (t_{\#} - t_0, t_{\#} - f(y))$ such that $\zeta_y(t_{\Delta}) \in \partial \mathcal{T}$ and $\widetilde{\mathcal{G}}_y \coloneqq \{\zeta_y(t) : t \in [t_{\#} - t_0, t_{\Delta})\} \subset \mathcal{T}$, which will lead to a contradiction with the fact that $\zeta_y(t_{\#} - t_0) \in \mathcal{V}(x)$ and length $(\widetilde{\mathcal{G}}_y) < \frac{1}{2}\delta_{\text{tube}}$, with the latter following from a similar calculation as above after replacing $t_{\#} - f(y)$ by t_{Δ} . Now, using (97) along the way,

$$R = \sup_{t \in [t_{\#} - t_0, t_{\#} - f(y)]} \left\| \int_{t_{\#} - t_0}^t \dot{\zeta}_y(t) dt \right\|$$
(98)

$$\leq \text{length}(\mathcal{G}_y)$$
 (99)

$$\leq \frac{\kappa_1}{\nu(x)} \|x - y\|.$$
 (100)

Combining this with (91), we obtain

$$d_H(\mathcal{Z}_{t_{\#}}(x), \mathcal{Z}_{t_{\#}}(y)) \le C_{\dagger} \|x - y\|,$$
(101)

where $C_{\dagger} = \exp\{C(t_{\#} - t_0)\} + \kappa_1/\nu(x)$. Hence

$$|\nu(x) - \nu(y)| \tag{102}$$

$$\leq \max\left\{\sup_{v\in\mathcal{Z}_{t_{\#}}(x)} \inf_{w\in\mathcal{Z}_{t_{\#}}(y)} |\|\nabla f(v)\| - \|\nabla f(w)\||, \sup_{v\in\mathcal{Z}_{t_{\#}}(y)} \inf_{w\in\mathcal{Z}_{t_{\#}}(x)} |\|\nabla f(v)\| - \|\nabla f(w)\||\right\}$$
(103)

$$\leq \kappa_2 d_H(\mathcal{Z}_{t_{\#}}(x), \mathcal{Z}_{t_{\#}}(y)) \tag{104}$$

$$\leq \kappa_2 C_{\dagger} \| x - y \|. \tag{105}$$

We have shown that ν is a continuous function on $\mathcal{A}_* \smallsetminus \mathcal{C}_{\#}$.

Let \mathcal{A} be the union of the basins of attraction for all the local modes, and $\mathcal{B} = \mathcal{A}^{C}$, which is also the boundary of \mathcal{A} . By Lemma 2.3, \mathcal{B} has zero Lebesgue measure. Let \mathcal{C} be the union of all the leaf clusters. For $t, \delta > 0$, define $\Gamma_{\delta,t} = \mathcal{U}_t \cap B(\mathcal{B}, \delta)^{\mathbb{C}} \smallsetminus \mathcal{C}^\circ$, which is a compact set. Define $\beta(\delta, t) := \inf_{x \in \Gamma_{\delta,t}} \nu(x)$, which is positive for any t > 0 and $\delta > 0$ small enough that $\Gamma_{\delta,t}$ is not empty, since $\Gamma_{\delta,t}$ is a compact set, and ν is continuous on an open set containing $\Gamma_{\delta,t}$ as shown above. Based on the proof of Theorem 3.1, in order to guarantee that Algorithm 1 returns the correct mode for any $x \in \Gamma_{\delta,t}$, we only need to choose $\eta > 0$ small enough that $\eta \leq C_0 \beta(\delta,t)^2$ for some constant $C_0 > 0$. For an arbitrarily small but fixed $\epsilon > 0$, let t_{ϵ} be the largest t > 0 such that the probability measure of $\mathcal{U}_t^{\mathbb{C}}$ is not larger than ϵ , and let δ_η be the smallest $\delta > 0$ such that $\eta \leq C_0 \beta(\delta, t_{\epsilon})^2$, and define $\Omega_{\eta} = \Gamma_{\delta_{\eta}, t_{\epsilon}} \cup \mathcal{C}^{\circ} = \mathcal{U}_{t_{\epsilon}} \cap B(\mathcal{B}, \delta)^{\mathsf{C}}$. Using parameter η , for any starting point $x \in \Omega_{\eta}$, we always have the correct clustering result using Algorithm 1. Since $\beta_{\epsilon}(\delta) \coloneqq \beta(\delta, t_{\epsilon})$ is non-decreasing, $\beta_{\epsilon}(\delta) \to 0$ as $\delta \to 0$, and $\beta_{\epsilon}(\delta) > 0$ if $\delta > 0$, it is clear that $\delta_{\eta} \to 0$ as $\eta \to 0$. Note that any point in \mathcal{B} is in the basin of attraction of some critical point that is not a local mode. Under the assumption $f(x) \rightarrow 0$ as $||x|| \to \infty$, there exists $r < \infty$ large enough that all the points in $\mathcal{U}_{t_{\epsilon}} \cap \mathcal{B}$ are in the basins of attraction of the critical points in B(0,r), where 0 is the origin. Using a standard approach we can build a Morse function h that has bounded support and coincides with f on B(0,r). This way we understand $\mathcal{U}_{t_c} \cap \mathcal{B}$ as a subset of \mathcal{B}_h , which denotes the boundary of basins of attraction of all local modes of \hbar . Based on [3, Th 4.2], \mathcal{B}_{\hbar} consists of finitely many k-dimensional manifolds associated with the critical points of \hbar that are not local modes, where $k = 0, \dots, d-1$. Hence the Lebesgue measure of $\mathcal{U}_{t_{\epsilon}} \cap B(\mathcal{B}, \delta_{\eta})$ is of order $O(\delta_{\eta}) = o(1)$ as $\delta_{\eta} \to 0$. Using the boundedness of f, the probability measure of $\mathcal{U}_{t_{\epsilon}} \cap B(\mathcal{B}, \delta_n)$ is also of order o(1), so that the probability measure of Ω_{η} is lower bounded by $1 - \epsilon + o(1)$ as $\eta \to 0$. Since ϵ is arbitrarily small, we conclude the proof.

5.3 Proof of Theorem 3.2

The proof of Theorem 3.2 is similar to that of Theorem 3.1 given in Section 5.2. As much as we can, we reuse the same notation. Of course, here (q_k) denote the sequence generated by Algorithm 2 instead, and we define t_k as the level of q_k so that $f(q_k) = t_k$. Otherwise, ζ has the same meaning, and so does $z_k = \zeta(t_k)$, which again has level t_k and is compared with q_k in a recursive manner.

A natural choice for an arbitrary neighborhood is a ball, but to keep the parallel with Section 5.2, we use a cluster, and this is justified in view of Lemma 5.9. Therefore, take $s_* \in (t_0, t_*)$ arbitrarily close to t_* , and let C_* be as before. We want to show that the sequence enters C_* , eventually. Define $t_{\#}$, ν , and \mathcal{T} as before, and note that it remains true that $\|\nabla f(y)\| \ge \nu$ for all $y \in \mathcal{T}$. We also define $k_{\#}$ in exactly the same way, and keep the same notation — even though things are here 'parameterized' by ε but in view of the definition of η below in (106), this is just fine. Note that we do not yet have a good control over $k_{\#}$.

Here the levels are not regularly discretized, and so we denote $\eta_k \coloneqq t_k - t_{k-1}$. By definition and (15),

$$0 \le t_k - t_{k-1} = f(q_k) - f(q_{k-1}) \le \kappa_1 ||q_k - q_{k-1}|| \le \kappa_1 \varepsilon =: \eta.$$
(106)

Therefore, $\eta_k \leq \eta$ for all applicable k, so that η plays the same role as before. We note that η is simply proportional to ε , and so saying 'when η is small enough' is completely equivalent to saying 'when ε is small enough'. Furthermore, by how the sequence (q_k) is built and by (17), if it is the case that $q_{k-1} \in \mathcal{T}$, then we have

$$f(q_k) \ge f(q_{k-1} + \varepsilon N(q_{k-1})) \tag{107}$$

$$\geq f(q_{k-1}) + \varepsilon \|\nabla f(q_{k-1})\| - \frac{1}{2}\kappa_2\varepsilon^2 \tag{108}$$

$$\geq f(q_{k-1}) + \varepsilon \nu - \frac{1}{2}\kappa_2 \varepsilon^2 \tag{109}$$

$$\geq f(q_{k-1}) + \frac{1}{2}\varepsilon\nu,\tag{110}$$

assuming ε is small enough. So that we also have the lower bound $\eta_k \ge (\nu/2)\varepsilon$ whenever $q_{k-1} \in \mathcal{T}$.

In what follows, not all the numbered constants have the same exact meaning as in Section 5.2. We only keep the numbering for the reader's orientation. Following the proof in Section 3.1, instead of (57), here we have

$$z_k - z_{k-1} = \eta_k F(z_{k-1}) \pm C_1 \eta^2, \tag{111}$$

valid for any $k \leq k_{\#}$. And instead of (60), we get

$$q_k - q_{k-1} = \eta_k F(q_{k-1}) \pm C_3 \eta^2, \tag{112}$$

We then simply follow the same arguments, augmented by the following. Since in the recursion we assume that $d_{k-1} \leq \delta_{\text{tube}}$, as part of the recursion we also have $q_{k-1} \in \mathcal{T}$, as so $\eta_k \geq (\nu/2)\varepsilon$. And since $t_k = \eta_k + \cdots + \eta_1 + t_0$, this implies that $k_{\#} \leq (t_{\#} - t_0)/(\nu/2)\varepsilon = (t_{\#} - t_0)/(\nu/2\kappa_1)\eta$. Thus, the bound $a_{k_{\#}} \leq C_6\eta$ resulting from (67) holds in a similar way, because $\eta k_{\#}$ is upper-bounded by the constant $(t_{\#} - t_0)/(\nu/2\kappa_1)$. We thus arrive at (71).

The rest of the proof is identical. We thus conclude that, when ε is small enough, the sequence (q_k) enters the cluster \mathcal{C}_* . In addition, we can show as we did in Section 3.1 that the polygonal line connecting the sequence $(q_k : k \leq k_{\#})$ is within distance $O(\eta) = O(\varepsilon)$ of \mathcal{Z}_{t_*} .

It remains to show that the sequence ends at x_* when ε is small enough; and then to show that the polygonal line converges to the gradient line as ε approaches 0.

5.3.1 Algorithm returns x_*

Take $s_* > 0$ small enough that C_* is a leaf cluster. Assume ε is small enough that (q_k) enters C_* , and take it even smaller if needed to have $\varepsilon < \delta_*$, where, as before, δ_* is the minimum separation between two clusters at level s_* . Then, because $(f(q_k))$ is non-decreasing and $||q_k - q_{k-1}|| \le \varepsilon < \delta_*$, once (q_k) enters C_* , it must remain there. It therefore suffices to show that $f(q_k) \to t_*$ since x_* is the only point in C_* with a value of t_* and all other points have a smaller value. Let $t_{\infty} \coloneqq \sup_k f(q_k) = \lim_k f(q_k)$ and suppose for contradiction that $t_{\infty} < t_*$. Consider the set $\mathcal{A} \coloneqq \{y : s_* \le f(y) \le t_{\infty}\}$. Since $\mathcal{A} \subset C_*$ and $x_* \notin \mathcal{A}$, \mathcal{A} has no critical point, and because it is compact, $\nu_{\ddagger} \coloneqq \inf_k \{||\nabla f(y)|| : y \in \mathcal{A}\} > 0$. Therefore, if $\varepsilon_{\ddagger} \coloneqq \min_k \nu_{\ddagger}/\kappa_2, \varepsilon\}$, by (20), for any $y \in \mathcal{A}$, $f(\tilde{y}) \ge f(y) + \eta_{\ddagger}$ with $\tilde{y} \coloneqq y + \varepsilon_{\ddagger} N(y)$ and $\eta_{\ddagger} \coloneqq \nu_{\ddagger}\varepsilon_{\ddagger} - (\kappa_2/2)\varepsilon_{\ddagger}^2 > 0$. Now, take k large enough that $f(q_{k-1}) > t_{\infty} - \eta_{\ddagger}/2$. We then have $f(\tilde{q}_{k-1}) \ge f(q_{k-1}) + \eta_{\ddagger} \ge t_{\infty} + \eta_{\ddagger}/2$ and $||\tilde{q}_{k-1} - q_{k-1}|| = \varepsilon_{\ddagger} \le \varepsilon$. But then the sequence moves to q_k with $f(q_k) \le t_{\infty}$ when it could have moved instead to \tilde{q}_{k-1} with $f(\tilde{q}_{k-1}) > t_{\infty}$, contradicting the rules governing Algorithm 2.

5.3.2 Convergence

The convergence of the polygonal line to the gradient line is proved in essentially the same way as in Section 5.2.2, and we omit further details.

5.3.3 Bound on the Hausdorff distance

A bound of order $O(\varepsilon)$ on the Hausdorff distance between the polygonal line and the gradient line can be obtained in essentially the same way as in Section 5.2.3, and we omit further details.

5.3.4 Uniform convergence

The arguments are truly analogous as those given in Section 5.2.4, and details are thus omitted.

Acknowledgments

We are grateful to José Chacón for stimulating discussions.

References

- [1] Arias-Castro, E., D. Mason, and B. Pelletier (2016). On the estimation of the gradient lines of a density and the consistency of the mean-shift algorithm. *Journal of Machine Learning Research* 17(1), 1487–1514.
- [2] Arias-Castro, E. and W. Qiao (2021). Level sets or gradient lines? a unifying view of modal clustering. arXiv preprint arXiv:2109.08362.
- [3] Banyaga, A. and D. Hurtubise (2013). Lectures on Morse Homology. Springer Science & Business Media.
- [4] Burman, P. and W. Polonik (2009). Multivariate mode hunting: Data analytic tools with measures of significance. Journal of Multivariate Analysis 100(6), 1198–1218.
- [5] Carreira-Perpiñán, M. A. (2000). Mode-finding for mixtures of Gaussian distributions. IEEE Transactions on Pattern Analysis and Machine Intelligence 22(11), 1318–1323.
- [6] Carreira-Perpinán, M. A. (2006). Fast nonparametric clustering with Gaussian blurring mean-shift. In International Conference on Machine Learning, pp. 153–160.
- [7] Carreira-Perpinán, M. A. (2008). Generalised blurring mean-shift algorithms for nonparametric clustering. In 2008 IEEE Conference on Computer Vision and Pattern Recognition, pp. 1–8.
- [8] Carreira-Perpiñán, M. Á. (2015). Clustering methods based on kernel density estimators: Mean-shift algorithms. In C. Hennig, M. Meila, F. Murtagh, and R. Rocci (Eds.), *Handbook of Cluster Analysis*, pp. 404–439. Chapman and Hall/CRC.

- [9] Chacón, J. E. (2015). A population background for nonparametric density-based clustering. *Statistical Science* 30(4), 518–532.
- [10] Chacón, J. E. (2019). Mixture model modal clustering. Advances in Data Analysis and Classification 13(2), 379–404.
- [11] Chacón, J. E. (2020). The modal age of statistics. International Statistical Review 88(1), 122–141.
- [12] Chaudhuri, K., S. Dasgupta, S. Kpotufe, and U. Von Luxburg (2014). Consistent procedures for cluster tree estimation and pruning. *IEEE Transactions on Information Theory* 60(12), 7900–7912.
- [13] Chen, Y.-C., C. R. Genovese, and L. Wasserman (2017a). Density level sets: Asymptotics, inference, and visualization. *Journal of the American Statistical Association* 112(520), 1684–1696.
- [14] Chen, Y.-C., C. R. Genovese, and L. Wasserman (2017b). Statistical inference using the Morse–Smale complex. *Electronic Journal of Statistics* 11(1), 1390–1433.
- [15] Cheng, M.-Y., P. Hall, and J. A. Hartigan (2004). Estimating gradient trees. In A Festschrift for Herman Rubin, pp. 237–249. Institute of Mathematical Statistics.
- [16] Cheng, Y. (1995). Mean shift, mode seeking, and clustering. IEEE Transactions on Pattern Analysis and Machine Intelligence 17(8), 790–799.
- [17] Comaniciu, D. and P. Meer (2002). Mean shift: A robust approach toward feature space analysis. IEEE Transactions on Pattern Analysis and Machine Intelligence 24 (5), 603–619.
- [18] Dümbgen, L. and G. Walther (2008). Multiscale inference about a density. Annals of Statistics 36(4), 1758–1785.
- [19] Eldridge, J., M. Belkin, and Y. Wang (2015). Beyond Hartigan consistency: Merge distortion metric for hierarchical clustering. In *Conference on Learning Theory*, pp. 588–606.
- [20] Federer, H. (1959). Curvature measures. Transactions of the American Mathematical Society 93(3), 418–491.
- [21] Fukunaga, K. and L. Hostetler (1975). The estimation of the gradient of a density function, with applications in pattern recognition. *IEEE Transactions on Information Theory* 21(1), 32–40.
- [22] Genovese, C. R., M. Perone-Pacifico, I. Verdinelli, and L. Wasserman (2016). Non-parametric inference for density modes. *Journal of the Royal Statistical Society: Series B* 78(1), 99–126.
- [23] Hartigan, J. (1975). Clustering Algorithms. John Wiley & Sons.
- [24] Hartigan, J. and P. Hartigan (1985). The dip test of unimodality. Annals of Statistics 13(1), 70–84.
- [25] Hirsch, M. W., S. Smale, and R. L. Devaney (2012). Differential Equations, Dynamical Systems, and an Introduction to Chaos (3rd ed.). Elsevier Science & Technology.
- [26] Jiang, H. (2017). On the consistency of quick shift. In Advances in Neural Information Processing Systems.
- [27] Jiang, H., J. Jang, and S. Kpotufe (2018). Quickshift++: Provably good initializations for sample-based mean shift. In *International Conference on Machine Learning*, pp. 2294–2303. PMLR.
- [28] Koontz, W. L. and K. Fukunaga (1972). A nonparametric valley-seeking technique for cluster analysis. IEEE Transactions on Computers C-21(2), 171–178.
- [29] Koontz, W. L. G., P. M. Narendra, and K. Fukunaga (1976). A graph-theoretic approach to nonparametric cluster analysis. *IEEE Transactions on Computers C-25*(09), 936–944.
- [30] Li, J., S. Ray, and B. G. Lindsay (2007). A nonparametric statistical approach to clustering via mode identification. *Journal of Machine Learning Research* 8(59), 1687–1723.
- [31] Mason, D. M. and W. Polonik (2009). Asymptotic normality of plug-in level set estimates. Annals of Applied Probability 19(3), 1108–1142.
- [32] Menardi, G. (2016). A review on modal clustering. International Statistical Review 84(3), 413–433.
- [33] Milnor, J. (1963). Morse Theory. Princeton University Press.
- [34] Minnotte, M. C. (1997). Nonparametric testing of the existence of modes. Annals of Statistics 25(4), 1646–1660.
- [35] Pearson, K. (1895). Contributions to the mathematical theory of evolution ii: Skew variation in homogeneous material. *Philosophical Transactions of the Royal Society of London: Series A* (186), 343–414.
- [36] Polonik, W. (1995). Measuring mass concentrations and estimating density contour clusters: An excess mass approach. Annals of Statistics 23(3), 855–881.
- [37] Rigollet, P. and R. Vert (2009). Optimal rates for plug-in estimators of density level sets. Bernoulli 15(4), 1154–1178.
- [38] Rinaldo, A., A. Singh, R. Nugent, and L. Wasserman (2012). Stability of density-based clustering.

Journal of Machine Learning Research 13, 905.

- [39] Rinaldo, A. and L. Wasserman (2010). Generalized density clustering. Annals of Statistics 38(5), 2678–2722.
- [40] Roberts, S. J. (1997). Parametric and non-parametric unsupervised cluster analysis. Pattern Recognition 30(2), 261–272.
- [41] Shapira, L., S. Avidan, and A. Shamir (2009). Mode-detection via median-shift. In International Conference on Computer Vision, pp. 1909–1916.
- [42] Sheikh, Y. A., E. A. Khan, and T. Kanade (2007). Mode-seeking by medoidshifts. In International Conference on Computer Vision, pp. 1–8.
- [43] Silverman, B. W. (1981). Using kernel density estimates to investigate multimodality. Journal of the Royal Statistical Society: Series B 43(1), 97–99.
- [44] Singh, A., C. Scott, and R. Nowak (2009). Adaptive Hausdorff estimation of density level sets. Annals of Statistics 37(5B), 2760–2782.
- [45] Sriperumbudur, B. and I. Steinwart (2012). Consistency and rates for clustering with DBSCAN. In Artificial Intelligence and Statistics, pp. 1090–1098.
- [46] Steinwart, I. (2011). Adaptive density level set clustering. In Proceedings of the 24th Annual Conference on Learning Theory, pp. 703–738.
- [47] Steinwart, I. (2015). Fully adaptive density-based clustering. Annals of Statistics 43(5), 2132–2167.
- [48] Stuetzle, W. (2003). Estimating the cluster tree of a density by analyzing the minimal spanning tree of a sample. Journal of Classification 20(1), 25–47.
- [49] Stuetzle, W. and R. Nugent (2010). A generalized single linkage method for estimating the cluster tree of a density. *Journal of Computational and Graphical Statistics* 19(2), 397–418.
- [50] Tsybakov, A. B. (1990). Recursive estimation of the mode of a multivariate distribution. Problemy Peredachi Informatsii 26(1), 38–45.
- [51] Tsybakov, A. B. (1997). On nonparametric estimation of density level sets. Annals of Statistics 25(3), 948–969.
- [52] Vedaldi, A. and S. Soatto (2008). Quick shift and kernel methods for mode seeking. In European Conference on Computer Vision, pp. 705–718.
- [53] Walther, G. (1997). Granulometric smoothing. Annals of Statistics 25(6), 2273–2299.
- [54] Wang, D., X. Lu, and A. Rinaldo (2019). DBSCAN: Optimal rates for density-based cluster estimation. Journal of Machine Learning Research 20, 1–50.