LTH 1277

Enhancing the Large Hadron Collider Sensitivity to Charged and Neutral Broad Resonances of New Gauge Sectors

J. Fiaschi,^{*a*} F. Giuli,^{*b,c,d*} F. Hautmann^{*b,e,f*} and S. Moretti^{*g,h*}

- ^aDepartment of Mathematical Sciences, University of Liverpool, Liverpool L69 3BX, United Kingdom
- ^bCERN European Organization for Nuclear Research, Espl. des Particules 1, 1211 Meyrin, Switzerland
- ^c University of Rome Tor Vergata and INFN, Sezione di Roma 2, Via della Ricerca Scientifica 1, 00133 Roma
- ^dBrandeis University, 415 South St, Waltham, MA 02453, United States
- ^eElementaire Deeltjes Fysica, Universiteit Antwerpen, B 2020 Antwerpen
- ^f Theoretical Physics Department, University of Oxford, Oxford OX1 3PU
- ^gSchool of Physics and Astronomy, University of Southampton, Highfield, Southampton SO17 1BJ, United Kingdom
- ^hDepartment of Physics and Astronomy, Uppsala University, Box 516, SE-751 20 Uppsala, Sweden E-mail: fiaschi@liverpool.ac.uk, francesco.giuli@cern.ch, hautmann@thphys.ox.ac.uk, stefano.moretti@cern.ch

ABSTRACT: In scenarios beyond the Standard Model (BSM) characterised by charged (W') or neutral (Z') massive gauge bosons with large width, resonant mass searches are not very effective, so that one has to exploit the tails of the mass distributions measured at the Large Hadron Collider (LHC). In this case, the LHC sensitivity to new physics signals is influenced significantly by systematic uncertainties associated with the Parton Distribution Functions (PDF), particularly in the valence quark sector relevant for the multi-TeV mass region. As a BSM framework featuring such conditions, we consider the 4-Dimensional Composite Higgs Model (4DCHM), in which multiple W' and Z' broad resonances are present, with strongly correlated properties. By using the QCD tool xFitter, we study the implications on W' and Z' searches in Drell-Yan (DY) lepton decay channels that follow from the reduction of PDF uncertainties obtained through combining high-statistics precision measurements of DY lepton-charge and forward-backward asymmetries. We find that the sensitivity to the BSM states is greatly increased with respect to the case of base PDF sets, thereby enabling one to set more stringent limits on (or indeed discover) such new particles, both independently and in correlated searches.

KEYWORDS: Beyond Standard Model, Perturbative QCD

Contents

T	Introduction	1
2	Computational framework	3
	2.1 Implementation of the 4DCHM	3
	2.2 PDF Profiling	4
3	Limits on the model parameter space from Neutral DY	5
	3.1 Limits for LHC Run-III	6
	3.2 Limits for HL-LHC	7
4	Limits on the model parameter space from Charged DY	8
	4.1 Limits for LHC Run-III	9
	4.2 Limits for HL-LHC	10
	4.3 Comment on combining neutral and charged DY	12
5	Conclusions	13

1 Introduction

Searches for heavy spin-1 W' [1] and Z' [2] bosons, corresponding to extra gauge symmetries Beyond the Standard Model (BSM), constitute one of the classic avenues to explore potential signatures of new physics at the Large Hadron Collider (LHC) [3] as well as at future colliders [4]. In the case of BSM scenarios with narrow vector resonances, one can rely on traditional "bump search" analyses based on the Breit-Wigner (BW) line shape — see, e.g., the recent analyses [5–7] in leptonic decay channels (i.e., in so-called Drell-Yan (DY) processes). In the case of BSM scenarios featuring vector resonances with large widths, in contrast, alternative experimental strategies are needed — see, e.g., the discussion in [8] — which are much more dependent than bump searches on the modelling of the dominant production processes [9], for both signal and background.

In this case, non-perturbative Quantum Chromodynamics (QCD) effects embodied by the Parton Distribution Functions (PDFs) in the initial state of hadronic collisions represent one of the main sources of theoretical systematic uncertainties, which affects the experimental sensitivity to test BSM scenarios, thus influencing the potential of experimental searches for discovering or setting exclusion bounds on heavy BSM vector bosons. In particular, in the multi-TeV region of W' and Z' masses defined by the current LHC exclusion limits [5–8], quark distributions in the valence sector, for moderate to large values of longitudinal momentum fractions x, dominate the PDF systematics.

In Ref. [10], we have proposed new approaches to improve the valence quark systematics, based on combining high-precision measurements of Charged Current (CC) and Neutral Current (NC) DY asymmetries in the mass region near the Standard Model (SM) vector boson poles. We have exploited the sensitivity of the NC forward-backward asymmetry $A_{\rm FB}$ to the charge-weighted linear combination $(2/3)u_V + (1/3)d_V$ of up-quark and down-quark valence distributions [11] and the sensitivity of the CC lepton-charge asymmetry A_W to the difference $u_V - d_V$. By a quantitative "profiling" analysis using the **xFitter** platform [12], we have illustrated the complementary constraints provided by the two asymmetries on linearly independent combinations of u and d quark distributions. The constraints from the $A_{\rm FB}$ and A_W combination, examined in the two projected luminosity scenarios of 300 fb⁻¹ (for the LHC Run 3) and of 3000 fb⁻¹ (for the High-Luminosity LHC (HL-LHC) [3, 13]), turn out to improve the relative PDF uncertainties by up to around 20% [10] in the region of the invariant and transverse mass spectra between 2 TeV and 6 TeV, in which evidence for W' and/or Z' states with large widths could first be observed.

Motivated by this result, in this work we analyze the impact of improving the PDF systematics with the method of Ref. [10] on the experimental sensitivity of forthcoming W' and Z' searches at the LHC, focusing on scenarios characterised by multiple W' and Z' broad resonances and by interference effects of the heavy bosons with each other and with SM gauge bosons in the CC and NC channels, respectively. To this end, we consider new gauge sectors in strongly-coupled models of electroweak symmetry breaking [14] based on composite Nambu-Goldstone Higgs [15, 16].

More precisely, we take the 4-Dimensional Composite Higgs Model (4DCHM) realization [17] of the minimal composite Higgs model of Ref. [18]. We characterize the parameter space of the model using two parameters, the compositeness scale f and the coupling g_{ρ} of the new resonances. In terms of these parameters, the resonance mass scale is of order $M \sim fg_{\rho}$ [14, 19]. The 4DCHM scenario contains five neutral Z' bosons, Z_i with $i = 1, \ldots, 5$, and three charged W' bosons, W_j with $j = 1, \ldots, 3$. Of these, the Z_1, Z_4 and W_1 states do not couple to leptons and light quarks, so that they do not contribute to DY production and decay, while the Z_5 and W_3 states are too heavy to give non-negligible contributions. Therefore, our analysis deals with the Z_2, Z_3 and W_2 bosons of the 4DCHM, as in the implementation [20] of the model. In the 4DCHM the masses are correlated across the NC and CC sectors. We thus explore the LHC sensitivity to these BSM states using the improved PDFs [10] and studying the potential of correlated analyses across the NC and CC channels.

Our study will exploit the multi-resonant profile of the mass spectrum, and in particular the following important feature. The strong interference effects between the BSM resonances themselves and between the BSM and SM states are responsible for the presence of a statistically significant depletion of events that appears below the BW (Jacobian) peaks in the invariant (transverse) mass distribution in the NC (CC) process [9, 10, 21]. This effect is particularly relevant in the NC case, where the cumulative interference effects due to the Z_2 and Z_3 resonances lead to the appearance of a pronounced dip. A similar, though less marked, behavior is present in the CC case as well. As already advocated in [9, 10, 21], it is possible to define the significance of the depletion of events in a manner similar to that for the excess of events of the peaks, which can be used to extract model dependent exclusion and discovery limits in the model's parameter space. In the following, we will present such limits resulting from the analysis of the spectra for either the peak or the dip. We will show that the latter receives an especially considerable benefit from the improvement in the PDF determination, since it occurs in invariant (transverse) mass regions in which the systematic PDF uncertainty is comparable to the statistical precision of the measurements.

The paper is organized as follows. In Sec. 2 we give a brief description of the computational framework, consisting of the implementation of the 4DCHM and of the improved PDFs following from the $A_{\rm FB}$ and A_W asymmetry profiling with **xFitter**. In Secs. 3 and 4 we present the results of our study within the 4DCHM for the neutral and charged sector, respectively, and discuss the impact of the improved PDFs on searches for additional gauge bosons in the two sectors, including correlated analyses across NC and CC. We present our conclusions in Sec. 5.

2 Computational framework

2.1 Implementation of the 4DCHM

We describe the parameter space of the 4DCHM in terms of two parameters, the compositeness scale f and the gauge coupling g_{ρ} of the extra symmetry group [14, 17]. In the first approximation, the masses of the lightest resonances M_{Z_2} and $M_{Z_3} \simeq M_{W_2}$ are of the order of $fg_{\rho}/\cos\psi$ and $fg_{\rho}/\cos\theta$ respectively, where $\psi \sim g_Y/g_{\rho}$, $\theta \sim g/g_{\rho}$ and g and g_Y are the gauge couplings to the SM gauge groups $SU(2)_L$ and $U(1)_Y$ respectively. Furthermore, additional corrections to the BSM gauge boson masses of order v^2/f^2 , with v the SM Higgs vacuum expectation value, arise upon electroweak symmetry breaking.

The numerical implementation of the 4DCHM in our framework follows the description given in [20], already used in Ref. [21] for the phenomenological analysis of its neutral gauge sector. The same dedicated Mathematica program described in Ref. [20] has been used to obtain the chiral couplings to fermions of the heavy gauge bosons, which in turn have been included in a dedicated C++ code for the computation of the invariant and transverse mass distributions used for the analysis in the NC and CC channels, respectively. The Mathematica code uses the G_{μ} scheme [22] for the EW input parameters. The explicit values for the relevant parameters in our analysis are: $\alpha_{em} = 1/128.9$, $M_Z = 91.1876$ GeV, $\Gamma_Z = 2.441 \text{ GeV}, M_W = 80.370 \text{ GeV}, \Gamma_W = 2.085 \text{ GeV}$ and the Fermi constant $G_F =$ $1.16639 \cdot 10^{-5} \text{ GeV}^{-2}$; the value of $\sin^2 \theta_W$ is derived from the tree-level relation and no running of α_{em} is considered. The allowed parameter space points obtained varying the model parameters f and g_{ρ} are required to predict the top quark mass in the interval 165 $\text{GeV} \leq m_t \leq 175 \text{ GeV}$, the bottom quark mass in the interval 2 $\text{GeV} \leq m_b \leq 6 \text{ GeV}$ and the Higgs boson mass in the interval 124 GeV $\leq m_H \leq 126$ GeV. The different levels of accuracy required for the three masses are due to the fact that the former two are computed at lowest order while the latter one is calculated through higher orders, as described in [20].

For the analysis of the neutral gauge sector, the scan over the parameter plane (f, g_{ρ}) has been obtained varying f between 0.5 TeV and 5.5 TeV in steps of 0.1 TeV, while g_{ρ} was varied between 1 and 6 in steps of 0.1. The invariant mass distributions of the di-lepton spectra have been generated taking 1200 points equally separated with 40 GeV

 $\leq M_{\ell\ell} \leq 13$ TeV for each realization of the 4DCHM neutral resonances in the parameter space. The scan for the analysis of the charged gauge sector has been generated varying f between 0.5 TeV and 5.5 TeV in steps of 0.2 TeV, while g_{ρ} was varied between 1 and 6 in steps of 0.2. The transverse mass distributions of the lepton-neutrino spectra have been produced computing 109 points equally separated with 100 GeV $\leq M_T \leq 11$ TeV for each realization of the 4DCHM charged resonances in the model parameter space.

Finally, we note that, as discussed in [20], the additional parameters in the strong sector (the new fermion masses and mixings) can be fine-tuned in order to produce the required values of the various Z' and W' widths, which we fix to 20% of their masses in all cases. Sensitivity studies in composite Higgs models comparing dilepton with heavy-quark channels in broad resonance searches may be found e.g. in [23, 24].

2.2 PDF Profiling

The results of this paper are obtained using the "improved PDFs" constructed according to the approach illustrated in Ref. [10]. This is based on the following: i) exploiting DY production for NC and CC channels in the mass region near the SM vector boson peak, characterised by high statistics; ii) using the information encoded in the DY asymmetries of the NC [11, 25–29] and CC channels, associated with the SM vector boson left-handed and right-handed polarizations, to reduce quark PDF uncertainties.¹

In this approach the main point is thus to use experimental information on the DY vector boson polarization in the region near the peak, on top of the information on the unpolarized production cross section, to obtain PDFs with reduced uncertainties compared to the standard, or base, PDFs. Out of the full structure of DY angular distributions [25] associated with vector-boson polarized contributions, Ref. [10] picks out the NC and CC asymmetry distributions, as these provide linearly independent combinations of u and d valence quark distributions, which dominate the uncertainties for moderate to large values of longitudinal momentum fractions x. These are relevant especially for production processes in the high-mass region.

To carry out this analysis, Ref. [10] employs the profiling technique [31] within the open-source xFitter platform [12]. The use of profiling in the approach [10] differs from the in-situ profiling and reweighting analyses (e.g. [32, 33]), as the purpose here is to look for new measurements capable of providing high sensitivity to PDFs with low theoretical and experimental systematics while controlling correlations.

The NC observable $A_{\rm FB}$ has been implemented as a function of the invariant mass of the dilepton pair in the final state $(m_{\ell\ell})$ following the work done in Ref. [11]. The implementation of the CC observable A_W as a function of the pseudorapidity of the charged lepton (η_{ℓ}) has been similarly conducted, with the inclusion of the fiducial cuts reported in Ref. [34], using NLO QCD predictions computed with MadGraph5aMC@NLO [35] as well as NNLO k-factors obtained from DYNNLO [36]. NLO EW corrections are not included, based on the studies carried out in [11] which indicated that their impact on the profiling

 $^{^{1}}$ The vector boson longitudinal polarization can be used to constrain gluon distributions in gluon fusion processes, see [30].

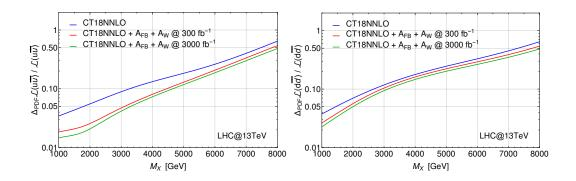


Figure 1. Relative PDF error on the $u\bar{u}$ (left) and $d\bar{d}$ (right) parton luminosities, for the baseline CT18NNLO PDF set (blue) and the "improved" sets profiled using A_{FB} and A_W pseudodata with statistical uncertainty corresponding to 300 fb⁻¹ (red) and 3000 fb⁻¹ (green)

at the weak boson mass scale is not large. With this method, Ref. [10] presents two sets of improved PDFs, obtained from profiling of the CT18 NNLO PDF set [37], for two different integrated luminosity scenarios, namely 300 fb⁻¹ (LHC Run 3) and 3000 fb⁻¹ (HL-LHC [3]). In Fig. 1 we show the improvement on the PDF determination after the profiling in the two scenarios by plotting the relative PDF uncertainties on the $q\bar{q}$ parton luminosities containing the contribution from *u*-like and *d*-like quarks.

Recent analyses have pointed out that including data containing contamination from BSM contributions in PDF fits assuming purely SM predictions would lead to biased estimations on new physics constraints [38, 39]. In our analysis, the pseudodata employed in the profiling contains only SM contribution and it is centered around the SM vector boson peaks. Since we consider TeV scale BSM resonances, the new physics contribution to the A_{FB} at the EW scale, which is due to the interference between SM and BSM process, is small [40] and a similar conclusion holds for the CC differential cross section distribution [41].

In the next sections, we will study how the use of these improved PDFs can enhance the experimental sensitivity to broad W' and Z' resonances in the 4DCHM. The data used to profile the PDF is chosen consistently with respect to the LHC luminosity stage that is considered in each scenario. Finally, we select two 4DCHM benchmarks, denoted by A and B, for further analysis. The details of the parameters of the benchmarks together with the respective heavy gauge bosons masses are listed in Tab. 1.

3 Limits on the model parameter space from Neutral DY

The neutral gauge sector of the 4DCHM model features three extra non-inert heavy resonances [20, 21]. The first two resonances Z_2 and Z_3 are generally close in mass, with a separation of $\mathcal{O}(100 \text{ GeV})$. The other resonance Z_5 is generally much less coupled to SM matter and $\mathcal{O}(1 \text{ TeV})$ heavier. Its effects on the invariant mass distribution are negligible and we will not consider their phenomenology in the following.

Benchmark	f [TeV]	$g_{ ho}$	M_{Z_2} [TeV]	M_{Z_3} [TeV]	M_{W_2} [TeV]	M_{W_3} [TeV]
A	3.9	1.2	5.16	5.56	5.56	6.62
В	1.5	2.2	3.39	3.45	3.45	4.67

Table 1. Parameters for the benchmarks A and B and their heavy gauge bosons masses.

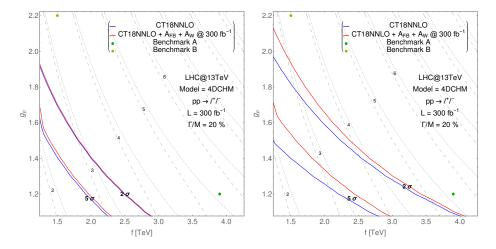


Figure 2. Exclusion and discovery limits at 300 fb⁻¹ for the peak (left) and for the dip (right) for Z' resonances with $\Gamma_{Z'}/M_{Z'} = 20\%$. The short (long) dashed contours give the boson mass M_{Z_2} $(M_{Z_3} \simeq M_{W_2})$ in TeV.

We fix the width of the neutral resonances to $\Gamma_{Z'}/M_{Z'} = 20\%$. The overlapping BW functions of the Z_2 and Z_3 resonances, together with their strong interference effects (mutual and with the SM background), generate non-standard profiles for the invariant mass distributions, which will appear more like a shoulder over a smooth background. We will therefore adopt a "counting strategy" analysis, choosing optimal integration limits to maximize the sensitivity to the specific chosen BSM realization.

The overall significance is evaluated combining the sensitivities of the electron and muon channels, including their acceptances and efficiencies [42], wherein the statistical and PDF uncertainties are summed in quadrature and other sources of systematic error are assumed to be negligible.

3.1 Limits for LHC Run-III

In Fig. 2, we show the limits on the model parameter space for the LHC Run 3 with Centreof-Mass (CM) energy of 13 TeV and an integrated luminosity of 300 fb⁻¹. We present the results for the peak (left-hand side) and for the dip (right-hand side) in the multiresonant profile. For better reading of the results, in the background we also give the contour plots for the masses of the gauge bosons, M_{Z_2} (short-dashed curves) and $M_{Z_3} \simeq M_{W_2}$ (longdashed curves). We see that, with the base PDFs, the sensitivity to the dip in comparison with the one from the peak is much higher in the parameter space region with large f and small g_{ρ} , while it is only slightly higher for exclusion in the region with small f and large g_{ρ} , but not for discovery.

This effect is related to the profiles of the invariant mass distributions occurring in the two parameters space regions. As already shown in Ref. [21], for small values of the composite scale f the two neutral resonances Z_2 and Z_3 are very close in mass, thus their interference effects (in particular with the SM gauge bosons) accumulate in a confined invariant mass region below the peak, and furthermore they get stronger when the coupling g_{ρ} is large, resulting in a narrow, well pronounced dip. In the complementary parameter space region (i.e., at large f) the BSM neutral resonances are well separated in mass and the contribution of their interference effects with the SM background is spread over a wider invariant mass interval, resulting in a broad, less pronounced dip. As expected, the amelioration of the PDF error due to the profiled PDFs is critical in the former model's parameter region and marginal in the latter, with the overall result that the dip selection is vastly more constraining than the peak one. Finally, as visible in this setup, the selected benchmarks, denoted by the red dots in the (f, g_{ρ}) parameter plane of Fig. 2, would be far below the experimental sensitivity.

3.2 Limits for HL-LHC

In Fig. 3, we show the limits on the model parameter space for the HL-LHC stage with CM energy of 14 TeV and an integrated luminosity of 3000 fb⁻¹, with mass contour plots in the background. In this setup, the peak of benchmark A would still be below the experimental sensitivity, while the peak of benchmark B, if the improved PDFs are employed, would be right below the 2σ exclusion. When exploiting the depletion of events in the dip below the peak, the sensitivity on the model increases remarkably. Furthermore, as visible from the right plot of Fig. 3, the improvement on the PDF also has a very large impact particularly in the region of small f and large g_{ρ} , where the sensitivity on the dip can overtake the LHC reach in the peak region once the profiled PDFs are employed. Taking into account the reduction of PDF uncertainty, benchmark A would be now at the edge of the 5σ discovery, while the sensitivity on benchmark B would almost reach 3σ .

In such circumstances, it is worthwhile to explore the potential for evidence or discovery at the HL-LHC. We do so in Fig. 4, where we show the distribution of the number of events as a function of the di-lepton invariant mass at an integrated luminosity of 3000 fb^{-1} , for the two benchmarks. The reduction of PDF error turns out to be relevant, even if the statistical error dominates.

This is made clear in Tab. 2, in which we list, in the case of the two benchmarks A and B, the integration intervals in invariant mass for the peak region as well as the resulting cross sections for the SM background and the complete 4DCHM, together with the associated PDF uncertainty using the baseline CT18NNLO PDF set [37] and the profiled version [10] using the $A_{\rm FB}$ and A_W combination with 3000 fb⁻¹ of integrated luminosity. We report also the obtained significances for an integrated luminosity of 3000 fb⁻¹ employing the two PDF errors. Equivalent results for the dip region are reported in Tab. 3, with the corresponding choices of integration intervals. While the improvement in significance due to the profiles PDFs is more marginal in the first case, between 3% and 10%, it becomes

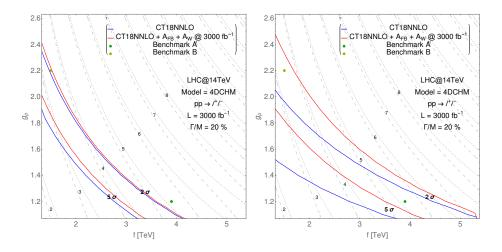


Figure 3. Exclusion and discovery limits at 3000 fb⁻¹ for the peak (left) and for the dip (right) for Z' resonances with $\Gamma/M = 20\%$. The short (long) dashed contours give the boson mass M_{Z_2} $(M_{Z_3} \simeq M_{W_2})$ in TeV.

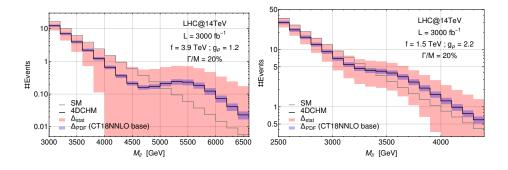


Figure 4. Number of events as function of the di-lepton invariant mass for benchmark A (left) and benchmark B (right) with 3000 fb⁻¹ of integrated luminosity.

sizeable in the second case, as here significances grow by an amount from 40% to 90% (i.e., by a factor of about 10 in comparison) for the benchmarks A and B, respectively.

4 Limits on the model parameter space from Charged DY

We will see in this section that the CC channel in general provides stronger bounds on the model parameter space. The 4DCHM spectrum in the charged sector accounts for two active W' bosons, W_2 and W_3 [20]. The two resonances are generally well separated in mass, as in the parameter space region of interest which we are exploring we have $M_{W_3} - M_{W_2} \simeq \mathcal{O}(1 \text{ TeV})$. The W_3 boson is thus heavy and weakly coupled to the SM matter, so that its phenomenology is not relevant in terms of BSM searches at colliders.

Similarly to the analysis in the NC channel, due to the typical Jacobian peak shape of the transverse mass distribution of the decay products, we will consider again a "counting strategy" analysis, choosing optimal integration limits to maximize the sensitivity to the

Benchmark A					
inf [TeV]	\sup [TeV]	$\sigma_{\rm SM}$ [fb]	$\sigma_{\rm SM+BSM}$ [fb]		
4.99	4.99 8.90		$3.87\cdot10^{-4}$		
$\Delta_{\rm PDF}$ base [fb]	$\Delta_{\rm PDF}$ profiled [fb]	α (base)	α (profiled)		
$8.1 \cdot 10^{-5}$	$5.6 \cdot 10^{-5}$	1.31	1.35		
Benchmark B					
$\inf [\text{TeV}]$	\sup [TeV]	$\sigma_{\rm SM}$ [fb]	$\sigma_{\rm SM+BSM}$ [fb]		
3.36	5.52	$5.97 \cdot 10^{-3}$	$8.34 \cdot 10^{-3}$		
$\Delta_{\rm PDF}$ base [fb]	$\Delta_{\rm PDF}$ profiled [fb]	α (base)	α (profiled)		
$9.9\cdot10^{-4}$	$5.8 \cdot 10^{-4}$	1.88	2.10		

Table 2. Integration limits for the peak region, integrated cross section for the SM background and the complete model and its PDF uncertainty with the baseline CT18NNLO PDF set [37] and the profiled PDF set using $A_{\rm FB} + A_W$ pseudodata as well as the significances α employing the two PDF errors for an integrated luminosity of 3000 fb⁻¹ for the benchmarks A and B.

Benchmark A					
inf [TeV]	\sup [TeV]	$\sigma_{\rm SM}$ [fb]	$\sigma_{\rm SM+BSM}$ [fb]		
2.06	4.99	$1.69 \cdot 10^{-1}$	$1.42 \cdot 10^{-1}$		
$\Delta_{\rm PDF}$ base [fb]	$\Delta_{\rm PDF}$ profiled [fb]	α (base)	α (profiled)		
$9.5 \cdot 10^{-3}$	$4.6 \cdot 10^{-3}$	3.34	4.82		
Benchmark B					
inf [TeV]	sup [TeV]	$\sigma_{\rm SM}$ [fb]	$\sigma_{\rm SM+BSM}$ [fb]		
1.36	3.36	1.53	1.45		
$\Delta_{\rm PDF}$ base [fb]	$\Delta_{\rm PDF}$ profiled [fb]	α (base)	α (profiled)		
$6.8 \cdot 10^{-2}$	$3.1 \cdot 10^{-2}$	1.53	2.91		

Table 3. Integration limits for the dip region, integrated cross section for the SM background and the complete model and its PDF uncertainty with the baseline CT18NNLO PDF set [37] and the profiled PDF set using $A_{\rm FB} + A_W$ pseudodata as well as the significances α employing the two PDF errors for an integrated luminosity of 3000 fb⁻¹ for the benchmarks A and B.

BSM realization adopted here. Furthermore, as previously, we set $\Gamma_{W'}/M_{W'} = 20\%$ and the overall significance is again evaluated combining the sensitivities of the final states with electrons or muons, including their acceptances and efficiencies [43]. Finally, the statistical and PDF uncertainties are summed in quadrature and no other source of systematic error is assumed here either.

4.1 Limits for LHC Run-III

In Fig. 5, we show the limits on the model parameter space for the LHC Run 3 with CM energy of 13 TeV and an integrated luminosity of 300 fb^{-1} . The contour plots for the masses of the extra (active) neutral and charged gauge bosons are shown in the background. As

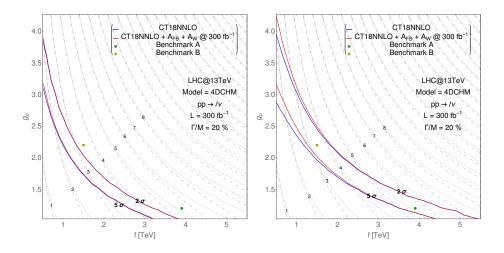


Figure 5. Exclusion and discovery limits at 300 fb⁻¹ for the peak (left) and for the dip (right) for W' resonances with $\Gamma/M = 20\%$. The short (long) dashed contours give the boson mass M_{Z_2} $(M_{Z_3} \simeq M_{W_2})$ in TeV.

intimated earlier, and now visible from this plot, the CC channel provides more stringent limits on the 4DCHM, as the production cross section of charged gauge bosons is higher than that of the neutral ones. On the other hand, as we are dealing with a single BSM resonance (the W_3 boson being heavier and less coupled), the interference effects that generate the dip are now weaker. The sensitivity to the dip significantly exceeds that of the peak only in the large-f region, with small improvement due to the reduction of PDF uncertainty. Still, in the complementary region with small f values, the LHC sensitivity to the model from the peak signal can be slightly extended by the analysis of the dip provided that the profiled PDFs with reduced uncertainty are employed. In this setup, the peaks of the two benchmarks still remain below 2σ . In contrast, exploiting the depletion of events below the Jacobian peaks, both benchmarks would reach a 3σ significance.

4.2 Limits for HL-LHC

In Fig. 6, we show the limits on the model parameter space for the HL-LHC stage with CM energy of 14 TeV and an integrated luminosity of 3000 fb⁻¹. Similarly to the previous results, we note a significant improvement in the sensitivity to the model from the analysis of the dip in comparison with the analysis of the peak for the region with large values of the compositeness scale f. In the complementary region with small values of f, the signal of the peak generally has a larger significance, particularly for discovery purposes. The analysis of the dip, however, can be competitive in drawing exclusions, especially when the profiled PDFs are employed. In this setup, the two benchmarks A and B are both within HL-LHC reach, particularly so in the presence of profiled PDFs.

Hence, we study again the HL-LHC potential to test the possibility of the existence of a W' state of the 4DCHM. Specifically, in Fig. 7, we show the distribution of the number of events as a function of the transverse mass of the lepton-neutrino decay products of the W' at an integrated luminosity of 3000 fb⁻¹, for the two benchmarks A and B.

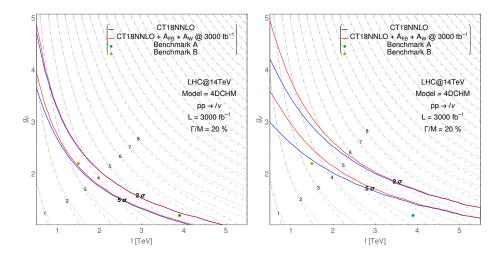


Figure 6. Exclusion and discovery limits at 3000 fb⁻¹ for the peak (left) and for the dip (right) for W' resonances with $\Gamma/M = 20\%$. The short (long) dashed contours give the boson mass M_{Z_2} $(M_{Z_3} \simeq M_{W_2})$ in TeV.

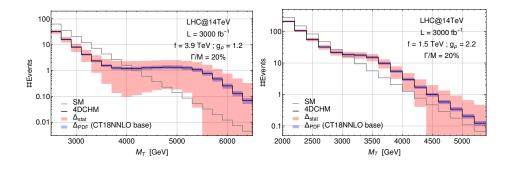


Figure 7. Number of events as function of the system transverse mass for benchmark A (left) and benchmark B (right) with 3000 fb⁻¹ of integrated luminosity.

In Tab. 4 we list, in the case of the two benchmarks A and B, the integration intervals in transverse mass for the peak region and the resulting cross sections for the SM background and the complete 4DCHM, together with the associated PDF uncertainty using the baseline CT18NNLO PDF set [37] and the profiled PDF set [10] using the $A_{\rm FB}$ and A_W combination with 3000 fb⁻¹ of integrated luminosity. We report also the obtained significances employing the two PDF errors. Equivalent results for the dip region are reported in Tab. 5, with the corresponding choices of integration intervals. In particular, we see that, in the HL-LHC setup, the sensitivity to the model is greatly increased, as the peak of benchmarks A and B reach about 3σ and 4σ deviations. Indeed, the sensitivity to the model from the depletion of events driven by interference effects is in this context predominant, as both benchmarks give deviations $> 5\sigma$ in the low mass tail region. As visible from the right plot of Fig. 6, the improvement in the PDFs would benefit the experimental analysis especially in the parameter space region with small f and large g_{ρ} .

Benchmark A					
inf [TeV]	inf [TeV] sup [TeV]		$\sigma_{\rm SM+BSM}$ [fb]		
4.11	4.11 8.90		$3.51 \cdot 10^{-3}$		
$\Delta_{\rm PDF}$ base [fb]	$\Delta_{\rm PDF}$ profiled [fb]	α (base)	α (profiled)		
$6.1 \cdot 10^{-4}$	$5.3 \cdot 10^{-4}$	2.69	2.75		
Benchmark B					
$\inf [\text{TeV}]$	\sup [TeV]	$\sigma_{\rm SM}$ [fb]	$\sigma_{\rm SM+BSM}$ [fb]		
3.03	5.52	$1.22 \cdot 10^{-2}$	$2.36 \cdot 10^{-2}$		
$\Delta_{\rm PDF}$ base [fb]	$\Delta_{\rm PDF}$ profiled [fb]	α (base)	α (profiled)		
$2.3 \cdot 10^{-3}$	$1.9 \cdot 10^{-3}$	4.00	4.24		

Table 4. Integration limits for the peak region, integrated cross section for the SM background and the complete model and its PDF uncertainty with the baseline CT18NNLO PDF set [37] and the profiled PDF set using $A_{\rm FB} + A_W$ pseudodata as well as the significances α employing the two PDF errors for an integrated luminosity of 3000 fb⁻¹ for the benchmarks A and B.

Benchmark A					
$\inf [\text{TeV}]$	\sup [TeV]	$\sigma_{\rm SM}$ [fb]	$\sigma_{\rm SM+BSM}$ [fb]		
2.22	4.11	$1.07 \cdot 10^{-1}$	$5.71 \cdot 10^{-2}$		
$\Delta_{\rm PDF}$ base [fb]	$\Delta_{\rm PDF}$ profiled [fb]	α (base)	α (profiled)		
$3.7 \cdot 10^{-3}$	$2.7 \cdot 10^{-3}$	$2.7 \cdot 10^{-3}$ 11.16			
Benchmark B					
inf [TeV]	sup [TeV]	$\sigma_{\rm SM}$ [fb]	$\sigma_{\rm SM+BSM}$ [fb]		
1.38	3.03	1.60	1.36		
$\Delta_{\rm PDF}$ base [fb]	$\Delta_{\rm PDF}$ profiled [fb]	α (base)	α (profiled)		
$5.7 \cdot 10^{-2}$	$3.6 \cdot 10^{-2}$	5.51	7.89		

Table 5. Integration limits for the dip region, integrated cross section for the SM background and the complete model and its PDF uncertainty with the baseline CT18NNLO PDF set [37] and the profiled PDF set using $A_{\rm FB} + A_W$ pseudodata as well as the significances α employing the two PDF errors for an integrated luminosity of 3000 fb⁻¹ for the benchmarks A and B.

4.3 Comment on combining neutral and charged DY

Having analyzed searches in the DY neutral and charged sectors, we conclude this discussion with a comment on combining these searches.² In all previous figures showing the significances over the (f, g_{ρ}) plane, we have plotted in the background the masses of the additional (active) neutral and charged gauge bosons, i.e., M_{Z_2} and $M_{Z_3} \simeq M_{W_2}$. In the 4DCHM, such masses (and corresponding couplings in our two benchmark points) are correlated. By comparing Fig. 2 to Fig. 5 and Fig. 3 to Fig. 6, we observe that results obtained in W' searches via the CC channel can be used to constrain Z' properties as well,

²Phenomenological studies based on combined NC and CC searches have been performed in Ref. [44] in the context of the Sequential Standard Model and Left-Right Symmetric Models.

in a manner more stringent than that afforded by direct searches for it in the NC channel. In particular, comparing the left-hand side to the right-hand side in these two pairs of plots, we stress that this is a particularly efficient approach in the case of profiled PDFs, since up to a 1 TeV more sensitivity can indirectly be gained to Z' masses in W' direct searches with respect to the scope of Z' direct searches themselves. We further remark that while these conclusions have general validity, the precise size of the quantitative improvements from the combination of NC and CC analyses, as well as from the use of profiled PDFs, depends on the specific realisation of the BSM resonances and in particular on their widths.

5 Conclusions

We have herein analyzed LHC searches for broad W' and Z' vector resonances using as theoretical scenario the gauge sector of the 4DCHM, a calculable minimal representation of a CHM. This is a scenario in which such states emerge naturally, owing to the W' and Z' being able to decay into a variety of final states involving new fermionic states emerging from the strong dynamics of the underlying theory. We have shown that improving the non-perturbative QCD systematic uncertainties associated with the initial state PDFs, according to an approach that we have recently suggested to profile $A_{\rm FB}$ and A_W asymmetry observables using the **xFitter** framework, enhances significantly the potential of forthcoming LHC experiments both in discovering and in setting exclusion bounds, via CC and NC DY processes, on broad W' and Z'. In fact, we regard this as a generic result applicable to any theoretical model embedding wide W' and/or Z' states.

For cases in which both two new states appear and are correlated by theory, we emphasize that the large reduction of systematic error associated to the modelling of PDF documented here can profitably be applied to combined W' and Z' searches. We have in fact shown that in the 4DCHM a direct W' exclusion (or indeed discovery) achieved in the CC channel can be used indirectly to probe the existence of a Z' better than it can be done with direct searches in the NC channel.

Furthermore, in a well-defined theoretical framework like the 4DCHM, we have also elaborated on the possibility of exploiting model-dependent effects, due to the interference of the heavy gauge bosons with the SM, in order to extend the experimental sensitivity of dedicated BSM searches. In this context, we find that the analysis of the dip often provides more stringent limits than the signal coming from the peak, with the reduction of systematic PDF errors playing a crucial part in this conclusion. In post-discovery diagnostic stages, the inclusion of such model-dependent analyses, with systematic uncertainties under control, would indeed provide an important tool to disentangle the specific BSM construction underlying the new physics signals.

Acknowledgements

SM is supported in part through the NExT Institute and acknowledges funding from the STFC Consolidated Grant ST/L000296/1. The work of JF is supported by STFC under the Consolidated Grant ST/T000988/1. JF and SM acknowledge the use of the IRIDIS

High Performance Computing facility, and associated support services, at the University of Southampton, in the completion of this work.

References

- R.N. Mohapatra and J.C. Pati, A Natural Left-Right Symmetry, Phys. Rev. D 11 (1975) 2558.
- [2] P. Langacker, The Physics of Heavy Z' Gauge Bosons, Rev. Mod. Phys. 81 (2009) 1199
 [0801.1345].
- [3] X. Cid Vidal et al., Report from Working Group 3: Beyond the Standard Model physics at the HL-LHC and HE-LHC, CERN Yellow Rep. Monogr. 7 (2019) 585 [1812.07831].
- [4] T. Golling et al., Physics at a 100 TeV pp collider: beyond the Standard Model phenomena, 1606.00947.
- [5] ATLAS collaboration, Search for high-mass dilepton resonances using 139 fb⁻¹ of pp collision data collected at √s =13 TeV with the ATLAS detector, Phys. Lett. B **796** (2019) 68 [1903.06248].
- [6] ATLAS collaboration, Search for a heavy charged boson in events with a charged lepton and missing transverse momentum from pp collisions at $\sqrt{s} = 13$ TeV with the ATLAS detector, Phys. Rev. D 100 (2019) 052013 [1906.05609].
- [7] CMS collaboration, Search for high-mass resonances in dilepton final states in proton-proton collisions at $\sqrt{s} = 13$ TeV, JHEP **06** (2018) 120 [1803.06292].
- [8] CMS collaboration, Search for resonant and nonresonant new phenomena in high-mass dilepton final states at $\sqrt{s} = 13$ TeV, JHEP **07** (2021) 208 [2103.02708].
- [9] E. Accomando et al., Production of Z'-boson resonances with large width at the LHC, Phys. Lett. B 803 (2020) 135293 [1910.13759].
- [10] J. Fiaschi, F. Giuli, F. Hautmann and S. Moretti, Lepton-Charge and Forward-Backward Asymmetries in Drell-Yan Processes for Precision Electroweak Measurements and New Physics Searches, Nucl. Phys. B 968 (2021) 115444 [2103.10224].
- [11] E. Accomando et al., PDF Profiling Using the Forward-Backward Asymmetry in Neutral Current Drell-Yan Production, JHEP 10 (2019) 176 [1907.07727].
- [12] S. Alekhin et al., *HERAFitter*, Eur. Phys. J. C 75 (2015) 304 [1410.4412].
- [13] F. Gianotti et al., Physics potential and experimental challenges of the LHC luminosity upgrade, Eur. Phys. J. C 39 (2005) 293 [hep-ph/0204087].
- [14] G. Panico and A. Wulzer, The Composite Nambu-Goldstone Higgs, vol. 913, Springer (2016), 10.1007/978-3-319-22617-0, [1506.01961].
- [15] D.B. Kaplan and H. Georgi, SU(2) x U(1) Breaking by Vacuum Misalignment, Phys. Lett. B 136 (1984) 183.
- [16] D.B. Kaplan, H. Georgi and S. Dimopoulos, Composite Higgs Scalars, Phys. Lett. B 136 (1984) 187.
- [17] S. De Curtis, M. Redi and A. Tesi, The 4D Composite Higgs, JHEP 04 (2012) 042 [1110.1613].

- [18] K. Agashe, R. Contino and A. Pomarol, The Minimal composite Higgs model, Nucl. Phys. B 719 (2005) 165 [hep-ph/0412089].
- [19] G.F. Giudice, C. Grojean, A. Pomarol and R. Rattazzi, The Strongly-Interacting Light Higgs, JHEP 06 (2007) 045 [hep-ph/0703164].
- [20] D. Barducci, A. Belyaev, S. De Curtis, S. Moretti and G.M. Pruna, Exploring Drell-Yan signals from the 4D Composite Higgs Model at the LHC, JHEP 04 (2013) 152 [1210.2927].
- [21] E. Accomando, D. Barducci, S. De Curtis, J. Fiaschi, S. Moretti and C.H. Shepherd-Themistocleous, Drell-Yan production of multi Z'-bosons at the LHC within Non-Universal ED and 4D Composite Higgs Models, JHEP 07 (2016) 068 [1602.05438].
- [22] W.F.L. Hollik, Radiative Corrections in the Standard Model and their Role for Precision Tests of the Electroweak Theory, Fortsch. Phys. 38 (1990) 165.
- [23] D. Liu, L.-T. Wang and K.-P. Xie, Broad composite resonances and their signals at the LHC, Phys. Rev. D 100 (2019) 075021 [1901.01674].
- [24] S. Jung, D. Lee and K.-P. Xie, Beyond $M_{t\bar{t}}$: learning to search for a broad $t\bar{t}$ resonance at the LHC, Eur. Phys. J. C 80 (2020) 105 [1906.02810].
- [25] H. Abdolmaleki et al., Forward-Backward Drell-Yan Asymmetry and PDF Determination, in 54th Rencontres de Moriond on QCD and High Energy Interactions, pp. 211–214, ARISF, 7, 2019 [1907.08301].
- [26] E. Accomando et al., Neutral current forward-backward asymmetry: from θ_W to PDF determinations, Eur. Phys. J. C 78 (2018) 663 [1805.09239].
- [27] E. Accomando et al., Constraining Parton Distribution Functions from Neutral Current Drell-Yan Measurements, Phys. Rev. D 98 (2018) 013003 [1712.06318].
- [28] S. Yang, Y. Fu, M. Liu, R. Zhang, T.-J. Hou, C. Wang et al., Reduction of the electroweak correlation in the PDF updating by using the forward-backward asymmetry of Drell-Yan process, 2108.06550.
- [29] Y. Fu, S. Yang, M. Liu, L. Han, T.-J. Hou, C. Schmidt et al., Reduction of PDF uncertainty in the measurement of the weak mixing angle at the ATLAS experiment, Chin. Phys. C 45 (2021) 053001 [2008.03853].
- [30] S. Amoroso, J. Fiaschi, F. Giuli, A. Glazov, F. Hautmann and O. Zenaiev, Longitudinal Z-boson polarization and the Higgs boson production cross section at the Large Hadron Collider, Phys. Lett. B 821 (2021) 136613 [2012.10298].
- [31] H. Paukkunen and P. Zurita, PDF reweighting in the Hessian matrix approach, JHEP 12 (2014) 100 [1402.6623].
- [32] CMS collaboration, Measurement of the weak mixing angle using the forward-backward asymmetry of Drell-Yan events in pp collisions at 8 TeV, Eur. Phys. J. C 78 (2018) 701 [1806.00863].
- [33] ATLAS, Measurement of the effective leptonic weak mixing angle using electron and muon pairs from Z-boson decay in the ATLAS experiment at $\sqrt{s} = 8$ TeV, ATLAS-CONF-2018-037 (2018).
- [34] ATLAS collaboration, Measurement of the cross-section and charge asymmetry of W bosons produced in proton-proton collisions at $\sqrt{s} = 8$ TeV with the ATLAS detector, Eur. Phys. J. C 79 (2019) 760 [1904.05631].

- [35] J. Alwall, R. Frederix, S. Frixione, V. Hirschi, F. Maltoni, O. Mattelaer et al., The automated computation of tree-level and next-to-leading order differential cross sections, and their matching to parton shower simulations, JHEP 07 (2014) 079 [1405.0301].
- [36] S. Catani, L. Cieri, G. Ferrera, D. de Florian and M. Grazzini, Vector boson production at hadron colliders: a fully exclusive QCD calculation at NNLO, Phys. Rev. Lett. 103 (2009) 082001 [0903.2120].
- [37] T.-J. Hou et al., New CTEQ global analysis of quantum chromodynamics with high-precision data from the LHC, Phys. Rev. D 103 (2021) 014013 [1912.10053].
- [38] A. Greljo, S. Iranipour, Z. Kassabov, M. Madigan, J. Moore, J. Rojo et al., Parton distributions in the SMEFT from high-energy Drell-Yan tails, JHEP 07 (2021) 122 [2104.02723].
- [39] CMS collaboration, Measurement and QCD analysis of double-differential inclusive jet cross sections in proton-proton collisions at $\sqrt{s} = 13$ TeV, 2111.10431.
- [40] E. Accomando, A. Belyaev, J. Fiaschi, K. Mimasu, S. Moretti and C. Shepherd-Themistocleous, Forward-backward asymmetry as a discovery tool for Z' bosons at the LHC, JHEP 01 (2016) 127 [1503.02672].
- [41] E. Accomando, D. Becciolini, S. De Curtis, D. Dominici, L. Fedeli and
 C. Shepherd-Themistocleous, *Interference effects in heavy W'-boson searches at the LHC*, *Phys. Rev. D* 85 (2012) 115017 [1110.0713].
- [42] CMS collaboration, Search for physics beyond the standard model in dilepton mass spectra in proton-proton collisions at $\sqrt{s} = 8$ TeV, JHEP **04** (2015) 025 [1412.6302].
- [43] CMS collaboration, Measurements of the W boson rapidity, helicity, double-differential cross sections, and charge asymmetry in pp collisions at $\sqrt{s} = 13$ TeV, Phys. Rev. D 102 (2020) 092012 [2008.04174].
- [44] J.Y. Araz, M. Frank, B. Fuks, S. Moretti and O. Özdal, Cross-fertilising extra gauge boson searches at the LHC, JHEP 11 (2021) 014 [2108.13852].