Streaming Solutions for Time-Varying Optimization Problems

Tomer Hamam, Justin Romberg, Fellow, IEEE

Abstract—This paper studies streaming optimization problems that have objectives of the form $\sum_{t=1}^{T} f(\boldsymbol{x}_{t-1}, \boldsymbol{x}_t)$. In particular, we are interested in how the solution $\hat{x}_{t|T}$ for the *t*th frame of variables changes as T increases. While incrementing T and adding a new functional and a new set of variables does in general change the solution everywhere, we give conditions under which $\hat{x}_{t|T}$ converges to a limit point x_t^* at a linear rate as $T \to \infty$. As a consequence, we are able to derive theoretical guarantees for algorithms with limited memory, showing that limiting the solution updates to only a small number of frames in the past sacrifices almost nothing in accuracy. We also present a new efficient Newton online algorithm (NOA), inspired by these results, that updates the solution with fixed per-iteration complexity of $\mathcal{O}(3Bn^3)$, independent of T, where B corresponds to how far in the past the variables are updated, and n is the size of a single block-vector. Two streaming optimization examples, online reconstruction from non-uniform samples and inhomogeneous Poisson intensity estimation, support the theoretical results and show how the algorithm can be used in practice.

Index Terms—time-varying, aggregated, incremental, optimization, unconstrained, filtering, smoothing, Kalman, RTS, streaming, cumulative, Newton method, graph optimization, optimal filtering, Bayesian filtering, online, time-series, partially separable, block-tridiagonal.

I. INTRODUCTION

E consider time-varying convex optimization problems of the form

$$\underset{\underline{\boldsymbol{x}}_{T}}{\text{minimize } J_{T}(\underline{\boldsymbol{x}}_{T})} := \sum_{t=1}^{T} f_{t}(\boldsymbol{x}_{t-1}, \boldsymbol{x}_{t}), \quad (1)$$

where each x_t is block variable in \mathbb{R}^n and $\underline{x}_T = (x_0; x_1; \cdots; x_T) \in \mathbb{R}^{n(T+1)}$. We are particularly interested in solving these programs *dynamically*; we study below how the solutions $\underline{\hat{x}}_T$ evolve as T increases and how we can move from the minimizer of J_T to the minimizer of J_{T+1} in an efficient manner.

Optimization problems of the form (1) arise, broadly speaking, in applications where we are trying to estimate a timevarying quantity from data that is presented sequentially. In signal processing, they are used for online least-squares [1], [2] and estimation of sparse vectors [3]–[7]. They have also been used for low-rank matrix recovery in recommendation systems [8], [9], audio restoration and enhancement [10],

Submitted October 30, 2021.

[11], medical imagery applications [12], [13], and inverse problems [14], [15]. Applications in other fields include online convex optimization [16]–[18], adaptive learning [19], [20], time series prediction [21], [22], and optimal control [23], [24]. Closely related problems also come from estimation algorithms in wireless sensor networks [25], [26], multi-task learning [16], and in simultaneous localization and mapping (SLAM) and pose graph optimization (PGO) [27]–[30].

Even though each of the functions in (1) only depends on two block variables, the reliance of f_t on both x_t and x_{t-1} couples all of the functionals in the sum. When a new "frame" is added to the program above, meaning $T \rightarrow T+1$, a new term is added to the sum in the functional, and a new set of variables is introduced. This new term will affect the optimality of all of the x_t .

The most well-known example of (1) is when the f_t are least-squares losses on linear functions of x_{t-1} and x_t ,

$$f_t(\boldsymbol{x}_{t-1}, \boldsymbol{x}_t) = \|\boldsymbol{B}_t \boldsymbol{x}_{t-1} + \boldsymbol{A}_t \boldsymbol{x}_t - \boldsymbol{y}_t\|^2.$$
(2)

In this case, (1) has the same mathematical structure as the Kalman filter [31]–[33] and can be solved with a streaming least-squares algorithm. If we use $\hat{x}_{t|T}$ to denote the optimal estimate of x_t when J_T is minimized, then $\hat{x}_{T+1|T+1}$ can be computed by applying an appropriate affine function to $\hat{x}_{T|T}$, and then the $\hat{x}_{T-j|T+1}, j = 1, \ldots, T$ are computed recursively (by again applying affine functions) with a backward sweep through the variables. This updating algorithm, which requires updating each frame only once, follows from the fact that the system of equations for solving J_{T+1} has a *block-tridiagonal* structure; a block LU factorization can be computed on the fly and the $\hat{x}_{T-j|T}$ are then computed using back substitution.

When the f_t have any other form than (2), moving from the solution of J_T to J_{T+1} is much more complicated. Unlike the linear least-squares case, we cannot update the solutions with a single backward sweep. However, as we describe in detail in Section III below, (1) retains a key piece of structure from the least-squares case. The Hessian matrix of J_T has the same block-tridiagonal structure as the system matrix corresponding to (2).

Our main mathematical contribution shows that when the Hessian matrix exhibits a kind of block diagonal dominance in addition to the tridiagonal structure, the solution vectors are only weakly coupled in that adding a new term to (1) does not significantly affect the solutions far in the past.

Theorem 2.1 in Section II and Theorem 3.1 in Section III below show that the difference between $\hat{x}_{t|T+1}$ and $\hat{x}_{t|T}$ decreases exponentially in T-t. As a result, $\hat{x}_{t|T}$ and $\hat{x}_{t|T+1}$ will not be too different for even moderate T-t.

The authors are with the School of Electrical and Computer Engineering at Georgia Tech in Atlanta. Email: tomer.hamam@gatech.edu, jrom@ece.gatech.edu.

This work was supported by and ARL DCIST CRA W911NF-17-2-0181 and by C-BRIC, one of six centers in JUMP, a Semiconductor Research Corporation (SRC) program sponsored by DARPA.

The correction terms' rapid convergence gives rise to the *optimization filtering* approach described in the second half of Section III. We show how we can (approximately) solve (1) with bounded memory by only updating a relatively small number of the x_t in the past each time a new loss function is added. We show that under appropriate conditions, the error due to this "truncation" of early terms does not accumulate as T grows, meaning that the online algorithm is stable. Theorem 3.3 gives these sufficient conditions and bounds the error as a function of the memory in the system.

The remainder of the paper is organized as follows. We briefly overview related work in the existing literature in Section I-A. In Section II, we study the particular case of least-squares loss (2), and give conditions under which the $\hat{x}_{t|T}$ converge rapidly as T increases. This allows us to control the error of a standard recursive least-squares algorithm when the updates are truncated. Section III extends these results where the f_t are general (smooth and strongly) convex loss functions, with an online-like Newton-type algorithm for solving these problems presented in Section IV. Numerical examples to support our theoretical results are given in Section V. Proofs are deferred to the appendices. Notation follows the standard convention.

A. Related work

As more problems in science and engineering are being posed in the language of convex optimization, several new frameworks have been introduced that move away from batch solvers in static setting to optimization problems that change in time. A recent survey [34] details one such framework. There the goal is to reconstruct a solution trajectory

$$\boldsymbol{x}^{*}(t) = \operatorname*{arg\,min}_{\boldsymbol{x} \in \mathbb{R}^{n}} f(\boldsymbol{x}; t), \tag{3}$$

given an ensemble of objective functions $f(\cdot; t)$ indexed by time t. Research on problems of the type (3), see in particular [35]–[37], is concerned with fast algorithms that take advantage of structural properties of the ensemble $f(\cdot; t)$ (e.g. that it varies slowly in time) to approximate $\hat{x}^*(t)$ in a manner that is much more efficient than if the optimization program was treated in isolation. The goal is to achieve something like real-time tracking of the solution as $f(\cdot; t)$ evolves with t.

This framework is fundamentally different than the one in (1) that is studied in this paper. In (3), there is a single optimization variable, and at a fixed time t the function $f(\cdot; t)$ provides all the information needed to compute the ideal optimal solution $x^*(t)$. In contrast, the formulation in (1) adds a new optimization variable along with a new function as T increases. The solution $\hat{x}_{t|T}$ of (1) for frame t changes as T increases, and a key point of interest is the structural properties of the f_t that result in the solutions settling quickly. This is a question that is completely independent of any algorithm used to solve (or approximate the solution of) (1). This concept that the functions in the future affect the optimal solutions in the past does not exist for (3).

Another formulation for time-varying optimization problems is known as *online convex optimization* (OCO) [38]–[40]. In a typical OCO problem, a player makes a prediction x_t , then suffers a loss $f_t(x_t)$. The process repeats at the next time step, with the player (hopefully) improving their predictions as they adapt to the structure in the problem. The effectiveness of an algorithm is measured using a regret function, a typical example of which is

$$\operatorname{Regret}_{T} = \sum_{t=1}^{T} f_{t}(\boldsymbol{x}_{t}) - \min_{\boldsymbol{x}} \sum_{t=1}^{T} f_{t}(\boldsymbol{x}).$$

This is, again, a very different framework than the one we are considering in (1). As mentioned above, we are introducing new optimization variables as the time index T increases, and the fact that f_t shares variables with f_{t-1} and f_{t+1} explicitly provides the dependence between the solutions. Moreover, our Theorems 3.1 and 3.2 below are not tied to particular algorithms, they are concerned with how the solutions to (1) change as T increases. Our analysis does not involve any notion of prediction, but the concept of "smoothing" (updating the variables at previous time steps) plays a central role. Updating previous solutions as new information is revealed is not emphasized in the OCO literature.

The OCO framework has also been extended to more flexible regret models appropriate for dynamic environments; different types of adaptive regret are considered in [41], [42]. These models do model optimization problems that themselves vary in time and whose solutions may be coupled in some sense. However, these problems are again about making improved predictions, and no notion of smoothing exists.

Finally, and as we mentioned above, if the f_t are leastsquares functionals, our framework is equivalent to the celebrated Kalman filter [31] with backward smoothing [32], [43]. Convergence results in the literature primarily assume a generative stochastic model and are concerned with the convergence of the covariance of the x_t and how it results in the asymptotic stability of the filter. In [44], the authors show convergence of the estimate error covariance by showing that the transformation that propagates this covariance across time steps is a contraction.

Our main results in this context give conditions under which the smoothing updates converge at a linear rate. While we do not know of comparable existing results in the literature, there is some qualitative discussion related to this convergence in [45, Ch. 7] that starts to draw a relation between the accuracy of the smoothing to the asymptotic behavior of the gain matrix and covariance matrix in terms of their eigenvalue structure. The recent work [33], [46] also treats Kalman smoothing as solving a block tridiagonal system, analogous to our approach to the least-squares setting in Section II, and show how the spectral properties of submatrices lead to numerical stability of the computations. The work [47] does show linear convergence of the estimate $x_{t|t}$ but only in the special case where the state is static.

The extended Kalman filter (EKF) [48], [49] is the classic way to extend this online tracking framework to problems that are nonlinear. It works by linearizing the problem around the current estimate (thus approximating the original problem), then performing the updates the same way as in linear least-squares. Our nonlinear framework is focused on solving the optimization program directly.

As a concluding remark, we want to re-emphasize that not only that our filtering optimization framework different from previous work on time-varying optimization problems, our main theoretical results are on intrinsic properties of the optimization problem and how its solution changes over time. Our Corollary 2.1 and Theorem 3.3 provide bounds on the approximation error with truncated updates that are algorithm independent. They can be interpreted as a bridge for existing algorithms to leverage these results; the truncated streaming least-squares algorithm in Section II and the truncated Newton algorithm in Section IV are two examples that do exactly that.

II. STREAMING LEAST-SQUARES

In this section, we look at solving (1) in the particular case where the cost functions are regularized linear least-squares terms similar to (2): ¹

$$f_t(\boldsymbol{x}_{t-1}, \boldsymbol{x}_t) = \|\boldsymbol{B}_t \boldsymbol{x}_{t-1} + \boldsymbol{A}_t \boldsymbol{x}_t - \boldsymbol{y}_t\|^2 + \gamma \|\boldsymbol{x}_t\|^2.$$
 (4)

To ease the notation, we will fix the sizes of the variables $x_t \in \mathbb{R}^n$ and matrices $A_t, B_t \in \mathbb{R}^{m \times n}$ to be the same, but everything below is easy to generalize. An important application, and one which is discussed further in Section V below, is streaming reconstruction from non-uniform samples of signals that are being represented by local overlapping basis elements. There is an elegant way to solve this type of streaming least-squares problem that is essentially equivalent to the Kalman filter. We will quickly review how this solution comes about below, as it will allow us to draw parallels to the case when the f_t are general convex functions.

We begin by presenting a matrix formulation of the problem that expresses the minimizer as the solution to an inverse problem. This formulation exposes the problem's nice structure, leading to an efficient forward-backward LU factorization solver. We then discuss the stability of the factorization and show that it also leads to convergence of the updates (Theorem 2.1). Lastly, as a corollary of Theorem 2.1, we show that the updates can be truncated, allowing the streaming solution to operate with finite memory, with very little additional error.

A. Matrix formulation

With the f_t as in (4), the optimization problem (1) is equivalent to solving a structured linear inverse problem. At frame T, we are estimating the right-hand side of

$$\begin{bmatrix} \boldsymbol{y}_0 \\ \boldsymbol{y}_1 \\ \boldsymbol{y}_2 \\ \boldsymbol{y}_3 \\ \boldsymbol{y}_4 \\ \vdots \\ \boldsymbol{y}_T \end{bmatrix} = \underbrace{ \begin{bmatrix} \boldsymbol{A}_0 & \boldsymbol{0} & \cdots & & & \boldsymbol{0} \\ \boldsymbol{B}_1 & \boldsymbol{A}_1 & \boldsymbol{0} & \cdots & & & \boldsymbol{0} \\ \boldsymbol{0} & \boldsymbol{B}_2 & \boldsymbol{A}_2 & \boldsymbol{0} & \cdots & & \boldsymbol{0} \\ \boldsymbol{0} & \boldsymbol{0} & \boldsymbol{B}_3 & \boldsymbol{A}_3 & \boldsymbol{0} & \cdots & \boldsymbol{0} \\ \boldsymbol{0} & \boldsymbol{0} & \boldsymbol{0} & \boldsymbol{B}_4 & \boldsymbol{A}_4 & \cdots & \boldsymbol{0} \\ \vdots & & & \ddots & \ddots & \vdots \\ \boldsymbol{0} & \cdots & & & & & & & \\ \boldsymbol{0} & \boldsymbol{0} & \cdots & \boldsymbol{B}_T & \boldsymbol{A}_T \end{bmatrix} \begin{bmatrix} \boldsymbol{x}_0 \\ \boldsymbol{x}_1 \\ \boldsymbol{x}_2 \\ \boldsymbol{x}_3 \\ \boldsymbol{x}_4 \\ \vdots \\ \boldsymbol{x}_T \end{bmatrix} + \text{noise}$$

with a least-squares loss. The minimizer of this (regularized) least-squares problem satisfies the normal equations

$$\underline{\hat{x}}_T = (\underline{\Phi}_T^{\mathrm{T}} \underline{\Phi}_T + \gamma \mathbf{I})^{-1} \underline{\Phi}^{\mathrm{T}} \underline{y}_T.$$
(5)

 $^l \mathrm{Throughout} \parallel \cdot \parallel$ refers to the Euclidean norm vectors and its induced norm for matrices .

3

When T is large, solving (5) can be expensive or even infeasible. However, the structure of $\underline{\Phi}_T$ (it has only two nonzero block diagonals) allows an efficient method for updating the solution as $T \rightarrow T + 1$.

B. Block-tridiagonal systems

The key piece of structure that our analysis and algorithms take advantage of is that the system matrix $\underline{\Phi}_T^T \underline{\Phi}_T + \gamma \mathbf{I}$ in (5) is block-tridiagonal. In this section, we overview how this type of system can be solved recursively and introduce conditions that guarantee that these computations are stable. We will use these results both to analyze the least-squares case and the more general convex case, where the Hessian matrix has the same block-tridiagonal structure.

Consider a general block-tridiagonal system of equations

$$\begin{bmatrix} \boldsymbol{H}_{0} & \boldsymbol{E}_{0}^{\mathrm{T}} & & & \\ \boldsymbol{E}_{0} & \boldsymbol{H}_{1} & \boldsymbol{E}_{1}^{\mathrm{T}} & & & \\ & \ddots & \ddots & \ddots & & \\ & \boldsymbol{E}_{T-2} & \boldsymbol{H}_{T-1} & \boldsymbol{E}_{T-1}^{\mathrm{T}} \\ & & \boldsymbol{E}_{T-1} & \boldsymbol{H}_{T} \end{bmatrix} \begin{bmatrix} \boldsymbol{x}_{0} \\ \boldsymbol{x}_{1} \\ \vdots \\ \boldsymbol{x}_{T-1} \\ \boldsymbol{x}_{T} \end{bmatrix} = \begin{bmatrix} \boldsymbol{g}_{0} \\ \boldsymbol{g}_{1} \\ \vdots \\ \boldsymbol{g}_{T} \\ \boldsymbol{g}_{T} \end{bmatrix}$$
(6)

There is a standard numerical linear algebra technique for calculating the (block) LU factorization of a block-banded matrix (see [50, Chapter 4.5]); the matrix above gets factored as

$$\underbrace{\begin{bmatrix} Q_0 & \mathbf{0} & \cdots & & \mathbf{0} \\ E_0 & Q_1 & \mathbf{0} & & \\ \mathbf{0} & E_1 & Q_2 & \ddots & \\ \vdots & & \ddots & \ddots & \mathbf{0} \\ \mathbf{0} & \cdots & \mathbf{0} & E_{T-1} & Q_T \end{bmatrix}}_{\underline{L}_T} \underbrace{\begin{bmatrix} \mathbf{I} & U_0 & \mathbf{0} & & \\ \mathbf{0} & \mathbf{I} & U_1 & \mathbf{0} & \\ \vdots & & \ddots & \ddots & \\ & & & \ddots & \ddots & \\ \mathbf{0} & & & \mathbf{0} & \mathbf{I} \end{bmatrix}}_{\underline{U}_T}.$$

The E_t in (II-B) are the same as in (6) while the Q_t and U_t can be computed recursively using $Q_0 = H_0$, and then for t = 1, ..., T

$$U_{t-1} = Q_{t-1}^{-1} E_{t-1}^{\mathrm{T}},$$

$$Q_t = H_t - E_{t-1} U_{t-1} = H_t - E_{t-1} Q_{t-1}^{-1} E_{t-1}^{\mathrm{T}}.$$
 (7)

This, in turn, gives us an efficient way to solve the system in (6) using a forward-backward sweep: we start by initializing the "forward variable" as $v_0 = Q_0^{-1}g_0$, then move forward; for t = 1, ..., T we compute

$$v_t = Q_t^{-1} (g_t - E_{t-1} v_{t-1}).$$
 (8)

After computing v_T , we hold $\underline{v} = \underline{L}^{-1}\underline{g}$ in our hands. To compute $\underline{\hat{x}} = \underline{U}^{-1}\underline{v}$, we first set $\hat{x}_T = v_T$ and then move backward; for $t = T - 1, \ldots, 0$ we compute

$$\hat{\boldsymbol{x}}_t = \boldsymbol{v}_t - \boldsymbol{U}_t \hat{\boldsymbol{x}}_{t+1}. \tag{9}$$

This algorithm relies on the Q_t being invertible for all t. As these are defined recursively, it might, in general, be hard to determine their invertibility without actually computing them. The lemma below, however, shows that if the system in (6) is block diagonally dominant, in that the E_t are smaller than the H_t , then well-conditioned H_t will result in well-conditioned Q_t , and as a result, the reconstruction process above is well-defined and stable.

Lemma 2.1. Suppose that there exists a $\kappa \geq 1$ and δ, θ such that for all $t \geq 0$, $\|\kappa^{-1}\boldsymbol{H}_t - \mathbf{I}\| \leq \delta$ and $\|\boldsymbol{E}_t\| \leq \kappa \theta$ with $\delta < 1$ and $\theta \leq (1 - \delta)/2$. Then for all $t \geq 0$,

$$\|\kappa^{-1}\boldsymbol{Q}_t - \mathbf{I}\| \leq \varepsilon_*, \quad \varepsilon_* = \frac{1+\delta}{2} - \sqrt{\frac{(1-\delta)^2}{4} - \theta^2} < 1.$$

Proof. From the recursion that defines the Q_t in (7) we have $\|\kappa^{-1}Q_t - \mathbf{I}\| \le \epsilon_t$, where $\{\epsilon_t\}$ is a sequence that obeys

$$\epsilon_0 = \delta, \quad \epsilon_t = \delta + \frac{\theta^2}{1 - \epsilon_{t-1}}$$

For the θ , δ in the lemma statement, these ϵ_t form a monotonically nondecreasing sequence that converges to ε_* .

One of the main consequences of Lemma 2.1, and a result that we will use for our least-squares and more general convex analysis, is that a uniform bound on the size of the blocks $||\boldsymbol{g}_t||$ on the right-hand side of (6) implies a uniform bound on the size of the blocks in the solution $||\hat{\boldsymbol{x}}_t||$.

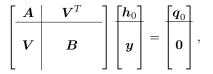
Lemma 2.2. Suppose that the conditions of Lemma 2.1 hold. Suppose also that we have a uniform bound on the norm of each of the blocks of g, $||g_t|| \leq M$. Then if $\rho = \theta/(1-\varepsilon_*) < 1$,

$$\|\hat{\boldsymbol{x}}_{t|T}\| \leq \frac{M(1-\rho^{T-t+1})}{(1-\varepsilon_*)(1-\rho)^2} \leq \frac{M}{(1-\varepsilon_*)(1-\rho)^2}.$$

The proof of Lemma 2.2, which we present in Appendix A, essentially just traces the steps through the forward-backward sweep making judicious use of the triangle inequality. Later on, we will see that our ability to bound the solution on a frame-by-frame basis plays a key role in showing that the streaming solutions to (1) converge as T increases.

From general linear algebra, we have the following result that will be of use later on.

Lemma 2.3. Consider the $(m+n) \times (m+n)$ system



with matrices $A \in \mathbb{R}^{m \times m}$, $B \in \mathbb{R}^{n \times n}$, $V \in \mathbb{R}^{n \times m}$, and vectors h_0 , $q_0 \in \mathbb{R}^m$ and $y = (y_1, \dots, y_n) \in \mathbb{R}^n$. Suppose that $\|V\| \leq \alpha$, and B is nonsingular with $\|B^{-1}\| \leq \beta$. Then $\|y\| \leq \alpha \beta \|h_0\|$, and in particular, $\|y_i\| \leq \alpha \beta \|h_0\|$.

Lemma 2.3 shows there is a simple relation between the first and remaining elements of the solution for the particular right-hand side above.

C. Streaming solutions

The forward-backward algorithm for solving block-tridiagonal systems can immediately be converted into a streaming solver for problems of the form (4). Indeed, the algorithm that does this, detailed explicitly as Algorithm 1 below, mirrors the steps in the classic Kalman filter exactly (with the backtracking updates akin to "smoothing").

For fixed T, the least-squares problem in (4) amounts to a tridiagonal solve as in (6) with

$$\begin{aligned} \boldsymbol{E}_t &= \boldsymbol{A}_{t+1}^{\mathrm{T}} \boldsymbol{B}_{t+1}, \\ \boldsymbol{H}_t &= \boldsymbol{A}_t^{\mathrm{T}} \boldsymbol{A}_t + \boldsymbol{B}_{t+1}^{\mathrm{T}} \boldsymbol{B}_{t+1} + \gamma \mathbf{I}, \quad t = 0, \dots, T-1 , \\ \boldsymbol{H}_T &= \boldsymbol{A}_T^{\mathrm{T}} \boldsymbol{A}_T + \gamma \mathbf{I}, \\ \boldsymbol{g}_t &= \boldsymbol{A}_t \boldsymbol{y}_t + \boldsymbol{B}_{t+1} \boldsymbol{y}_{t+1}, \quad t = 0, \dots, T-1, \\ \boldsymbol{g}_T &= \boldsymbol{A}_T \boldsymbol{y}_T. \end{aligned}$$

If we have computed the solution $\underline{\hat{x}}_T = {\{\hat{x}_{t|T}\}_{t=0}^T}$, then when T is incremented, we can move to the new solution $\underline{\hat{x}}_{T+1}$ by updating the Q_T matrix, computing the new terms E_{t-1}, U_{t-1} in the block LU factorization (thus completing the forward sweep in one additional step), computing $\hat{x}_{T+1|T+1}$, then sweeping backward to update the solution by computing the $\hat{x}_{t|T+1}$ for $t = T, \ldots, 0$.

Algorithm 1 Streaming Least-squares
Algorithm I Streaming Least-squares $\begin{bmatrix} y_0, A_0 \end{bmatrix} \leftarrow \text{GetSampleBatch}(0) \\ Q'_0 \leftarrow A_0^T A_0 + \gamma \mathbf{I} \\ g'_0 \leftarrow A_0^T y_0 \\ \hat{x}_0 \leftarrow Q_0^{-1} g'_0 \\ \text{for } t = 1, 2, \dots \text{ do} \\ \begin{bmatrix} y_t, A_t, B_t \end{bmatrix} \leftarrow \text{GetSampleBatch}(t) \\ Q_{t-1} \leftarrow Q'_{t-1} + B_t^T B_t \\ g_{t-1} \leftarrow Q'_{t-1} + B_t^T y_t \\ v_{t-1} \leftarrow Q_{t-1}^{-1} (g_{t-1} - E_{t-2}v_{t-2}) \\ E_{t-1} \leftarrow A_t^T B_t \\ U_{t-1} \leftarrow Q_{t-1}^{-1} E_{t-1}^T \\ Q'_t \leftarrow A_t^T A_t - E_{t-1} U_{t-1} + \delta \mathbf{I} \\ g'_t \leftarrow A_t^T y_t \\ \hat{x}_{t t} \leftarrow Q_t^{-1} (g'_t - E_t v_t) \\ \text{for } \ell = 1, \dots, t \text{do} \\ \hat{x}_{t-\ell t} \leftarrow v_{t-\ell} - U_{t-\ell} \hat{x}_{t-\ell+1 t} \\ \text{end for} \\ end for \\ \end{bmatrix}$
ena lor

We now have the natural questions: under what conditions does an x_t^* exist such that $\hat{x}_{t|T} \to x_t^*$, and if one exists, how fast do the solutions converge? Our first theorem provides one possible answer to these questions. At a high level, it says that while the solution in every frame changes as we go from $t \to T + 1$, this effect is *local* if the block-tridiagonal system is block diagonally dominant. Well-conditioned H_t and relatively small E_t result in rapid (linear) convergence of $\hat{x}_{t|T} \to x_t^*$.

Theorem 2.1. Suppose that the H_t and E_t generated by Algorithm 1 obey the conditions of Lemma 2.1 and $\theta < 1 - \epsilon_*$. Suppose also that the size of the y_t are bounded as

$$M_y = \sup_{t \ge 0} \left\| \begin{bmatrix} \boldsymbol{y}_t \\ \boldsymbol{y}_{t+1} \end{bmatrix} \right\|.$$

Then there exists x_t^* such that

$$\hat{x}_{t|T} \to x_t^*$$
 as $t \le T \to \infty$,

and there is a constant $C(\epsilon_*, \theta, \delta)$ such that

$$\|\hat{x}_{t|T} - x_t^*\| \leq C(\epsilon_*, \theta, \delta) M_y \left(\frac{\theta}{1 - \epsilon_*}\right)^{T-t}$$

for all $t \leq T$.

The purpose of κ in the theorem statement above is to make the result scale-invariant; a natural choice is to take κ as the average of the largest and smallest eigenvalues of the matrices along the main block diagonal.

Finally, we note that the condition that $\theta < 1 - \varepsilon_*$ is closely related to asking the system matrix to be (strictly) block diagonally dominant². We could guarantee block diagonal dominance by asking the smallest eigenvalue of each H_t is larger than $||E_{t-1}|| + ||E_t||$, which we can ensure by taking $\theta/(1 - \delta) < 1/2$. In the next theorem, we show that the exponential convergence of the least-squares estimate in Theorem 2.1 allows us to stop updating $\hat{x}_{t|T}$ once T - t gets large enough with almost no loss in accuracy.

D. Truncating the updates

The result of Theorem 2.1 that the updates exhibit exponential convergence suggests that we might be able to "prune" the updates by terminating the backtracking step early. In this section, we formalize this by bounding the additional error if we limit ourselves to a buffer of size B. This allows the algorithm to truly run online, as the memory and computational requirements remain bounded (proportional to B).

To produce the truncated result, we use a simple modification of Algorithm 1. The forward sweep remains the same (and exact), while the backtracking loop (the inner 'for' loop at the end) only updates the *B* most recent frames, stopping at $\ell = B - 1$:

for
$$\ell = 1, \dots, B-1$$
 do
 $\hat{z}_{t-\ell|t} \leftarrow v_{t-\ell} - U_{t-\ell} \hat{z}_{t-\ell+1|t}$
end for

To avoid confusion, we have written the truncated solutions as $\hat{z}_{t|t'}$, and we will use z_t^* to be the "final" value $z_t^* = \hat{z}_{t+1|t+B}$. Note that to perform the truncated update, we only have to store the matrices U_t and the vectors v_t for B steps in the past. The schematic diagram in Figure 1 illustrates the architecture and dynamical flow of the algorithm.

The following corollary shows that the effect of the buffer is mild: the error in the final answer decreases exponentially in buffer size.

Corollary 2.1. Let $\{x_t^*\}$ denote the sequences of untruncated asymptotic solutions, and $\{z_t^*\}$ the final truncated solutions for a buffer size B. Under the conditions of Theorem 2.1, we have

$$\|\boldsymbol{x}_t^* - \boldsymbol{z}_t^*\| \le C(\epsilon_*, \theta, \delta) M_y \left(\frac{\theta}{1 - \epsilon_*}\right)^B$$

for all $0 \le t \le T - B$.

²We are referring to the block diagonal dominance defined in [51, Definition 1] as $\lambda_{\min}(\mathbf{A}_{j,j}) \geq \sum_{\substack{k=1 \ k \neq j}}^{N} ||A_{j,k}||$, where $\lambda_{\min}(\cdot)$ returns the smallest eigenvalue.

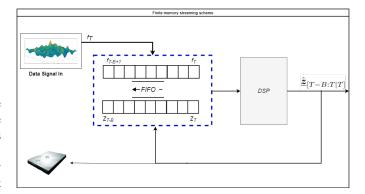


Fig. 1. Schematic diagram of streaming with finite memory data architecture: The buffers pertain to fast memory which is assumed limited and hence used only to store the last *B* loss functions and the latest corresponding estimated solution variables, $\{\hat{z}_{t|T}\}_t, t = T - B, \ldots, T$. After each solve, we have feedback to the buffer and as a possible implementation, $\hat{z}_{T-B|T}$ is offloaded to peripheral memory to keep track of the entire solution's trajectory.

The corollary is established simply by realizing that $\hat{z}_{t|T} = \hat{x}_{t|T}$ for $T = t, \ldots, t + B$ and then applying Theorem 2.1. Section V-A demonstrates that for a practical application, excellent accuracy can be achieved with a modest buffer size. There we look at the problem of signal reconstruction from non-uniform level crossings.

Our truncated least-squares algorithm is functionally the same as the fixed-lag Kalman smoother [52] and its variants [46]. Corollary 2.1 gives us principled guidance on the choice of window size for these algorithms. It applies to streaming least-squares problems in other contexts; see in particular the online signal reconstruction from non-uniform samples example in Section V-A.

III. STREAMING WITH CONVEX COST FUNCTIONS

In this section, we consider solving (1) in the more general case where the f_t are convex functions. In studying the least-squares case above, we saw that the coupling between the variables means that adding a term to (1) (increasing T) requires an update of the entire solution. We also saw that if the least-squares system in (6) is block diagonally dominant, implying in some sense that coupling between the x_t is "loose," then these updates are essentially local in that the magnitudes of the updates decay exponentially as they backpropagate. Below, we will see that a similar effect occurs for general smooth and strongly convex f_t .

We present our main theoretical result— the linear convergence of the updates— in two steps. Theorem 3.1 shows that if it is possible to find an initialization point with uniformly bounded gradients, then we have the same exponential decay in the updates to the \hat{x}_t as t moves backward away from T. Theorem 3.1 shows that we can guarantee such initialization points when the Hessian of the aggregated objective is block diagonal dominant.

A. Convergence of the streaming solution

Let $\mathcal{S}_{\mu,L}^{2,1}(\mathcal{D})$ denote the class of μ -strongly convex functions with two continuous derivatives, with their first derivatives *L*-Lipschitz continuous on \mathcal{D} .

Assumption 3.1. For all $t \ge 1$, we assume that:

(1) $f_t \in \mathcal{S}^{2,1}_{\mu_t,L_t}(\mathbb{R}^n \times \mathbb{R}^n);$ (2) L_t and μ_t are uniformly bounded,

$$0 < \mu_{\min} \le \mu_t \le L_t \le L_{\max} < \infty.$$

This assumption is equivalent to a uniform bound on the eigenvalues of the Hessians of the f_t ; for every $t \ge 0$ and every $\boldsymbol{x}, \boldsymbol{y} \in \mathcal{D}$ we have

$$\mu_t \leq \lambda_{\min}(
abla^2 f_t(oldsymbol{x},oldsymbol{y})) \leq \lambda_{\max}(
abla^2 f_t(oldsymbol{x},oldsymbol{y})) \leq L_t$$

The following lemma translates the uniform bounds on the convexity and Lipschitz constants of the f_t to similar bounds on the aggregate function.

Lemma 3.1. If $f_t(\boldsymbol{x}_{t-1}, \boldsymbol{x}_t) \in \mathcal{S}^{2,1}_{\mu_t, L_t}(\mathbb{R}^n \times \mathbb{R}^n)$, then $J_T = \sum_{t=1}^T f_t \in \mathcal{S}^{2,1}_{\tilde{\mu}, \tilde{L}}(\mathbb{R}^n \times \cdots \times \mathbb{R}^n)$, for $\tilde{L} = 2L_{\max}$ and $\tilde{\mu} = U_{\max}$

Lemma 3.1 above is enough to establish the convergence of the updates provided that we can assume uniform bounds on the gradients of the initialization points.

Theorem 3.1. Suppose that the f_t are smooth and strongly convex as in Assumption 3.1. Suppose also that there exists a constant M_q and a set of initialization points $\{w_T\}$ such that

$$\|\nabla f_T(\hat{\boldsymbol{x}}_{T-1|T-1}, \boldsymbol{w}_T)\| \le M_g, \tag{10}$$

for all T > 0. Then there exists x_t^* such that

$$\hat{\boldsymbol{x}}_{t|T} \to \boldsymbol{x}_t^* \quad as \quad t \leq T \to \infty,$$

and a constant C_1 that depends on $\mu_{\min}, L_{\max}, M_q$ such that

$$\|\hat{\boldsymbol{x}}_{t|T} - \boldsymbol{x}_{t}^{*}\| \leq C_{1} \left(\frac{2L_{\max} - \mu_{\min}}{2L_{\max} + \mu_{\min}}\right)^{T-t}.$$
 (11)

We prove Theorem 3.1 in Appendix D. The argument works by tracing the steps the gradient descent algorithm takes when minimizing J_T after being initialized at the minimizer of J_{T-1} (with the newly introduced variables initialized at w_T satisfying (10)).

The condition (10) is slightly unsatisfying as it relies on properties of the f_t around the global solutions. We will see in Theorem 3.2 below how to remove this condition by adding additional assumptions on the intrinsic structure of the f_t and their relationships. Nevertheless, (10) does not seem unreasonable. For example, if the solutions $\{\hat{x}_{T|T}\}\$ are shown to be uniformly bounded, then we could use the fact that the f_t have Lipschitz gradients to establish (10) through an appropriate choice of w_T .

Although our theory lets us consider any w_T , there are two very natural choices in practice. One option is to simply minimize f_T with the first variable fixed at the previous solution,

$$\boldsymbol{w}_T = \arg\min_{\boldsymbol{w}} f_T(\hat{\boldsymbol{x}}_{T-1|T-1}, \boldsymbol{w}).$$
(12)

Alternatively, w_T could be fixed a priori at the $\bar{x}_{T|T}$ that minimizes f_t in isolation (see the definition in (13) below).

B. Boundedness through block diagonal dominance

By adding some additional assumptions on the structure of the problem, we can guarantee condition (10) in Theorem 3.1. Our first (very mild) additional assumption is that the minimizers of the individual f_t , when computed in isolation, are bounded.

Assumption 3.2. With the minimizers of the isolated f_t denoted as

$$(\bar{\boldsymbol{x}}_{t-1|t}, \ \bar{\boldsymbol{x}}_{t|t}) := \operatorname*{arg\,min}_{\boldsymbol{x}_{t-1}, \boldsymbol{x}_t} f_t(\boldsymbol{x}_{t-1}, \boldsymbol{x}_t), \tag{13}$$

we assume that there exists a constant M_x such that for all $t \ge 0$

$$\left\| \begin{bmatrix} \bar{\boldsymbol{x}}_{t-1|t} \\ \bar{\boldsymbol{x}}_{t|t} \end{bmatrix} \right\| \le M_x.$$
(14)

The strong convexity of the f_t implies that these isolated minimizers are unique.

Note that there are two local solutions for the variables x_t at time t: $\bar{x}_{t|t}$ is the second argument for the minimizer for f_t , while $\bar{x}_{t|t+1}$ is the first argument for the minimizer of f_{t+1} . Assumption 3.2 also implies that these are close: $\|\bar{\boldsymbol{x}}_{t|t} - \bar{\boldsymbol{x}}_{t|t+1}\| \leq 2M_x$. We emphasize that Assumption 3.2 only prescribes structure on the minimizers of the individual f_t , not on the minimizers of the aggregate J_T . Showing how this assumed (but very reasonable) bound on the size of the minimizers of the individual f_t translates into a bound on the size of the minimizers $\hat{x}_{t|T}$ of J_T is a large part of Theorem 3.2.

The last piece of structure that allows us to make this link comes from the Hessian of the objective J_T . The fact that f_t depends only on variables x_{t-1} and x_t means that the Hessian is block diagonal, similar to the system matrix (6) in the leastsquares case:

$$\nabla^{2} J_{T} = \begin{bmatrix} \boldsymbol{H}_{0} & \boldsymbol{E}_{0}^{\mathrm{T}} \\ \boldsymbol{E}_{0} & \boldsymbol{H}_{1} & \boldsymbol{E}_{1}^{\mathrm{T}} \\ & \ddots & \ddots & \ddots \\ & & \boldsymbol{E}_{T-2} & \boldsymbol{H}_{T-1} & \boldsymbol{E}_{T-1}^{\mathrm{T}} \\ & & \boldsymbol{E}_{T-1} & \boldsymbol{H}_{T}^{\mathrm{T}} \end{bmatrix}, \quad (15)$$

where the main diagonal terms are given by^3

$$\boldsymbol{H}_{t} = \begin{cases} \nabla_{0,0} f_{1}(\boldsymbol{x}_{0}, \boldsymbol{x}_{1}), & t = 0; \\ \nabla_{t,t} (f_{t}(\boldsymbol{x}_{t-1}, \boldsymbol{x}_{t}) + f_{t+1}(\boldsymbol{x}_{t}, \boldsymbol{x}_{t+1})), & 1 \leq t < T; \\ \nabla_{T,T} f_{T}(\boldsymbol{x}_{T-1}, \boldsymbol{x}_{T}), & t = T; \end{cases}$$

and the off diagonal terms by

$$E_t = \nabla_{t+1,t} f_{t+1}(x_t, x_{t+1}), \qquad t = 0, \dots, T-1.$$

If the Hessian is block diagonally dominant everywhere, then we can leverage the boundedness of the isolated solutions (14) to show the boundedness of the aggregate solutions $\hat{x}_{t|T}$.

Theorem 3.2. Suppose that f_t as in Assumption 3.1 and let

$$\kappa := rac{2L_{ ext{max}} + \mu_{ ext{min}}}{2}, \quad \delta := rac{2L_{ ext{max}} - \mu_{ ext{min}}}{2L_{ ext{max}} + \mu_{ ext{min}}},$$

³We use $\nabla_{i,j}(\cdot)$ for $\partial^2(\cdot)/\partial_{\boldsymbol{x}_i}\partial_{\boldsymbol{x}_j}$.

and suppose that for another constant $\theta > 0$ it holds that

$$\|\boldsymbol{E}_t(\boldsymbol{\underline{x}})\| \le \kappa \theta, \quad \forall t \ge 0.$$

If it holds that $\theta < (1-\delta)/2$, and in addition, the isolated minimizers $\{(\bar{x}_{t|t}, \bar{x}_{t|t+1})\}_{t=0}^{T}$ are bounded as in Assumption 3.2, then the minimizers $\{\hat{x}_{t|T}\}_{t=0}^{T}$ of J_T will be bounded as as

$$\|\hat{\boldsymbol{x}}_{t|T}\| \leq M_g \frac{(1-\rho^{T-t+1})}{(1-\varepsilon_*)(1-\rho)^2},$$
 (16)

where

$$M_g = 2M_x \kappa \sqrt{L_{max}^2 + \theta^2},$$

for some ε_*, ρ with $\rho = \theta/(1 - \varepsilon_*) < 1$.

The bound (16) on the size of the solutions can be used to bound the size of the gradient in (10). If we initialize the variables in frame T as the isolated minimizer from (13), $w_T = \bar{x}_{T|T}$, we have

$$\begin{aligned} \|\nabla f_T(\hat{\boldsymbol{x}}_{T-1|T-1}, \boldsymbol{w}_T)\| &= \\ \|\nabla f_T(\hat{\boldsymbol{x}}_{T-1|T-1}, \bar{\boldsymbol{x}}_{T|T}) - \nabla f_T(\bar{\boldsymbol{x}}_{T-1|T}, \bar{\boldsymbol{x}}_{T|T})\| \\ &\leq L_{\max} \|\hat{\boldsymbol{x}}_{T-1|T-1} - \bar{\boldsymbol{x}}_{T-1|T}\| \\ &\leq L_{\max} \left(\|\hat{\boldsymbol{x}}_{T-1|T-1}\| + \|\bar{\boldsymbol{x}}_{T-1|T}\| \right). \end{aligned}$$

These two terms can then be bounded by (16) and (14). Thus the conditions of Theorem 3.2 ensure the rapid convergence in (11).

As in the least-squares case, the κ in Theorem 3.2 is just a scaling constant so that the eigenvalues of the $\kappa^{-1}H_t$ are within $1 \pm \delta$. Perhaps more important is the condition that $\theta < (1 - \delta)/2$. We can interpret this condition as meaning that the coupling between the f_t is "loose"; in a second-order approximation to J_T , the quadratic interactions between the x_t and themselves is stronger than between the x_{t-1} or x_{t+1} . As in the least-squares case, if the Hessian is strictly block diagonal dominant, then again $(1 - \delta) > 2\theta$.

In the least-squares case, the fast convergence of the updates enabled efficient computations through truncation of the backward updates. As we show next, truncation is also effective in the general convex case.

C. Streaming with finite updates

Just as we did in the least squares case, we can control the error in the convex case when the updates are truncated. While our goals parallel those in Section II-D, the analysis is more delicate. The main difference in the general convex case is that when we stop updating a set of variables $\hat{x}_{t|T}$ it introduces (small) errors in the future estimates $\hat{x}_{t'|T'}$ for $t' > t, T' \ge T$; we were able to avoid this in the least-squares case since the forward "state" variables v_t carry all the information needed to compute future estimates optimally. Nonetheless, we show that the errors introduced by truncation in the convex case are manageable.

A key realization for this is that the problem (1) has a property similar to conditional independence in Markov random processes⁴. If we fix the variables x_{τ} in frame τ , then the optimization program can be decoupled into two independent programs that minimize $\sum_{t=1}^{\tau} f_t(\boldsymbol{x}_{t-1}, \boldsymbol{x}_t)$ and $\sum_{t=\tau+1}^{T} f_t(\boldsymbol{x}_{t-1}, \boldsymbol{x}_t)$ independently.

In particular, if we consider the truncation of the objective functional so that keeps its last B loss terms,

$$J_{T_B}(\boldsymbol{x}_{T-B},\ldots,\boldsymbol{x}_T) = \sum_{t=T-B+1}^T f_t(\boldsymbol{x}_{t-1},\boldsymbol{x}_t), \quad (17)$$

fixing the first frame of variables to correspond to those in the minimizer of J_T , meaning $\boldsymbol{x}_{T-B} = \hat{\boldsymbol{x}}_{T_B|T}$, will allow us to recover the optimal $\boldsymbol{x}_{T-B+1}, \ldots, \boldsymbol{x}_T$ by solving the smaller optimization problem of minimizing J_{T_B} . We state this precisely with the following proposition.

Proposition 3.1. Let $\{y_{T-B+i}^*\}_{i=0}^B$ be the solution to

minimize
$$J_{T_B}(\boldsymbol{y}_{T-B}, \dots, \boldsymbol{y}_T)$$

subject to $\boldsymbol{y}_{T-B} = \hat{\boldsymbol{x}}_{T-B|T}$.

Then the solution satisfies

$$y_{T-B+i}^* = \hat{x}_{T-B+i|T}, \quad i = 1, \dots, B$$

As before, we denote the truncated solutions as $\hat{z}_{t|t'}$ and their final values $z_t^* = \hat{z}_{t|T}$ for T > t + B.

In the spirit of Proposition 3.1, at each time step T, we fix $z_{T-B} = z_{T-B}^*$ as a boundary condition, then minimize the last B terms in the sum in (1), setting t' = T - B + 1:

$$\min_{(\boldsymbol{z}_{t'},...,\boldsymbol{z}_{T})} f_{t'}(\boldsymbol{z}_{t'-1}^{*}, \boldsymbol{z}_{t'}) + \sum_{t=t'+1}^{T} f_{t}(\boldsymbol{z}_{t-1}, \boldsymbol{z}_{t}).$$
(18)

It should be clear by Proposition 3.1 and the problem formulation in (18), that any difference between $\hat{x}_{T-B+i|T}$ and $\hat{z}_{T-B+i|T}$ depends entirely on the difference of $\hat{x}_{T-B|T}$ and z_{T-B}^* .

Lemma 3.2. Suppose the conditions of Theorem 3.2 hold. Then,

$$\|\hat{x}_{T-B+i|T} - \hat{z}_{T-B+i|T}\| \le \frac{\theta}{(1-\delta)} \|\hat{x}_{T-B|T} - z^*_{T-B}\|,$$

for $i = 1, \dots, B$.

We give the proof of the Lemma in Appendix F. Theorem 3.3 below builds on the results of the Lemma to establish error bound between $\{x_t^*\}$ and $\{z_t^*\}$ as a function of B.

Theorem 3.3. Let $\{x_t^*\}$ denote the sequences of untruncated asymptotic solutions, and $\{z_t^*\}$ the final truncated solutions for a buffer size B. Under the conditions of Theorem 3.2, we have

$$\| \boldsymbol{x}_t^* - \boldsymbol{z}_t^* \| \leq C_b \left(rac{2L_{\max} - \mu_{\min}}{2L_{\max} + \mu_{\min}}
ight)^E$$

for some positive constant $C_b(\mu_{\min}, L_{\max})$.

Theorem 3.3 shows that, again, the truncation error shrinks exponentially as we increase the buffer size, where the shrinkage factor depends on the convex conditioning of the problem. In the next section, we leverage this result to derive an online truncated Newton algorithm.

⁴We also note that if x_1, \ldots, x_T were a Markov sequence of Gaussian random vectors, then the covariance matrix of the sequence would have the same tridiagonal structure as the Hessian in (15).

IV. NEWTON ALGORITHM

In this section, we present an efficient truncated Newton online algorithm (NOA). The main result enabling this derivation stems from the bound given in Theorem 3.3 in Section III, and from the Hessian's block-tridiagonal structure. It implies that we can compute each Newton step using the same forward and then backward sweep we derived for the least-squares. Moreover, Theorem 3.3 implies that the solve can be implemented with finite memory with moderate computational cost that does not change in time. Hence, our proposed algorithm sidesteps the otherwise prohibiting complexity hurdle associated with Newton method while maintaining its favorable quadratic convergence.

A. Setting up with truncated updates

Assumption 4.1. $\nabla^2 J_T$ is *M*-Lipschitz continuous.

Assumption 4.1 is standard when considering Newton's method. Combined with the assumptions stated in Section III we have sufficient conditions to guarantee the (local) quadratic convergence of Newton's algorithm (see, e.g., [53]). For smooth convex functions, the first-order optimality condition implies the solution to the nonlinear system $\nabla J_T(\hat{\boldsymbol{x}}_T) = 0$ is also the optimal solution to (1), hence solving (18) is equivalent to solving

$$F(\hat{\boldsymbol{z}}_{T-B+1},\ldots,\hat{\boldsymbol{z}}_{T}) = \boldsymbol{0}, \tag{19}$$

where

$$F(\hat{\boldsymbol{z}}_{T-B+1},\ldots,\hat{\boldsymbol{z}}_T) = \nabla J_{T_B}(\boldsymbol{z}_{T-B}^*,\boldsymbol{z}_{T-B+1},\ldots,\boldsymbol{z}_T).$$

B. The Newton Online Algorithm (NOA)

To avoid confusion with the batch estimates, we use $\{\underline{y}^{(k)}\}\$ to denote the sequence of updates obtained using the Newton solutions. The three main blocks of the algorithm:system update, initialization, and computation of the Newton step are described next.

1) Newton system: The Newton method solves the system in (19) iteratively. Starting with initial guess $\underline{y}^{(0)}$, at every iteration, we update with

$$\begin{split} \underline{\boldsymbol{s}}^{(k)} &= -\boldsymbol{F}'(\underline{\boldsymbol{y}}^{(k)})^{-1}F(\underline{\boldsymbol{y}}^{(k)}) \\ \underline{\boldsymbol{y}}^{(k+1)} &= \underline{\boldsymbol{y}}^{(k)} + \tau^{(k)}\underline{\boldsymbol{s}}^{(k)}, \end{split}$$

 $\tau^{(m)} \in (0,1]$ controls the step, , ensuring global convergence.

2) Initialization: The smoothness of the objective implies a warm-start is a reasonable choice. Hence, we initialize as

$$\underline{y}_{t}^{(0)} := \hat{z}_{t|T-1}, \qquad 0 \le t \le T-1,$$
(20)

where for the new block-variable, $y_T^{(0)}$, we recommend using one of the two options proposed in (12) or (13).

Algorithm 2 Newton online algorithm (NOA)

1: for $T = 1, 2, \ldots$ do // For each time step Get new loss term $f_T(\cdot)$ 2: Initialize $y^{(0)}$ // see (20) 3: Update Hessian factorization: 4: $F_{T-1}, H_{T-1}, H_T, E_{T-1}.$ 5: $k \leftarrow 0$ 6: while $\|\nabla f(\boldsymbol{y}^{(k)})\|^2 \ge \epsilon_0$ do: // Newton's iteration 7: Set $t_s = \begin{cases} T-1, & k=0\\ T-B+1, & \text{otherwise} \end{cases}$ 8: $oldsymbol{Q}_{t_s} \leftarrow oldsymbol{H}_{t_s}$; $oldsymbol{v}_{t_s} \leftarrow oldsymbol{Q}_{t_s}^{-1} F_{t_s}$ for $t = t_s + 1, \cdots, T$ do: // fwd 9: 10: $oldsymbol{U}_{t-1} \leftarrow oldsymbol{Q}_{t-1}^{-1} oldsymbol{E}_{t-1}^T$; $oldsymbol{Q}_t \leftarrow oldsymbol{H}_t - oldsymbol{E}_{t-1}oldsymbol{U}_{t-1}$ $oldsymbol{v}_t \leftarrow oldsymbol{Q}_t^{-1} \left(F_t - oldsymbol{E}_{t-1} oldsymbol{v}_{t-1}
ight)$ 11: 12: end for 13: $s_T \leftarrow v_T$ // bwd 14: for $t = T - 1, T - 2, \cdots, T - B + 1$ do 15: $s_t \leftarrow v_t - U_t s_{t+1}$ 16: 17: end for $\boldsymbol{y}^{(k+1)} \leftarrow \boldsymbol{y}^{(k)} + \boldsymbol{\tau}^{(k)} \underline{\boldsymbol{s}}$ // Newton step 18: Reevaluate $[F(y^{(k+1)}), F'(y^{(k+1)})]$ 19: $k \leftarrow k + 1$ 20: end while 21: $\underline{\hat{\boldsymbol{x}}}_{T} \leftarrow \boldsymbol{y}^{(k)}$ 22: // update global solution 23: end for

3) Computing the Newton step: \mathbf{F}' has the same blocktridiagonal structure as in the LS, meaning we can compute the Newton step with the same LU forward-backward solver derived in Section II. However, a big difference is, for nonlinear systems, the factorized Q_t and U_t blocks are no longer stationary; updating $\underline{y}^{(k)}$ updates \mathbf{F}' and hence updates the factorization blocks. In other words, except for the first step where the change in \mathbf{F}' is still local, we need to compute a new LU-factorization for every Newton step. ⁵

Although every step involves recomputing the factorization, the exponential convergence of the updates means that we can get away with good accuracy even for a small B, which, together with the sparsity of the Hessian, implies a very reasonable per-iteration complexity of the order $\mathcal{O}(3Bn^3)$, independent of T, and overall complexity of $\mathcal{O}(3Bn^3k_{nw})$, where k_{nw} is the total number of Newton iterations required.

V. NUMERICAL EXAMPLES

In this section we consider two working examples to showcase the proposed algorithms. In the first example, we use Algorithm 1 from the least-squares section for streaming reconstruction of a signal from its level crossing samples, and in the second example, we use NOA from Section IV to efficiently solve neural spiking data regression.

⁵For $\underline{g}^{(0)}$, the initialization means only the last LU blocks change so we can carry most blocks from the previous solve.

A. Online signal reconstruction from non-uniform samples

Inspired by the recent interest in level-crossing analog-todigital converters (ADCs), we consider the problem of constructing a signal from its level crossings. Rather than sample a continuous-time signal x(t) on a set of uniformly spaced times, level-crossing ADCs output the times that x(t) crosses one of a predetermined set of levels. The result is a stream of samples taken at non-uniform (and signal-dependent) locations. An illustration is shown in Figure 2. The particulars of the experiment are as follows. A bandlimited signal was randomly generated by super-imposing sinc functions (with the appropriate widths) spaced 1/64 apart on the interval [-5, 21]; the Sinc functions' heights were drawn from a standard normal distribution. The level crossings were computed for L = 16different levels equally spaced between [-2.5, 2.5) in the time interval [-0.25, 16.25]. This produced 4677 samples.

The signal was reconstructed using the *lapped orthogonal* transform (LOT). We applied the LOT to cosine IV basis functions resulting in a set of 16 frames of orthonormal basis bundles, each with N = 75 basis functions and transition width $\eta = 1/4$. A single sample $x(t_m)$ in batch k (so $t_m \in \mathcal{T}_k$) can then be written in terms of the expansion coefficients in frame bundles k - 1 and k as

$$x(t_m) = \sum_{n=1}^{N} \boldsymbol{x}_{k-1,n} \psi_{k-1,n}(t_m) + \sum_{n=1}^{N} \boldsymbol{x}_{k,n} \psi_{k,n}(t_m)$$
$$= \langle \boldsymbol{x}_{k-1}, \boldsymbol{b}_m \rangle + \langle \boldsymbol{x}_k, \boldsymbol{a}_m \rangle,$$

where $\boldsymbol{x}_{k-1}, \boldsymbol{x}_k \in \mathbb{R}^N$ are the coefficient vectors (across all N components) in bundles k-1 and k, and $\boldsymbol{a}_m, \boldsymbol{b}_m \in \mathbb{R}^N$ are samples of the basis functions at t_m (and are independent of the actual signal x(t)). Collecting the corresponding measurement vectors $\boldsymbol{a}_k, \boldsymbol{b}_k$ for all $M_k = |\mathcal{M}_k|$ samples in batch k together as rows gives the $M_k \times N$ matrices \boldsymbol{A}_k and \boldsymbol{B}_k from (4), and we can use Algorithm 1 for the signal reconstructed using.

The results in Figure 2 show the reconstructed signal at three consecutive time frames. Table I gives a more detailed accounting of the reconstruction error for different buffer lengths. We can see that a buffer of three frames already yields seven digits of accuracy. Hence using B = 3 in the truncated backwards update in Section II-D will match the performance of a full reconstruction in Algorithm 1 almost exactly.

B. Nonlinear regression of intensity function

In this example, we consider the problem of estimating neuron's intensity function, which amounts to a nonlinear convex program: recover a signal from non-uniform samples of a nonhomogeneous Poisson process (NHPP). Estimating the rate function is a fundamental problem in neuroscience [54], as the spikes' temporal pattern encodes information that characterizes the neuron's internal properties. A standard model for neural spiking under a rate model [55]–[57] assumes that, given the rate function, the spiking observations follow a Poisson likelihood [58].

The formulation of the intensity function as optimization program is as follows. Given time series of spikes

TABLE I

The entries in the chart below tabulate how close our estimate of $\hat{x}_{j|k}$ is to the final least-squares estimate x_j^* in a typical reconstruction problem. The numbers below are $\log_{10}(||\hat{x}_{j|k} - x_j^*||/||x_j^*||)$. The convergence is extremely rapid; after just three frames, we have achieved seven digits of accuracy. This means that terminating the loop in Algorithm 1 at k = 3 costs us almost nothing in terms of reconstruction performance.

	j = 4	j = 5	j = 6	j = 7	j = 8	j = 9	j = 10
k = 4	-0.31	_	_	_	_	_	_
k = 5	-3.39	-0.32	_	_	_		_
k = 6	-5.12	-3.24	-0.32	_	—	_	_
k = 7	-7.28	-5.08	-3.46	-0.27	_		_
k = 8	-9.27	-7.08	-5.60	-3.44	-0.34		_
k = 9	-10.84	-8.65	-7.17	-5.19	-2.48	-0.22	_
k = 10	-13.27	-11.08	-9.60	-7.62	-4.90	-3.44	-0.36

 $\mathcal{H}_T = \{\tau_1, \ldots, \tau_m\}$ in [0, T], generated by $\mathcal{H}_T | \lambda(t) \sim \text{Poisson}(\lambda(t))$, we want to estimate the underlying rate function $\lambda(t)$ using the maximum likelihood estimator [59]–[61]. The associated optimization program is

$$\hat{\lambda}(t) = \arg\min_{\lambda(t)} \int_0^T \lambda(t) dt - \sum_{i=1}^m \log(\lambda(\tau_i)).$$
(21)

To make (21) well-posed, we need to introduce a model for $\lambda(t)$. The straightforward one we use here is to write λ as a superposition of basis functions, $\lambda(t) = \sum_i x_i \psi_i(t)$. Similar models which also fit into our streaming framework can be found in the literature. For example, [62] uses Gaussian kernels while dynamically adapting the kernel bandwidth, [63] uses splines for which the number and the location of knots are free parameters. Assuming a Gaussian prior on $\lambda(t)$, [64] divides the problem into small bins with each bin being a local Poisson and use Gaussian kernels. Also related is the Reproducing Kernel Hilbert Space (RKHS) formulation in [65], and finally [66] shows that (21) can be solved using a second-order variants of stochastic mirror descent based on ideas from [65].

In the example here we will consider parameterization of the intensity function using splines. Splines, in particular (cardinal) B-splines, have been successfully used to capture the relationship between the neural spiking and the underlying intensity function [67], [68]. B-splines have properties (see, e.g. [69], [70]) that make them favorable for this particular application. They are non-negative everywhere, and so restricting x to \mathbb{R}_+ guarantees $\hat{\lambda}(t) \geq 0$. They have compact support (minimal support for a given smoothness degree), which nicely breaks the basis functions to overlapping frames. In addition, they are convenient to work with from the point of view of numerical analysis. The results below were obtained with second-order B-splines, but higher models can be obtained in the same way.

We divide the time axis into short intervals (frames) and associate with each frame N B-splines. The frames' length is set such that for each t, $\lambda(t)$ is expressed by basis functions from at most two frames (see [71] for additional details).

To cast (21) into the form of (1), we define the local loss functions f_t as

$$f_t \left(\boldsymbol{x}_{t-1}, \boldsymbol{x}_t
ight) = \langle \boldsymbol{x}_t, \boldsymbol{a}_t
angle + \langle \boldsymbol{x}_{t-1}, \boldsymbol{b}_t
angle$$

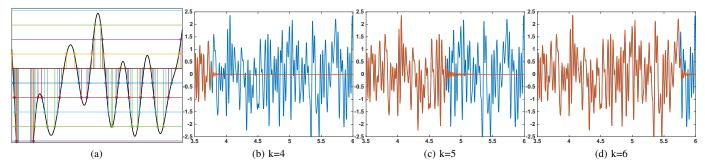


Fig. 2. (a) Level crossing samples; (b)-(d) The original signal (blue) and the reconstructed signal (orange) at time steps k = 4, 5, 6.

$$-\sum_m \log \left(\langle oldsymbol{x}_t, oldsymbol{c}_{t,m}
angle + \langle oldsymbol{x}_{t-1}, oldsymbol{d}_{t,m}
angle
ight),$$

where $\boldsymbol{x}_{k-1}, \boldsymbol{x}_k \in \mathbb{R}^N$ are the coefficient vectors in the (k-1)and k frames, and $\boldsymbol{a}_k, \boldsymbol{b}_k \in \mathbb{R}^N$ are the basis functions from the same frames integrated over the kth frame:

$$\boldsymbol{a}_{k} = \int_{T_{k-1}}^{T_{k}} \begin{bmatrix} \psi_{k,1}(t) \\ \psi_{k,2}(t) \\ \vdots \\ \psi_{k,N}(t) \end{bmatrix} dt, \quad \boldsymbol{b}_{k} = \int_{T_{k-1}}^{T_{k}} \begin{bmatrix} \psi_{k-1,1}(t) \\ \psi_{k-1,2}(t) \\ \vdots \\ \psi_{k-1,N}(t) \end{bmatrix} dt,$$

and $c_{k,m}, d_{k,m} \in \mathbb{R}^N$ are samples of the basis functions at events observed during the *k*th frame:

$$\boldsymbol{c}_{k,m} = \begin{bmatrix} \psi_{k,1}(\tau_m) \\ \psi_{k,2}(\tau_m) \\ \vdots \\ \psi_{k,N}(\tau_m) \end{bmatrix}, \quad \boldsymbol{d}_{k,m} = \begin{bmatrix} \psi_{k-1,1}(\tau_m) \\ \psi_{k-1,2}(\tau_m) \\ \vdots \\ \psi_{k-1,N}(\tau_m) \end{bmatrix},$$

with $M_k = \{m : \tau_m \in [T_{k-1}, T_k)\}.$

The MLE optimization program can then be rewritten as

$$\underset{(\boldsymbol{x}_{0},\dots,\boldsymbol{x}_{T})}{\arg\min} \sum_{t=1}^{T} f(\boldsymbol{x}_{t-1},\boldsymbol{x}_{t}), \quad \text{s.t. } \boldsymbol{\underline{x}}_{T} \ge \boldsymbol{0}$$
(22)

The condition $\underline{x}_T \ge \mathbf{0}$ is set to ensure $\hat{\lambda}(t) \ge 0 \forall t$. We solve (22) with the NOA algorithm described in Section IV with the following modification. We use log-barrier modification as in [72, §11], since NOA was originally derived for unconstrained optimization problems.

The simulation data was created by generating random smooth intensity function $\lambda^*(t)$, which was then used to simulate events ("spikes") following non0-homogeneous Poisson distribution using the standard thinning method [73]. Focusing on the effect of online estimation, we set the "ground truth" reference as the batch solution, to which we then compare the online estimates.

The rapid convergence of the updates is depicted in Figure 3, and in Figure 4 we show the effect of truncating the updates on the solution accuracy.

VI. SUMMARY AND FUTURE WORK

This paper focused on optimization problems expressed as a sum of compact convex loss functions that locally share variables. We have shown that the updates converge rapidly

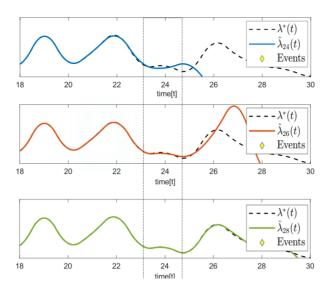


Fig. 3. Illustration of the convergence of the corrections as they backpropagate. The figures show, from top to bottom, $\lambda(t)$ at T = 24, 26, 28. Following the dashed rectangles, moving down the plots shows the convergence to $\lambda^*(t)$ (the dashed line).

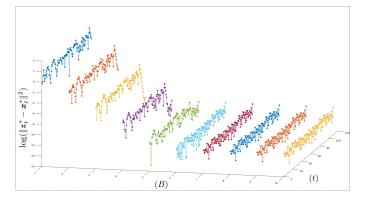


Fig. 4. 3D illustration of the truncation error for various buffer sizes. The (log) magnitude of the asymptotic error is plotted for different buffer sizes against time; for a fixed B, the error displays uniformly distributed in time without aggregation. It decreases exponentially as B increases, as predicted by the theoretical analysis.

under mild conditions that correspond to the variables' loosecoupling. The main impact of the convergence result for the updates is that it allows us to approximate the solution via early truncating the updates with a negligible sacrifice of accuracy. Driving these results, the primary underlying mechanism that resurfaced throughout was the block-tridiagonal structure of the Hessian. Rising through the structure of the derivatives of the loss functions, the block-tridiagonal structure led to efficient numerical algorithms and played a prominent role in the analysis and proofs to many results in this paper. Future work includes extending these results to problems associated with more general variable dependency graphs and optimization programs with local constraints.

Appendix

A. Proof of Lemma 2.2

Our proof uses the simple fact that a recursive set of inequalities of the form,

$$z_0 \le b, \quad z_t \le b + a z_{t-1}, \quad a, b \ge 0,$$
 (23)

will also obey, if a < 1,

$$z_t \le b\left(\frac{1-a^{t+1}}{1-a}\right) \le \frac{b}{1-a}.$$

In the forward sweep in (8), we have

$$\|\boldsymbol{v}_0\| = \|\boldsymbol{Q}_0^{-1}\boldsymbol{g}_0\| \le M/(1-\varepsilon_*),$$

and then for $t = 1, \ldots, T - 1$,

$$\begin{aligned} \|\boldsymbol{v}_t\| &= \|\boldsymbol{Q}_t^{-1}(\boldsymbol{g}_t - \boldsymbol{E}_{t-1}\boldsymbol{v}_{t-1})\| \le M/(1 - \varepsilon_*) + \rho \|\boldsymbol{v}_{t-1}\| \\ & \downarrow \\ \|\boldsymbol{v}_t\| \le \frac{M}{(1 - \varepsilon_*)(1 - \rho)} =: M_v. \end{aligned}$$

For the backward sweep in (9), we have

$$\|\boldsymbol{x}_T\| = \|\boldsymbol{v}_T\| \le M_v$$

and then for $t = T - 1, \ldots, 0$,

$$\begin{aligned} \|\boldsymbol{x}_{t}\| &= \|\boldsymbol{v}_{t} - \boldsymbol{Q}_{t}^{-1} \boldsymbol{E}_{t}^{\mathrm{T}} \boldsymbol{x}_{t+1}\| \leq M_{v} + \rho \|\boldsymbol{x}_{t+1}\| \\ & \Downarrow \\ \|\boldsymbol{x}_{t}\| \leq M_{v} \left(\frac{1 - \rho^{T - t + 1}}{1 - \rho}\right) \\ &= \frac{M(1 - \rho^{T - t + 1})}{(1 - \varepsilon_{*})(1 - \rho)^{2}} \leq \frac{M}{(1 - \varepsilon_{*})(1 - \rho)^{2}}. \end{aligned}$$

B. Proof of Theorem 2.1

We start with a simple relation that connects the correction in frame bundle t to the correction in bundle t - 1 as we move from measurement batch $T \rightarrow T + 1$. From the update equations, we see that for $t \leq T$,

$$\hat{x}_{t-1|T+1} - \hat{x}_{t-1|T} = -U_{t-1} \left(\hat{x}_{t|T+1} - \hat{x}_{t|T}
ight),$$

 $\|\hat{x}_{t-1|T+1} - \hat{x}_{t-1|T}\| \le \|U_{t-1}\| \cdot \|\hat{x}_{t|T+1} - \hat{x}_{t|T}\| \le rac{ heta}{1 - \epsilon_*} \cdot \|\hat{x}_{t|T+1} - \hat{x}_{t|T}\|,$

where we used the fact that $\|\boldsymbol{U}_{t-1}\| = \|\boldsymbol{Q}_{t-1}^{-1}\boldsymbol{E}_{t-1}^{T}\| \le (1 - \epsilon_*)^{-1}\theta$. Applying this bound iteratively and using t = T, we can bound the correction error ℓ frames back as

$$\|\hat{x}_{T-\ell|T+1} - \hat{x}_{T-\ell|T}\| \leq \left(\frac{\theta}{1-\epsilon_*}\right)^{\ell} \|\hat{x}_{T|T+1} - \hat{x}_{T|T}\|.$$
(24)

This says that the size of the update decreases *geometrically* as it back propagates through previously estimated frames. We can get a uniform bound on the size of the initial update $\|\hat{x}_{T|T+1} - \hat{x}_{T|T}\|$ by using Lemma 2.2 with

$$M = \max_{t} \left\| \begin{bmatrix} \boldsymbol{A}_{t}^{\mathrm{T}} & \boldsymbol{B}_{t+1}^{\mathrm{T}} \end{bmatrix} \begin{bmatrix} \boldsymbol{y}_{t} \\ \boldsymbol{y}_{t+1} \end{bmatrix} \right\| \leq \sqrt{1+\delta} M_{y},$$

to get

$$\begin{aligned} \|\hat{\boldsymbol{x}}_{T|T+1} - \hat{\boldsymbol{x}}_{T|T}\| &\leq \|\hat{\boldsymbol{x}}_{T|T+1}\| + \|\hat{\boldsymbol{x}}_{T|T}\| \\ &\leq \frac{M(2+\rho)}{(1-\varepsilon_*)(1-\rho)} =: M_{\hat{x}}. \end{aligned}$$

Thus we have

$$|\hat{\boldsymbol{x}}_{t|T+1} - \hat{\boldsymbol{x}}_{t|T}|| \le M_{\hat{x}} \left(\frac{\theta}{1-\epsilon_*}\right)^{T-t}, \quad t \le T,$$

and the $\{\hat{x}_{t|T}\}$ converge to some limit $\{x_t^*\}$.

We can write the difference of the estimate $\hat{x}_{t|T}$ from its limit point as the telescoping sum

$$\hat{x}_{t|T} - x_t^* = \sum_{\ell=0}^\infty \hat{x}_{t|T+\ell} - \hat{x}_{t|T+\ell+1},$$

and then using the triangle inequality,

$$\|\hat{\boldsymbol{x}}_{t|T} - \boldsymbol{x}_{t}^{*}\| \leq \sum_{\ell=0}^{\infty} \|\hat{\boldsymbol{x}}_{t|T+\ell} - \hat{\boldsymbol{x}}_{t|T+\ell+1}\|$$
$$\leq \sum_{\ell=0}^{\infty} \left(\frac{\theta}{1-\epsilon_{*}}\right)^{T+\ell-t} M_{\hat{\alpha}}$$
$$= M_{\hat{x}} \left(\frac{1-\epsilon_{*}}{1-\epsilon_{*}-\theta}\right) \left(\frac{\theta}{1-\epsilon_{*}}\right)^{T-t}.$$
 (25)

C. Proof of Lemma 3.1

We establish upper and lower bounds on the eigenvalues of the Hessian of J_T . Let $H = \nabla^2 J_T$ and $G_t = \nabla^2 f_t(x_{t-1} x_t)$, and consider the factorization $H = H^o + H^e$ with $H^o = G_1 + G_3 + \ldots$ and $H^e = G_2 + G_4 + \ldots$. The fact that f_t depends only on variables x_{t-1} and x_t implies that H^o and H^e both are block diagonal matrices, and so both $||H^o||$ and $||H^e||$ have the easy upper bound L_{max} . It follows that $||H|| \leq 2L_{\text{max}}$.

For the lower bound, let \underline{y} be an arbitrary block vector. Then

$$egin{aligned} & \underline{m{y}}^T m{H} \underline{m{y}} = \underline{m{y}}^T \left(\sum_i m{G}_i
ight) \underline{m{y}} = \sum_i m{y}^T m{G}_i \underline{m{y}} \ = \sum_i egin{aligned} & \underline{m{y}}^T m{G}_i \left[m{y}_{i-1} \ m{y}_i
ight] \ & \geq \mu_{\min} \sum_i \| \begin{bmatrix} m{y}_{i-1} \ m{y}_i \end{bmatrix} \|^2 \ & \geq \mu_{\min} \sum_i \| m{y}_i \|^2 = \mu_{\min} \| m{y} \|^2. \end{aligned}$$

Thus the smallest eigenvalue of H is at least μ_{\min} .

⁶We assume that G_t are zero padded to be the same size as G.

D. Proof of Theorem 3.1

Recall that $\hat{x}_{t|T-1}$ is frame t of the minimizer to J_{T-1} , and $\hat{x}_{t|T}$ is frame t of the minimizer to J_T . We will start by upper bounding how much the solution in frame t moves as we transition from the solution of J_{T-1} to the solution of J_T . We bound this quantity, $\|\hat{x}_{t|T} - \hat{x}_{t|T-1}\|$ by tracing the steps in the gradient descent algorithm for minimizing J_T when initialized at the minimizer of J_{T-1} and an appropriate choice for the new variables introduced in frame T. Next, we give a simple argument that the $\{\hat{x}_{t|T}\}_{t\leq T}$ form a Cauchy (and hence convergent) sequence.

To avoid confusion in the notation, we will use $\underline{y}^{(k)} = \{y_t^{(k)}\}_{t=0}^T$ to denote the gradient descent iterates. We initialize $\underline{y}^{(0)}$ with the $\{\hat{x}_{t|T-1}\}_t$ and a w_T that obeys (10)

$$\boldsymbol{y}_{t}^{(0)} := \begin{cases} \hat{\boldsymbol{x}}_{t|T-1}, & t = 0, \dots, T-1 \\ \boldsymbol{w}_{T}, & t = T, \end{cases}$$
(26)

and iterate using

$$\underline{\boldsymbol{y}}^{(k+1)} \leftarrow \underline{\boldsymbol{y}}^{(k)} + \underline{\boldsymbol{d}}^{(k)}, \quad \underline{\boldsymbol{d}}^{(k)} \triangleq -h\nabla J_T(\underline{\boldsymbol{y}}^{(k)}).$$

We know that for an appropriate choice of stepsize h (this will be discussed shortly), the iterations converge to $\underline{y}^* = \hat{\underline{x}}_T$. We also know that since J_T is strongly convex and has a Lipschitz gradient (recall Lemma 3.1), this convergence is linear (see, for example, [74, Thm 2.1.15]):

$$\|\underline{\boldsymbol{y}}^{(k)} - \underline{\boldsymbol{y}}^*\| \le r_0 a^k, \quad \text{where} \quad a = \left(\frac{2L_{\max} - \mu_{\min}}{2L_{\max} + \mu_{\min}}\right), \quad (27)$$

and $r_0 = \| \underline{y}^* - \underline{y}^{(0)} \|.$

The key fact is that the $\underline{d}^{(k)}$, which are proportional to the gradient, are highly structured. Using the notation ∇_t to mean "gradient with respect to the variables in frame t", we can write ∇J_T in block form as

$$\nabla J_T(\underline{\boldsymbol{y}}^{(k)}) = \begin{bmatrix} \nabla_0 f_1(\underline{\boldsymbol{y}}_0^{(k)}, \underline{\boldsymbol{y}}_1^{(k)}) \\ \nabla_1 \left(f_1(\underline{\boldsymbol{y}}_0^{(k)}, \underline{\boldsymbol{y}}_1^{(k)}) + f_2(\underline{\boldsymbol{y}}_1^{(k)}, \underline{\boldsymbol{y}}_2^{(k)}) \right) \\ \vdots \\ \nabla_{T-1} \left(f_{T-1}(\underline{\boldsymbol{y}}_{T-2}^{(k)}, \underline{\boldsymbol{y}}_{T-1}^{(k)}) + f_T(\underline{\boldsymbol{y}}_{T-1}^{(k)}, \underline{\boldsymbol{y}}_T^{(k)}) \right) \\ \nabla_T f_T(\underline{\boldsymbol{y}}_{T-1}^{(k)}, \underline{\boldsymbol{y}}_T^{(k)}) \end{bmatrix}.$$

Because of the initialization (26), the first step $\underline{d}^{(0)}$ is zero in every single block location except the last two

$$\underline{\boldsymbol{d}}^{(0)} = \begin{bmatrix} 0 & \dots & 0 & * & * \end{bmatrix}^T.$$

As such, only the variables in these last two blocks change; we will have $\boldsymbol{y}_t^{(1)} = \boldsymbol{y}_t^{(0)}$ for $t = 0, \ldots, T-2$. Now we can see that $\nabla J_T(\underline{\boldsymbol{y}}^{(1)})$ (and hence $\underline{\boldsymbol{d}}^{(1)}$) is nonzero only in the last three blocks. Propagating this effect backward, we can say that for any $1 \le \tau \le T$

$$d_{T-\tau}^{(k)} = \mathbf{0}, \text{ for } k = 0, \dots, \tau - 1.$$

Thus we have

$$egin{aligned} \|\hat{oldsymbol{x}}_{T- au|T} - \hat{oldsymbol{x}}_{T- au|T-1}\| &= \|\sum_{k= au}^{\infty}oldsymbol{d}_{T- au}^{(k)}\| = \|oldsymbol{y}_{T- au}^{(au)} - oldsymbol{y}_{T- au}^{(au)} - oldsymbol{y}_{T- au}^{(au)} - oldsymbol{y}_{T- au}^{(au)} + oldsymbol{s}_{T- au}^{(au)}\| &\leq \|oldsymbol{y}_{T- au}^{(au)} - oldsymbol{y}_{T- au}^{*}\| \leq r_{0}a^{ au}. \end{aligned}$$

To bound r_0 we use the $\tilde{\mu}$ strong convexity of J_T from Lemma 3.1 and the assumption (10),

$$r_{0} = \|\underline{\boldsymbol{y}}^{*} - \underline{\boldsymbol{y}}^{(0)}\| \leq \frac{1}{\tilde{\mu}} \|\nabla J_{T}(\underline{\boldsymbol{y}}^{(0)})\|$$
$$= \frac{1}{\tilde{\mu}} \|\nabla f_{T}(\hat{\boldsymbol{x}}_{T-1|T-1}, \boldsymbol{w}_{T})\| \leq \tilde{\mu}^{-1} M_{g},$$

and so

$$\|\hat{\boldsymbol{x}}_{t|T} - \hat{\boldsymbol{x}}_{t|T-1}\| \le C_0 a^{T-t}, \quad t < T, \quad C_0 := \tilde{\mu}^{-1} M_g$$
 (28)

An immediate consequence of (28) is that $\{\hat{x}_{t|T}\}_T$ is a Cauchy sequence. For all $t \ge 0$ and n > l > 0 we have that

$$\begin{aligned} |\hat{\boldsymbol{x}}_{t|t+n+l} - \hat{\boldsymbol{x}}_{t|t+n}|| &= \|\sum_{k=1}^{l} \hat{\boldsymbol{x}}_{t|t+n+k} - \hat{\boldsymbol{x}}_{t|t+n+k-1}| \\ &\leq \sum_{k=1}^{l} \|\hat{\boldsymbol{x}}_{t|t+n+k} - \hat{\boldsymbol{x}}_{t|t+n+k-1}\| \leq C_0 \sum_{k=1}^{l} a^{n+k} \\ &= C_0 \left(\frac{1-a^l}{1-a}\right) a^{n+1}, \end{aligned}$$

and so

W

$$\lim_{k,l\to\infty} \|\hat{\boldsymbol{x}}_{t|t+n+l} - \hat{\boldsymbol{x}}_{t|t+n}\| = 0,$$

and $\{\hat{x}_{t|T}\}_{T}$ has a limit point that is well defined [75],

$$oldsymbol{x}_t^* = \lim_{T o \infty} \hat{oldsymbol{x}}_{t|T}.$$

By taking n = T - t, and taking the limit as $l \to \infty$ we have

$$\|\hat{\boldsymbol{x}}_{t|T} - \boldsymbol{x}_{t}^{*}\| \leq C_{0} \left(\frac{a}{1-a}\right) a^{T-t}.$$
 (29)

Plugging in our expression for a yields

$$\left\|\boldsymbol{x}_{t}^{*} - \hat{\boldsymbol{x}}_{t|T}\right\| \leq C_{1} \cdot \left(\frac{2L_{\max} - \mu_{\min}}{2L_{\max} + \mu_{\min}}\right)^{T-t}, \quad (30)$$

ith $C_{1} := C_{0} \left(\frac{2L_{\max} - \mu_{\min}}{2\mu_{\min}}\right).$

E. Proof of Theorem 3.2

We being by recalling the gradient theorem, which states that for a twice differentiable function

$$\nabla f(\boldsymbol{y}) = \nabla f(\boldsymbol{x}) + \left(\int_0^1 \nabla^2 f(\boldsymbol{x} + \tau(\boldsymbol{y} - \boldsymbol{x})) d\tau\right) (\boldsymbol{y} - \boldsymbol{x}),$$
(31)

for any x, y. In particular, since $\nabla f_t(\bar{x}_{t-1|t}, \bar{x}_{t|t}) = 0$, we can write

$$\nabla f_t(\hat{\boldsymbol{x}}_{t-1|T}, \hat{\boldsymbol{x}}_{t|T}) = \begin{bmatrix} \boldsymbol{G}_{t-1,t} & \boldsymbol{E}_t^T \\ \boldsymbol{E}_t & \boldsymbol{G}_{t,t} \end{bmatrix} \begin{bmatrix} \hat{\boldsymbol{x}}_{t-1|T} - \bar{\boldsymbol{x}}_{t-1|t} \\ \hat{\boldsymbol{x}}_{t|T} - \bar{\boldsymbol{x}}_{t|t} \end{bmatrix},$$

where

$$\begin{bmatrix} \boldsymbol{G}_{t-1,t} & \boldsymbol{E}_{t}^{\mathrm{T}} \\ \boldsymbol{E}_{t} & \boldsymbol{G}_{t,t} \end{bmatrix} = \int_{0}^{1} \nabla^{2} f_{t} \left(\begin{bmatrix} \bar{\boldsymbol{x}}_{t-1|t} + \tau(\hat{\boldsymbol{x}}_{t-1|T} - \bar{\boldsymbol{x}}_{t-1|t}) \\ \bar{\boldsymbol{x}}_{t|t} + \tau(\hat{\boldsymbol{x}}_{t|T} - \bar{\boldsymbol{x}}_{t|t}) \end{bmatrix} \right) d\tau,$$
(32)

and we have used the stacked notation $f_t \begin{pmatrix} u \\ v \end{pmatrix}$ in place of $f_t(u, v)$ for convenience. With this notation, we can rewrite the optimality condition

$$\nabla J_T = \begin{bmatrix} \nabla_0 f_1(\hat{\boldsymbol{x}}_{0|t}, \hat{\boldsymbol{x}}_{1|T}) \\ \nabla_1 f_1(\hat{\boldsymbol{x}}_{0|t}, \hat{\boldsymbol{x}}_{1|T}) + \nabla_1 f_2(\hat{\boldsymbol{x}}_{1|T}, \hat{\boldsymbol{x}}_{2|T}) \\ \vdots \\ \nabla_{T-1} f_{T-1}(\hat{\boldsymbol{x}}_{T-2|T}, \hat{\boldsymbol{x}}_{T-1|T}) + \nabla_{T-1} f_T(\hat{\boldsymbol{x}}_{T-1|T}, \hat{\boldsymbol{x}}_{T|T}) \end{bmatrix} = \mathbf{0}$$

as a block-tridiagonal system with the same form as (6) where

$$\boldsymbol{H}_{t} = \begin{cases} \boldsymbol{G}_{0,1}, & t = 0; \\ \boldsymbol{G}_{t,t} + \boldsymbol{G}_{t,t+1}, & t = 1, \dots, T-1 \\ \boldsymbol{G}_{T,T}, & t = T; \end{cases}$$
(33)

and

$$\boldsymbol{g}_{t} = \begin{cases} \begin{bmatrix} \boldsymbol{G}_{0,1} & \boldsymbol{E}_{0}^{\top} \end{bmatrix} \begin{bmatrix} \bar{\boldsymbol{x}}_{0|1} \\ \bar{\boldsymbol{x}}_{1|1} \end{bmatrix}, & t = 0; \\ \begin{bmatrix} \boldsymbol{E}_{t-1} & \boldsymbol{G}_{t,t} \end{bmatrix} \begin{bmatrix} \bar{\boldsymbol{x}}_{t-1|t} \\ \bar{\boldsymbol{x}}_{t|t} \end{bmatrix} \\ + \begin{bmatrix} \boldsymbol{G}_{t,t+1} & \boldsymbol{E}_{t}^{T} \end{bmatrix} \begin{bmatrix} \bar{\boldsymbol{x}}_{t|t+1} \\ \bar{\boldsymbol{x}}_{t+1|t+1} \end{bmatrix} & t = 1, \dots T - 1 \\ \begin{bmatrix} \boldsymbol{E}_{T-1} & \boldsymbol{G}_{T,T} \end{bmatrix} \begin{bmatrix} \bar{\boldsymbol{x}}_{T-1|T} \\ \bar{\boldsymbol{x}}_{T|T} \end{bmatrix} & t = T. \end{cases}$$

Since the f_t are strongly convex, we have that $\mu_{min} \leq \|G_{i,j}\| \leq L_{\max}$ for all *i* and j = i, i + 1. Hence, the main diagonal blocks H_t satisfy $\|\kappa^{-1}H_t - \mathbf{I}\| \leq \delta$ with $\kappa = (2L_{\max} + \mu_{\min})/2$ and $\delta = (2L_{\max} - \mu_{\min})/(2L_{\max} + \mu_{\min})$. Defining θ as the smallest upper bound such that $\|E_t\| \leq \kappa \theta$, we have

$$\| \begin{bmatrix} \boldsymbol{G}_{t-1,t} & \boldsymbol{E}_{t-1} \end{bmatrix} \| \leq \kappa \sqrt{L_{\max}^2 + \theta^2}$$

and can use the same bound for $\|\begin{bmatrix} E_{t-1} & G_{t,t} \end{bmatrix}\|$, and so

$$\|\boldsymbol{g}_t\| \leq 2M_x \kappa \sqrt{L_{\max}^2 + \theta^2} =: M_g,$$

for all t. Then if $\|\boldsymbol{E}_t\| \leq \mu_{\min}/2$, by Lemma 2.1 there will be an ε_* such that $\|\boldsymbol{Q}_t^{-1}\| \leq 1/(1-\varepsilon_*)$ for all t, satisfying $\rho = \theta/(1-\varepsilon_*) < 1$, and the result follows by applying Lemma 2.2.

F. Proof of Lemma 3.2

The optimality of $\{\hat{z}_{t|T}\}$ implies $\nabla J_{T-B}(\hat{\underline{z}}_{[T-B:T|T]})$ is all zeros except for the first term. Proposition 3.1 implies the same for $\nabla J_{T-B}(\hat{\underline{x}}_{[T-B:T|T]})$. Applying (31) to J_{T-B} with $\boldsymbol{y} := \hat{\underline{x}}_{[T-B:T|T]}$ and $\boldsymbol{x} := \hat{\underline{z}}_{[T-B:T|T]}$ following the same process from the proof of Theorem 3.1, we get

with H_{T-B+i} , i = 1, ..., B as in (33), and $H'_{T-B} = G_{T-B|T-B+1}$, and $q_0 = \nabla_{T-B}J_{T-B}(\hat{z}_{[T-B:T|T]}) - \nabla_{T-B}J_{T-B}(\hat{z}_{[T-B:T|T]})$. Applying Lemma 2.3 with $\alpha = \theta$ and $\beta = (1-\delta)^{-1}$ gives the Lemma's result.

G. Proof of Theorem 3.3

The proof follows by breaking the error term into two parts: a self error term due to early termination of the updates and a bias term due to errors in preceding terms. The argument then follows by expressing the bias error as a convergent recursive sequence.

Note that $z_t^* = \hat{z}_{t|t+B-1}$ — the last round at which it was updated. Adding and subtracting $\hat{z}_{t|T+B-1}$, we have

$$\|m{x}_t^* - m{z}_t^*\| \le \underbrace{\|\hat{m{x}}_{t|t+B-1} - \hat{m{z}}_{t|t+B-1}\|}_{e_b} + \underbrace{\|m{x}_t^* - \hat{m{x}}_{t|t+B-1}\|}_{e_f}$$

For e_f , we have the easy bound (cf. Theorem (3.1))

$$e_f = \| \boldsymbol{x}_t^* - \hat{\boldsymbol{x}}_{t|t+B-1} \| \le C_1 \left(\frac{2L_{\max} - \mu_{\min}}{2L_{\max} + \mu_{\min}} \right)^{B-1}$$

Invoking Lemma 3.2 with T = t + B - 1, we have that

$$\begin{aligned} \|\hat{x}_{t|t+B-1} - \hat{z}_{t|t+B-1}\| &\stackrel{(1)}{\leq} \frac{\theta}{(1-\delta)} \|\hat{x}_{t-1|t+B-1} - z_{t-1}^*\| \\ &\stackrel{(2)}{=} \frac{\theta}{(1-\delta)} \|\hat{x}_{t-1|t+B-1} - \hat{z}_{t-1|t+B-2}\| \\ &\stackrel{(3)}{\leq} \frac{\theta}{(1-\delta)} \|\hat{x}_{t-1|t+B-1} - \hat{x}_{t-1|t+B-2}\| \\ &\quad + \frac{\theta}{(1-\delta)} \|\hat{x}_{t-1|t+B-2} - \hat{z}_{t-1|t+B-2}\|, \end{aligned}$$

where $\stackrel{(1)}{\leq}$ a is direct result of Lemma 3.2, $\stackrel{(2)}{=}$ holds because z_{t-1}^* is the same as the solution $\hat{z}_{t-1|t+B-2}$, and in $\stackrel{(3)}{\leq}$, we add and subtract $\hat{x}_{t-1|t+B-2}$, and then apply the triangle inequity. From (28), we know that

$$\|\hat{\boldsymbol{x}}_{t-1|t+B-1} - \hat{\boldsymbol{x}}_{t-1|t+B-2}\| \le C_0 a^B$$

Defining $r(t) \triangleq \|\hat{x}_{t|t+B-1} - z_t^*\|$, we obtain the recursive relation

$$r(t) \le C_0 a^B + \frac{\theta}{(1-\delta)} r(t-1) = C_0 a^B + \frac{\theta}{(1-\delta)} r(t-1).$$

The geometric series, using (23), converges to

$$e_b \le C_0 a^B \frac{1}{(1 - \theta(1 - \delta)^{-1})}.$$

Lastly, combining e_f and e_b yields

$$\|\boldsymbol{x}_t^* - \boldsymbol{z}_t^*\| \le C_b \left(\frac{2L_{\max} - \mu_{\min}}{2L_{\max} + \mu_{\min}}\right)^B$$

with,

$$C_b := C_0 \left(\frac{1}{1-a} + \frac{1}{(1-\theta(1-\delta)^{-1})} \right).$$

REFERENCES

- J. Jiang and Y. Zhang, "A revisit to block and recursive least squares for parameter estimation," *Computers & Electrical Engineering*, vol. 30, no. 5, pp. 403–416, 2004.
- [2] A. Vahidi, A. Stefanopoulou, and H. Peng, "Recursive least squares with forgetting for online estimation of vehicle mass and road grade: theory and experiments," *Vehicle System Dynamics*, vol. 43, no. 1, pp. 31–55, 2005.
- [3] W. Li and J. C. Preisig, "Estimation of rapidly time-varying sparse channels," *IEEE J. Ocean. Eng.*, vol. 32, no. 4, pp. 927–939, 2007.
- [4] M. S. Lewicki and T. J. Sejnowski, "Coding time-varying signals using sparse, shift-invariant representations," *Advances in neural information* processing systems, pp. 730–736, 1999.
- [5] M. S. Asif and J. Romberg, "Dynamic updating for sparse time varying signals," in ACISS. IEEE, 2009, pp. 3–8.
- [6] M. H. Gruber, "Statistical digital signal processing and modeling," 1997.
- [7] D. Angelosante, J. A. Bazerque, and G. B. Giannakis, "Online adaptive estimation of sparse signals: where rls meets the *l*₁-norm," *IEEE Trans. Signal Process.*, vol. 58, no. 7, pp. 3436–3447, 2010.
- [8] L. Xu and M. A. Davenport, "Simultaneous recovery of a series of low-rank matrices by locally weighted matrix smoothing," in *CAMSAP*. IEEE, 2017, pp. 1–5.
- [9] L. Xu and M. Davenport, "Dynamic matrix recovery from incomplete observations under an exact low-rank constraint," in *Advances in Neural Information Processing Systems*, vol. 29. Curran Associates, Inc., 2016.
- [10] S. Godsill, P. Rayner, and O. Cappé, "Digital audio restoration," in *Applications of Digital Signal Processing to Audio and Acoustics*. Springer, 2002, pp. 133–194.
- [11] W. Fong, S. J. Godsill, A. Doucet, and M. West, "Monte carlo smoothing with application to audio signal enhancement," *IEEE Trans. Signal Process.*, vol. 50, no. 2, pp. 438–449, 2002.
- [12] S. Särkkä, A. Solin, A. Nummenmaa, A. Vehtari, T. Auranen, S. Vanni, and F.-H. Lin, "Dynamic retrospective filtering of physiological noise in bold fmri: Drifter," *NeuroImage*, vol. 60, no. 2, pp. 1517–1527, 2012.
- [13] F.-H. Lin, L. L. Wald, S. P. Ahlfors, M. S. Hämäläinen, K. K. Kwong, and J. W. Belliveau, "Dynamic magnetic resonance inverse imaging of human brain function," *Magnetic Resonance in Medicine*, vol. 56, no. 4, pp. 787–802, 2006.
- [14] A. Tarantola, Inverse Problem Theory and Methods for Model Parameter Estimation. SIAM, 2005.
- [15] J. Kaipio and E. Somersalo, *Statistical and Computational Inverse Problems.* Springer Science & Business Media, 2006, vol. 160.
- [16] E. C. Hall and R. M. Willett, "Online convex optimization in dynamic environments," *IEEE J. Sel. Topics Signal Process.*, vol. 9, no. 4, pp. 647–662, 2015.
- [17] N. Cesa-Bianchi, P. Gaillard, G. Lugosi, and G. Stoltz, "A new look at shifting regret," arXiv preprint arXiv:1202.3323, 2012.
- [18] J. Langford, L. Li, and T. Zhang, "Sparse online learning via truncated gradient," *Journal of Machine Learning Research*, vol. 10, no. 3, 2009.
- [19] C. Andrieu, N. De Freitas, and A. Doucet, "Rao-blackwellised particle filtering via data augmentation." in NIPS, 2001, pp. 561–567.
- [20] J. Hartikainen and S. Särkkä, "Kalman filtering and smoothing solutions to temporal gaussian process regression models," in *MLSP*. IEEE, 2010, pp. 379–384.
- [21] S. Sarkka, A. Vehtari, and J. Lampinen, "Time series prediction by kalman smoother with cross-validated noise density," in *IJCNN*, vol. 2. IEEE, 2004, pp. 1653–1657.
- [22] S. Särkkä, A. Vehtari, and J. Lampinen, "Cats benchmark time series prediction by kalman smoother with cross-validated noise density," *Neurocomputing*, vol. 70, no. 13-15, pp. 2331–2341, 2007.

- [23] R. F. Stengel, Optimal Control and Estimation. Courier Corporation, 1994.
- [24] P. S. Maybeck, Stochastic Models, Estimation, and Control. Academic press, 1982.
- [25] L. Doherty, L. El Ghaoui, et al., "Convex position estimation in wireless sensor networks," in *Proceedings IEEE INFOCOM*, vol. 3. IEEE, 2001, pp. 1655–1663.
- [26] Q. Shi, C. He, H. Chen, and L. Jiang, "Distributed wireless sensor network localization via sequential greedy optimization algorithm," *IEEE Trans. Signal Process.*, vol. 58, no. 6, pp. 3328–3340, 2010.
- [27] D. Zou and P. Tan, "Coslam: Collaborative visual slam in dynamic environments," *IEEE Trans. Pattern Anal. Mach. Intell.*, vol. 35, no. 2, pp. 354–366, 2012.
- [28] M. Kaess, H. Johannsson, R. Roberts, V. Ila, J. J. Leonard, and F. Dellaert, "isam2: Incremental smoothing and mapping using the bayes tree," *The International Journal of Robotics Research*, vol. 31, no. 2, pp. 216–235, 2012.
- [29] M. Shan, Q. Feng, and N. Atanasov, "Orcvio: Object residual constrained visual-inertial odometry," in *IROS*. IEEE, 2020, pp. 5104– 5111.
- [30] L. Carlone, G. C. Calafiore, C. Tommolillo, and F. Dellaert, "Planar pose graph optimization: Duality, optimal solutions, and verification," *IEEE Trans. Robot.*, vol. 32, no. 3, pp. 545–565, 2016.
- [31] R. E. Kalman, "A new approach to linear filtering and prediction problems," *Journal of basic Engineering*, vol. 82, no. 1, pp. 35–45, 1960.
- [32] H. E. Rauch, F. Tung, and C. T. Striebel, "Maximum likelihood estimates of linear dynamic systems," *AIAA journal*, vol. 3, no. 8, pp. 1445–1450, 1965.
- [33] A. Y. Aravkin, B. B. Bell, J. V. Burke, and G. Pillonetto, "Kalman smoothing and block tridiagonal systems: new connections and numerical stability results," *arXiv preprint arXiv:1303.5237*, 2013.
- [34] A. Simonetto, E. Dall'Anese, S. Paternain, G. Leus, and G. B. Giannakis, "Time-varying convex optimization: Time-structured algorithms and applications," *Proceedings of the IEEE*, vol. 108, no. 11, pp. 2032–2048, 2020.
- [35] A. Koppel, A. Simonetto, A. Mokhtari, G. Leus, and A. Ribeiro, "Target tracking with dynamic convex optimization," in *GlobalSIP*. IEEE, 2015, pp. 1210–1214.
- [36] M. Fazlyab, S. Paternain, V. M. Preciado, and A. Ribeiro, "Predictioncorrection interior-point method for time-varying convex optimization," *IEEE Trans. Autom. Control*, vol. 63, no. 7, pp. 1973–1986, 2017.
- [37] A. Simonetto, A. Mokhtari, A. Koppel, G. Leus, and A. Ribeiro, "A class of prediction-correction methods for time-varying convex optimization," *IEEE Trans. Signal Process.*, vol. 64, no. 17, pp. 4576–4591, 2016.
- [38] M. Zinkevich, "Online convex programming and generalized infinitesimal gradient ascent," in *ICML*, 2003, pp. 928–936.
- [39] S. Shalev-Shwartz et al., "Online learning and online convex optimization," Foundations and Trends® in Machine Learning, vol. 4, no. 2, 2012.
- [40] E. Hazan et al., "Introduction to online convex optimization," Foundations and Trends[®] in Optimization, vol. 2, no. 3-4, pp. 157–325, 2016.
- [41] E. Hazan, A. Agarwal, and S. Kale, "Logarithmic regret algorithms for online convex optimization," *Machine Learning*, vol. 69, no. 2-3, pp. 169–192, 2007.
- [42] E. C. Hall and R. M. Willett, "Online optimization in dynamic environments," arXiv preprint arXiv:1307.5944, 2013.
- [43] A. Bryson and M. Frazier, "Smoothing for linear and nonlinear dynamic systems," in *Proceedings of the optimum system synthesis conference*. DTIC Document Ohio, 1963, pp. 353–364.
- [44] P. Bougerol, "Kalman filtering with random coefficients and contractions," SIAM Journal on Control and Optimization, vol. 31, no. 4, pp. 942–959, 1993.
- [45] J. B. Moore and B. Anderson, *Optimal Filtering*. Prentice-Hall New York, 1979.
- [46] A. Y. Aravkin, J. V. Burke, B. M. Bell, and G. Pillonetto, "Algorithms for block tridiagonal systems: Stability results for generalized kalman smoothing," *IFAC-PapersOnLine*, vol. 54, no. 7, pp. 821–826, 2021.
- [47] L. Cao and H. M. Schwartz, "Exponential convergence of the kalman filter based parameter estimation algorithm," *International Journal of Adaptive Control and Signal Processing*, vol. 17, no. 10, pp. 763–783, 2003.
- [48] H. Cox, "On the estimation of state variables and parameters for noisy dynamic systems," *IEEE Transactions on automatic control*, vol. 9, no. 1, pp. 5–12, 1964.
- [49] A. P. Sage and J. L. Melsa, *Estimation Theory with Applications to Communications and Control*. McGraw-Hill, 1971.

- [50] G. H. Golub and C. F. Van Loan, *Matrix Computations*. JHU press, 2012, vol. 3.
- [51] D. G. Feingold, R. S. Varga, et al., "Block diagonally dominant matrices and generalizations of the gerschgorin circle theorem." *Pacific Journal* of Mathematics, vol. 12, no. 4, pp. 1241–1250, 1962.
- [52] J. Moore, "Fixed-lag smoothing results for linear dynamical systems," *Australian Telecommunications Research*, vol. 7, no. 2, pp. 16–21, 1973.
- [53] J. M. Ortega and W. C. Rheinboldt, Iterative Solution of Nonlinear Equations in Several Variables. SIAM, 2000.
- [54] M. S. Lewicki and A. N. Burkitt, "A review of methods for spike sorting: The detection and classification of neural action potentials," *Network: Computation in Neural Systems*, vol. 9, no. 4, 1998.
- [55] N. C. Rabinowitz, R. L. Goris, M. Cohen, and E. P. Simoncelli, "Attention stabilizes the shared gain of v4 populations," *Elife*, vol. 4, p. e08998, 2015.
- [56] Y. Zhao and I. M. Park, "Variational latent gaussian process for recovering single-trial dynamics from population spike trains," *Neural computation*, vol. 29, no. 5, pp. 1293–1316, 2017.
- [57] W. Truccolo, U. T. Eden, M. R. Fellows, J. P. Donoghue, and E. N. Brown, "A point process framework for relating neural spiking activity to spiking history, neural ensemble, and extrinsic covariate effects," *Journal of neurophysiology*, vol. 93, no. 2, pp. 1074–1089, 2005.
- [58] E. N. Brown, R. Barbieri, V. Ventura, R. E. Kass, and L. M. Frank, "The time-rescaling theorem and its application to neural spike train data analysis," *Neural computation*, vol. 14, no. 2, pp. 325–346, 2002.
- [59] S. Deneve, "Bayesian spiking neurons i: inference," *Neural computation*, vol. 20, no. 1, pp. 91–117, 2008.
- [60] E. N. Brown, R. E. Kass, and P. P. Mitra, "Multiple neural spike train data analysis: state-of-the-art and future challenges." *Nature neuroscience*, 2004.
- [61] D. R. Brillinger, "Maximum likelihood analysis of spike trains of interacting nerve cells," *Biological cybernetics*, vol. 59, no. 3, pp. 189– 200, 1988.
- [62] N. Ahmadi, T. G. Constandinou, and C.-S. Bouganis, "Estimation of neuronal firing rate using bayesian adaptive kernel smoother (baks)," *PLOS ONE*, vol. 13, no. 11, p. e0206794, 2018.
- [63] I. DiMatteo, C. R. Genovese, and R. E. Kass, "Bayesian curve-fitting with free-knot splines," *Biometrika*, vol. 88, no. 4, pp. 1055–1071, 2001.
- [64] A. Solin, J. Hensman, and R. E. Turner, "Infinite-horizon gaussian processes," Advances in Neural Information Processing Systems, vol. 31, 2018.
- [65] S. Flaxman, Y. W. Teh, and D. Sejdinovic, "Poisson intensity estimation with reproducing kernels," in *Artificial Intelligence and Statistics*. PMLR, 2017, pp. 270–279.
- [66] A. Chakraborty, K. Rajawat, and A. Koppel, "Sparse representations of positive functions via first and second-order pseudo-mirror descent," arXiv preprint arXiv:2011.07142, 2020.
- [67] R. E. Kass, V. Ventura, and C. Cai, "Statistical smoothing of neuronal data," *Network: Computation in Neural Systems*, vol. 14, no. 1, p. 5, 2003.
- [68] M. Sarmashghi, S. P. Jadhav, and U. Eden, "Efficient spline regression for neural spiking data," *Plos one*, vol. 16, no. 10, p. e0258321, 2021.
- [69] C. De Boor and R. E. Lynch, "On splines and their minimum properties," *Journal of Mathematics and Mechanics*, vol. 15, no. 6, pp. 953–969, 1966.
- [70] C. De Boor and C. De Boor, A Practical Guide to Splines. springerverlag New York, 1978, vol. 27.
- [71] T. Hamam and J. Romberg, "Second-order filtering algorithm for streaming optimization problems," in 2019 IEEE 8th International Workshop on Computational Advances in Multi-Sensor Adaptive Processing (CAM-SAP). IEEE, 2019, pp. 21–25.
- [72] S. Boyd and L. Vandenberghe, *Convex Optimization*. Cambridge university press, 2004.
- [73] P. W. Lewis and G. S. Shedler, "Simulation of nonhomogeneous poisson processes by thinning," *Naval research logistics quarterly*, vol. 26, no. 3, pp. 403–413, 1979.
- [74] Y. Nesterov, *Lectures on Convex Optimization*. Springer, 2018, vol. 137.
- [75] H. L. Royden and P. Fitzpatrick, *Real Analysis*. Macmillan New York, 1988, vol. 32.