# The Importance of Open Data Policy to Tackle Pandemic in Latin America

Josimar E. Chire Saire<sup>1</sup>

Institute of Mathematics and Computer Science (ICMC), University of São Paulo (USP), Sao Carlos, SP, Brazil

Resumen Open Data Policies can provide transparency, impulse innovation and citizenship participation. Access to the right data in right time can produce huge benefits to population. But, in Latin America there is not enough interest from governments to promote and use properly. By the other hand, global pandemic has caused many damages in different levels, i.e. Economy, Public Health, Education, etc. The paper opens a discussion about the importance of Open Data Policy to mitigate the impact of Covid-19 and overpass this problem.

**Keywords:** Open Data · Pandemic · Coronavirus · Covid-19 · Latin America

#### 1. Introduction

Governments constantly collect data through different institutions or agencies about Health, Economy, Social and other areas. During the last decades, the access to this data was restricted to specific entities. However, governments noticed the open access to this data can produce benefits [4]: transparency, promote innovation, participation of the citizenship.

There are initiatives to purpose a metric to analyze the previous concept explained, i.e. Open Data Index (GODI). GODI [13] was purposed by Open Knowledge Network, to evaluate openness: government budget, national statistics, national laws, elections, living conditions (air, water, weather), maps and others. It is important to notice that Public Health is not included.

Policymakers can face many challenges when they make a proposal, for many reasons: complexity of problem, information access, constraints, etc. There are many methodologies to make a proposal [2], the main concern in health policies are the outcomes or effects on the population. For example, the steps purposed by Dunn [17]: definition, prediction, prescription, description and evaluation.

Global pandemic originated by Covid-19 started at the end of year 2019, declared a pandemic and a global threat by the World Health Organization (WHO) on 11-03-2020 [14]. WHO[15] defined some measures in the absence of an approved cure, to control the spread of the virus. Many governments[16] soon adopted and implemented these measures in their own countries, they include physical distancing between persons, wearing face masks, avoiding physical interactions like handshaking, and hugging, and lockdowns, etc.

Latina America [1] had the first reported cases in Brazil and Mexico, on 26 and 27 February 2020 respectively. A continent consisting of mostly developing countries, Latin America faces a unique challenge in dealing with the pandemic. A lack of strong Public Health sector, produced limited capability of testing, slow and inefficient reaction to control the spread of the virus. The primary measure was to set a partial or fully lockdown, closing schools, universities to open online teaching. A lack of good administration of approved budget to improve infrastructure of Public Health produced a not well prepared Health Care System to deal with a increasing number of cases. Finally, it is important to highlight every country take it's own decisions and set policies to combat Covid-19 consequences.

This paper wants to open the discussion about the importance of Open Data Policies in Latin America. The strong relationship between Open Data and Public Health, by consequence, the benefits of having access to relevant to create appropriate policies to benefit the population and in this specific context, reduce the impact of Covid-19 and tackle the pandemic

## 2. Open Data Availability

This sections discusses the Open Data Availability considering the existence of national Statistics, Open Data Policy foundation and the global results of GODI.

National Statistics GODI indicator considers, statistics about demography, economy, i.e. Gross Domestic Product, unemployment and population statistics. The next features were evaluated: Open License, open and machine readable format, download at once, up to date, publicly available, free of charge. After a search to find National Statistics Institute for each country in South America, the table Tab. 2 is presented. Names are similar, but the year of foundation is different, in some countries the creation time is less than 50 years. And this data is not easy to find, Venezuela and Paraguay do not have this data in their websites.

Country	Institute/Organization	Foundation	Link
Argentina	Instituto Nacional de Estadística y Censos de la República Argentina	1968 [6]	$\rm https://www.indec.gob.ar/$
Bolivia	Instituto Nacional de Estadística	1976 [8]	https://www.ine.gob.bo/
Brazil	Instituto Brasileiro de Geografia e Estatística	1934 [5]	https://www.ibge.gov.br/
Chile	Instituto Nacional de Estadísticas	1843 [9]	https://www.ine.cl/
Colombia	Departamento Administrativo Nacional de Estadística	1953 [3]	https://www.dane.gov.co/
Ecuador	Instituto Nacional de Estadística y Censos	1976 [11]	https://www.ecuadorencifras.gob.ec
Paraguay	Instituto Nacional de Estadística	$\sim 1943 [7]$	https://www.ine.gov.py/
Peru	Instituto Nacional de Estadística e Informática	1975 [12]	https://www.inei.gob.pe/
Uruguay	Instituto Nacional de Estadística	1994 [10]	https://www.ine.gub.uy
Venezuela	Instituto Nacional de Estadística	NA	http://www.ine.gov.ve/

Then, considering the previous table is possible to affirm that some countries noticed the relevance of having a Statistics Center, the benefits and need.

Bolivia, Ecuador, Uruguay are the newest, this could imply maturing process to consolidate organization and objectives. Brazil, Chile, Colombia are the oldest, this should mean the organization could be more mature.

### 2.1. Open Data Policy

A second point to consider: the existence of open data website to share data and when this started per country. Table 2.1 presents the year of starting the Open Data Policy and the available link to access it.

Cuadro 1. Open Data Foundation

Country	Foundation	Link
Argentina	2016	http://datos.gob.ar/
Bolivia	NA	https://datos.gob.bo/
Brazil	2011	https://dados.gov.br/
Chile	2008	https://datos.gob.cl/
Colombia	2014	https://www.datos.gov.co/
Ecuador	2020	https://sni.gob.ec/datosabiertos
Paraguay	2014	https://www.datos.gov.py/
Peru	2017	https://www.datosabiertos.gob.pe/
Uruguay	2015	https://www.gub.uy/datos-abiertos
Venezuela	NA	NA

Considering the previous table, is possible to notice countries like Chile, Brazil, Colombia and Paraguay are the oldest and the newest are: Peru, Argentina, Uruguay. All this data were results of searching using: "politica datos abiertos" (open data policy) + country, and there was not data available for Venezuela.

### 2.2. GODI Results

In this subsection are presented the results of GODI index. First, the figure Fig. 1 presents the results of criterion: National Statistics, focusing in Latin America countries. It is possible to notice, the top 5 countries are: Dominican Republic, Mexico, Brazil, Venezuela, Argentina. And the last 5 countries: Bolivia, Puerto Rico, Peru, Guyana, Paraguay.

#### 4 Chire Saire, J

Rank	0	Place	Breakdown	Score	
1		Dominican Republic	<b>6</b> □ Ø O ● S	100%	
1		Mexico	<b>6</b> □ ② ⊙ ◆ \$	100%	
1		Brazil	<b>6</b> □ Ø ⊙ ◆ \$	100%	
27		Venezuela	<b>6</b> □ Ø <b>0</b> ◆ \$	85%	
38		Argentina	<b>6</b> □ 43 0 ◆ \$	80%	
38		Colombia	<b>6</b> □ Ø ⊙ ◆ \$	80%	
50		El Salvador	□ ② ② ● \$	70%	
50		Uruguay	□ ② ② ● \$	70%	
53		Panama	<u>a</u> □ ② ⊙ • S	65%	
53		Chile	<b>a</b> □ <b>a a b a b</b>	65%	
53		Costa Rica	<b>a a a a b</b>	65%	
53		Guatemala	<b>6</b> □ Ø ⊙ • \$	65%	
53		Bolivia	<b>≘</b> □ Ø ⊙ • \$	65%	
53		Puerto Rico		65%	
73		Peru	<b>a a a a b a b a</b>	50%	
77		Guyana		45%	
82		Paraguay		30%	

Figura 1. GODI: National Statistics <sup>1</sup>

It is important to highlight that six criterion were analyzed: Open licensed, in an open and machine-readable format, downloadable at once, up to date, publicly available, available free of charge.

Next figure 2 presents the available countries considered in the study. The top 5 are: Brazil, Mexico, Colombia, Argentina and Uruguay. At the bottom are: Dominican Republic, Panama, Costa Rica, Guyana, Venezuela.

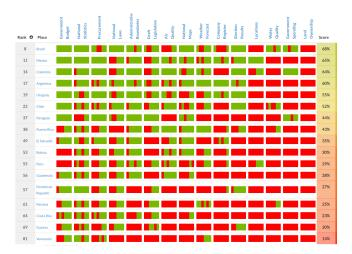


Figura 2. GODI Indicators  $^2$ 

The graphic was created using the available table, Source: https://index.okfn.org/dataset/statistics/

### 3. Covid-19 Statistics

The next figure Fig. 3 presents the statistics about Covid-19 of Latin American countries. The top 5 countries with more cases: Brazil, Argentina, Colombia, Mexico, Peru and the last 5 are: El Salvador, French Guyana, Suriname, Guyana, Nicaragua.

æ	Country, Other	Total Cases IF	New Cases 🕸	Total Deaths	New Deaths 🔯	Total Recovered 🚉	New Recovered 🕸	Active Cases	Serious, Critical	Tot Cases/ 1M pop	Deaths/ 1M pop 🔯	Total Tests	Tests/ 1M pop 🕸	Population 🕸
	World	188,404,542	+346,258	4,059,223	+3,579	172,190,361	+199,300	12,154,958	78,631	24,171	520.8			
3	Brazil	19,106,971		534,311		17,666,654		906,006	8,318	89,238	2,495	54,204,686	253,160	214,112,172
8	Argentina	4,662,937		99,255		4,300,823		262,859	5,222	102,209	2,176	17,699,179	387,955	45,621,774
9	Colombia	4,530,610		113,335		4,276,465		140,810	8,155	88,076	2,203	21,060,560	409,422	51,439,782
16	Mexico	2,593,574	+3,074	235,058	+89	2,051,357	+9,939	307,159	4,798	19,901	1,804	7,749,537	59,464	130,323,764
19	Peru	2,081,557		194,488		N/A	N/A	N/A	2,154	62,242	5,815	14,712,510	439,927	33,443,104
22	Chile	1,590,887	+1,264	34,016	+36	1,540,595	+2,780	16,276	2,332	82,494	1,764	17,725,218	919,130	19,284,776
46	Ecuador	468,414		21,830		437,167		9,417	427	26,142	1,218	1,583,164	88,357	17,917,844
48	Bolivia	455,436	+1,195	17,250	+31	381,945	+1,445	56,241	200	38,478	1,457	1,933,420	163,345	11,836,404
50	Paraguay	438,764		13,964		394,920		29,880	571	60,750	1,933	1,595,354	220,888	7,222,467
53	Panama	416,232		6,646		395,949		13,637	84	94,934	1,516	3,143,680	717,011	4,384,424
55	Costa Rica	383,500		4,812		307,274		71,414	388	74,583	936	1,592,489	309,708	5,141,900
58	Uruguay	376,876		5,833		364,431		6,612	153	108,108	1,673	2,911,447	835,156	3,486,111
62	Dominican Republic	334,544		3,893		275,595		55,056	319	30,525	355	1,770,735	161,569	10,959,628
63	Guatemala	319,157		9,721		280,923		28,513	5	17,483	533	1,670,606	91,514	18,255,200
67	Venezuela	285,910		3,302		268,872		13,736	424	10,084	116	3,359,014	118,471	28,352,978
73	Honduras	274,977	+499	7,288	+29	94,540	+149	173,149	625	27,317	724	826,298	82,087	10,066,154
77	Cuba	250,527	+5,613	1,608	+29	212,023	+3,662	36,896	213	22,132	142	5,628,936	497,278	11,319,500
105	El Salvador	81,644		2,457	+6	74,388		4,799	61	12,522	377	1,094,009	167,797	6,519,853
128	French Guiana	28,421		161		9,995		18,265	26	92,697	525	300,890	981,376	306,600
132	Suriname	23,463		587		19,450		3,426	33	39,631	992	84,276	142,351	592,031
134	Guyana	21,002		497		19,100		1,405	11	26,570	629	202,087	255,659	790,454
162	Nicaragua	8,461		192		4,225		4,044		1,262	29			6,705,460

 ${\bf Figura\,3.}\ {\bf Covid\text{-}19}\ {\bf Statistics}\ {\bf of}\ {\bf Latin}\ {\bf American}\ {\bf Countries}$ 

Next figure Fig. 4 presents the data considering total cases per country.

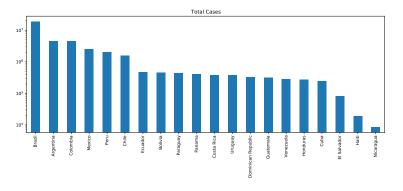


Figura 4. Total Cases

The graphic was created using the available table, Source: https://index.okfn.org/place/

Again the next countries are in the top: Brazil, Argentina, Colombia, Mexico, Peru.

#### 3.1. Discussion

The discussion starts with the next question: the existence of Open Data Policies can mitigate, help to combat Covid-19 pandemic? The discussion starts with South America focus, but this can be extended for Latin American. The start point is if there is information at the right time, then policymakers can work properly and reduce/mitigate the impact of Covid-19 in each country in Latin America. Summarizing all the tables and data presented previously, the next figure Fig. 5 presents the National Statistics foundation year, Open Data Policy foundation and ratio (total cases/population).

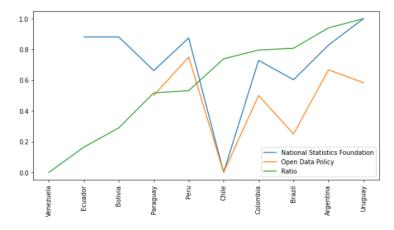


Figura 5. Comparison

In spite of an oldest foundation in Chile, the ratio is a medium level around 8.24% population got infected by Covid-19 and Brazil, got around 8.92%. And, Colombia has 8.8% ratio. Finally, considering figure 2, Brazil, Colombia and Chile are in the top 10. Then, Open Data Policies is enough to face this kind of challenges as a pandemic, this a question. In spite of, the previous results is important to mention the importance of Open Data Policy to support work of policymakers, and other question is open: what other factors are important to combat efficiently this pandemic? We have not explored the citizenship, industry participation yet. And, the existence of National Statistics and Open Data Policy guaranteed the proper collect of data about social, economical conditions of the population. Besides, in the specific situation of this pandemic the access to data can open new opportunities to create, develop tools can monitor, track population, have a global sight of the situation to have access to vaccine, i.e. Covax and get help from other countries.

#### 4. Conclusions

- Most of the countries of Latin American have National Statistics, but this
  paper does not explore the frequency of the data collection and other factors
  that can make useful this data.
- Many countries in South America have create a Open Data policy, Venezuela is an exception, because the url is not available.
- Countries with oldest foundation data of National Statistics and Open Data policy got high rates of Covid-19, i.e. Chile, Brazil.
- The public availability of data about one country can contribute to create/produce innovation and facilitate vaccine initiatives as Covax.
- Other tools can be used to get real time data about population, i.e. Infodemilogy based in Social Networks analysis.

### Referencias

- 1. Chire-Saire, J., Mahmood, K.: Hope amid of a pandemic: Is psychological distress alleviating in south america while coronavirus is still on surge? (2020)
- 2. Collins, T.: Health policy analysis: simple tool policy Public 192 - 196(2005).makers. Health **119**(3), https://doi.org/https://doi.org/10.1016/j.puhe.2004.03.006, https://www. sciencedirect.com/science/article/pii/S003335060400099X
- 3. Dane: Generalidades. Accessed on 11 July 2021 in URL:https://www.dane.gov.co/index.php/acerca-del-dane/informacion-institucional/generalidades
- 4. Foundation, O.K.: Welcome to open government data. Accessed on 11 July 2021 in URL:http://opengovernmentdata.org/
- Ibge: O ibge. Accessed on 11 July 2021 in URL:https://www.ibge.gov.br/acesso-informacao/institucional/o-ibge.html
- 6. Indec: Ley 17622. Accessed on 11 July 2021 in URL: https://www.indec.gob.ar/tp/documentos/Ley\_17622.htm
- 7. Ine: Accessed on 11 July 2021 in URL:https://www.ine.gov.py
- 8. Ine: Dl 14100 ley del sistema nacional de información estadística. Accessed on 11 July 2021 in URL:https://www.ine.gob.bo/index.php/wpfd\_file/dl-14100-ley-del-sistema-nacional-de-informacion-estadística/
- 9. Ine: Historia. Accessed on 11 July 2021 in URL:https://www.ine.cl/institucional/nuestra-institucion/historia
- 10. Ine: Marco jurídico. Accessed on 11 July 2021 in URL:https://www.ine.gub.uy/web/guest/ley16616
- 11. Inec: Historia del instituto nacional de estadística y censos (inec). Accessed on 11 July 2021 in URL:https://www.ecuadorencifras.gob.ec/historia-del-instituto-nacional-de-estadistica-y-censos-inec/
- 12. Inei: Historia. Accessed on 11 July 2021 in URL: https://www.inei.gob.pe/historia/  $\,$
- 13. International, O.K.: Global open data index. Accessed on 11 July 2021 in URL:http://2015.index.okfn.org/place/
- 14. Organisation, T.W.H.: World health organisation (who) coronavirus disease (covid-19) outbreak. Accessed on 11 July 2021 in URL: https://www.euro.who.int/en/health-topics/health-emergencies/coronavirus-covid-19/news/news/2020/3/who-announces-covid-19-outbreak-a-pandemic

### 8 Chire Saire, J

- 15. Organisation, W.H.: Covid-19 strategy update. Accessed on 11 July 2021 in URL: https://www.who.int/docs/default-source/coronaviruse/covid-strategy-update-14april2020.pdf
- 16. Saire, J.C., Panford-Quainoo, K.: Twitter interaction to analyze covid-19 impact in ghana, africa from march to july (2020)
- 17. W, D.: Public policy. an introduction p. 14 (1981)