

Non-linear corrections to the longitudinal structure function F_L from the parametrization of F_2 : Laplace transform approach

G.R.Boroun*

Department of Physics, Razi University, Kermanshah 67149, Iran
(Dated: October 12, 2021)

We derive a quadratic equation for the longitudinal structure function $F_L(s, Q^2)$ in s -space which determines non-linear corrections (NLC) to the longitudinal structure function in a limited approach. This equation is derived from the Gribov-Levin-Ryskin Mueller-Qiu (GLR-MQ) equation for singlet structure function and the Altarelli-Martinelli (AM) equation for longitudinal structure function. We re-derive and extend the results here using an inverse Laplace-transform technique, and show that the non-linear longitudinal structure function can be determined directly in terms of the parametrization of $F_2(x, Q^2)$ and the derivative of the proton structure function with respect to $\ln Q^2$ at low values of the Bjorken variable x . The nonlinear corrections improve the behavior of the longitudinal structure function at low values of Q^2 in comparison with the H1 collaboration data.

The recent articles [1,2] revive the two methods from the parameterization of $F_2(x, Q^2)$ [3] by introducing a new form of the longitudinal structure function $F_L(x, Q^2)$ at low x . In Refs.[1] and [2] authors show that the longitudinal structure function has been obtained in the Mellin and Laplace transform techniques from the parametrization of $F_2(x, Q^2)$, respectively. These results at leading-order approximation lead to the unique results in a wide range of Q^2 values. Theoretical analysis of these results at low x , in context of fulfilment of the Froissart boundary, is of a great importance in ultra-high energy processes in the future electron-proton colliders. Parametrization of the proton structure function has suggested by authors in Ref.[3], which describe fairly well the experimental data [4] at low x in a wide range of the momentum transfer Q^2 , $x \leq 0.1$ and $0.15 \text{ GeV}^2 < Q^2 < 3000 \text{ GeV}^2$. Ref.[2] shows that the description of the data can be improved by allowing for phenomenological rescaling variable corrections to the Bjorken scaling variable due to the charm quark mass (for $n_f = 4$) of the form $\chi = x(1 + \frac{4m_c^2}{Q^2})$, with $m_c = 1.29_{-0.053}^{+0.077} \text{ GeV}$ [5]. Altogether the results in Refs.[1] and [2] contain good agreement with the experimental data at large Q^2 for the longitudinal structure functions, but at low Q^2 these results can be improved when take into account the Non-linear corrections.

It is known that in the low x , low Q^2 region Non-linear corrections (or gluon recombination effects) are not negligible and reduce the growth of the gluon distribution function [6-9]. The Non-linear corrections of gluon recombination to the parton distributions have been calculated by Gribov-Levin- Ryskin (GLR) and Mueller-Qiu (MQ) in [10] based on the Abramovsky-Gribov-Kancheli (AGK) cutting rules in the double leading logarithmic ap-

proximation (DLLA). The study of the GLR-MQ equation may provide important insight into the Non-linear corrections of gluon recombination due to the high gluon density at sufficiently low x . Indeed the number of partons in a phase space cell ($\Delta \ln(1/x) \Delta \ln Q^2$) increases through gluon splitting and decreases through gluon recombination. That is, all possible $g + g \rightarrow g$ ladder recombinations are resummed to leading order of the parameter $\alpha_s \ln(1/x) \ln(Q^2/Q_0^2)$. It leads to saturation of the gluon density at low Q^2 with decreasing x . Thus the non-linear corrections emerged from the recombination of two gluon ladders modify the evolution equations of singlet quark distribution, where an extra non-linear term was added to the linear DGLAP evolution equation by the following form

$$\frac{\partial F_2(x, Q^2)}{\partial \ln Q^2} = \frac{\partial F_2(x, Q^2)}{\partial \ln Q^2} \Big|_{DGLAP} - \langle e^2 \rangle \frac{27\alpha_s^2(Q^2)}{160\mathcal{R}^2 Q^2} [xg(x, Q^2)]^2 + HT. \quad (1)$$

Here, the representation for the gluon distribution $G(x, Q^2) = xg(x, Q^2)$ is used and $\langle e^2 \rangle$ is the average of the charge e^2 for the active quark flavors, $\langle e^2 \rangle = n_f^{-1} \sum_{i=1}^{n_f} e_i^2$. The correlation length \mathcal{R} determines the size of the non-linear terms. This value depends on how the gluon ladders are coupled to the nucleon or on how the gluons are distributed within the nucleon. The \mathcal{R} is approximately equal to $\simeq 5 \text{ GeV}^{-1}$ if the gluons are populated across the proton and it is equal to $\simeq 2 \text{ GeV}^{-1}$ if the gluons have hotspot like structure. Here the higher dimensional gluon distribution(i.e., higher twist) is assumed to be zero.

Recently in Ref.[11] the nonlinear modification of the evolution of the gluon density from the parametrization of F_2 in the leading order of perturbation theory is considered. To investigate the role of the non-linear corrections on the behaviour of the longitudinal structure function in the low Q^2 region, we first correct the low x Altarelli-

*Electronic address: grboroun@gmail.com; boroun@razi.ac.ir

Martinelli [12] equation for $F_L(x, Q^2)$ using the known parametrization of $F_2(x, Q^2)$ [3]. The longitudinal structure function in Ref.[12] is defined by

$$F_L(x, Q^2) = C_{L,ns+s} \otimes F_2(x, Q^2) + \langle e^2 \rangle C_{L,g} \otimes G(x, Q^2), \quad (2)$$

where the non-singlet densities become negligibly small in comparison with the singlet densities at small x . The symbol \otimes denotes convolution according to the usual prescription. The perturbative expansion of the coefficient functions can be written as

$$C_{L,i}(a_s, x) = \sum_{n=1} a_s^n(Q^2) c_{L,i}^{(n)}(x)$$

where $a_s(Q^2) = \frac{\alpha_s(Q^2)}{4\pi}$ and the coefficient functions $c_{L,i}^{(n)}(x)$, where n is the order in the running coupling, can be found in [13]. The resulting modified structure functions should now be driven by non-linear DGLAP evolution in s -space. In ν -space, we have defined the Laplace transform of the $\mathcal{L}[\widehat{G}^2(\nu, Q^2); s]$ to be less than $g^2(s, Q^2) \equiv [G(s, Q^2)]^2$. Indeed $\mathcal{L}[\widehat{G}^2(\nu, Q^2); s] < \mathcal{L}[\widehat{G}(\nu, Q^2); s]^2$.¹ Therefore in this limit, we take the Laplace transform of (1), by follow

$$\frac{\partial f_2(s, Q^2)}{\partial \ln Q^2} \simeq \Phi_f(s) f_2(s, Q^2) + \langle e^2 \rangle \Theta_f(s) g(s, Q^2) - \langle e^2 \rangle \zeta g^2(s, Q^2), \quad (3)$$

and the longitudinal structure function is defined in s -space by the following form

$$f_L(s, Q^2) = \Phi_L(s) f_2(s, Q^2) + \langle e^2 \rangle \Theta_L(s) g(s, Q^2), \quad (4)$$

where $\zeta = \frac{27\alpha_s^2(Q^2)}{160\mathcal{R}^2 Q^2}$. The Laplace-transform of the distribution functions read

$$\begin{aligned} \mathcal{L}[\widehat{\mathcal{F}}_L(\nu, Q^2); s] &= f_L(s, Q^2), \\ \mathcal{L}[\widehat{\mathcal{F}}_2(\nu, Q^2); s] &= f_2(s, Q^2), \\ \mathcal{L}[\widehat{G}(\nu, Q^2); s] &= g(s, Q^2) \end{aligned} \quad (5)$$

¹ The standard parametrization of the gluon distribution function at low x introduced by

$$G(x, Q^2) = f(Q^2) x^{-\delta}$$

where the low x behavior could well be more singular. By considering the variable change $\nu \equiv \ln(1/x)$, one can rewrite the gluon distribution in s -space as

$$\begin{aligned} \mathcal{L}[\widehat{G}^2(\nu, Q^2); s] &= \frac{f(Q^2)^2}{(s-2\delta)}, \\ \mathcal{L}[\widehat{G}(\nu, Q^2); s]^2 &= \frac{f(Q^2)^2}{(s-\delta)^2}. \end{aligned}$$

We observe that the function $\mathcal{L}[\widehat{G}^2(\nu, Q^2); s]$ is always lower than $\mathcal{L}[\widehat{G}(\nu, Q^2); s]^2$ for low s values in a wide range of Q^2 values. According to this result, we use from this limited approach for solving the quadratic equation in s -space.

where

$$\begin{aligned} \widehat{\mathcal{F}}_L(\nu, Q^2) &= F_L(e^{-\nu}, Q^2), \\ \frac{\partial \widehat{\mathcal{F}}_2(\nu, Q^2)}{\partial \ln Q^2} &= \frac{\partial F_2(e^{-\nu}, Q^2)}{\partial \ln Q^2}, \\ \widehat{G}(\nu, Q^2) &= G(e^{-\nu}, Q^2). \end{aligned} \quad (6)$$

The ν variable is $\nu \equiv \ln(1/x)$. Therefore, the non-linear longitudinal structure function is defined into the proton structure function and the derivative of the proton structure function with respect to $\ln Q^2$ in s -space by a quadratic equation as

$$f_L^2(s, Q^2) - k(s, Q^2) f_L(s, Q^2) + h(s, Q^2) = 0, \quad (7)$$

where

$$\begin{aligned} k(s, Q^2) &= \eta \Theta_L(s, Q^2) \Theta_f(s, Q^2) + 2\Phi_L(s, Q^2) f_2(s, Q^2) \\ h(s, Q^2) &= \eta \Theta_L(s, Q^2) \Theta_f(s, Q^2) \Phi_L(s, Q^2) f_2(s, Q^2) \\ &\quad - \eta \Theta_L^2(s, Q^2) \Phi_f(s, Q^2) f_2(s, Q^2) \\ &\quad + \Phi_L^2(s, Q^2) f_2^2(s, Q^2) \\ &\quad + \eta \Theta_L^2(s, Q^2) D f_2(s, Q^2), \end{aligned} \quad (8)$$

where

$$\eta = \langle e^2 \rangle / \zeta$$

and

$$D f_2(s, Q^2) = \partial f_2(s, Q^2) / \partial \ln Q^2.$$

The coefficient functions Φ and Θ in s -space are given by

$$\begin{aligned} \Phi_L(s, Q^2) &= \frac{\alpha_s(Q^2)}{\pi} C_F \frac{1}{2+s}, \\ \Theta_L(s, Q^2) &= 2n_f \frac{\alpha_s(Q^2)}{\pi} \left(\frac{1}{2+s} - \frac{1}{3+s} \right), \\ \Theta_f(s, Q^2) &= n_f \frac{\alpha_s(Q^2)}{2\pi} \left(\frac{1}{1+s} - \frac{2}{2+s} + \frac{2}{3+s} \right), \\ \Phi_f(s, Q^2) &= \frac{\alpha_s(Q^2)}{4\pi} \left[4 - \frac{8}{3} \left(\frac{1}{1+s} + \frac{1}{2+s} \right) \right. \\ &\quad \left. + 2(\psi(s+1) + \gamma_E) \right], \end{aligned} \quad (9)$$

where $\psi(x)$ is the digamma function and $\gamma_E = 0.5772156..$ is Euler constant. For the SU(N) gauge group, $C_F = 4/3$ is the color Cassimir operator in QCD. The quadratic equation (7) has two roots, which quadratic formula for the roots read

$$f_L(s, Q^2) = \frac{1}{2} k(s, Q^2) [1 \pm (1 - \frac{4h(s, Q^2)}{k^2(s, Q^2)})^{1/2}]. \quad (10)$$

We re-emphasize at this point that the non-linear structure function in s -space is completely determined by $f_2(s, Q^2)$ and $D f_2(s, Q^2)$ in Eq.(10). To obtain the roots

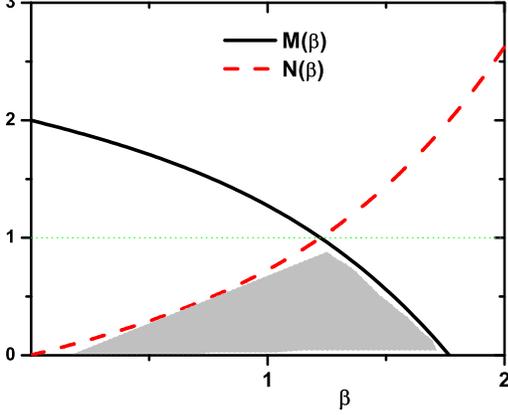


FIG. 1: The shaded area represents the convergence of positive ($M(\beta)$ - solid curve) and negative ($N(\beta)$ -dashed curve) roots in Eq.(11).

of Eq.(10), we consider the following two points:

- Both positive and negative answers are acceptable.
- This equation can be solved by a Taylor series expansion around a particular choice of a point of expansion, as series is convergent when $\beta = \frac{4h}{k^2} < 1$.

Therefore, the non-linear longitudinal structure function in s -space has the following form:

$$f_L(s, Q^2) = \frac{1}{2}k(s, Q^2) \begin{cases} M(\beta) & \text{for positive root} \\ N(\beta) & \text{for negative root} \end{cases} \quad (11)$$

where

$$M(\beta) = 2 - \frac{1}{2}\beta - \frac{1}{8}\beta^2 - \frac{1}{16}\beta^3 - \frac{5}{128}\beta^4 \dots$$

and

$$N(\beta) = \frac{1}{2}\beta + \frac{1}{8}\beta^2 + \frac{1}{16}\beta^3 + \frac{5}{128}\beta^4 \dots$$

In order for both the $M(\beta)$ and $N(\beta)$ series to converge, we consider the answers with $\beta < 1$. In Fig.1 the behavior of the functions $M(\beta)$ and $N(\beta)$ are shown. We recall that these functions depend on β and hence also involve the same behavior when evaluated at different Q^2 . The shaded area is accepted by the model for root convergence. Thus, we rewrite Eq. (11) as

$$f_L(s, Q^2) = \begin{cases} k - \frac{h}{k} - \frac{h^2}{k^3} - 2\frac{h^3}{k^5} - 5\frac{h^4}{k^7} \\ \frac{h}{k} + \frac{h^2}{k^3} + 2\frac{h^3}{k^5} + 5\frac{h^4}{k^7} \end{cases} \quad (12)$$

We now re-derive our analytic solution using the inverse Laplace-transform method at low values of $x < 0.01$. In the following we shall only use the limit $s \rightarrow 0$, which allows to derive a bound for $f_L(s, Q^2)$. The inverse Laplace transform of terms in Eq.(12) are given by the following kernels

$$\begin{aligned} \hat{J}_0(\nu) &\equiv \mathcal{L}^{-1}[k(s, Q^2); \nu] = \left(\frac{16\alpha_s^2}{9\pi^2}\eta + \frac{4\alpha_s}{3\pi}\hat{F}_2(\nu, Q^2)\right)\delta(\nu), \\ \hat{J}_1(\nu) &\equiv \mathcal{L}^{-1}\left[\frac{h(s, Q^2)}{k(s, Q^2)}; \nu\right] = \left(\frac{16\alpha_s^2}{9\pi^2}\eta\widehat{DF}_2(\nu, Q^2) + \frac{64\alpha_s^3}{27\pi^3}\eta(-\ln(2) + \frac{1}{2})\hat{F}_2(\nu, Q^2) + \frac{32\alpha_s^3}{27\pi^3}\eta\hat{F}_2(\nu, Q^2) + \frac{4\alpha_s^2}{9\pi^2}\hat{F}_2^2(\nu, Q^2)\right) \\ &\quad \times \left(\frac{16\alpha_s^2}{9\pi^2}\eta + \frac{4\alpha_s}{3\pi}\hat{F}_2(\nu, Q^2)\right)^{-1}\delta(\nu), \\ \hat{J}_2(\nu) &\equiv \mathcal{L}^{-1}\left[\frac{h^2(s, Q^2)}{k^3(s, Q^2)}; \nu\right] = \left(\frac{16\alpha_s^2}{9\pi^2}\eta\widehat{DF}_2(\nu, Q^2) + \frac{64\alpha_s^3}{27\pi^3}\eta(-\ln(2) + \frac{1}{2})\hat{F}_2(\nu, Q^2) + \frac{32\alpha_s^3}{27\pi^3}\eta\hat{F}_2(\nu, Q^2) + \frac{4\alpha_s^2}{9\pi^2}\hat{F}_2^2(\nu, Q^2)\right)^2 \\ &\quad \times \left(\frac{16\alpha_s^2}{9\pi^2}\eta + \frac{4\alpha_s}{3\pi}\hat{F}_2(\nu, Q^2)\right)^{-3}\delta(\nu), \\ \hat{J}_3(\nu) &\equiv \mathcal{L}^{-1}\left[\frac{2h^3(s, Q^2)}{k^5(s, Q^2)}; \nu\right] = \left(\frac{16\alpha_s^2}{9\pi^2}\eta\widehat{DF}_2(\nu, Q^2) + \frac{64\alpha_s^3}{27\pi^3}\eta(-\ln(2) + \frac{1}{2})\hat{F}_2(\nu, Q^2) + \frac{32\alpha_s^3}{27\pi^3}\eta\hat{F}_2(\nu, Q^2) + \frac{4\alpha_s^2}{9\pi^2}\hat{F}_2^2(\nu, Q^2)\right)^3 \\ &\quad \times \left(\frac{16\alpha_s^2}{9\pi^2}\eta + \frac{4\alpha_s}{3\pi}\hat{F}_2(\nu, Q^2)\right)^{-5}\delta(\nu), \\ \hat{J}_4(\nu) &\equiv \mathcal{L}^{-1}\left[\frac{5h^4(s, Q^2)}{k^7(s, Q^2)}; \nu\right] = \left(\frac{16\alpha_s^2}{9\pi^2}\eta\widehat{DF}_2(\nu, Q^2) + \frac{64\alpha_s^3}{27\pi^3}\eta(-\ln(2) + \frac{1}{2})\hat{F}_2(\nu, Q^2) + \frac{32\alpha_s^3}{27\pi^3}\eta\hat{F}_2(\nu, Q^2) + \frac{4\alpha_s^2}{9\pi^2}\hat{F}_2^2(\nu, Q^2)\right)^4 \\ &\quad \times \left(\frac{16\alpha_s^2}{9\pi^2}\eta + \frac{4\alpha_s}{3\pi}\hat{F}_2(\nu, Q^2)\right)^{-7}\delta(\nu), \end{aligned} \quad (13)$$

Therefore the non-linear corrections to the longitudinal structure function due to the Laplace-transform method is defined by the parametrization of F_2 and its derivative $DF_2(x, Q^2)$ at low x as we have

$$F_L(x, Q^2) = J_0(x, Q^2) + \sum_{n=0}^{\infty} J_{n+1}(x, Q^2), \quad (14)$$

where

$$\begin{aligned} J_0(x, Q^2) &= \left(\frac{16\alpha_s^2}{9\pi^2} \eta + \frac{4\alpha_s}{3\pi} F_2(x, Q^2) \right), \quad (15) \\ J_{n+1}(x, Q^2) &= \left(\frac{16\alpha_s^2}{9\pi^2} \eta DF_2(x, Q^2) + \frac{32\alpha_s^3}{27\pi^3} \eta F_2(x, Q^2) \right. \\ &\quad + \frac{64\alpha_s^3}{27\pi^3} \eta \left(-\ln(2) + \frac{1}{2} \right) F_2(x, Q^2) \\ &\quad + \frac{4\alpha_s^2}{9\pi^2} F_2^2(x, Q^2) \Big)^{n+1} \\ &\quad \times \left(\frac{16\alpha_s^2}{9\pi^2} \eta + \frac{4\alpha_s}{3\pi} F_2(x, Q^2) \right)^{-(2n+1)}, \end{aligned}$$

where

$$F_2(x, Q^2) = D(Q^2)(1-x)^n \sum_{m=0}^2 A_m(Q^2) L^m, \quad (16)$$

and

$$\begin{aligned} DF_2(x, Q^2) \equiv \frac{\partial F_2(x, Q^2)}{\partial \ln Q^2} &= F_2(x, Q^2) \left[\frac{\partial \ln D(Q^2)}{\partial \ln Q^2} \right. \\ &\quad \left. + \frac{\partial \ln \sum_{m=0}^2 A_m(Q^2) L^m}{\partial \ln Q^2} \right]. \end{aligned}$$

The explicit expression for the proton structure function and effective parameters are defined in Appendix A and Table I. Now, with the explicit form of the proton structure function, we can proceed to extract the non-linear corrections to the longitudinal structure function $F_L(x, Q^2)$ from data mediated by the parametrization of $F_2(x, Q^2)$ and its derivative. In Fig.2, we show the Q^2 -dependence of the non-linear corrections to the longitudinal structure function at low x . Results of calculations and comparison with the H1 collaboration data [14] are presented in this figure (i.e., Fig.2), where the charm quark mass effects are considered in the rescaling variable. These results have been performed at fixed value of the invariant mass W as $W = 230$ GeV. Over a wide range of variables Q^2 , the extracted non-linear longitudinal structure functions are in a good agreement with experimental data and improved this behavior at low values of Q^2 . We observe that at low Q^2 , the behavior of the non-linear gluon distribution functions are reduced compared to the behavior of the linear. This result is consistent with our assumption that $s \rightarrow 0$ because the Bjorken scaling is very small in this region. But at large Q^2 , the inconsistency of the results are due to the fact that the $s \rightarrow 0$ assumption

in this region is not entirely correct. As without this assumption, the non-linear and linear behaviors in this region must be consistent. In Fig.3 we obtained our results with respect to the only negative roots and compared with other results as defined in Fig.2. In these figures (i.e., Fig.2 and Fig.3) we observe that the positive roots decreases the growth rate of F_L as Q^2 decrease. However high-order corrections are important for comparing these results with experimental data at low Q^2 .

In conclusion, we have presented a certain theoretical model to describe the non-linear corrections to the longitudinal structure function based on the Laplace transform method at low values of x in a limited approach. A detailed analysis has been performed to find an analytical solution of the non-linear longitudinal structure function in s -space into the proton structure function and its derivative. The nonlinear corrections improved the behavior of the longitudinal structure function at low values of Q^2 in comparison with the H1 collaboration data, but the high-order corrections are important in the region of low Q^2 .

ACKNOWLEDGMENTS

The author is thankful to the Razi University for financial support of this project.

Appendix A

The proton structure function parameterized in Ref.[3] provide good fits to the HERA data at low x and large Q^2 values. The explicit expression for the proton structure function, with respect to the Block-Halzen fit, in a range of the kinematical variables x and Q^2 , $x \leq 0.1$ and $0.15 \text{ GeV}^2 < Q^2 < 3000 \text{ GeV}^2$, is defined by the following form

$$\begin{aligned} F_2^{\gamma p}(x, Q^2) &= D(Q^2)(1-x)^n \left[C(Q^2) + A(Q^2) \ln \left(\frac{1}{x} \frac{Q^2}{Q^2 + \mu^2} \right) \right. \\ &\quad \left. + B(Q^2) \ln^2 \left(\frac{1}{x} \frac{Q^2}{Q^2 + \mu^2} \right) \right], \quad (17) \end{aligned}$$

where

$$\begin{aligned}
 A(Q^2) &= a_0 + a_1 \ln\left(1 + \frac{Q^2}{\mu^2}\right) + a_2 \ln^2\left(1 + \frac{Q^2}{\mu^2}\right), \\
 B(Q^2) &= b_0 + b_1 \ln\left(1 + \frac{Q^2}{\mu^2}\right) + b_2 \ln^2\left(1 + \frac{Q^2}{\mu^2}\right), \\
 C(Q^2) &= c_0 + c_1 \ln\left(1 + \frac{Q^2}{\mu^2}\right), \\
 D(Q^2) &= \frac{Q^2(Q^2 + \lambda M^2)}{(Q^2 + M^2)^2}.
 \end{aligned} \tag{18}$$

Here M is the effective mass and μ^2 is a scale factor. The additional parameters with their statistical errors are given in Table I.

TABLE I: The effective parameters at low x for $0.15 \text{ GeV}^2 < Q^2 < 3000 \text{ GeV}^2$ provided by the following values. The fixed parameters are defined by the Block-Halzen fit to the real photon-proton cross section as $M^2 = 0.753 \pm 0.068 \text{ GeV}^2$, $\mu^2 = 2.82 \pm 0.290 \text{ GeV}^2$ and $c_0 = 0.255 \pm 0.016$ [3].

parameters	value
a_0	$8.205 \times 10^{-4} \pm 4.62 \times 10^{-4}$
a_1	$-5.148 \times 10^{-2} \pm 8.19 \times 10^{-3}$
a_2	$-4.725 \times 10^{-3} \pm 1.01 \times 10^{-3}$
b_0	$2.217 \times 10^{-3} \pm 1.42 \times 10^{-4}$
b_1	$1.244 \times 10^{-2} \pm 8.56 \times 10^{-4}$
b_2	$5.958 \times 10^{-4} \pm 2.32 \times 10^{-4}$
c_1	$1.475 \times 10^{-1} \pm 3.025 \times 10^{-2}$
n	11.49 ± 0.99
λ	2.430 ± 0.153
$\chi^2(\text{goodness of fit})$	0.95

REFERENCES

1. L.P.Kaptari et al., JETP Lett. **109**, 281(2019).
2. G.R.Boroun, arXiv:2108.09465.
3. M. M. Block, L. Durand and P. Ha, Phys. Rev. D **89**, 094027 (2014).
4. F. D. Aaron et al. (H1 and ZEUS Collaborations), JHEP **1001**, 109 (2010).
5. H1 and ZEUS Collaborations (Abramowicz H. et al.), Eur. Phys. J. C **78**, 473 (2018).
6. M.R.Pelicer et al., Eur.Phys.J.C **79**, 9 (2019).
7. B.Rezaei and G.R.Boroun, Phys.Lett.B **692**, 247 (2010); Phys.Rev.C **101**, 045202 (2020).
8. M.Devee and J.K.Sarma, Eur.Phys.J.C **74**, 2751 (2014); M.Devee, arXiv [hep-ph]: 1808.00899 (2018); P.Phukan, M.Lalung and J.K.Sarma, Nucl.Phys.A **968**,

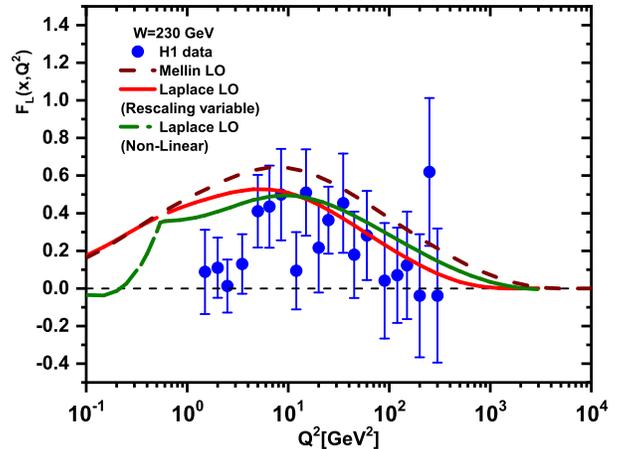


FIG. 2: Non-linear corrections to the Q^2 dependence of the extracted longitudinal structure function at fixed value of the invariant mass $W = 230 \text{ GeV}$ (short-dashed curve) compared with the Mellin transform method [1](dashed curve) at the LO approximation and also the Laplace transform method [2](solid curve) with the rescaling variable at the LO approximation. Experimental data by the H1 Collaboration are taken from Ref. [14] as accompanied with total errors.

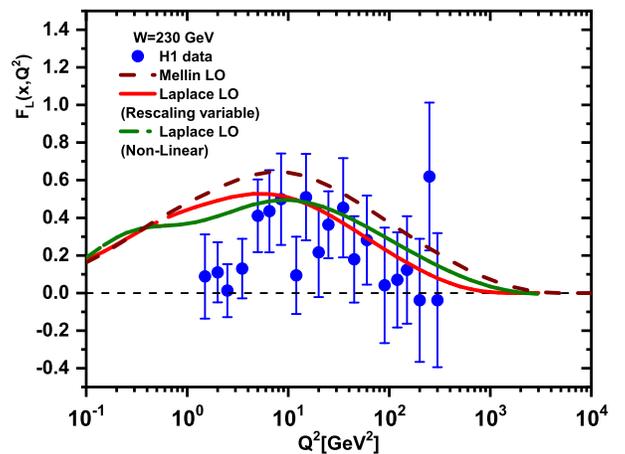


FIG. 3: Non-linear corrections to the Q^2 dependence of the extracted longitudinal structure function, with respect to the only negative roots, at fixed value of the invariant mass $W = 230 \text{ GeV}$ (short-dashed curve) compared with the Mellin transform method [1](dashed curve) at the LO approximation and also the Laplace transform method [2](solid curve) with the rescaling variable at the LO approximation. Experimental data by the H1 Collaboration are taken from Ref. [14] as accompanied with total errors.

- 275 (2017).
9. G.R.Boroun, Eur.Phys.J.A **43**, 335 (2010); G.R.Boroun and B.Rezaei, arXiv:2107.11033.
10. L.V.Gribov, E.M.Levin and M.G.Ryskin, Phys.Rept.**100**, 1 (1983); A.H.Mueller and J.w.Qiu, Nucl.Phys.B **268**, 427 (1986).
- 11.A.V.Kotikov, JETP Lett.**111**, 67 (2020).
12. G.Altarelli and G.Martinelli, Phys.Lett.B**76**, 89(1978).
13. S. Moch, J.A.M. Vermaseren, and A. Vogt, Phys. Lett. B **606**, 123 (2005).
14. H1 Collab. (V.Andreev , A.Baghdasaryan, S.Baghdasaryan et al.), Eur.Phys.J.C**74**, 2814(2014).