Strong Coupling between Propagating Magnons and High-order gyrotropic Skyrmion modes

Zhihua Liu,[#] Kaile Xie,[#] and Fusheng Ma^{*}

Jiangsu Key Laboratory of Opto-Electronic Technology, Center for Quantum Transport and Thermal Energy Science, School of Physics and Technology, Nanjing Normal University, Nanjing 210046, China

[#]These authors contributed equally to this work *Correspondence to Fusheng Ma: <u>phymafs@njnu.edu.cn</u>

Abstract

Inspired by the recent achievements of the strong coupling between photon and spin excitation in magnetic systems, the coupling between the collective spin excitations of universal system and the local resonances of spin textures through direct exchange interaction is expected but not realized yet. In this work, we demonstrated the coherent coupling between propagating magnons and local skyrmion resonances. Besides the Rabbi coupling gap (RCG) in the frequency-field dispersion, a magnonic analog of polariton gap, *polaragnonic band gap* (PBG), is also observed in the frequency-wavenumber dispersion. The realization of coupling requires the gyrotropic skyrmion modes excited by propagating magnons to satisfy not only their quantum number should be larger than one but also their handness/chirality should be opposite to that of magnon. The observed PBG and RCG can be controlled to exist in different Brillouin zones (BZs) as well as BZ boundaries. The coupling strength can approach the strong regime by selecting the wavenumber of propagating magnon. Our findings could provide a pure magnonic platform for investigating coupling phenomena in quantum information and quantum technology.

Introduction

Hybrid quantum systems that combine physical system with different advantages have been widely used in quantum computing, quantum sensing, and quantum communication [1–3]. Recently, the strong coupling between photon and the excitations in magnetic systems via dipolar interaction has been predicted and demonstrated. For instance, microwave cavity photon can couple with spin ensemble [4,5], magnon [6–13], spin textures (like, domain wall [14], vortex [15,16], and skyrmion [17–19]). Since magnons and spin textures can simultaneously excited in magnetic systems, one expects the coupling between collective spin excitations of universal system and local eigen-resonances of spin textures through direct exchange interaction, which may result in a polariton-like hybridization. To the best of our knowledge, such polaritonic spin texture system have remained unexplored.

Magnons have attracted widespread attention due to their advantages as information carriers in computing devices, such as no ohmic dissipation, multiple modulation methods, and so forth. In recent years, the research on the controllable excitation, transmission and modulation of magnon in the field of information processing and transport has gradually formed a new science field: magnonics [20–23]. Magnons with a right-handed chirality of various wavenumbers can propagate in uniformly magnetized waveguide as schematically shown in Fig. 1(b), and Fig. 1(e) is the corresponding frequency-wavenumber dispersion. The dispersion of magnons propagating in periodic magnonic band gaps (MBGs) owing to the interference of counterpropagating magnons as shown in Fig. 1(f). The periodicity of MCs could be introduced either by the spatial variation of structures [24–28] or the presence of spin textures [29–33].

Magnetic skyrmion is a topologically stable spin texture which has been

experimentally observed in bulk crystals [34–39] and thin films [40–44]. Benefit from its topological stability, nanoscale size, and low driving current density, magnetic skyrmion shows high promising potential for ultra-high density storage and logic operations in functional spintronic devices [45–48]. As a quasi-particle, the collection excitations of skyrmion are comprised of out-of-plane breathing mode and in-plane gyrotropic modes [49–52]. The gyrotropic modes are indicated by a quantum number *l*, whose magnitude is integer representing the number of azimuthal periods, see Figs.1(c) and (d). The positive/negative sign of *l* represents the counter-clockwise (CCW)/clockwise (CW) rotation, respectively [53–55].

The interactions between propagating magnon and spin textures have been reported as either magnons scattered by spin textures [54,56–59] or spin textures moved by magnons [60,61]. Actually, as a quasi-particle, spin texture can act as a resonator besides as a scatter. From the scatter point of view, the propagating magnons will be scattered by the magnetic skyrmions in a magnonic waveguide as shown in Fig. 1(a). The interference between the forward propagating magnon and the backward scattering magnon forms a standing wave resulting in the presence of Bragg type MBGs at Brillouin Zone (BZ) boundaries $k = n\pi/a$ [30–32,62–67]. From the resonator point of view, the *l*th–order gyrotropic skyrmion modes can selectively excited depending on the wavelength of propagating magnon and the size of skyrmion. An open question is whether these locally gyrotropic modes can coherently couple to the propagating magnons with the presence of a polariton type band gap, which is similar to that in sonic crystal [68] and photonic crystal [69].

As a magnonic analogy of polariton [70–75], we denominate the quasi-particles formed as a result of the magnon-matter coupling as *"polaragnon"* and the resulting polariton band gap as *polaragnonic* band gap (PBG), as shown in Fig. 1(g). In this work, we proposed and numerically demonstrated the presence of PBGs formed through coupling

between propagating magnons and high-order gyrotropic skyrmion modes. In contrast to Bragg type MBGs, the PBGs can appear not only at the BZ boundaries but also within BZs. It is found that the realization of magnon-skyrmion coupling is codetermined by the quantum number and chirality of the gyrotropic skyrmion modes. Furthermore, the strongcoupling regime could be approached by manipulating the wavenumber of propagating magnons for different high-order gyrotropic skyrmion modes. The realization of magnonskyrmion coupling could provide an all-spin magnonic platform for investigating quantum information and technology in quantum optics.

Results

Fig. 2(a) is the calculated frequency-wavenumber (*f*-*k*_x) dispersion in the first two BZs for magnon propagating along *x* direction in the magnonic waveguide with dimension of 6400 nm × 40 nm × 0.4 nm at $H_z = 185.3$ mT. Two characteristic frequency band gaps are observed at $k_x = \pi/a$ and $1.5\pi/a$, respectively. The band gap at $k_x = \pi/a$ is the "zone folding" type, which is attributed to the Bragg scattering of magnon by the periodically arranged skyrmions. While, the band gap at $k_x = 1.5\pi/a$ is the anticrossing type, as shown in Fig. 2(b). Since the observed anticrossing gap appears at the crossing point of bare magnon mode (blue dot-dash line) and locally gyrotropic skyrmion mode (orange dot-dash line), we attribute this gap to the repulsive coupling between magnon and skyrmion. Similar gap has been observed in phononics [68] and photonics [69] as polariton gap, as an analog, we call the gap at $k_x = 1.5\pi/a$ as polaragnonic band gap (PBG). Additionally, a Rabi coupling between different elementary excitations [76]. We also calculated the *f*-*H_z* dispersion for $k_x = 1.5\pi/a$ as shown in Fig. 2(c), in which the hallmarks of coupling, anticrossing and linewidth evolution, is clearly observed.

To find out the quantum number l of the gyrotropic skyrmion mode participating in

the coupling with magnon, we calculated six typical profiles of the skyrmion modes at selected fields and frequencies as indicated by ① - ⑥ in Fig. 2(c). For modes ① - ②as shown in the first column of Fig. 2(d), they are the bare propagating magnon mode which can excite the $|l = -1\rangle$ gyrotropic skyrmion mode. The $|l = -1\rangle$ mode is only localized around the skyrmion core and its coupling with magnon is negligible. For the convenience of description, the propagating magnon mode will be hereafter represented by the $|l = -1\rangle$ mode. For the modes (3) - (4) as shown in the second column of Fig. 2(d), they are the high-order $|l = 2\rangle$ gyrotropic skyrmion mode with a clockwise rotation sense, which is opposite to the chirality of magnon. (A dark mode [19] that is not easily excited alone). For modes (5) - (6) as shown in the third column of Fig. 2(d), they are the upper/lower branch of the polaragnon which is the quasi-particle of the coupling between the $|l = -1\rangle$ and |l =2) modes. The hybridization of various modes $|l\rangle$ can be represented as $|\psi_{l\mu, l\nu}\rangle = \mu |l = l_{\mu}\rangle + l_{\mu}$ $v | l = l_v \rangle$ where l_μ and l_v is the quantum number of the two uncoupled modes, and the positive μ and v are the weight coefficients. Then, the coupling between the $|l = -1\rangle$ and $|l = 2\rangle$ modes can be described as $|\psi_{-1,2}\rangle$. For the upper polaragnon branch (PB), the mode ① is dominated by the $|l = -1\rangle$ mode. The mode (5) is the hybridization of the $|l = -1\rangle$ and $|l = -1\rangle$ 2) modes with equal contributions. The mode (4) is dominated by the $|l=2\rangle$ mode. For the lower PB, the mode (3) is dominated by the $|l = 2\rangle$ mode. The mode (6) is the hybridization of the $|l = 2\rangle$ and $|l = -1\rangle$ modes with equal contributions. The mode (2) is dominated by the $|l = -1\rangle$ mode. A phenomenological explanation of the hybridization of the $|l\rangle$ modes can be understood from spatial distribution of Δm_z along the circumference of skyrmion for the $|l=-1\rangle$, $|l=2\rangle$, and $|\psi_{-1,2}\rangle$ modes. For instance, Fig. 2(e) shows the Δm_z of modes (1), (3), and (5) along the dashed circles in Fig. 2(d). The mode (5) can be obtained from the superposition of modes (1) and (3) by considering their wavelength, amplitude, and phase as schematically revealed in Fig. 2(f).

Next, we studied the temporal variation of the magnetization components Δm_x and Δm_z

for various frequencies $f_1 - f_5$ as marked in Fig. 2(a). For clarity, a part of the magnonic waveguide, only the first five skyrmions from the magnon generation area, is displayed in Fig. 3. The static magnetization distributions m_x (left) and m_z (right) at $H_z = 185.3$ mT are shown in Fig. 3(a). And the snapshots of dynamic magnetization Δm_x (left) reflecting the propagation properties of magnons and Δm_z (right) reflecting the quasi-particle properties of skyrmions for different frequencies are shown in Figs. 3(b)-(c). Magnon of $f_1 = 40.3$ GHz located in the first MB can propagate along the waveguide and excite the $|l = -1\rangle$ gyrotropic skyrmion mode as shown in Fig. 3(b). It is worth to point out that the gyrotropic motion of neighboring skyrmions exhibits a fixed phase difference which indicates the magnon-mediated correlation between skyrmions [77]. In contrast, magnon of $f_2 = 45.7$ GHz located in the first MBG cannot propagate and dissipate quickly due to the scattering of magnons by skyrmions [30–32,62–67].

Now, we consider magnons of the frequencies located in the PB and PBG from the $|\psi$. 1, 2) coupling. For magnon of $f_3 = 50.6$ GHz located in the lower PB, it can propagate along the waveguide as shown in the left column of Fig. 3(c). The propagating magnons can also excite the skyrmions into gyrotropic motion. Interestingly, the skyrmion motion is neither $|l = -1\rangle$ nor $|l = 2\rangle$ but a hybridized $|\psi_{-1, 2}\rangle$ mode as shown in the right column of Fig. 3(c), see also movie 1 in Supplemental Material [78]. A similar phenomenon is also observed for magnons of frequency $f_5 = 54.9$ GHz located in the upper PB as shown in the bottom panel of the Fig. 3(c). For magnons of $f_4 = 52.6$ GHz located in the PBG, they cannot propagate as shown in the left column of Fig. 3(c). Here, the magnons in the PBG dissipate slower than that in the MBG, see the movie 2 in Supplemental Material [78], which is similar to the surface phonon propagation in locally resonant band gap [79]. While the magnons can excite the $|l = 2\rangle$ grotropic skyrmion mode before they annihilate. It should be pointed out that the gyotropic motion of skyrmion is in the clockwise manner opposite to the chirality of magnon.

So far, we have understood that the coupling between the propagating magnons and high-order gyrotropic skyrmions can result in the presence of PBG in the $f-k_x$ dispersion and RCG in the f-H_z dispersion as shown in Figs. 2(b) and (c) for $|\psi_{-1,2}\rangle$ polaragnon. Since the order of the excited gyrotropic skyrmion mode is highly sensitive to the wavelength of magnon and the skyrmion size, the magnon-skyrmion coupling is expected to be related to k_x and H_z . Thus, we calculated the dispersions of polaragnon under three selected fields H_z = 174.6, 195.3, and 200 mT as shown in Fig. 4(a). It is evident that with the increasing of field H_z , the PBG appears at higher frequency and larger wavenumber. And for three typical wavenumbers $k_x = \pi/a$, 1.75 π/a , and $2\pi/a$, the calculated *f*-H_z dispersions for the $|\psi_{-1,2}\rangle$ polaragnon is shown in Fig. 4(b). It is observed that the RCG changes obviously with k_x . To evaluate the Rabi splitting, a coupling strength g is defined as a half of the frequency difference between the two hybridization modes when they have the similar intensity, indicated by the spectrum in Fig. 4(b). For the $|\psi_{-1,2}\rangle$ polaragnon, the dependence of PBG and g on H_z and k_x are summarized in Fig. 4(c). The width of PBG firstly increases from 0.38 to 0.799 GHz with increasing H_z from 174.6 to 195.3 mT, and then decreases to zero with increasing H_z to 203 mT. Similarly, the g firstly increases from 0.5 GHz to 0.9 GHz with increasing k_x from π/a to $1.75\pi/a$, and then decreases to zero with increasing k_x to $2\pi/a$. It is worthy to pointing out that strong coupling regime, coupling strength exceeding dissipation rates, could be approached as labeled by the stars in Fig. 4(c).

Discussion and Conclusion:

We have discussed the coupling between propagating magnon (the $|l = -1\rangle$ skyrmion mode) and the high-order $|l = 2\rangle$ skyrmion mode. Actually, such kind of magnon-skyrmion coupling is also observed for even higher order skyrmion modes, like $|l = 3\rangle$, $|l = 4\rangle$, and so forth. For instance, the description of the $|\psi_{-1, 3}\rangle$ coupling is shown as Figs. S1-S3 in Supplemental Material [78]. In contrast to the Bragg band gaps, the PBG can exist in the BZs as well as the BZ boundaries. For the $|\psi_{-1, 2}\rangle$ coupling, the PBG appears in the 2nd BZ. By adjusting the period of skyrmion, the PBG can also be observed in other BZs as shown in Fig. S4 in Supplemental Material [78]. Therefore, the location of PBG can be manipulated by magnetic field in the same BZ and by skyrmion period in different BZs. In addition, the resulting magnon-skyrmion coupling could be tuned in strength and position by engineering multiple parameters, such as *DMI*, K_u , and M_s .

In conclusion, we introduced the coupling between the propagating magnon mode and high-order gyrotropic skyrmion mode with left-handed chirality. The coupling is accompanied by the appearance of PBG which can exist within different BZs as well as BZ boundaries, and its position can be tuned by the magnetic field, skyrmion period and other material parameters. Furthermore, the coupling strength represented by RCG in $f-H_z$ dispersion is highly dependent on the wavenumber of magnon. For the selected wavenumber of propagating magnon, the coupling strength can approach the strong regime.

Acknowledgements

This work was supported by the National Natural Science Foundation of China (Grant Nos. 12074189 and 11704191).

Reference

- G. Kurizki, P. Bertet, Y. Kubo, K. Mølmer, D. Petrosyan, P. Rabl, and J. Schmiedmayer, *Quantum Technologies with Hybrid Systems*, Proc. Natl. Acad. Sci. U. S. A. **112**, 3866 (2015).
- [2] D. Lachance-Quirion, Y. Tabuchi, A. Gloppe, K. Usami, and Y. Nakamura, *Hybrid Quantum Systems Based on Magnonics*, Appl. Phys. Express **12**, 070101 (2019)
- [3] A. A. Clerk, K. W. Lehnert, P. Bertet, J. R. Petta, and Y. Nakamura, *Hybrid Quantum Systems with Circuit Quantum Electrodynamics*, Nat. Phys. **16**, 257 (2020)
- [4] D. I. Schuster, A. P. Sears, E. Ginossar, L. Dicarlo, L. Frunzio, J. J. L. Morton, H. Wu, G. A. D. Briggs, B. B. Buckley, D. D. Awschalom, and R. J. Schoelkopf, *High-Cooperativity Coupling of Electron-Spin Ensembles to Superconducting Cavities*,

Phys. Rev. Lett. 105, 140501 (2010).

- [5] A. Imamoğlu, *Cavity QED Based on Collective Magnetic Dipole Coupling: Spin Ensembles as Hybrid Two-Level Systems*, Phys. Rev. Lett. **102**, 083602 (2009).
- [6] Ö. O. Soykal and M. E. Flatt é, *Strong Field Interactions between a Nanomagnet and a Photonic Cavity*, Phys. Rev. Lett. **104**, 077202 (2010).
- [7] Ö. O. Soykal and M. E. Flatté, *Size Dependence of Strong Coupling between Nanomagnets and Photonic Cavities*, Phys. Rev. B **82**, 104413 (2010).
- [8] H. Huebl, C. W. Zollitsch, J. Lotze, F. Hocke, M. Greifenstein, A. Marx, R. Gross, and S. T. B. Goennenwein, *High Cooperativity in Coupled Microwave Resonator Ferrimagnetic Insulator Hybrids*, Phys. Rev. Lett. **111**, 127003 (2013).
- [9] X. Zhang, C. L. Zou, L. Jiang, and H. X. Tang, *Strongly Coupled Magnons and Cavity Microwave Photons*, Phys. Rev. Lett. **113**, 156401 (2014).
- [10] Y. Tabuchi, S. Ishino, T. Ishikawa, R. Yamazaki, K. Usami, and Y. Nakamura, *Hybridizing Ferromagnetic Magnons and Microwave Photons in the Quantum Limit*, Phys. Rev. Lett. **113**, 083603 (2014).
- [11] L. Bai, M. Harder, Y. P. Chen, X. Fan, J. Q. Xiao, and C. M. Hu, Spin Pumping in Electrodynamically Coupled Magnon-Photon Systems, Phys. Rev. Lett. 114, 227201 (2015).
- [12] J. T. Hou and L. Liu, *Strong Coupling between Microwave Photons and Nanomagnet Magnons*, Phys. Rev. Lett. **123**, 107702 (2019).
- [13] W. Yu, J. Wang, H. Y. Yuan, and J. Xiao, *Prediction of Attractive Level Crossing via a Dissipative Mode*, Phys. Rev. Lett. **123**, 227201 (2019).
- [14] I. Proskurin, A. S. Ovchinnikov, J. I. Kishine, and R. L. Stamps, *Cavity Optomechanics of Topological Spin Textures in Magnetic Insulators*, Phys. Rev. B 98, 220411 (2018).
- [15] M. J. Mart nez-Pérez and D. Zueco, *Strong Coupling of a Single Photon to a Magnetic Vortex*, ACS Photonics **6**, 360 (2019).
- [16] J. Graf, H. Pfeifer, F. Marquardt, and S. Viola Kusminskiy, *Cavity Optomagnonics with Magnetic Textures: Coupling a Magnetic Vortex to Light*, Phys. Rev. B 98, 241406 (2018).
- [17] M. J. Mart nez-P rez and D. Zueco, *Quantum Electrodynamics with Magnetic Textures*, New J. Phys. **21**, 115002 (2019).
- [18] L. V. Abdurakhimov, S. Khan, N. A. Panjwani, J. D. Breeze, M. Mochizuki, S. Seki, Y. Tokura, J. J. L. Morton, and H. Kurebayashi, *Magnon-Photon Coupling in the Noncollinear Magnetic Insulator Cu2 OSeO3*, Phys. Rev. B **99**, 140401(R) (2019).
- [19] A. Aqeel, J. Sahliger, T. Taniguchi, S. Mändl, D. Mettus, H. Berger, A. Bauer, M. Garst, C. Pfleiderer, and C. H. Back, *Microwave Spectroscopy of the Low-Temperature Skyrmion State in Cu2OSeO3*, Phys. Rev. Lett. **126**, 017202 (2021).
- [20] S. Neusser and D. Grundler, *Magnonics: Spin Waves on the Nanoscale*, Adv. Mater. 21, 2927 (2009).

- [21] V. V. Kruglyak, S. O. Demokritov, and D. Grundler, *Magnonics*, J. Phys. D: Appl. Phys. 43, 264001 (2010).
- [22] A. V. Chumak, V. I. Vasyuchka, A. A. Serga, and B. Hillebrands, *Magnon Spintronics*, Nat. Phys. **11**, 453 (2015).
- [23] H. Yu, J. Xiao, and H. Schultheiss, *Magnetic Texture Based Magnonics*, Phys. Rep. 905, 1 (2021).
- [24] S. L. Vysotskii, S. A. Nikitov, and Y. A. Filimonov, Magnetostatic Spin Waves in Two-Dimensional Periodic Structures (Magnetophoton Crystals), J. Exp. Theor. Phys. 101, 547 (2005).
- [25] A. V. Chumak, A. A. Serga, B. Hillebrands, and M. P. Kostylev, Scattering of Backward Spin Waves in a One-Dimensional Magnonic Crystal, Appl. Phys. Lett. 93, 022508 (2008).
- [26] Z. K. Wang, V. L. Zhang, H. S. Lim, S. C. Ng, M. H. Kuok, S. Jain, and A. O. Adeyeye, Observation of Frequency Band Gaps in a One-Dimensional Nanostructured Magnonic Crystal, Appl. Phys. Lett. 94, 083112 (2009).
- [27] K. S. Lee, D. S. Han, and S. K. Kim, Physical Origin and Generic Control of Magnonic Band Gaps of Dipole-Exchange Spin Waves in Width-Modulated Nanostrip Waveguides, Phys. Rev. Lett. 102, 127202 (2009).
- [28] A. V. Chumak, P. Pirro, A. A. Serga, M. P. Kostylev, R. L. Stamps, H. Schultheiss, K. Vogt, S. J. Hermsdoerfer, B. Laegel, P. A. Beck, and B. Hillebrands, *Spin-Wave Propagation in a Microstructured Magnonic Crystal*, Appl. Phys. Lett. **95**,262508 (2009).
- [29] Z. X. Li, X. G. Wang, D. W. Wang, Y. Z. Nie, W. Tang, and G. H. Guo, *Reconfigurable Magnonic Crystal Consisting of Periodically Distributed Domain Walls in a Nanostrip*, J. Magn. Magn. Mater. **388**, 10 (2015).
- [30] F. Ma, Y. Zhou, H. B. Braun, and W. S. Lew, *Skyrmion-Based Dynamic Magnonic Crystal*, Nano Lett. **15**, 4029 (2015).
- [31] M. Mruczkiewicz, P. Gruszecki, M. Zelent, and M. Krawczyk, *Collective Dynamical Skyrmion Excitations in a Magnonic Crystal*, Phys. Rev. B 93, 174429 (2016).
- [32] A. Rold án-Molina, A. S. Nunez, and J. Fern ández-Rossier, *Topological Spin Waves in the Atomic-Scale Magnetic Skyrmion Crystal*, New J. Phys. **18**, 045015(2016).
- [33] Z. X. Li, C. Wang, Y. Cao, and P. Yan, Edge States in a Two-Dimensional Honeycomb Lattice of Massive Magnetic Skyrmions, Phys. Rev. B 98, 180407 (2018).
- [34] S. Mühlbauer, B. Binz, F. Jonietz, C. Pfleiderer, A. Rosch, A. Neubauer, R. Georgii, and P. Böni, *Skyrmion Lattice in a Chiral Magnet*, Science. **323**, 915 (2009).
- [35] X. Z. Yu, Y. Onose, N. Kanazawa, J. H. Park, J. H. Han, Y. Matsui, N. Nagaosa, and Y. Tokura, *Real-Space Observation of a Two-Dimensional Skyrmion Crystal*, Nature 465, 901 (2010).

- [36] X. Z. Yu, N. Kanazawa, Y. Onose, K. Kimoto, W. Z. Zhang, S. Ishiwata, Y. Matsui, and Y. Tokura, *Near Room-Temperature Formation of a Skyrmion Crystal in Thin-Films of the Helimagnet FeGe*, Nat. Mater. **10**, 106 (2011).
- [37] T. Adams, A. Chacon, M. Wagner, A. Bauer, G. Brandl, B. Pedersen, H. Berger, P. Lemmens, and C. Pfleiderer, *Long-Wavelength Helimagnetic Order and Skyrmion Lattice Phase in Cu 20SeO 3*, Phys. Rev. Lett. **108**, 237204 (2012).
- [38] Y. Tokunaga, X. Z. Yu, J. S. White, H. M. Rønnow, D. Morikawa, Y. Taguchi, and Y. Tokura, A New Class of Chiral Materials Hosting Magnetic Skyrmions beyond Room Temperature, Nat. Commun. 6, 7638 (2015).
- [39] F. Zheng, F. N. Rybakov, A. B. Borisov, D. Song, S. Wang, Z. A. Li, H. Du, N. S. Kiselev, J. Caron, A. Kovács, M. Tian, Y. Zhang, S. Blügel, and R. E. Dunin-Borkowski, *Experimental Observation of Chiral Magnetic Bobbers in B20-Type FeGe*, Nat. Nanotechnol. 13, 451 (2018).
- [40] W. Jiang, P. Upadhyaya, W. Zhang, G. Yu, M. B. Jungfleisch, F. Y. Fradin, J. E. Pearson, Y. Tserkovnyak, K. L. Wang, O. Heinonen, S. G. E. te Velthuis, and A. Hoffmann, *Blowing magnetic skyrmion bubbles*, Science **349**, 283 (2015).
- [41] S. Woo, K. Litzius, B. Krüger, M. Y. Im, L. Caretta, K. Richter, M. Mann, A. Krone, R. M. Reeve, M. Weigand, P. Agrawal, I. Lemesh, M. A. Mawass, P. Fischer, M. Kläui, and G. S. D. Beach, *Observation of Room-Temperature Magnetic Skyrmions and Their Current-Driven Dynamics in Ultrathin Metallic Ferromagnets*, Nat. Mater. 15, 501 (2016).
- [42] O. Boulle, J. Vogel, H. Yang, S. Pizzini, D. De Souza Chaves, A. Locatelli, T. O. Menteş, A. Sala, L. D. Buda-Prejbeanu, O. Klein, M. Belmeguenai, Y. Roussign é, A. Stashkevich, S. Mourad Ch érif, L. Aballe, M. Foerster, M. Chshiev, S. Auffret, I. M. Miron, and G. Gaudin, *Room-Temperature Chiral Magnetic Skyrmions in Ultrathin Magnetic Nanostructures*, Nat. Nanotechnol. 11, 449 (2016).
- [43] C. Moreau-Luchaire, C. Moutafis, N. Reyren, J. Sampaio, C. A. F. Vaz, N. Van Horne, K. Bouzehouane, K. Garcia, C. Deranlot, P. Warnicke, P. Wohlhüter, J. M. George, M. Weigand, J. Raabe, V. Cros, and A. Fert, Additive Interfacial Chiral Interaction in Multilayers for Stabilization of Small Individual Skyrmions at Room Temperature, Nat. Nanotechnol. 11, 444 (2016).
- [44] A. Soumyanarayanan, M. Raju, A. L. G. Oyarce, A. K. C. Tan, M. Y. Im, A. P. Petrovic, P. Ho, K. H. Khoo, M. Tran, C. K. Gan, F. Ernult, and C. Panagopoulos, *Tunable Room-Temperature Magnetic Skyrmions in Ir/Fe/Co/Pt Multilayers*, Nat. Mater. 16, 898 (2017).
- [45] W. Jiang, G. Chen, K. Liu, J. Zang, S. G. E. te Velthuis, and A. Hoffmann, *Skyrmions in Magnetic Multilayers*, Phys. Rep. **704**, 1 (2017).
- [46] K. Everschor-Sitte, J. Masell, R. M. Reeve, and M. Kläui, *Perspective: Magnetic Skyrmions Overview of Recent Progress in an Active Research Field*, J. Appl. Phys. 124, 240901 (2018).

- [47] C. Back, V. Cros, H. Ebert, K. Everschor-Sitte, A. Fert, M. Garst, T. Ma, S. Mankovsky, T. L. Monchesky, M. Mostovoy, N. Nagaosa, S. S. P. Parkin, C. Pfleiderer, N. Reyren, A. Rosch, Y. Taguchi, Y. Tokura, K. von Bergmann, and J. Zang, *The 2020 Skyrmionics Roadmap*, J. Phys. D: Appl. Phys. 53, 363001 (2020).
- [48] X. Zhang, Y. Zhou, K. M. Song, T. E. Park, J. Xia, M. Ezawa, X. Liu, W. Zhao, G. Zhao, and S. Woo, *Skyrmion-Electronics: Writing, Deleting, Reading and Processing Magnetic Skyrmions toward Spintronic Applications*, J. Phys. Condens. Matter **32**, 143001 (2020).
- [49] Y. Onose, Y. Okamura, S. Seki, S. Ishiwata, and Y. Tokura, Observation of Magnetic Excitations of Skyrmion Crystal in a Helimagnetic Insulator Cu 2OSeO 3, Phys. Rev. Lett. 109, 037603 (2012).
- [50] M. Mochizuki, Spin-Wave Modes and Their Intense Excitation Effects in Skyrmion Crystals, Phys. Rev. Lett. **108**, 017601 (2012).
- [51] T. Schwarze, J. Waizner, M. Garst, A. Bauer, I. Stasinopoulos, H. Berger, C. Pfleiderer, and D. Grundler, Universal Helimagnon and Skyrmion Excitations in Metallic, Semiconducting and Insulating Chiral Magnets, Nat. Mater. 14, 478 (2015).
- [52] B. Satywali, V. P. Kravchuk, L. Pan, M. Raju, S. He, F. Ma, A. P. Petrović, M. Garst, and C. Panagopoulos, *Microwave Resonances of Magnetic Skyrmions in Thin Film Multilayers*, Nat. Commun. **12**, 1909 (2021).
- [53] S. Z. Lin, C. D. Batista, and A. Saxena, *Internal Modes of a Skyrmion in the Ferromagnetic State of Chiral Magnets*, Phys. Rev. B **89**, 024415 (2014).
- [54] C. Schütte and M. Garst, *Magnon-Skyrmion Scattering in Chiral Magnets*, Phys. Rev. B **90**, 094423 (2014).
- [55] N. Mohanta, A. D. Christianson, S. Okamoto, and E. Dagotto, *Signatures of a Liquid-Crystal Transition in Spin-Wave Excitations of Skyrmions*, Commun. Phys. 3, 229 (2020).
- [56] J. Iwasaki, A. J. Beekman, and N. Nagaosa, *Theory of Magnon-Skyrmion Scattering in Chiral Magnets*, Phys. Rev. B **89**, 064412 (2014).
- [57] S. Schroeter and M. Garst, *Scattering of High-Energy Magnons Off a Magnetic Skyrmion*, Low Temp. Phys. **41**, 817 (2015).
- [58] J. Lan and J. Xiao, *Skew Scattering and Side Jump of Spin Wave across Magnetic Texture*, Phys. Rev. B **103**, 054428 (2021).
- [59] Z. Wang, H. Y. Yuan, Y. Cao, Z.-X. Li, R. A. Duine, and P. Yan, *Magnonic Frequency Comb through Nonlinear Magnon-Skyrmion Scattering*, Phys. Rev. Lett. 127, 037202 (2021).
- [60] X. Zhang, J. Müller, J. Xia, M. Garst, X. Liu, and Y. Zhou, Motion of Skyrmions in Nanowires Driven by Magnonic Momentum-Transfer Forces, New J. Phys. 19, 65001 (2017).
- [61] E. G. Tveten, A. Qaiumzadeh, and A. Brataas, Antiferromagnetic Domain Wall

Motion Induced by Spin Waves, Phys. Rev. Lett. 112, 147204 (2014).

- [62] X. S. Wang and X. R. Wang, *Topological Magnonics*, J. Appl. Phys. **129**, 151101 (2021).
- [63] C. Zhang, C. Jin, J. Wang, H. Xia, J. Wang, J. Wang, and Q. Liu, *Directional Spin-Wave Propagation in the Skyrmion Chain*, J. Magn. Magn. Mater. **490**, 165542 (2019).
- [64] S. A. D íz, T. Hirosawa, J. Klinovaja, and D. Loss, Chiral Magnonic Edge States in Ferromagnetic Skyrmion Crystals Controlled by Magnetic Fields, Phys. Rev. Research 2, 013231 (2020).
- [65] A. Mook, J. Klinovaja, and D. Loss, Quantum Damping of Skyrmion Crystal Eigenmodes due to Spontaneous Quasiparticle Decay, Phys. Rev. Research 2, 033491 (2020).
- [66] X. G. Wang, Y. Z. Nie, Q. L. Xia, and G. H. Guo, Dynamically Reconfigurable Magnonic Crystal Composed of Artificial Magnetic Skyrmion Lattice, J. Appl. Phys. 128, 063901 (2020).
- [67] Z.-X. Li, Y. Cao and P. Yan, *Topological Insulators and Semimetals in Classical Magnetic Systems*, Phys. Rep. **915**, 1 (2021).
- [68] Z. Y. Liu, X. X. Zhang, Y. W. Mao, Y. Y. Zhu, Z.Y.Yang, C. T. Chan and P. Sheng, *Locally Resonant Sonic Materials*, Science 289, 5485 (2000).
- [69] K. C. Huang, P. Bienstman, J. D. Joannopoulos, K. A. Nelson, and S. Fan, *Field Expulsion and Reconfiguration in Polaritonic Photonic Crystals*, Phys. Rev. Lett. 90, 196402 (2003).
- [70] B. Deveaud, *Polariton Interactions in Semiconductor Microcavities*, Comptes Rendus Phys. **17**, 874 (2016).
- [71] T. Kikkawa, K. Shen, B. Flebus, R. A. Duine, K. I. Uchida, Z. Qiu, G. E. W. Bauer, and E. Saitoh, *Magnon Polarons in the Spin Seebeck Effect*, Phys. Rev. Lett. 117, 207203 (2016).
- [72] M. Litinskaya, *Polaritons*, Ref. Modul. Mater. Sci. Mater. Eng. 1 (2019).
- [73] D. Yudistira, A. Boes, B. Djafari-Rouhani, Y. Pennec, L. Y. Yeo, A. Mitchell, and J. R. Friend, *Monolithic Phononic Crystals with a Surface Acoustic Band Gap from Surface Phonon-Polariton Coupling*, Phys. Rev. Lett. **113**, 215503 (2014).
- [74] D. Yudistira, A. Boes, D. Janner, V. Pruneri, J. Friend, and A. Mitchell, *Polariton-Based Band Gap and Generation of Surface Acoustic Waves in Acoustic Superlattice Lithium Niobate*, J. Appl. Phys. **114**, 054904 (2013).
- [75] V. Savona, C. Piermarocchi, A. Quattropani, P. Schwendimann, and F. Tassone, *Optical Properties of Microcavity Polaritons*, Phase Transit. **68**, 169 (1999).
- [76] P. Hyde, L. Bai, M. Harder, C. Dyck, and C. M. Hu, *Linking Magnon-Cavity Strong Coupling to Magnon-Polaritons through Effective Permeability*, Phys. Rev. B 95, 094416 (2017).
- [77] J. Kim, J. Yang, Y. J. Cho, B. Kim, and S. K. Kim, Coupled Gyration Modes in

One-Dimensional Skyrmion Arrays in Thin-Film Nanostrips as New Type of Information Carrier, Sci. Rep. 7, 45185 (2017).

- [78] Supplementary Material: Strong Coupling between Propagating Magnons and High-order gyrotropic Skyrmion modes
- [79] Y. Achaoui, A. Khelif, S. Benchabane, L. Robert, and V. Laude, *Experimental Observation of Locally-Resonant and Bragg Band Gaps for Surface Guided Waves in a Phononic Crystal of Pillars*, Phys. Rev. B Condens. Matter Mater. Phys. 83, 104201 (2011).

Figures

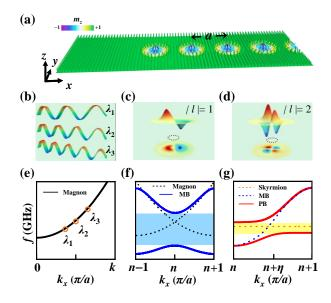


FIG. 1. (a) Schematic of magnonic waveguide with uniform magnetization (left) and periodic array of skyrmions with lattice constant a = 40 nm (right). Propagating magnons are excited from the left end of the waveguide. (b) Snapshot of magnons propagating along uniformly magnetized waveguide with various wavelength λ . Profiles of gyrotropic skyrmion modes of different quantum numbers (c) |l| = 1 and (d) |l| = 2, represented by the temporal variation of the magnetization component Δm_{z} . Dashed circles indicate the perimeter of skyrmions. Frequency-wavenumber dispersion relations of magnons propagation in magnonic waveguide with uniform magnetization (e) and periodic array of skyrmions (f) and (g). (f) Bragg MBG only appears at the BZ boundaries as indicated by blue shaded area. Solid lines denote MBs, dot-dash lines represent the bare magnons mode. (g) PBG appears at the crossing point of bare magnonic band (blue dot-dash line) and bare high-order gyrotropic skyrmion modes (orange dot-dash line) as indicated by yellow shaded area. Solid lines denote upper/lower PBs. η satisfies $0 \le \eta \le 1$ indicating that PBG can occur in BZs as well as BZ boundaries.

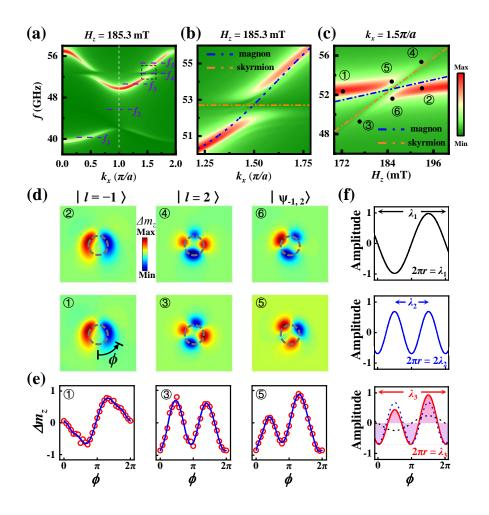


FIG. 2. Color plots of dispersion relation of magnons in magnonic waveguide with periodic array of skyrmion of a = 40 nm: (a) $f \cdot k_x$ dispersion for $H_z = 185.3$ mT, (b) local $f \cdot k_x$ dispersion as indicated by square in (a), and (c) $f \cdot H_z$ dispersion for $k_x = 1.5\pi/a$. The blue and orange dot-dash lines represent the bare magnons mode and bare $| l = 2 \rangle$ gyrotropic skyrmion mode, respectively. (d) Profiles of gyrotropic skyrmion modes of various f and H_z as labeled numbers in (c). Dashed circles indicate the perimeter of skyrmions. (e) Normalized Δm_z as a function of azimuthal angle ϕ along the perimeter of skyrmion extracted from modes ①, ③, ⑤ in (d). (f) Schematically explanation of wave λ_3 superimposed by waves λ_1 and λ_2 by considering their relative wavelength, amplitude and phase.

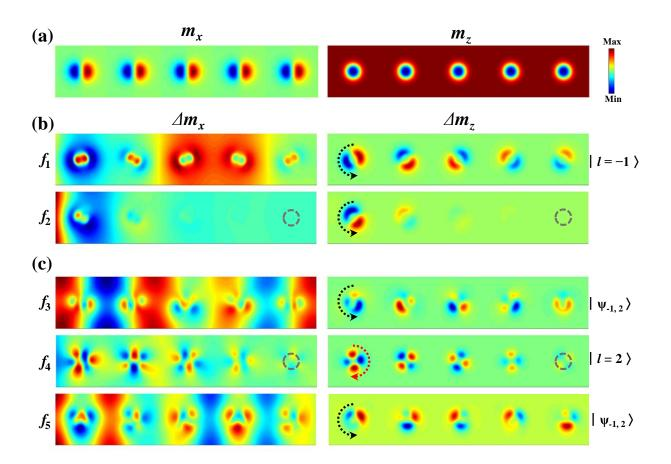


FIG. 3. (a) Spatial distribution of m_x (left) and m_z (right) at $H_z = 185.3$ mT. Colors correspond to the magnetization component m_x (left) and m_z (right). (b)-(d) Snapshots of temporal variation of the magnetization component Δm_x (left column) and Δm_z (right column) for various frequencies f_1 - f_5 as labelled in Fig. 2(a). (b) f_1 located in the first MB and f_2 located in the first MBG. (c) f_3 located in the lower PB, f_4 located in the PBG, and f_5 located in the upper PB for the $| \psi_{-1, 2} \rangle$ coupling. Dashed circles indicate the perimeter of skyrmions. Dashed arrows indicate the rotation direction.

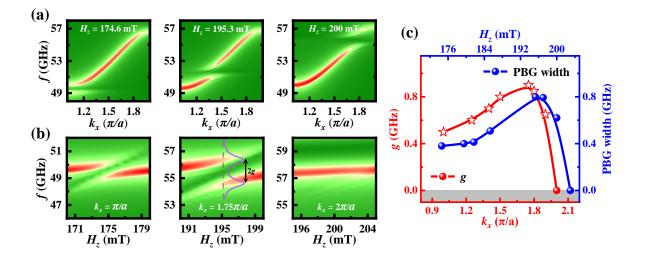


FIG. 4. Color plots of dispersion of $|\psi_{-1, 2}\rangle$ coupling: (a) $f \cdot k_x$ dispersion for $H_z = 174.6$, 195.3, and 200 mT; (b) $f \cdot H_z$ dispersion for $k_x = \pi/a$, $1.75\pi/a$, and $2\pi/a$. (c) Coupling strength g as a function of wavenumber k_x (left axis) and PBG width as a function of magnetic field H_z (right axis) for the $|\psi_{-1, 2}\rangle$ coupling. Stars indicate magnons-skyrmion coupling in the strong regime.