Superconductivity in nickel based 112 systems

Qiangqian Gu*, Hai-Hu Wen[‡]

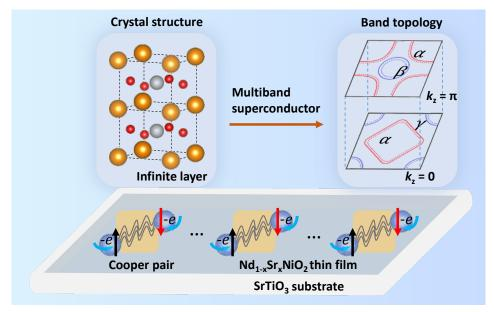
National Laboratory of Solid State Microstructures and Department of Physics,

Collaborative Innovation Center of Advanced Microstructures, Nanjing University,

Nanjing 210093, China

Qiangqiang Gu now is in Cornell University as a post-doctor. Corresponding authors qg55@cornell.edu, hhwen@nju.edu.cn

Graphical abstract



Public summary

- 1. The newly found nickel based 112 infinite thin films $R_{1-x}A_xNiO_2$ (R = La, Nd, Pr and A = Sr, Ca) can host superconductivity up to 15 K
- 2. RNiO₂ is a multiband system due to the hybridization between itinerant R 5d and Ni 3d orbitals
- 3. The remaining antiferromagnetic fluctuations instead of long-range magnetic order can be detected in nickelate system
- 4. $R_{1-x}A_xNiO_2$ has unconventional pairing sate with a robust *d*-wave superconducting gap, and a full gap without unified understanding
- 5. The nickelate system provides a new platform for researching and exploring unconventional superconductivity

ABSTRACT

Superconductivity has been discovered recently in nickel based 112 infinite thin films $R_{1-x}A_xNiO_2$ (R = La, Nd, Pr and A = Sr, Ca). They are isostructural to the infinite-layer cuprate (Ca,Sr)CuO₂ and are supposed to have a formal Ni $3d^9$ valence, thus providing a new platform to study the unconventional pairing mechanism of high-temperature superconductors. This important discovery immediately triggers a huge amount of innovative scientific curiosity in the field. In this paper, we try to give an overview of the recent research progress on the newly found superconducting nickelate systems, both from experimental and theoretical aspects. We will focus mainly on the electronic structures, magnetic excitations, phase diagrams, superconducting gaps and finally make some open discussions for possible pairing symmetries in Ni based 112 systems.

INTRODUCTION

In 1986, Bednorz and Müller in IBM Zürich Research Laboratory discovered the high temperature superconductivity in Ba doped insulating cuprate system La₂₋ $_xBa_xCuO_4$,¹ and they were awarded the Nobel Prize in Physics for this important discovery. Soon after, the critical temperature (T_c) in YBa₂Cu₃O_{7- δ} system was found to be as high as 93 K^{2,3} which broke through the Macmillan limit⁴ and the boiling temperature of liquid nitrogen, starting a new era of intensive research in high-temperature superconductivity (HTS). People have discovered more and more cuprate systems⁵⁻⁸ and continuously renewed the records of the highest superconducting transition temperatures at ambient pressure.^{9,10} However, the pairing mechanism in

HTS remains controversial and elusive.¹¹⁻¹³ It seems that the superconducting states can coexist or compete with different kinds of emergent intertwined orders leading to a complicated phase diagram.¹⁴⁻¹⁸ Since 2008, the discovery of Fe-based superconductors (FeSC)^{19,20} gives us some new hints for researching the pairing mechanism of HTS and exploring superconductors with higher *T*_c. Inspiringly, Chinese scientists have made great contributions to the fast developing field of superconductivity during the last decades.²¹⁻²³ For now, cuprate and FeSC are recognized as the only two systems of HTS under ambient pressure and it seems to be a long-standing pursuit to realize room temperature superconductors.²⁴⁻²⁷ The most essential consensus has been achieved is that HTS should have layered structure and *3d* orbital electrons of transition metals with appropriate electron correlation, evolving from antiferromagnetic (AF) spin fluctuation or superexchange effect.

Many experimental and theoretical efforts have been devoted to searching HTS in the analogues without copper. For example, bulk superconducting Sr₂RuO₄ has very low T_c^{28} and electron-doped Sr₂IrO₄ exhibits plausible spectroscopic signatures of a superconducting gap.²⁹ As shown in Figure 1A, the element of Ni locates just between Fe and Cu, and we may wonder whether HTS can be realized in the Ni based materials. In this regard, LaNiO₃/LaAlO₃ superlattice has been proposed as a potential candidate for high temperature superconductivity,³⁰⁻³² here Ni has a 3d⁷ orbital configurations and the $d_x^2-v^2$ orbital is lowered in energy below the d_z^2 orbital. This will lead to a halffilled $d_x^2-v^2$ orbital, mimicking the electron occupation of undoped cuprates. However, the most stable nickelates in nature have a formal valence of Ni²⁺ with a d⁸ electronic configuration, such as in NiO and La₂NiO₄. In spite of the same structure as La₂CuO₄, people failed to find any trace of superconductivity in the hole doped system La2- $_{x}$ Sr_xNiO₄.^{33,34} Additionally, the multilayer nickelate Ruddlesden-Popper phase^{35,36} $R_{n+1}Ni_nO_{3n+1}$ (R = La, Nd, Pr) possess high valence state of Ni. The apical oxygen can be removed using a soft-chemistry topotactic reduction method, resulting in the phase of $R_{n+1}Ni_nO_{2(n+1)}$ with a relatively lower valence state.³⁷⁻³⁹ Their Ni $3d_x^2 - y^2$ band is expected to be close to half filling as the number of layers n increases.⁴⁰ However, people found some other exotic physics involving charge and spin orders instead of superconductivity in this family of materials.⁴⁰⁻⁴³ In particular, when n approaches to infinity, it can be reduced to infinite-layered $RNiO_2$ with $3d^9$ configuration of Ni¹⁺ valence.^{44,45} With the dedicated efforts in decades, in 2019, superconductivity was finally discovered in $Nd_{1-x}Sr_xNiO_2$ (x = 0.2) thin films deposited on $SrTiO_3$ substrates.⁴⁶ Figure 1B shows that the apical oxygen of $Nd_{1-x}Sr_xNiO_3$ can be removed by using CaH₂ reduction at high temperature, forming a superconducting phase Nd_{1-x}Sr_xNiO₂. Bulk NdNiO₃ is a nearly standard perovskite structure with room-temperature lattice parameters 3.81 Å and Sr doping gives negligible influence on the lattice parameter.⁴⁷ The reduction will lead to an expansion of the in-plane lattice constants as about 3.92 Å and a reduced c axis of about 3.31 Å, which is the distance between adjacent NiO_2 planes.³⁸ NdNiO₂ is composed by the stacking of alternating NiO₂ plane (superconducting layer) and Nd plane (charge reservoir), forming this so-called infinite layer structure. In the resistivity measurements, undoped NdNiO₃ shows the characteristic first order phase transition from a high-temperature paramagnetic metal to a low-temperature antiferromagnetic insulator.^{48,49} Sr doping makes it change into a good metal in the whole temperature region. After the reduction, NdNiO2 displays metallic behavior at high temperatures, with a resistive upturn below about 70 K. This unexpected feature will be discussed in the following section. Upon 20% Sr doping, Nd_{0.8}Sr_{0.2}NiO₂ exhibits a superconducting transition with an onset at 14.9 K and zero resistance at 9.1 K. Furthermore, perfect diamagnetism was observed recently on Nd_{0.8}Sr_{0.2}NiO₂ thin films with different thickness ranging from 6 to 17 nm.⁵⁰ Figure 1C shows the DC magnetization measured under zero field cooling (ZFC) and field cooling (FC) modes on the thin film with typical thickness of 7 nm. It is found that $T_{\rm c}$ of diamagnetism is slightly lower than the one of zero resistance, suggesting the presence of inhomogeneity of the superconducting phase in the thin films. The phase coherence can only occur in the entire films when it is well below the zero-resistance temperature, and the Meissner effect can thus happen. Combined with the fact of considerable critical current density up to 170 kA cm⁻²,⁴⁶ we may conclude that the Nd_{0.8}Sr_{0.2}NiO₂ thin films have bulk superconductivity instead of interface effect. Another two systems, namely hole doped LaNiO₂ and PrNiO₂ were synthesized successfully and found to be superconductive as well.⁵¹⁻⁵⁴ Accordingly, the nickelate system is considered to be a promising candidate to be expanded into a large family, providing a new route to research and explore HTS. Based on the current experimental results, one can see that these three systems La, Pr, Nd 112 phases share similar electronic structures and superconducting properties. Thus in the following sections of this review, we mainly focus on discussing about the representative NdNiO₂ system,

including the calculated electronic structures with multiband features, spin configurations, magnetic excitations, phase diagrams as well as the measurement of single particle tunneling spectrum, finally we make some open discussions for the possible pairing symmetries and pairing mechanism in the newly found Ni based superconductors.

ELECTRONIC STRUCTURES

As we know, the parent compounds of cuprates may be described as a Mott insulator with AF long-range order⁵⁵⁻⁵⁹ and superconductivity occurs upon chemical doping.⁶⁰ Due to the strong *p-d* orbitals hybridization,⁶¹ the doped holes enter into the oxygen sites in the CuO₂ planes. They are proposed to combine with the $3d_x^2-y^2$ spins of Cu ions to form the Zhang-Rice singlets,⁶² moving through the square lattice and exchange with their neighboring Cu spins. This theoretical proposal sets cuprates into a single band limit and naturally leads to an effective two-dimensional *t-J* model to describe the low-energy physics of cuprates. In FeSC the situation exhibits more complexity because the As/Se locates alternatively above and below the center of the Fe square lattice. The crystalline environment experienced by Fe atoms is somewhat in between a tetrahedral one, in which the energy of the t_{2g} orbitals is higher than that of the e_g orbitals, while for an octahedral one as in cuprates, the energy of the t_{2g} orbitals is lower. As a result, the crystal splitting between the orbitals is weakened and all five *d*-orbitals give a considerable contribution to the low-lying energy of electronic states.⁶³ As for the newly found Ni based superconductors, many papers have made detailed theoretical calculations of the electronic structures, demonstrating the multi-orbital features in Nd/La 112 system within the low energy region and pointing out both similarities and differences between nickelates and cuprates.⁶⁴⁻⁷⁵

1. Mott Insulator, Self-Doping Effect and Possible Kondo Coupling

When we compare NiO_2 layer in nickelate and CuO_2 layer in cuprates, a major difference becomes immediately obvious. As shown by the sketch in Figure 2A, a charge-transfer energy is estimated to be $\Delta \approx 9$ eV in NiO₂ and $\Delta \approx 3$ eV in CuO₂. According to the Zaanen-Sawatzky-Allen (ZSA) scheme,⁷⁶ cuprates locate in the regime of charge transfer insulator while nickelates belong to the system of Mott insulator.⁷⁷ The holes doped in a Mott insulating NiO₂ layer would reside on the Ni-derived bands, not in the O 2p one. Because Ni²⁺ (3 d^8) with S = 1 is very common in all the known Ni²⁺ oxides, this makes the appearance of rather high- T_c superconductivity very puzzling and definitely unlike that in cuprates. In experiments, Hepting et al.⁷⁸ conduct X-ray absorption spectroscopy (XAS) and emission spectroscopy (XES) measurements near the O K-edge in parent phase $RNiO_2$ (R = La, Nd), roughly reflecting the occupied and unoccupied oxygen partial density of state (PDOS), respectively. As shown in Figure 2B, the oxygen PDOS exhibits a diminished weight near the Fermi energy, especially in the unoccupied states, also indicating that O 2p orbitals carry less weight in the expected upper Hubbard band by comparison. All these are consistent with the calculated oxygen PDOS from the calculation of LDA + U method (inset). The inset also plots the

sketch of the relationship between U and Δ , showing the significant distinction to cuprates. Additionally, Figure 2C shows the results of resonant inelastic X-ray scattering (RIXS) at the Ni L_3 -edge (a core-level 2p to valence 3d transition). The markers A indicate the main absorption peak of LaNiO₂ and NdNiO₂ which resembles the single peak associated with the $2p^{6}3d^{9}-2p^{5}3d^{10}$ transition in cuprates.⁷⁹ The A' labels highlight the hybridization between the Ni $3d_{x^2-y^2}$ and R 5d orbitals. In this configuration, the Ni state can have a charge transfer to the rare-earth cation, thus leaving holes in Ni orbitals and electrons in R 5d orbitals, this is the so-called selfdoping effect. In NdNiO₂, the similar feature due to the Nd–Ni hybridization also exists in RIXS, but its resonance energy A' almost coincides with the main peak A. Based on above experimental results, one can naturally understand that in parent phase the single occupied Ni $3d_x^2 - v^2$ orbital with strong correlation may give rise to a local spin 1/2 and a Mott insulator state with AF long-range order. However, the parent compound NdNiO₂ displays metallic behavior at high temperatures (see Figure 1B), and shows no sign of any magnetic long-range order in the whole measured temperature range.^{37,38} Similar results have also been found previously in LaNiO₂.⁸⁰ These experimental observations show an obvious contradiction to the naive expectations. It is therefore important to address what is the nature of the parent compounds and how the AF long-range order is suppressed. Zhang et al.⁸¹ make a detailed analysis of resistivity data as functions of temperature for both parent compounds NdNiO₂ and LaNiO₂. When the data are put on a semi-logarithmic scale, they find that the resistivity ρ upturn well obeys a logarithmic temperature (In T)

dependence below about 40 K down to 4 K for NdNiO₂ and below about 70 K down to 11 K for LaNiO₂. This is supposed to be the evidence of magnetic Kondo scattering, which is further supported by the Hall effect data with the same In *T* dependence at low temperatures.^{46,80} Considering the existence of self-doping effect and the more itinerant *R* 5*d* electrons, a schematic picture is plotted in Figure 2D. The presence of both the Kondo singlets and the holons can suppress very efficiently the AF long-range order and cause a phase transition from the Mott insulating state to a metallic state. However, we would like to remind that, the correlation effect will also induce a low temperature up-turn of resistivity, as that occurring in under doped cuprates.^{82,83} Thus it remains interesting to unravel whether the Kondo scattering mechanism is the dominant one to interpret this low-temperature upturning of resistivity.

2. Two Orbitals, Three orbitals or More

For modeling the realistic electronic structure in Nd/La 112 system, the first question appears to be how many orbitals should be considered to capture the basic features of both the normal state and superconducting state. Kitatani et al.⁸⁴ propose that *R*NiO₂ can be described by the one band Hubbard model, albeit with an additional electron reservoir, which is used to calculate the critical temperature *T*_c. Hepting et al.⁷⁸ construct a two-orbital model of Ni- d_x^{2} - y^{2} orbital and a *R*- d_z^{2} orbital to study the hybridization effects between them. Some people proposed different types of two-orbital models consisting of two Ni-*d* orbitals. Hu et al.⁸⁵ include Ni- d_x^{2} - y^{2} and Ni- d_{xy} orbitals, while Zhang et al.,⁸⁶ Werner et al.,⁸⁷ and Wan et al.⁸⁸ include Ni- d_x^{2} - y^{2} and Ni-

 d_z^2 orbitals. These types of two-orbital models are aimed to study the competition of high spin S = 1 doublon and low spin S = 0 singlet when the system is hole doped.⁸⁹ Some people construct three-orbital models. Wu et al.⁹⁰ include Ni- d_x^2 , Nd- d_{xy} , and $Nd-d_z^2$ orbitals. This model is further used to calculate the spin susceptibility and robust *d*-wave pairing symmetry in Nd_{1-x}Sr_xNiO₂. Nomura et al.⁹¹ include Ni- $d_{x^2-y^2}^{2}$ orbital, $R-d_z^2$ orbital, and a bonding orbital made from interstitial-s orbital in the Nd layer and the Nd $5d_{xy}$ orbital, which is used to study the metallic screening effects of the Nd-layer states on the Hubbard U between Ni- $d_{x^2-y^2}$ electrons. Gao et al.⁹² construct a general four-orbital model which consists of two Ni-d orbitals and two R-d orbitals. The model is used to calculate the topological property of the Fermi surface. Jiang et al.⁹³ use a tight-binding model that consists of five Ni-*d* orbitals and five *R*-*d* orbitals to comprehensively study the hybridization effects between Ni-d and R-d orbitals. Jiang et al. also highlight the f orbital of Nd hybridizes with Ni- $d_{x^2-y^2}$, which is a non-negligible ingredient for transport and even high-temperature superconductivity. Botana et al.,⁹⁴ Lechermann,⁹⁵ and Karp et al.⁹⁶ consider more orbitals (including Ndd, Ni-d, and O-p states) in the modeling of NdNiO₂ with the interaction applied to Ni-d orbitals and make a comparison to infinite-layer cuprates. Botana et al.⁹⁴ extract longer-range hopping parameters and the eg energy splitting. Lechermann⁹⁵ studies hybridization and doping effects. Karp et al.⁹⁶ calculate the phase diagram and estimate the magnetic transition temperature.

Sakakibara et al.⁹⁷ made the first-principles calculation in LaNiO₂, modeled by seven orbitals constituted of five Ni 3*d* orbitals $(3d_x^2 - y^2, 3d_z^2, 3d_{xz}, 3d_{yz}, 3d_{xy})$ and two

La 5*d* orbitals $(5d_{xy}, 5d_z^2)$. Figure 3A shows the first-principles band structure of LaNiO₂, superposed by Wannier-orbital weight. The corresponding Fermi surfaces at $k_z = 0$ and $k_z = \pi$ planes are also plotted both for parent phase (solid lines) and 20% hole doping (dashed lines). The main Fermi surface in the system named by α is constructed from Ni $3d_{x^{2}-y^{2}}$ orbital which plays the dominant role in the low-lying energy of the system. It displays a van Hove feature evolving from the $k_z = 0$ cut to the $k_z = \pi$ cut with the evolution from a hole pocket around the M point in the $k_z = 0$ plane to an electron pocket around the Z point in the $k_z = 0$ plane. One can also see two small electronlike pockets β and γ around the Γ and A points which are contributed mainly from Laderived orbitals. These self-doping bands are crucially originated from the hybridization between Ni 3d and La 5d orbitals. More specifically, β pocket around the Γ point has the mixture of La $5d_z^2$ and Ni $3d_z^2$ while γ pocket around the A point has the mixture of La $5d_{xy}$ and Ni $3d_{xz/yz}$. The similar band structure of NdNiO₂ can be obtained in density functional theory (DFT),⁹⁵ as shown in Figure 3B. With 20% hole doping, both β and γ pockets around the Γ and A points will diminish. However, the β pocket in LaNiO₂ disappears almost completely and it still exists in NdNiO₂, leaving a smaller γ pocket around the A point in both compounds.

To conclude, for the mother compound, a small amount of holes are self-doped into the Ni $3d_{x^{2}-y^{2}}$ orbital due to the presence of electron pockets. These electron pockets may have relevance to the metallic behavior observed experimentally, while the electronic state of the $d_{x^{2}-y^{2}}$ band with a hole self doping may be close to that of the heavily underdoped cuprates with no magnetism or superconductivity.⁹⁸⁻¹⁰² Furthermore, the superconductivity in thin films of $Nd_{1-x}Sr_xNiO_2$ may share some similarities like that of the single-orbital cuprates, while more distinctions are expectable, providing a new fascinating platform on the research of unconventional correlated superconducting materials.

3. Transport Measurements and Phase Diagram

Considering the difficulty in synthesizing the high quality superconducting nickelate thin films, we just make a brief review on the transport data and the resultant phase diagram. Li et al.¹⁰³ have made a detailed study on resistivity and Hall effect measurements on the typical system of Nd_{1-x}Sr_xNiO₂ infinite layers. Figure 4A displays the temperature-dependent in-plane resistivity ρ_{xx} across the doping series. The films with x = 0.15, 0.175, 0.2, and 0.225 show varying T_c , while for x = 0, 0.1, 0.125, and 0.25, a weakly insulating phase emerges at low temperatures, as shown in the upper panel of Figure 4B. These data indicate a superconducting dome that is similar to holedoped cuprates^{104,105} in the lower panel, but approximately half as wide in the doping regime. Furthermore, an approximately linear T dependence of ρ_{xx} is observed across a wide temperature range above T_{c} , similar to that found in cuprates (known as the "strange metal" phase¹⁰⁶⁻¹⁰⁸) and other strongly correlated systems, suggesting a similar possible origin for $\rho_{xx}(T)$ despite different underlying electronic structures.¹⁰⁹ As for the noticeable upturn in $\rho_{xx}(T)$ for nonsuperconducting compositions (x = 0, 0.1, 0.125, and 0.25), it is not simply identified as weak localization. Also, the lack of strongly insulating behavior has already been widely reported for the undoped

compounds.⁴⁶ It can be possibly attributed to the self-doping bands and Kondo effect. They further find that the "overdoped" regime does not appear to approach the Fermi liquid ending point commonly understood in the hole-doped cuprates.¹¹⁰⁻¹¹³ Overall, the relevance of "hole doping" remains an open question for Nd_{1-x}Sr_xNiO₂. They also measure the evolution of the normal state Hall effect on this series of samples. Figure 4C shows that $R_H(20 \text{ K})$ monotonically increases from negative to positive values, crossing zero between x = 0.175 and 0.2. While in $La_{2-x}Sr_xCuO_4$, R_H was found to be large and positive in the undoped case, and systematically varied as $\sim 1/x$ with initial doping.^{104,114} The distinctive doping dependence of R_H in the nickelates is clearly inconsistent with single-band hole doping. A simple explanation can be considered is a two-band model with both electron-like and hole-like Fermi surfaces. With increasing hole doping, a predominantly electron-like Hall effect will undergo a transition to a hole-like one, followed by the reduced Fermi level. This two-band picture is well corroborated by many recent electronic structure calculations, which are discussed in detail in the former section. The general consensus is that band structures for NdNiO₂ is the presence of a large hole pocket with Ni $3d_{x^{2}-y^{2}}^{2}$ character near the $k_z=0$ cut, and two electron pockets with the dominant characters of Nd $5d_{xy}$ and $5d_z^2$ orbitals.

Additionally, it can be noted that bulk samples with the same Nd-112 structure and proper Sr-doping as well as Sm_{0.8}Sr_{0.2}NiO₂ have been made by some of us,^{115,116} but no superconductivity is observed, as shown in Figure 4D. The absence of superconductivity in bulk samples has recently been repeated by another group.¹¹⁷ In addition, the bulk samples of Nd1-xSr_xNiO exhibit very strong insulator-like behavior even under a pressure up to 50.2 GPa. It was argued that the absence of superconductivity in bulk samples may be induced by the heavy deficiency of Ni, or due to the significant influence of physical properties by the subtle change of the structure and doping level between the bulk and film samples. The Ni deficiency can either strongly lower down the hole doping or act as strong scattering centers which localize the mobile electrons and thus diminish superconductivity. It seems to be physically unreasonable of attributing the absence of superconductivity in bulk samples to intercalating extra hydrogen,¹¹⁸ since both the superconducting thin films and the bulk samples are treated with CaH₂ in exactly the same way. Furthermore, we also successfully synthesize 112 phase using a non-hydrogen reducing medium zirconium, and find that although the 112 phase has a better crystallinity, the insulating behavior seems to be even stronger, and superconductivity remains absent. Despite a lot of challenge, it is still worth to have more efforts to figure out the unsettled issue.

SPIN CONFIGURATIONS AND MAGNETIC EXCITATIONS

As we know, the parent phase of cuprates is depicted as a charge transfer insulator with an AF order,¹¹⁹⁻¹²² where the Cu²⁺ ions have one active $d_{x^2-y^2}^2$ orbital hybridized with the *p* orbitals of the neighboring in-plane oxygens.^{123,124} Upon hole doping, due to the negative charge-transfer gap, the holes predominantly go to the O-*p* orbitals. Thus it will give rise to the spin configuration of $3d^9$ Cu²⁺, surrounding by a

ligand hole on oxygen. This is the formation of Zhang-Rice singlets.⁶² In inelastic neuron scattering measurements, a square-shaped continuum of excitations peaked at incommensurate positions, as well as an 'hour glass' shape of the magnetic dispersions in the superconducting state of cuprates has been extensively observed.¹²⁵⁻¹²⁸ These excitations are regarded as a general property of cuprates, and a promising candidate for magnetic mediated electron pairing. Moreover, when revisiting the phase diagrams of temperature versus doping level both in cuprates and FeSC, we can find that the occurrence of superconductivity is intimately correlated with the disappearance of AF long-range order and the AF fluctuations.¹²⁹ As a result, it may lead to the unconventional pairing state of *d* wave in cuprates¹³⁰ and *s*[±] in FeSC.¹³¹ Accordingly, it is highly desirable to address the spin configurations and magnetic excitations in nickle based superconductors.

1. Competition Between High Spin and Low Spin States

In nickelates, the charge-transfer energy is much larger so one may expect Ni²⁺ to have the dominant holes residing on the Ni site, rather than in the O-*p* band. As depicted in Figure 5A, in a square lattice environment, the *e*_g states may be energetically arranged in two different ways, which depends on the limit whether the Hund's rule coupling is larger than the crystal-field splitting between the two *e*_g orbitals. For high spin (HS) state, the electron from the d_z^2 orbital is removed, in which case the resultant configuration is $(t_{2g})^6 (d_z^2)^1 (d_x^2 - y^2)^1$ with S = 1; For low spin (LS) state, the electron from the $d_x^2 - y^2$ orbital is removed, in which case the configuration is $(t_{2g})^6$ $(d_z^2)^2$ with S = 0. Concerning that the Ni²⁺ ions are commonly found to be spin-triplet state in most of the nickel compounds, it has recently been argued in several theoretical works^{132,133} that hole-doping $Nd_{1-x}Sr_xNiO_2$ should produce Ni^{2+} with spin S = 1. Based on the HS state, Zhang et al.⁸⁶ propose a variant of the *t-J* model and find two distinct mechanisms for *d*-wave superconductivity. However, Jiang et al.¹³⁴ first point out that the S = 1 state may be incompatible with robust superconductivity, and a number of many-body calculations using LDA and dynamical mean field theory (DMFT) pointed to the formation of intraorbital singlets.^{95,96} Krishna et al.¹³⁵ find that from the first-principles calculations of explicit Sr doping in $RNiO_2$ (R = La, Nd) supercells, a LS state is favored. From experimental measurements, Rossi et al.¹³⁶ use a combination of high-resolution XAS and RIXS and find that doped holes are primarily introduced in the Ni $3d_{x^{2}-y^{2}}$ Hubbard band in a low-spin configuration. Wan et al.⁸⁸ discuss the solutions of an effective two-band model including Ni-3 d_x^2 -y²/Ni-3 d_z^2 orbitals on the basis of dynamical mean field theory. As shown in Figure 5B, whether an S = 0 or 1 state emerges depends on a precise value of the intra-atomic Hund's coupling J_H in the vicinity of its commonly accepted range of values 0.5-1 eV. Until now, we cannot make a definite conclusion about whether the S = 0 or 1 scenario is realized for doped nickelates. The key issue is how to extract the real strength of Hund's coupling in the system. Therefore, the spin state of Ni²⁺ in hole-doping Nd_{1-x}Sr_xNiO₂ remains highly debatable and worthy of more attention.

2. AF Magnetic Excitation

Most intriguingly, one key experimental observation for the infinite-layer NdNiO₂ is that its resistivity exhibits a minimum at about 70 K and an upturn at a lower temperature. At the same time the Hall coefficient drops towards a large value, signaling the loss of charge carriers. More interestingly, no long range magnetic order has been observed in powder neutron diffraction on LaNiO₂ and NdNiO₂ when temperature is lowered down to 5 K and 1.7 K, respectively.^{37,38,80} This greatly challenges the existing theories, since it is generally believed that magnetism is essential for the emergence of unconventional superconductivity. Therefore, it is highly desirable to study the magnetic properties of undoped parent NdNiO₂ and elucidate its experimental indications.

From theoretical aspects, Gu et al.¹³⁷ find that the hybridization between Ni- d_x^2 . y^2 orbital and itinerant electrons in *R*NiO₂ is substantially stronger than previously thought. Because of that, Ni local moment is screened by itinerant electrons and the critical U_{Ni} for long-range magnetic ordering is increased. Liu et al.¹³⁸ present a firstprinciples calculation for the electronic and magnetic structure of undoped parent NdNiO₂. By taking relevant interaction strength found experimentally into account, they found that the antiferromagnetic with (π , π , π) vector in NdNiO₂ is a compensated bad metal with small Fermi pockets. In Figure 5C, the white ball represents Ni site with local moment and the four exchange coupling parameters are indicated by the blue arrows. The calculated exchange coupling parameters as a function of Hubbard U are shown in Figure 5D. One can get that the estimated magnetic exchange interaction is around $J_1 \sim 10$ meV, $J_2 \sim 10$ meV, $J_3 \sim -13$ meV, $J_4 \sim 0$ meV. This indicates that effective exchange interactions in NdNiO₂ are about one-order smaller than those of cuprates ~112 meV.¹³⁹⁻¹⁴¹ Also it results in a relative weaker magnetic ordering and lower Neel temperature T_N in NdNiO₂, compared with cuprates. Furthermore, the infinite-layer nickelate is believed to be a worse metal compared to elemental nickel with Hubbard U about 3 eV,¹⁴² which can be considered as a lower boundary of U. The Coulomb interaction in infinite-layer nickelates should be smaller than that in the chargetransfer insulator NiO with U about 8 eV,¹⁴³ which can be considered as an upper boundary of U. Therefore, a reasonable value of U in NdNiO₂ can be estimated around 5-6 eV. As shown in Figure 5E, there could exist a transition from normal metal to bad AFM metal around $T_N \sim 70-90$ K, which provides a plausible understanding of minimum of resistivity and Hall coefficient drop in infinite-layer NdNiO₂.

From experimental aspects, Cui et al.¹⁴⁴ report the ¹H NMR measurements on powdered Nd_{0.85}Sr_{0.15}NiO₂ samples by taking advantage of the enriched proton concentration after hydrogen annealing. The spin-lattice relaxation rate T_1^{-1} is a sensitive probe of low-energy spin fluctuations.^{145,146} The temperatures dependent ${}^{1}T_1^{-1}$ under various fields is plotted in Figure 6A. From 2 K, the ${}^{1}T_1^{-1}$ first increases dramatically, then forms a peaked feature at $T \sim 40$ K, finally flattens out at temperatures above 100 K. This peak feature is also demonstrated by the spinrecovery curve for the T_1 as shown in the inset of Figure 6A, where the spin recovers more rapidly at 40 K than that at 200 K and 10 K. A sharp peak in ${}^{1}T_1^{-1}$ is usually a signature of magnetic phase transition, while the broad one at about 40 K suggests the onset of a short-range glassy anti-magnetic order in bulk Nd_{0.85}Sr_{0.15}NiO₂, which is similar to underdoped cuprate superconductor.¹⁴⁷ Furthermore, the plot of a log-log scale is shown in Figure 6B. Below 40 K, ${}^{1}T_{1}{}^{-1} \propto T^{\alpha}$, following a power-law behavior with a low power-law exponent α = 2, much smaller than that caused by AF spin wave excitations ($\alpha = 5$).¹⁴⁸ This indicates the onset of low-energy spin fluctuations and remaining spin excitations extending to much higher temperatures. The finding of strong AF fluctuations reveals the strong electron correlations in bulk Nd_{0.85}Sr_{0.15}NiO₂ and pave the way for understanding the relationship between magnetism and superconductivity in nickelates. Lu et al.¹⁴⁹ measure the dispersion of magnetic excitations in undoped NdNiO₂ by using RIXS at the Ni L₃-edge. Figure 6C plots a summary of fitted magnetic mode energy ε (filled red circles) and damping factor γ (empty red circles) versus in-plane momentum transfers $q_{//}$ along high-symmetry directions. NdNiO₂ possesses a branch of dispersive excitations with a bandwidth of approximately 200 meV, which can be fitted to the linear spin wave theory of a twodimensional antiferromagnetic Heisenberg model. The significant damping and rather constant γ_q of these modes indicates the rare-earth itinerant electrons play a role here, which are highly coupled to Ni-3*d* orbitals.

To reconcile the discrepancy between the observed paramagnetic metallic state (only the remaining AF excitations) of RNiO₂ and theoretically predicted AF transition nearby 90 K, one should be noticed that the estimation of Neel temperature in Figure 5E does not take the influence of conduction electrons into account. Considering the strong coupling between Ni- d_x^2 - y^2 and itinerant electrons originated from Nd 5*d* orbitals, it will screen the Ni local moment as in Kondo systems and increase the critical value of U_{Ni} that is necessary to induce long-range magnetic ordering. As a result, the local magnetic AF ordering below the Neel temperature should be very weak, which may be hard to be visualized in the magnetic related measurements, such as NMR and neutron scattering. Instead, only the remaining AF fluctuations can be detected.

SUPERCONDUCTING STATE

The foregoing sections are mainly focused on the electronic structures and magnetic excitations of normal state in *R*NiO₂, now we will turn to discussing about the superconducting properties of this newly discovered superconducting nickelate Nd_{1-x}Sr_xNiO₂ thin film, including upper critical field, superconducting gap and possible pairing symmetries.

1. Isotropic Pauli-Limited Pairing State

As we know, in most superconductors,¹⁵⁰ the superconducting gap (Δ) and the pairing strength may be linked to the upper critical field H_{c2} via the Pippard relation ξ = $\hbar v_F/\pi \Delta$ and $\mu_0 H_{c2} = \Phi_0/2\pi\xi^2$ (orbital depairing). Here, ξ is the coherence length, v_F is the Fermi velocity, and Φ_0 is the flux quantum. However, in a few superconductors, Cooper pairs can be broken mainly due to the Zeeman-split effect,¹⁵¹ and thus the upper critical field is dominated by Pauli paramagnetic limit $\mu_0 H_P = \sqrt{2\Delta/g\mu_B}$. Here μ_B is the Bohr magneton, and g is the Landé factor. Therefore, it is worthy measuring the upper critical field to obtain the information of the pairing strength for this new superconducting system. More generally, Nd_{1-x}Sr_xNiO₂ system can be regarded as layered superconductor, in which case one may naturally wonder whether there is some anisotropy in $\Gamma = H_{c2/l}/H_{c2\perp}$, where $H_{c2/l}$ and $H_{c2\perp}$ represent the upper critical fields when it is along the ab plane and the crystal c-axis direction, respectively. The case for the nickelates is a priori interesting: although it shares the same crystal structure as infinite-layer cuprates, calculations indicate that both a quasi-2D hole band and three-dimensional electron bands are present in the nickelates for a broad range of electron interactions.^{64,94} The relative importance of these bands is a subject of much interest with respect to the superconducting state. Moreover, the reported Nd_{1-x}Sr_xNiO₂ thin film can be synthesized as thin as only about 10 nm,¹⁵² thus providing a new system to explore longstanding debates on the role of dimensionality for superconductivity.

Xiang et al.¹⁵³ extract $H_{c2//}(T)$ and $H_{c2\perp}(T)$ from $\rho(T)$ curves under different magnetic fields on Nd_{0.8}Sr_{0.2}NiO₂ thin films, by using two different criteria of 95% $\rho_n(T)$ and 98% $\rho_n(T)$, where $\rho_n(T)$ is the linear extrapolation of the normal-state resistivity. Since the normal-state residual resistivity is large for this film, they attempt to use the Werthamer, Helfand and Hohenberg (WHH) theory¹⁵¹ in a dirty limit for a superconductor with a single *s*-wave gap to fit the data, as shown in Figure 7A. They give several innovative experimental facts, (i) the Maki parameter α ranges from 13 to 42, when the magnetic field is applied within ab plane or along c-axis and under different criteria. The obtained very large α here is very rare, even much larger than that in the most well-known Pauli limited systems, such as heavy-fermion and organic superconductors.¹⁵⁴⁻¹⁶⁰ Meanwhile, a very large value of α indicates the possible existence of the Fulde–Ferrell–Larkin–Ovchinnikov (FFLO) state in the high-magneticfield region at low temperatures.¹⁶¹⁻¹⁶³ Since the FFLO state is fragile in the presence of disorders,^{157,164} the existence of this state in the Nd_{1-x}Sr_xNiO₂ thin film requires further investigation via high-magnetic-field experiments; (ii) the value of Γ approaches to 1 when the temperature is well below T_c , namely the very small anisotropy between ξ_{ab} and ξ_c (equivalent to the effective mass ratio of $m_c^{1/2}/m_{ab}^{1/2}$). This provides strong evidence that the existence of two 3D electron pockets makes the electronic structures more isotropic, when compared to the only one single band of quasi 2D Ni $3d_x^2 \cdot y^2$; (iii) $H_0(T)$ values are determined using the criteria 0.1% $\rho_n(T)$ and 1% $\rho_n(T)$, in order to extract the irreversibility field of the thin film.

Wang et al.¹⁶⁵ use similar measurements to probe the anisotropy in Nd_{0.775}Sr_{0.225}NiO₂ with a slightly lower *T*_c. Figure 7B plots superconducting *H*_{c2}-*T* phase diagrams for magnetic fields along the c-axis and in the ab plane, including many intriguing phenomena. (i) The key observation is a *T*-linear dependence of *H*_{c2⊥} and a $(T_c - T)^{1/2}$ dependence of *H*_{c2/1}. First of all, they rule out the possibility of 2D superconductivity. The main reason is that they deduce a thickness to be 2.3-3 times larger than the observed one, if adopting the linearized Ginzburg–Landau model of 2D superconductor.¹⁶⁶ Another plausible origin is that a Pauli limited superconductor can also give a $(T_c - T)^{1/2}$ dependence of *H*_{c2/1};¹⁶⁷⁻¹⁶⁹ (ii) high values of Maki parameter α for both orientations, which indicates the strong presence of the paramagnetic pairing breaking effect; (iii) high values of α suggests possible existence of FFLO state at low

temperatures and high magnetic fields, which seems to be consistent with the upturn of H_{c2} data below 4 K. However, the fact that the film lies in the dirty limit is inconsistent with anticipated expectations. The upturn of $H_{c2}(T)$ could indicate the occurrence of two-band superconductivity.¹⁷⁰

To draw a conclusion about the magnetotransport measurements of the two works above, they both point out the isotropic Pauli limited superconductivity with unconventional pairing in the newly found nickelate superconducting film. This provides strong evidence that two small 3D electronlike pockets β and γ contributed mainly from Nd-derived orbitals play a non-negligible role here. In addition, a very large value of Maki parameter α indicates possible existence of the very interesting FFLO state in the high-magnetic-field region at low temperatures under the condition that the system can be pushed into a clean limit.¹⁵⁷

2. Single Particle Tunneling Spectrum Measurement

Concerning the pairing mechanism of nickel based 112 systems, the core issue is to know the superconducting gap function which measures the pairing interaction of the two electrons of a Cooper pair. However, the research is very rare on physical properties of this material, especially for APERS and STM measurements. Therefore, it is urgent to conduct spectroscopic measurements to directly determine the gap structure. In this section, we introduce the first investigation of single particle tunneling measurements on the superconducting Nd_{1-x}Sr_xNiO₂ thin films.¹⁷¹ Figure 8A shows the surface of the film just after annealing by the soft-chemistry method. One can see that the surface is not atomically flat showing a roughness of about 1~2 nm. This large roughness may be induced by a drastic reaction of the 113 film with hydrogen during the post-annealing process. However, if we take a long time vacuum annealing (at about 180 °C in a vacuum of 10⁻⁹ torr for 12 h) on the film with this type of rough surface, some areas of the surface show layer-by-layer structure with terraces, a typical surface morphology is shown in Figure 8D. Now the roughness becomes much smaller, in which case the tip can have a better stabilization during the tunneling process. We have conducted measurements of scanning tunneling spectroscopy (STS) on the surfaces with these two different morphologies, one is called as rough surface, another one is called as smoother surface. We find that the superconducting spectra predominantly show two types of features on the rough surfaces. One type shows a typical V-shape feature, which is shown in Figure 8B. By doing the Dynes model fitting,^{172,173} as displayed by the red curve, we find that the spectrum can be nicely fitted with a *d*-wave gap of Δ = 3.9cos2 θ (meV). The other one shows a full gap feature plotted in Figure 8C, with a Dynes fitting of Δ = 2.35(0.85+0.15cos4 θ) (meV). A slight anisotropy (about 15% weight of the differential conductivity) is added to the gap function in order to have a good fit. This may suggest that at least one of the bands is fully gapped. On the smoother surface, we find dominant V-shape spectra as shown in Figure 8E. It needs to be emphasized that, this type of full gap is hardly observed on the smoother surface. Instead, we can easily observe a mixture of the two-gap features on the spectra, as shown in Figure 8F. The Dynes fitting is $\Delta_1 = 5.3(0.8\cos 2\theta + 0.2\cos 6\theta)$ (meV), taking a dominant weight of $p_1 = 85\%$ and $\Delta_2 = 2$ meV.

Furthermore, one can note that the topographic image in Figure 8A shows strong roughness, which provides the possibility for the STM tip to detect tunneling behavior along different directions at different positions. This may give us the advantage to detect the superconducting gap features derived from different bands, which could be the reason for us to see two distinct gap structures at different positions.^{174,175} The same situation occurs in the STM measurements of MgB₂ bulk and film.¹⁷⁶ The STM tip can detect the gap with a magnitude of about 7.1 meV on the σ -band on some grains, and can also measure the gap on the π -band with the value of 2.3 meV on other grains. However, as mentioned above, on the smoother surface, it is hard to observe a "clean" full gap feature. Most time the spectrum shows a mixture of the two and a robust Vshape feature appears near zero bias. This may be understood in the way that, now the tunneling current mainly goes along c-axis direction, with a reduced side tunneling component which would occur in the measurements on the rough surface at some locations. Based on above discussion and the multiband features in Nd_{1-x}Sr_xNiO₂, one may naturally conclude that the two kind of features on the measured spectra correspond to the gaps on different Fermi surfaces.

3. Robust D-Wave Pairing and Possible Explanations for Full Gap

Considering the common feature of V-shape spectra measured on superconducting thin films, we first discuss about the origin of the *d*-wave gap. It has been extensively demonstrated in many theoretical papers that $Nd_{1-x}Sr_xNiO_2$ system has a robust *d*-wave pairing, in both limits using weak-coupling approach of random

phase approximation (RPA) and strong coupling of *t*-*J* model. Wu et al.⁹⁰ find that, in all instances, the dominant pairing tendency is in the $d_{x^2-y^2}$ channel. In analogy with cuprates,^{12,130} pnictides,^{27,131} and heavy-fermion superconductors,^{177,178} superconductivity in the present compound is assumed to be mediated by spinfluctuation. Based on the multiorbital fluctuation exchange approximation, the effective pair interaction vertex $\Gamma(k,k')$ is determined by RPA susceptibility. By solving the dimensionless pairing strength functional, the largest pairing eigenvalue λ will lead to the highest transition temperature and its eigenfunction determines the symmetry of the gap.¹⁷⁹⁻¹⁸¹ Figure 9A displays the bare susceptibilities for n = 0.8 filling. The dominant peaks locate around the M and A points, indicating intrinsic antiferromagnetic fluctuations. The prominent features in the orbital-resolved susceptibility are that the peaks around *M* and *A* are mainly attributed to the Ni $d_{x^2-v^2}^2$ orbital, which will further promote the dominant $d_{x^2-y^2}$ -wave pairing state. As the effective low-energy interaction parameters remain undetermined for Nd_{1-x}Sr_xNiO₂, a large region of parameter space has been calculated within RPA calculations. The obtained pairing eigenvalues as a function of interaction strength U_{Ni} for n = 0.8 are displayed in Figure 9B. One can find that the $d_x^2 - v^2$ pairing state is dominant over other competing ones, for example for d_{xy} state. This is consistent with the fact that both the dominant density of states and pairing interactions reside on the Ni $d_{x^2-y^2}$ orbital.

The nickelate system seems to belong to the intermediate coupling one, it thus becomes important to resolve the pairing mechanism. From a strong-coupling perspective, concerning the nickelate system, the *t-J* model can be reduced to one

single Ni- $d_x^2 - y^2$ orbital for simplicity. Wu et al.⁹⁰ investigate the pairing state for an extended range of doping levels. Figure 9C plots the representative superconducting gap of the $d_x^2 - y^2$ pairing versus different dopings. It shows that there is a superconducting dome and the gap reaches the maximum at a doping of 0.1 hole/Ni. Moreover, the 3D gap function of the obtained $d_x^2 - y^2$ -wave pairing is displayed in Figure 9D at 0.2 hole doping, without considering the contribution of Nd orbitals. The main findings from a *t*-*J* model analysis are consistent with the RPA analysis.

Now it can be understood that the measured V-shape spectra featured a *d*-wave gap is mainly originated from the Ni- $3d_{x^2-y^2}^2$ orbital, however, several theoretical assumptions are proposed to explain the observed full gap. The first picture is that, this full gap may just simply reflect the gap function on the hybridized orbitals of the Ni $3d_z^2$, $3d_{xz,yz}$ mixed with the Nd $5d_z^2$, $5d_{xy}$, namely on the β and γ Fermi pockets. However, if we just simply follow the $d_{x^2-y^2}$ notation for the gaps in the whole momentum space, the nodal line will cut the two electron pockets, which is not consistent with our observation of a full gap. Adhikary et al.¹⁸² pointed out the orbitalselective superconductivity in a two-band model of infinite-layer nickelates. At the basis of the proposal, we can plot a cartoon picture for the Fermi surfaces and the gap structure on different cuts of k_z , as depicted in Figure 10. Concerning the inter-orbital Hubbard interaction between different orbitals, we expect not only a *d*-wave gap on the α pocket, but also full gaps on the β and γ ones with opposite gap signs. The latter is a bit like the s[±] pairing in many pnictides. This scenario is quite interesting, and tells that not only the intra-pocket interaction, but also the inter-pocket interaction plays an important role here, leading to the orbital selective pairing. The second one to interpret this full gap relies on a recent theoretical calculation about the doping dependent phase evolutions of the pairing symmetries.¹⁸³ This phase diagram was established based on the proposed picture of self-doped Mott insulator,⁸¹ which shows an evolution from a *d*-wave dominant region to an *s*-wave region with the intermediate phase of *d*+is wave. To satisfy this model, we need to postulate that the doping level is not homogeneous in the film, thus somewhere the system shows a *d*-wave gap, somewhere s-wave and somewhere a mixture of the two. This seems compatible with our results, however, according to our experience of MBE growth, the doping level of Sr may not vary too much in the deposition region (5×5 mm²) of the thin film, but rather the local clustering or reconstruction may give more influential effects. The third one suggests that the full gap of the tunneling spectrum may arise from the NiO2 terminated surface which has natural buckling planes of NiO₂.¹⁸⁴ This picture is also interesting, which can be checked out on a surface with atomically resolved morphology. The fourth one proposes that the experimental observation can be simply explained within a pairing scenario characterized by a $d_x^2 - v^2$ -wave gap structure with lowest harmonic on the Ni-band and higher-harmonics on the Nd-band.¹⁸⁵ This scenario can be tested in future STM experiments with improved sample quality where the position of STM tip with respect to the Nd_{1-x}Sr_xNiO₂ unit cell can be precisely determined. Last but not the least, the full gap feature may be just induced by the tunneling matrix problem. The symmetry of superconductor gap function refers to its transformation under crystal symmetry operations. In this general point of view, even

a *p*-wave or a time-reverse-symmetry breaking *d*-wave would also produce the spectrum with a full gap feature. Because the V-shape spectra have been widely observed in our experiment, we thus believe that the *d*-wave gap should be a dominant one. And this is consistent with many theoretical calculations.

Intuitively, the pairing form in Nd_{1-x}Sr_xNiO₂ may serve as a bridge between the cuprate and the FeSC. Because the former has a single band feature and only the intraorbital interaction as the driving force for pairing, leading to the *d*-wave gap; while the latter is a multiband system, one needs not only intra- but also the inter-orbital interaction for pairing, resulting in the orbital selective pairing and *s*-wave gaps with opposite signs on different Fermi pockets.¹⁸⁶⁻¹⁸⁹ At the moment, we don't know whether the gaps on the hybridized-orbital-derived β and γ pockets are really fully gapped, and whether these gaps have opposite signs. The direct experimental evidence of the *d*-wave gap on the α pocket is also lacking. To resolve this issue, we need to do further phase-referenced quasiparticle interference experiments¹⁹⁰⁻¹⁹³ on single-crystal samples when they are available, which has been conducted successfully in FeSC^{186,194-196} and cuprates.¹⁹⁷ Clearly, more efforts are desired in order to pin down the assignment of the superconducting gaps on different Fermi pockets.

OUTLOOK

The discovery of infinite-layer nickelate superconductor marks the new area in the field of superconductivity. Here we make a brief review in this fast-developing field, focusing mainly on the electronic structures, magnetic excitations and superconducting pairing. Meanwhile, we also point out both similarities and distinctions between nickelates and cuprates.

Firstly, *R*NiO₂ is definitely of multiorbital feature, different from the single-band cuprate system. Due to the hybridizations between Ni $3d_x^2-y^2$ and R 5*d* orbitals, a small amount of holes are self-doped into the Ni $3d_x^2-y^2$ orbital, forming a dominant Fermi pockets originated from Ni $3d_x^2-y^2$ orbital and two extra small electron pockets derived mostly from *R* 5*d* orbitals.

Secondly, the parent compound $RNiO_2$ locates in the regime of Mott insulator, one can naturally infer that the single occupied Ni $3d_x^2-y^2$ will easily form a local spin and AF long-range order. However, it shows no sign of any magnetic long-range order in the magnetic related measurements. Generally, the R 5*d* itinerant electrons can actively couple to Ni orbitals and screen the local spin of Ni, increasing the critical value of U_{Ni} that is necessary to induce long-range magnetic ordering. Moreover, upon hole doping, the spin configuration of Ni $3d^8$ may be energetically arranged in two different ways, which depends on the limit whether the Hund's rule coupling is dominant over the crystal-field splitting (high-spin state, HS) or the opposite situation (low-spin state, LS). It remains highly debatable and worthy of more attention.

Thirdly, Pauli limited superconductivity with a very large value of Maki parameter α has been found in Nd_{1-x}Sr_xNiO₂ superconducting film, indicating unconventional pairing in the system. The tunneling spectra on Nd_{1-x}Sr_xNiO₂ thin films show predominantly two types of features, one has a V-shape, another a full gap. The

measured V-shape spectra featuring a *d*-wave gap is the dominant pairing instability and is mainly originated from Ni- $3d_{x^2-y^2}^2$ orbital, which has been extensively demonstrated in many theoretical papers. Meanwhile, the full gap may have several possible explanations.

As for a future perspective, despite the discovery of superconductivity in all the three kinds of Nd, Pr, La based 112 systems, T_c is still too low compared to that of cuprates. Strictly speaking, nickelates may not be categorized into the family of high temperature superconductors for now. We need to find out the reason and make effort to increase T_c . Secondly, bulk samples with the same structure and proper doping have no trace of superconductivity. It remains very elusive and needs enduring efforts toward resolving the problem. Concerning the phase diagram, we need to focus on whether there are emergent intertwined orders just like that in cuprates, especially for the relationship between AF spin fluctuations and superconductivity. The direct experimental evidence of the *d*-wave gap on α pocket is also lacking. With the development of sample synthesis and continuous accumulation of experimental results, we will find out the answers to these challenging issues.

To conclude, at the moment, it is just the beginning of research on superconductivity in the nickelate system. The phenomena observed so far show some similarities with cuprates, but more are distinctions. Thus the nickelate system provides a new platform for exploring unconventional superconductivity. The establishment and understanding of superconductivity in nickelates will shed new light on resolving the elusive pairing mechanism in high-temperature superconductors.

REFERENCES

- Bednorz, J. G., and Müller K. A. (1986). Possible high T_c superconductivity in the Ba-La-Cu-O system. Z Physik B-Condensed Matter 64, 189.
- Wu, M. K., Ashburn, J. R., Torng, C. J., et al. (1987). Superconductivity at 93 K in a new mixed-phase Y-Ba-Cu-O compound system at ambient pressure. Phys. Rev. Lett. 58, 908.
- 3. Zhao, Z. X., Chen, L. Q., Yang, Q. S., et al. (1987). Superconductivity above liquid nitrogen temperature in Ba-Y-Cu oxides. Chinese Science Bulletin *32*, 412.
- McMillan, W. L. (1968). Transition temperature of strong-coupled superconductors. Phys. Rev. *167*, 331.
- 5. Sheng, Z. Z., and Hermann, A., M. (1988). Bulk superconductivity at 120 K in the Tl-Ca/Ba-Cu-O system. Nature *332*, 138.
- Hor, P. H., Meng, R. L., Wang, Y. Q., et al. (1987). Superconductivity above 90 K in the square-planar compound system ABa₂Cu₃O_{6+x} with A =Y, La, Nd, Sm, Eu, Gd, Ho, Er, and Lu. Phys. Rev. Lett. *58*, 1891.
- 7. Michel, C., Hervieu, M., Borel, M. M., et al. (1987). Superconductivity in the Bi-Sr-Cu-O System. Z. Phys. B-Condensed Matter 68, 421.
- Cava, R. J., Batlogg, B., van Dover, R. B., et al. (1987). Bulk superconductivity at 91 K in single-phase oxygen-deficient perovskite Ba₂YCu₃O_{9-δ}. Phys. Rev. Lett. 58, 1676.
- 9. Chu, C. W., Bechtold, L., Gao, L., et al. (1988). Superconductivity up to 114 K in the Bi-Al-Ca-Sr-Cu-O compound system without rare-earth elements. Phys. Rev. Lett. *60*, 941.
- 10. Schilling, A., Cantoni, M., Guo, J. D. et al. (1993). Superconductivity above 130 K in the Hg-Ba-Ca-Cu-O system. Nature *363*, 56.
- 11. Dagotto, E. (1994). Correlated electrons in high-temperature superconductors. Rev. Mod. Phys. *66*, 763.
- 12. Moriya, T., and Ueda, K. (2002). Spin fluctuations and high temperature superconductivity. Adv. in Phys. *49*, 555.
- 13. Fradkin, E., Kivelson, S. A., and Tranquada, J. M. (2015). Colloquium: Theory of intertwined orders in high temperature superconductors. Rev. Mod. Phys. *87*, 457.
- 14. Taillefer, L. (2010). Scattering and pairing in cuprate superconductors. Annu. Rev. Condens. Matter Phys. *1*, 51.
- 15. Sachdev, S. (2003). Colloquium: Order and quantum phase transitions in the cuprate superconductors. Rev. Mod. Phys. **75**, 913.
- 16. Yang, K. Y., Rice, T. M., and Zhang, F. C. (2006). Phenomenological theory of the pseudogap state. Phys. Rev. B **73**, 174501.
- 17. Keimer, B., Kivelson, S. A., Norman, M. R., et al. (2015). From quantum matter to high-temperature superconductivity in copper oxides. Nature *518*, 179.
- 18. Peli, S., Conte, S. D., Comin, R., et al. (2017). Mottness at finite doping and charge instabilities in cuprates. Nat. Phys. *13*, 806.
- 19. Kamihara, Y., Hiramatsu, H., Hirano, M., et al. (2006). Iron-based layered superconductor: LaOFeP. J. Ame. Chem. Soc. *128*, 10012.

- Kamihara, Y., Watanabe, T., Hirano, M., and Hosono, H. (2008). Iron-based layered superconductor La(O_{1-x}F_x)FeAs (x=0.05-0.12) with T_c=26 K. J. Ame. Chem. Soc. **130**, 3296.
- 21. Chen, X. H., Wu, T., Wu, G., et al. (2008). Superconductivity at 43 K in SmFeAsO_{1-x}F_x. Nature **453**,761.
- 22. Wen, H. H., Mu, G., Fang, L., et al. (2008). Superconductivity at 25 K in hole-doped (La1-xSrx)OFeAs. EPL **82**, 17009.
- 23. Ren, Z. A., Lu, W., Yang, J., et al. (2008). Superconductivity at 55K in iron-based Fdoped layered quaternary compound SmFeAsO_{1-x}F_x. Chin. Phys. Lett. **25**, 2215.
- 24. Gao, L., Xue, Y. Y., Chen, F., et al. (1994). Superconductivity up to 164 K in HgBa₂Ca_{m-1}Cu_mO_{2m+2+δ} (m=1, 2, and 3) under quasihydrostatic pressures, Phys. Rev. B **50**, 4260.
- 25. Wang, Q. Y., Li, Z., Zhang, W. H., et al. (2012). Interface-induced high-temperature superconductivity in single unit-cell FeSe films on SrTiO₃. Chin. Phys. Lett. **29**, 037402.
- 26. Anderson, P. W. (2016). Last words on the cuprates. Preprint at https://arxiv.org/abs/1612.03919.
- 27. Hosono, H., and Kuroki, K. (2015). Iron-based superconductors: Current status of materials and pairing mechanism. Physica C **514**, 399.
- 28. Maeno, Y., Hashimoto, H., Yoshida, K., et al. (1994). Superconductivity in a layered perovskite without copper. Nature **372**, 532.
- 29. Kim, Y. K., Sung, N. H., Denlinger, J. D., and Kim, B. J. (2016). Observation of a *d*-wave gap in electron-doped Sr₂IrO₄. Nat. Phys. *12*, 37.
- 30. Chaloupka, J., and Khaliullin, G. (2008). Orbital order and possible superconductivity in LaNiO₃/LaMO₃ superlattices. Phys. Rev. Lett. **100**, 016404.
- 31. Hansmann, P., Yang, X., Toschi, A., et al. (2009). Turning a nickelate Fermi surface into a cuprate-like one through heterostructuring. Phys. Rev. Lett. *103*, 016401.
- 32. Han, M. J., Wang, X., Marianetti, C. A., and Millis, A. J. (2011). Dynamical meanfield theory of nickelate superlattices. Phys. Rev. Lett. 107, 206804.
- 33. Cheong, S. W., Hwang, H. Y., Chen, C. H., et al. (1994). Charge-ordered states in $(La,Sr)_2NiO_4$ for hole concentrations $n_h = 1/3$ and 1/2. Phys. Rev. B, **49**, 7088.
- 34. Chen, C. H., Cheong, S. W., Cooper, A. S. (1993). Charge modulations in La_{2-x}Sr_xNiO_{4+y}: Ordering of polarons. Phys. Rev. Lett. **71**, 2461.
- 35. Lacorre, P. (1992). Passage from T-type to T'-type arrangement by reducing $R_4Ni_3O_{10}$ to $R_4Ni_3O_8$ (R = La, Pr, Nd). J Solid State Chem. **97**, 495.
- Poltavets, V. V., Lokshin, K. A., Dikmen, S., et al. (2006). La₃Ni₂O₆: A new double T'type nickelate with infinite Ni_{1+/2+}O₂ layers. J. Am. Chem. Soc. *128*, 9050.
- 37. Hayward, M. A., Green, M. A., Rosseinsky, M. J., et al. (1999). Sodium hydride as a powerful reducing agent for topotactic oxide deintercalation: synthesis and characterization of the nickel(I) oxide LaNiO₂. J. Am. Chem. Soc. **121**, 8843.
- 38. Hayward, M. A., and Rosseinsky, M. J. (2003). Synthesis of the infinite layer Ni(I) phase NdNiO_{2+x} by low temperature reduction of NdNiO₃ with sodium hydride. Solid State Sci. 5, 839.
- 39. Poltavets, V. V., Lokshin, K. A., Croft, M., et al. (2007). Crystal structures of Ln₄Ni₃O₈

(Ln = La, Nd) triple layer T'-type nickelates. Inorg. Chem. 46, 10887.

- 40. Zhang, J., Botana, A. S., Freeland, J. W., et al. (2017). Large orbital polarization in a metallic square-planar nickelate. Nat. Phys. *13*, 864.
- 41. Zhang, J., Chen, Y. S., Phelan. D., et al. (2016). Stacked charge stripes in the quasi-2D trilayer nickelate La₄Ni₃O₈. Proc. Natl. Acad. Sci. USA **113**, 8945.
- 42. Zhang, J., Pajerowski, D. M., Botana, A. S., et al. (2019). Spin stripe order in a square planar trilayer nickelate. Phys. Rev. Lett. *122*, 247201.
- 43. Li, H., Zhou, X., Nummy, T., et al. (2017). Fermiology and electron dynamics of trilayer nickelate La₄Ni₃O₁₀. Nat. Commun. *8*, 704.
- Levitz, P., Crespin, M., and Gatineau, L. (1983). Reduced forms of LaNiO₃ perovskite. Part 2. X-ray structure of LaNiO₂ and extended X-ray absorption fine structure study: Local environment of monovalent nickel. J. Chem. Soc. Faraday Trans. 2 79, 1195.
- 45. Anisimov, V. I., Bukhvalov, D., and Rice, T. M. (1999). Electronic structure of possible nickelate analogs to the cuprates. Phys. Rev. B **59**, 7901.
- 46. Li, D., Lee, K., Wang, B. Y., et al. (2019). Superconductivity in an infinite-layer nickelate. Nature **572**, 624.
- García-Muñoz, J. L., Suaaidi, M., Martínez-Lope, M. J., and Alonso, J. A. (1995). Influence of carrier injection on the metal-insulator transition in electron- and hole-doped *R*_{1-x}A_xNiO₃ perovskite. Phys. Rev. B *52*, 13563.
- 48. Cheong, S.-W., Hwang, H. Y., Batlogg, B., Cooper, A. S., and Canfield, P. C. (1994).
 Electron-hole doping of the metal-insulator transition compound *RE*NiO₃. Physica B *194*, 1087.
- 49. Torrance, J. B., Lacorre, P., Nazzal, A. I., et al. (1992). Systematic study of insulatormetal transitions in perovskites RNiO₃ (R =Pr, Nd, Sm, Eu) due to closing of chargetransfer gap. Phys. Rev. B 45, 8209.
- 50. Zeng, S. W., Yin, X. M., Li, C. J., et al. (2021). Observation of perfect diamagnetism and interfacial effect on the electronic structures in Nd_{0.8}Sr_{0.2}NiO₂ superconducting infinite layers. Preprint at https://arxiv.org/abs/2104.14195.
- 51. Osada, M., Wang, B. Y., Goodge, B. H., et al. (2020). A superconducting praseodymium nickelate with infinite layer structure. Nano Lett. *20*, 5735.
- 52. Osada, M., Wang, B. Y., Lee, K., et al. (2020). Phase diagram of infinite layer praseodymium nickelate $Pr_{1-x}Sr_xNiO_2$ thin films. Phys. Rev. Mater. **4**, 121801(R).
- 53. Zeng, S. W., Li, C. J., Chow, L. E., et al. (2021). Superconductivity in infinite-layer lanthanide nickelates. Preprint at https://arxiv.org/abs/2105.13492.
- 54. Osada, M., Wang, B. Y., Goodge, B. H., et al. (2021). Nickelate superconductivity without rare-earth magnetism: (La,Sr)NiO₂. Preprint at https://arxiv.org/abs/2105.13494.
- 55. Vaknin, D., Sinha, S. K., Moncton, D. E., et al. (1987). Antiferromagnetism in La₂CuO_{4-y}. Phys. Rev. Lett. *58*, 2802.
- 56. Rossat-Mignod, J., Regnault, L. P., Vettier, C., et al. (1991). Neutron scattering study of the YBa₂Cu₃O_{6+x} system. Physica C **185**, 86.
- 57. Pickett, W. E. (1989). Electronic structure of the high-temperature oxide superconductors. Rev. Mod. Phys. *61*, 433.

- 58. Armitage, N. P., Fournier, P., and Greene, R. L. (2010). Progress and perspectives on electron-doped cuprates. Rev. Mod. Phys. *82*, 2421.
- 59. Fradkin, E., and Kivelson, S. (2012). High-temperature superconductivity: ineluctable complexity. Nat. Phys. *8*, 864.
- 60. Lee, P. A., Nagaosa, N., and Wen, X. G. (2006). Doping a Mott insulator: Physics of high-temperature superconductivity. Rev. Mod. Phys. **78**, 17.
- 61. Hybertsen, M. S., Stechel, E. B., Schluter, M., et al. (1990). Renormalization from density-functional theory to strong-coupling models for electronic states in Cu-O materials. Phys. Rev. B **41**, 11068.
- 62. Zhang, F. C., and Rice, T. M. (1988). Effective Hamiltonian for the superconducting Cu oxides. Phys. Rev. B **37**, 3759.
- 63. Fernandes, R. M., and Chubukov, A. V. (2016). Low-energy microscopic models for iron-based superconductors: a review. Rep. Prog. Phys. *80*, 014503.
- Lee, K. W., and Pickett, W. E. (2004). Infinite-layer LaNiO₂: Ni¹⁺ is not Cu²⁺. Phys. Rev. B 70, 165109.
- 65. Bernardini, F., Demourgues, A., and Cano, A. (2021). Single-layer T'-type nickelates: Ni¹⁺ is Ni¹⁺. Phys. Rev. Mater. *5*, L061801.
- 66. Lang, Z. J., Jiang, R., and Ku, W. (2021). Strongly correlated doped hole carriers in the superconducting nickelates: Their location, local many-body state, and lowenergy effective Hamiltonian. Phys. Rev. B *103*, L180502.
- 67. Botana, A.S., Bernardini, F., and Cano, A. (2021). Nickelate Superconductors: An Ongoing Dialog between Theory and Experiments. J. Exp. Theor. Phys. *132*, 618.
- Pickett, W.E. (2021). The dawn of the nickel age of superconductivity. Nat. Rev. Phys.
 3, 7.
- 69. Zhou, T., Gao, Y., and Wang, Z. (2020). Spin excitations in nickelate superconductors. Sci. China Phys. Mech. Astron. *63*, 287412.
- 70. Norman, M. R. (2020). Entering the nickel age of superconductivity. Physics 13, 85.
- 71. Jin, H. S., Pickett, W. E., and Lee, K. W. (2020). Proposed ordering of textured spin singlets in a bulk infinite-layer nickelate Phys. Rev. Res. *2*, 033197.
- 72. Choi, M. Y., Pickett, W. E., and Lee, K. W. (2020). Fluctuation-frustrated flat band instabilities in NdNiO₂. Phys. Rev. Res. **2**, 033445.
- 73. Nica, E. M., Krishna, J., Yu, R., et al. (2020). Theoretical investigation of superconductivity in trilayer square-planar nickelates. Phys. Rev. B *102*, 020504(R).
- 74. Wang, Y., Kang, C. J., Miao, H., and Kotliar, G. (2020). Hund's metal physics: From SrNiO₂ to LaNiO₂. Phys. Rev. B **102**, 161118(R).
- 75. Zhang, Y., Lin, L. F., Hu, W., et al. (2020). Similarities and differences between nickelate and cuprate films grown on a SrTiO₃ substrate. Phys. Rev. B **102**, 195117.
- 76. Zaanen, J., Sawatzky, G. A., and Allen, J. W. (1985). Band gaps and electronic structure of transition-metal compounds. Phys. Rev. Lett. *55*, 418.
- 77. Goodge, B. H., Li, D., Lee, K., et al. (2021). Doping evolution of the Mott–Hubbard landscape in infinite-layer nickelates. PNAS *118*, e2007683118.
- 78. Hepting, M., Li, D., Jia, C. J., et al. (2020). Electronic structure of the parent compound of superconducting infinite-layer nickelates. Nat. Mater. *19*, 381.
- 79. Grioni, M., Goedkoop, J. B., Schoorl, R., et al. (1989). Studies of copper valence

states with Cu L₃ X-ray-absorption spectroscopy. Phys. Rev. B **39**, 1541.

- 80. Ikeda, A., Krockenberger, Y., Irie, H., et al. (2016). Direct observation of infinite NiO₂ planes in LaNiO₂ films. Appl. Phys. Express *9*, 061101.
- 81. Zhang, G. M., Yang, Y. F., and Zhang. F. C. (2020). Self-doped Mott insulator for parent compounds of nickelate superconductors. Phys. Rev. B **101**, 020501(R).
- 82. Boebinger, G. S., Ando, Y., Passner. A., et al. (1996). Insulator-to-metal crossover in the normal state of La_{2-x}Sr_xCuO₄ near optimum doping. Phys. Rev. Lett. **77**, 5417.
- 83. Hussey, N. E. (2008). Phenomenology of the normal state in-plane transport properties of high-*T*_c cuprates. J. Phys.: Condens. Matter *20*, 123201.
- 84. Kitatani, M., Si, L., Janson, O., et al. (2020). Nickelate superconductors—a renaissance of the one-band Hubbard model. npj Quantum Mater. *5*, 59.
- 85. Hu, L.-H., and Wu, C. (2019). Two-band model for magnetism and superconductivity in nickelates. Phys. Rev. Res. *1*, 032046.
- 86. Zhang, Y.-H., and Vishwanath, A. (2020). Type II t-J model in superconducting nickelate Nd_{1-x}Sr_xNiO₂. Phys. Rev. Res. **2**, 023112.
- 87. Werner, P., and Hoshino, S. (2020). Nickelate superconductors: multiorbital nature and spin freezing. Phys. Rev. B **101**, 41104.
- Wan, X., Ivanov, V., Resta, G., et al. (2021). Exchange interactions and sensitivity of the Ni two-hole spin state to Hund's coupling in doped NdNiO₂. Phys. Rev. B **103**, 075123.
- 89. Kang, C.-J., and Kotliar, G. (2021). Optical properties of the infinite-layer La_{1-x}Sr_xNiO₂ and hidden hund's physics. Phys. Rev. Lett. **126**, 127401.
- 90. Wu, X., Sante, D. D., Schwemmer, T., et al. (2020). Robust $d_{x^2-y^2}$ -wave superconductivity of infinite-layer nickelates. Phys. Rev. B **101**, 60504.
- 91. Nomura, Y., Hirayama, M., Tadano, T., et al. (2019). Formation of a two-dimensional single-component correlated electron system and band engineering in the nickelate superconductor NdNiO₂. Phys. Rev. B **100**, 205138.
- 92. Gao, J., Peng, S., Wang, Z., et al. (2021). Electronic structures and topological properties in nickelates *Ln*_{n+1}Ni_nO_{2n+2}. Natl. Sci. Rev. *8*, nwaa218.
- 93. Jiang, P., Si, L., Liao, Z., and Zhong, Z. (2019). Electronic structure of rare-earth infinite-layer RNiO₂(R = La, Nd). Phys. Rev. B **100**, 201106.
- 94. Botana, A., and Norman, M. (2020). Similarities and differences between LaNiO₂ and CaCuO₂ and implications for superconductivity. Phys. Rev. X **10**, 011024.
- 95. Lechermann, F. (2020). Late transition metal oxides with infinite-layer structure: Nickelates versus cuprates. Phys. Rev. B **101**, 81110.
- 96. Karp, J., Botana, A. S., Norman, M. R., et al. (2020). Many-body electronic structure of NdNiO₂ and CaCuO₂. Phys. Rev. X **10**, 021061.
- Sakakibara, H., Usui, Hidetomo, Suzuki, K., et al. (2019). Model construction and a possibility of cupratelike pairing in a new d⁹ nickelate superconductor (Nd,Sr)NiO₂. Phys. Rev. Lett. **125**, 077003.
- 98. Ando, Y., Lavrov, A. N., Komiya, S., et al. (2001). Mobility of the doped holes and the antiferromagnetic correlations in underdoped high- T_c cuprates Phys. Rev. Lett. **87**, 017001.
- 99. Hawthorn, D. G., Hill, R.W., Proust, C., et al. (2003). Field-induced thermal metal-to

insulator transition in underdoped La_{2-x}Sr_xCuO₄. Phys. Rev. Lett. 90, 197004.

- 100.Sutherland, M., Li, S. Y., Hawthorn, D. G., et al. (2005). Delocalized fermions in underdoped cuprate superconductors. Phys. Rev. Lett. *94*, 147004.
- 101. Rice, T. M., Yang, K. Y., Zhang, F. C., et al. (2011). A phenomenological theory of the anomalous pseudogap phase in underdoped cuprates. Rep. Prog. Phys. **75**, 016502.
- 102.Sebastian, S. E., Harrison, N., and Lonzarich, G. G. (2012). Towards resolution of the Fermi surface in underdoped high- T_c superconductors. Rep. Prog. Phys. **75**, 102501.
- 103.Li, D., Wang, B. Y., Lee, K., et al. (2020). Superconducting dome in Nd_{1-x}Sr_xNiO₂ infinite layer film. Phys. Rev. Lett. *125*, 027001.
- 104. Takagi, H., Ido, T., Ishibashi, S., et al. (1989). Superconductor-to nonsuperconductor transition in (La_{1-x}Sr_x)₂CuO₄ as investigated by transport and magnetic measurements. Phys. Rev. B **40**, 2254.
- 105.Ando, Y., Komiya, S., Segawa, K., et al. (2004). Electronic phase diagram of high-T_c cuprate superconductors from a mapping of the in-plane resistivity curvature. Phys. Rev. Lett. **93**, 267001.
- 106.Martin, S., Fiory, A. T., Fleming, R.M., Schneemeyer, L. F., and Waszczak, J. V. (1990). Normal-state transport properties of Bi_{2+x}Sr_{2-y}CuO_{6+δ} crystals. Phys. Rev. B **41**, 846.
- 107.Greene, R. L., Mandal, P. R., Poniatowski, N. R., and Sarkar, T. (2020). The strange metal state of the electron-doped cuprates. Annu. Rev. Condens. Matter Phys. 11, 213.
- 108.Hussey, N. E., Gordon-Moys, H., Kokalj, J., and McKenzie, R. H. (2012). Generic strange-metal behaviour of overdoped cuprates. J. Phys.: Conf. Ser. *449*, 012004.
- 109.Bruin, J. A. N., Sakai, H., Perry, R. S., and Mackenzie, A. P. (2013). Similarity of scattering rates in metals showing *T*-linear resistivity. Science *339*, 804.
- 110.Vignolle, B., Carrington, A., Cooper, R. A., et al. (2008). Quantum oscillations in an overdoped high-*T*_c superconductor. Nature *455*, 952.
- 111.Platé, M., Mottershead, J. D. F., Elfimov, I. S., et al. (2005). Fermi surface and quasiparticle excitations of overdoped $Tl_2Ba_2CuO_{6+\delta}$. Phys. Rev. Lett. **95**, 077001.
- 112.Wakimoto, S., Zhang, H., Yamada, K., et al. (2004). Direct relation between the low-energy spin excitations and superconductivity of overdoped high- T_c superconductors. Phys. Rev. Lett. **92**, 217004.
- 113. Tacon, M. L., Minola, M., Peets, D. C., et al. (2013). Dispersive spin excitations in highly overdoped cuprates revealed by resonant inelastic x-ray scattering. Phys. Rev. B **88**, 020501.
- 114.Ong, N. P., Wang, Z. Z., Clayhold, J., et al. (1987). Hall effect of La_{2-x}Sr_xCuO₄: Implications for the electronic structure in the normal state. Phys. Rev. B **35**, 8807(R).
- 115.Li, Q., He, C., Si, J., et al. (2020). Absence of superconductivity in bulk Nd_{1-x}Sr_xNiO₂. Commun. Mater. **1**, 16.
- 116.He, C., Ming, X., Li, Q., et al. (2021). Synthesis and physical properties of perovskite $Sm_{1-x}Sr_xNiO_3$ (x = 0, 0.2) and infinite-layer $Sm_{0.8}Sr_{0.2}NiO_2$ nickelates. J. Phys.: Condens. Matter. **33**, 265701.
- 117. Wang, B. X., Zheng, H., Krivyakina, E., et al. (2020). Synthesis and characterization

of bulk Nd_{1-x}Sr_xNiO₂ and Nd_{1-x}Sr_xNiO₃. Phys. Rev. Mater. 4, 084409.

- 118.Si, L., Xiao, W., Kaufmann, J., et al. (2020). Topotactic hydrogen in nickelate superconductors and akin infinite-layer oxides ABO₂. Phys. Rev. Lett. **124**, 166402.
- 119.Vaknin, D., Caignol, E., Davies, P. K., et al. (1989). Antiferromagnetism in (Ca_{0.85}Sr_{0.15})CuO₂, the parent of the cuprate family of superconducting compounds Phys. Rev. B **39**, 9122.
- 120.Varma, C. M., Littlewood, P. B., Schmitt-Rink, S., et al. (1989). Phenomenology of the normal state of Cu-O high-temperature superconductors. Phys. Rev. Lett. *63*, 1996.
- 121.Hussey, N. E., Takenaka, K., and Takagi, H. (2004). Universality of the Mott-Ioffe-Regel limit of metals. Phil. Mag. **84**, 2847.
- 122. Moskvin, A. S. (2011). True charge-transfer gap in parent insulating cuprates. Phys. Rev. B **84**, 075116.
- 123.Emery, V. J. (1987). Theory of high-*T*_c superconductivity in Oxides. Phys. Rev. Lett. *58*, 2794.
- 124.Imada, M. (1987). On the mechanism of high-T_c superconductivity. J. Phys. Soc. Jpn. *56*, 3793.
- 125.Arai, M., Nishijima, T., Endoh, Y., et al. (1999). Incommensurate spin dynamics of underdoped superconductor YBa₂Cu₃O_{6.7}. Phys. Rev. Lett. **83**, 608.
- 126.Bourges, P., Sidis, Y., Fong, H. F., et al. (2000). The spin excitation spectrum in superconducting YBa₂Cu₃O_{6.85}. Science **288**, 1234.
- 127.Hayden, S. M., Mook, H. A., Dai, P., et al. (2004). The structure of the high-energy spin excitations in a high-transition-temperature superconductor. Nature **429**, 531.
- 128.Tranquada, J. M., Woo, H., Perring, T. G., et al. (2004). Quantum magnetic excitations from stripes in copper oxide superconductors. Nature **429**, 534.
- 129.Scalapino, D. J. (2012). A common thread: The pairing interaction for unconventional superconductors. Rev. Mod. Phys. *84*, 1383.
- 130.Kuroki, K., and Arita, R. (2001). Possible high- T_c superconductivity mediated by antiferromagnetic spin fluctuations in systems with Fermi surface pockets Phys. Rev. B **64**, 024501.
- 131.Mazin, I. I., Singh, D. J., Johannes, M. D., and Du, M. H. (2008). Unconventional superconductivity with a sign reversal in the order parameter of LaFeAsO_{1-x}F_x. Phys. Rev. Lett. *101*, 057003.
- 132.Lechermann, F. (2020). Multiorbital processes rule the Nd_{1-x}Sr_xNiO₂ normal state. Phys. Rev. X **10**, 041002.
- 133.Petocchi, F., Christiansson, V., Nilsson, F., et al. (2020). Normal state of Nd_{1-x}Sr_xNiO₂ from self-consistent GW+EDMFT. Phys. Rev. X **10**, 041047.
- 134. Jiang, M., Berciu, M., and Sawatzky, G. A. (2020). Critical nature of the Ni spin state in doped NdNiO₂. Phys. Rev. Lett. *124*, 207004.
- 135.Krishna, J., LaBollita, H., Fumega, A. O., et al. (2020). Effects of Sr doping on the electronic and spin-state properties of infinite-layer nickelates: Nature of holes Phys. Rev. B **102**, 224506.
- 136.Rossi, M., Lu, H., Nag, A., et al. (2020). Orbital and spin character of doped carriers in infinite-layer nickelates. Preprint at https://arxiv.org/abs/2011.00595.

- 137.Gu, Y., Zhu, S., Wang X., et al. (2020). A substantial hybridization between correlated Ni-*d* orbital and itinerant electrons in infinite-layer nickelates. Commun. Phys. *3*, 84.
- 138.Liu, Z., Ren, Z., Zhu, W., et al. (2020). Electronic and magnetic structure of infinitelayer NdNiO2: trace of antiferromagnetic metal. npj Quant. Mater. *5*, 31.
- 139.Bourges, P., Casalta, H., Ivanov, A. S., and Petitgrand, D. (1997). Exchange coupling and spin susceptibility spectral weight in undoped monolayer cuprates. Phys. Rev. Lett. **79**, 4906.
- 140.Coldea, R., Hayden, S. M., Aeppli, G., et al. (2001). Spin waves and electronic interactions in La₂CuO₄. Phys. Rev. Lett. **86**, 5377.
- 141.Braicovich, L., Ament, L. J. P., Bisogni, V., et al. (2009). Dispersion of magnetic excitations in the cuprate La₂CuO₄ and CaCuO₂ compounds measured using resonant X-Ray scattering. Phys. Rev. Lett. **102**, 167401.
- 142. Aryasetiawan, F., Karlsson, K., Jepsen, O., and Schönberger, U. (2006). Calculations of Hubbard U from first-principles. Phys. Rev. B **74**, 125106.
- 143.Cococcioni, M., and de Gironcoli, S. (1966). Linear response approach to the calculation of the effective interaction parameters in the LDA + U method. Phys. Rev. B **17**, 1133.
- 144.Cui, Y., Li, C., Li, Q., et al. (2021). NMR evidence of antiferromagnetic spin fluctuations in Nd_{0.85}Sr_{0.15}NiO₂. Chin. Phys. Lett. *38*, 067401.
- 145.Moriya, T. (1963). The effect of electron-electron interaction on the nuclear spin relaxation in metals. J. Phys. Soc. Jpn. *18*, 516.
- 146.Rigamonti, A., Borsa, F., and Carretta, P. (1998). Basic aspects and main results of NMR-NQR spectroscopies in high-temperature superconductors. Rep. Prog. Phys. 61, 1367.
- 147.Kiefl R. F., Brewer J. H., Carolan J., Dosanjh P., et al. (1989). Muon-spin-rotation study of magnetism in La_{1.85}Sr_{0.15}CuO₄ and YBa₂Cu₃O_x below 90 mK. Phys. Rev. Lett. *63*, 2136.
- 148. Abragam, A. (1961). Principles of nuclear magnetism (Oxford:Oxford University Press).
- 149.Lu, H., Rossi, M., Nag, A., et al. (2021). Magnetic excitations in infinite-layer nickelates. Science **373**, 213.
- 150.Tinkham, M. (1996). Introduction to superconductivity 2nd edn (New York: McGraw-Hill, Inc).
- 151.Werthamer, N. R., Helfand, E., and Hohenberg, P. C. (1966). Temperature and ppurity dependence of the superconducting critical field, *H*c₂. III. Electron spin and spin-orbit effects. Phys. Rev. **147**, 295.
- 152.Lee, K., Goodge, B. H., Li, D., et al. (2020). Aspects of the synthesis of thin film superconducting infinite-layer nickelates. APL Mater. **8**, 041107.
- 153.Xiang, Y., Li, Q., Li., Y., et al. (2021). Physical properties revealed by transport measurements for superconducting Nd_{0.8}Sr_{0.2}NiO₂ thin films. Chin. Phys. Lett. **38**, 047401.
- 154.Bianchi, A., Movshovich, R., Capan, C., Pagliuso, P. G., and Sarrao, J. L. (2003). Possible Fulde-Ferrell-Larkin-Ovchinnikov superconducting state in CeCoIn₅. Phys.

Rev. Lett. **91**, 187004.

- 155.Radovan, H. A., Fortune, N. A., Murphy, T., P., et al. (2003). Magnetic enhancement of superconductivity from electron spin domains. Nature *425*, 51.
- 156.Kumagai, K., Saitoh, M., Oyaizu, T., et al. (2006). Fulde-Ferrell-Larkin-Ovchinnikov state in a perpendicular field of quasi-two-dimensional CeCoIn5. Phys. Rev. Lett. *97*, 227002.
- 157.Matsuda, Y., and Shimahara, H. (2007). Fulde-Ferrell-Larkin-Ovchinnikov state in heavy fermion superconductors. J. Phys. Soc. Jpn. **76**, 051005.
- 158.Agosta, C. C., Martin, C., Radovan, H. A., et al. (2006). Penetration depth studies of organic and heavy fermion superconductors in the Pauli paramagnetic limit. J. Phys. Chem. Solid. *67*, 586.
- 159.Singleton, J., Symington, J. A., Nam, M. S., et al. (2000). Observation of the Fulde-Ferrell-Larkin-Ovchinnikov state in the quasi-two-dimensional organic superconductor κ-(BEDT-TTF)₂Cu(NCS)₂(BEDT-TTF = bis(ethylene-dithio) tetrathiafulvalene). J. Phys.: Condens. Matter **12**, L641.
- 160.Mayaffre, H., Krämer, S., Horvatić, M., et al. (2014). Evidence of Andreev bound states as a hallmark of the FFLO phase in κ -(BEDT-TTF)₂Cu(NCS)₂. Nat. Phys. **10**, 928.
- 161.Fulde, P., and Ferrell, R. A. (1964). Superconductivity in a strong spin-exchange field. Phys. Rev. *135*, A550.
- 162.Larkin, A., and Ovchinnikov, Y., (1965). Nonuniform state of superconductors. Sov. Phys. JETP **20**,762.
- 163.Gurevich, A. (2010). Upper critical field and the Fulde-Ferrel-Larkin-Ovchinnikov transition in multiband superconductors. Phys. Rev. B **82**, 184504.
- 164.Agosta, C. C. (2018). Inhomogeneous Superconductivity in organic and related superconductors. Crystals *8*, 285.
- 165.Wang, B. Y., Li, D., Goodge, B. H., et al. (2021). Isotropic Pauli-limited superconductivity in the infinite-layer nickelate Nd_{0.775}Sr_{0.225}NiO₂. Nat. Phys. **17**, 473.
- 166.Harper, F. E., and Tinkham, M. (1968). The mixed state in superconducting thin films. Phys. Rev. **172**, 441.
- 167.Chandrasekhar, B. S. (1962). A note on the maximum critical field of high-field superconductors. Appl. Phys. Lett. 1, 7.
- 168.Clogston, A. M. (1962). Upper limit for the critical field in hard superconductors. Phys. Rev. Lett. *9*, 266.
- 169. Maki, K., and Tsuneto, T. (1964). Pauli paramagnetism and superconducting state. Prog. Theor. Phys. **31**, 945.
- 170.Gurevich, A. (2003). Enhancement of the upper critical field by nonmagnetic impurities in dirty two-gap superconductors. Phys. Rev. B **67**, 184515.
- 171.Gu, Q., Li, Y., Wan, S., et al. (2020). Single particle tunneling spectrum of superconducting Nd_{1-x}Sr_xNiO₂ thin films. Nat. Commun. *11*, 6027.
- 172.Dynes, R. C., Narayanamurti, V., and Garno, J. P. (1978). Direct measurement of quasiparticle-lifetime broadening in a strong-coupled superconductor. Phys. Rev. Lett. *41*, 1509.

- 173.Dynes, R. C., Garno, J. P., Hertel, G. B., and Orlando, T. P. (1984). Tunneling study of superconductivity near the metal-insulator transition. Phys. Rev. Lett. *53*, 2437.
- 174.Fischer, Ø., Kugler, M., Maggio-Aprile, I., and Berthod, C. (2007). Scanning tunneling spectroscopy of high-temperature superconductors. Rev. Mod. Phys. **79**, 353.
- 175.Hoffman, J. E. (2011). Spectroscopic scanning tunneling microscopy insights into Fe-based superconductors. Rep. Prog. Phys. **74**, 124513.
- 176. Iavarone, M., Karapetrov, G., Koshelev, A. E., et al. (2002). Two-band superconductivity in MgB₂. Phys. Rev. Lett. *89*, 187002.
- 177. Miyake, K., Schmitt-Rink, S., and Varma, C. M. (1986). Spin-fluctuation-mediated even-parity pairing in heavy-fermion superconductors. Phys. Rev. B **34**, 6554(R).
- 178.Takimoto, T., Hotta, T., and Ueda, K. (2003). Superconductivity in the orbital degenerate model for heavy fermion systems. J. Phys.: Condens. Matter **15**, S2087.
- 179.Hirschfeld, P. J. (2016). Using gap symmetry and structure to reveal the pairing mechanism in Fe-based superconductors. Comptes Rendus Physique **17**, 803.
- 180.Graser, S., Maier, T. A., Hirschfeld, P. J., and Scalapino, D. J. (2009). Neardegeneracy of several pairing channels in multiorbital models for the Fe pnictides. New J. Phys. **11**, 025016.
- 181.Suzuki, K., Usui, H., and Kuroki, K. (2011). Spin fluctuations and unconventional pairing in KFe₂As₂. Phys. Rev. B **84**, 144514.
- 182.Adhikary, P., Bandyopadhyay, S., Das, T., et al. (2020). Orbital-selective superconductivity in a two-band model of infinite-layer nickelates. Phys. Rev. B **102**, 100501(R).
- 183.Wang, Z., Zhang, G. M., Yang, Y., et al. (2020). Distinct pairing symmetries of superconductivity in infinite-layer nickelates. Phys. Rev. B *102*, 220501(R).
- 184.Wu, X., Jiang, K., Sante, D. D., et al. (2020). Surface s-wave superconductivity for oxide-terminated infinite-layer nickelates. Preprint at https://arxiv.org/abs/2008.06009.
- 185.Choubey, P., and Eremin, I. M. (2021). Electronic Theory for Scanning Tunneling Microscopy Spectra in Infinite-Layer Nickelate Superconductors. Preprint at https://arxiv.org/abs/2108.03916.
- 186.Sprau, P. O., Kostin, A., Kreisel, A., et al. (2017). Discovery of orbital-selective Cooper pairing in FeSe. Science **357**, 75.
- 187.Benfatto, L., Valenzuela, B., and Fanfarillo, L. (2018). Nematic pairing from orbitalselective spin fluctuations in FeSe. npj Quant. Mater. *3*, 56.
- 188.Kostin, A., Sprau, P. O., Kreisel, A., et al. (2018). Imaging orbital-selective quasiparticles in the Hund's metal state of FeSe. Nat. Mater. **17**, 869.
- 189.Kreisel, A., Andersen, B. M., Sprau, P. O., et al. (2017). Orbital selective pairing and gap structures of iron-based superconductors. Phys. Rev. B **95**, 174504.
- 190.Hirschfeld, P. J., Altenfeld, D., Eremin, I., and Mazin, I. I. (2015). Robust determination of the superconducting gap sign structure via quasiparticle interference. Phys. Rev. B 92, 184513.
- 191. Martiny, J. H. J., Kreisel, A., Hirschfeld, P. J., and Andersen, B. M. (2017). Robustness of a quasiparticle interference test for sign-changing gaps in multiband

superconductors. Phys. Rev. B 95, 184507.

- 192.Chi, S., Hardy, W. N., Liang, R., et al. (2017). Extracting phase information about the superconducting order parameter from defect bound states. Preprint at https://arxiv.org/abs/1710.09088.
- 193.Chi, S., Hardy, W. N., Liang, R., et al. (2017). Determination of the superconducting order parameter from defect bound state quasiparticle interference. Preprint at https://arxiv.org/abs/1710.09089.
- 194.Du, Z., Yang, X., Altenfeld, D., et al. (2018). Sign reversal of the order parameter in (Li_{1-x}Fe_x)OHFe_{1-y}Zn_ySe. Nat. Phys. *14*, 134.
- 195.Gu, Q., Tang, Q., Wan, S., et al. (2018). Sign-reversal superconducting gaps revealed by phase-referened quasiparticle interference of impurity induced bound states in (Li_{1-x}Fe_x)OHFe_{1-y}Zn_ySe. Phys. Rev. B **98**, 134503.
- 196.Chen, M., Tang, Q., Chen, X., et al. (2019). Direct visualization of sign-reversal s[±] superconducting gaps in FeTe_{0.55}Se_{0.45}. Phys. Rev. B **99**, 014507.
- 197.Gu, Q., Wan, S., Tang, Q., et al. (2019). Directly visualizing the sign change of *d*-wave superconducting gap in $Bi_2Sr_2CaCu_2O_{8+\delta}$ by phase-referenced quasiparticle interference. Nat. Commun. **10**, 1603.

ACKNOWLEDGENMETS

The authors are grateful to Harold Y. Hwang, A. Ariando, George A. Sawatzky, W. S. Lee, Fu-Chun Zhang, Kazuhiko Kuroki, Frank Lechermann, Xiangang Wan, Jinlong Yang, Weiqiang Yu, W. S. Lee, Ronny Thomale for useful discussions and some helps in wiring up this overview. This paper contains some of the published work from our group. We thank all the collaborators in those works. This work was supported by the National Key R&D Program of China (Grant nos. 2016YFA0300401 and 2016YFA0401704) and the National Natural Science Foundation of China (Grants:A0402/13001167, A0402/11774153, A0402/11534005, 1861161004, and A0402/11674164).

AUTHOR CONTRIBUTIONS

Q. G. and H. H. W wrote the manuscript. All authors read and approved the final manuscript.

DECLEARATION OF INTERESTS

The authors declare no competing interests.

LEAD CONTACT WEBSITES

https://sc.nju.edu.cn.

Figures

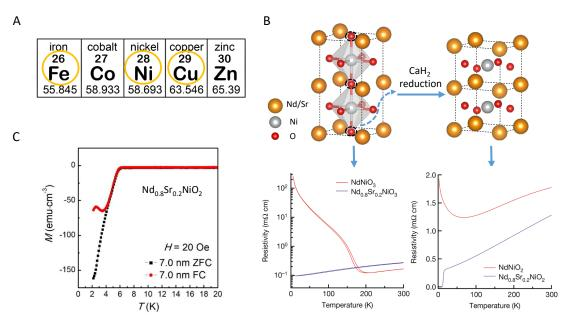


Figure 1. Discovery of superconductivity in nickelate Nd_{1-x}Sr_xNiO₂ thin films

(A) Some transition metals in the periodic table. Fe and Cu are two basic elements in two typical HTS; (B) Crystal structures of perovskite NdNiO₃ and infinite layer NdNiO₂. The shaded region shows that Ni is located at the center of NiO₆ octahedral. The corresponding temperature dependent resistivity is presented below. Adapted from Li et al.⁴⁶; (C) ZFC and FC modes of DC magnetization on the thin film with typical thickness of 7 nm under the magnetic field of 20 Oe. Adapted from Zeng et al.⁵⁰

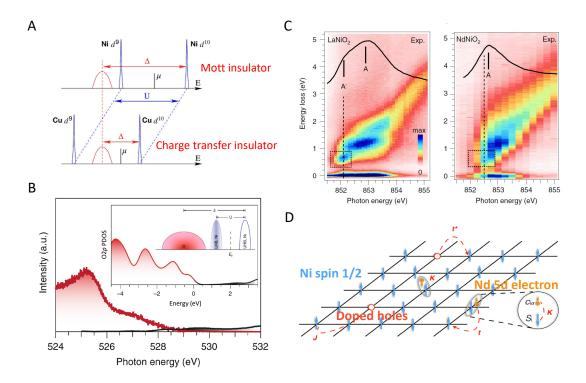


Figure 2. Mott insulator, self-doping effect and possible Kondo coupling in nickelates RNiO₂ (A) Sketch of a Mott insulator and a charge transfer insulator. The narrow (blue) bands are the Hubbard 3d bands, while the broader (red) band is the O 2p band before the *p*-*d* hybridization. Adapted from Jiang et al.¹³⁴; (B) XES and XAS in the pre-edge region of LaNiO₂, roughly reflecting the occupied (red shading) and unoccupied (black shading) oxygen PDOS, respectively. Inset: LDA + U calculations for the PDOS with O 2p orbital character and sketches of the relationship between U and Δ . UHB and LHB stand for upper and lower Hubbard band, respectively; (C) RIXS intensity map of $LaNiO_2$ and $NdNiO_2$. The corresponding XAS are superimposed as a solid black line in each map. The dashed boxes highlight the 0.6 eV features of LaNiO₂ and NdNiO₂ that are associated with the Ni–La and Ni–Nd hybridizations, respectively. Adapted from Hepting et al.⁷⁸; (D) Illustration of the effective model on a twodimensional square lattice of the NiO₂ plane of NdNiO₂. Blue arrow represents Ni spin, which interacts with its neighboring spin by AF coupling J. Orange arrow denotes a Nd 5d electron, which couples to Ni spin by the Kondo coupling K, to form a Kondo singlet. Red circle represents Ni $3d^8$ configuration, or a holon. The t and t* are the hopping integrals of Kondo singlet and holon, respectively. Adapted from Zhang et al.⁸¹

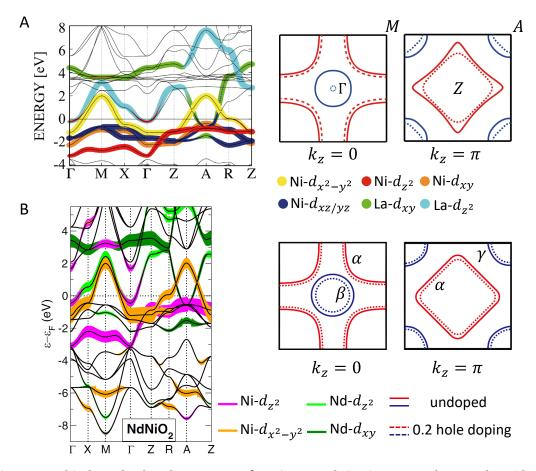


Figure 3. Orbital resolve band structures of LaNiO₂ an NdNiO₂ in parent phase and 20% hole doping

(A) Band structure of LaNiO₂ from the first-principles (solid lines). The band structure of the seven-orbital model is superposed, where the Wannier-orbital weight is represented by the thickness of lines with color-coded orbital characters. Top right-hand panels display cross sections of the Fermi surface at $k_z = 0$ (left) and $k_z = \pi$ (right), where the red and blue lines depict Ni and La-originated Fermi surfaces, respectively. Adapted from Sakakibara et al.⁹⁷; (B) DFT band structure of NdNiO₂. Undoped and 20% hole doped cases are plotted by solid lines and dashed lines, respectively. Adapted from Lechermann et al.⁹⁵

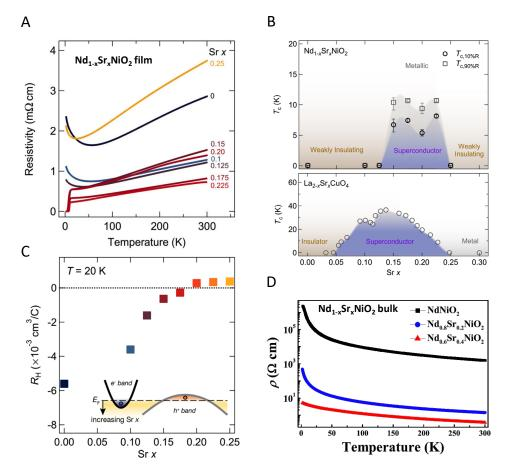


Figure 4. Transport measurements and the resultant phase diagram

(A) Temperature-dependent resistivity (2 K-300 K) measured for representative samples with different doping levels; (B) Top: phase diagram of Nd_{1-x}Sr_xNiO₂. Open circles (squares) represent T_c of 10% R (T_c of 90% R), as defined to be the temperatures at which the resistivity is 10% (90%) of the resistivity value at 20 K. The symbols denote the average value across multiple samples of the same x. Bottom: phase diagram of La_{2-x}Sr_xCuO₄ with T_c of 50% R values; (C) R_H as a function of x at 20 K, crossing zero between x = 0.175 and 0.2. The inset displays a two-band schematic (electron pocket, e^- band; hole pocket, h^+ band). The arrow indicates the variation of the Fermi level E_F with increasing x. Adapted from Li et al.¹⁰³; (D) Temperature dependence of resistivity for Nd_{1-x}Sr_xNiO₂ (x = 0, 0.2, 0.4) bulk samples. Adapted from Li et al.¹¹⁵

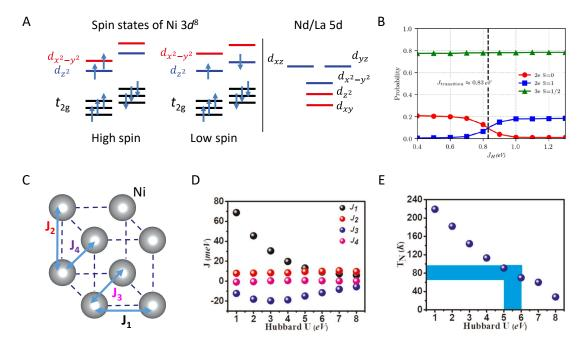


Figure 5. Spin configurations and possible AF state

(A) Left panel: spin configurations of Ni $3d^8$ in a square-planar environment. High spin state with S = 1 and low spin state with S = 0. Right panel: crystal field splitting on Nd; (B) calculated probabilities for the three-electron S = 1/2 and two-electron S = 0 and 1 states as a function of Hund's coupling J_{H} . Adapted from Wan et al.⁸⁸; (C) The four exchange coupling parameters between Ni sites are indicated by the blue arrows; (D) the Hubbard U dependent of exchange coupling parameters; (E) the estimated T_{N} . Adapted from Liu et al.¹³⁸

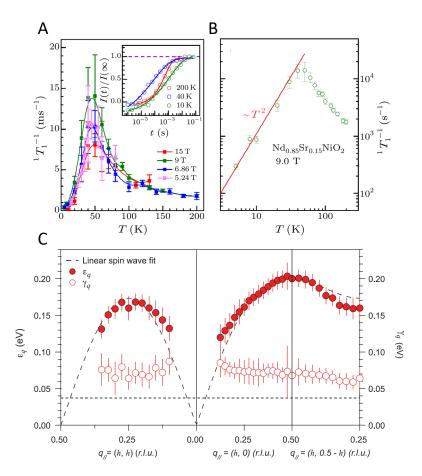
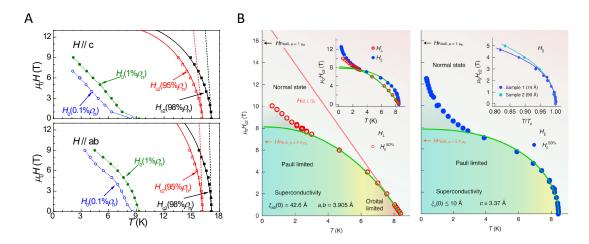


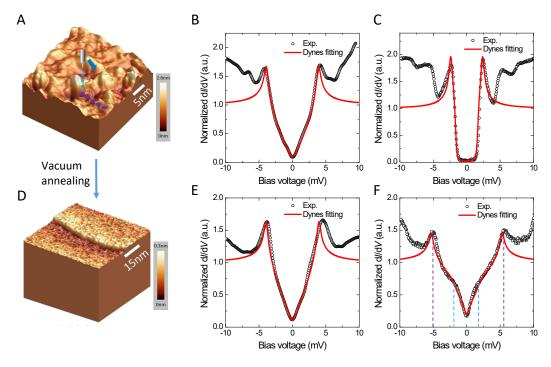
Figure 6. Magnetic excitations

(A) Temperature dependent ${}^{1}T_{1}{}^{-1}$ of Nd_{0.8}5Sr_{0.15}NiO₂ under different fields. Inset: the spin recovery data at three typical temperatures. The solid lines are the exponential functions fitting to exract relaxation time T_{1} ; (B) The temperature dependent ${}^{1}T_{1}{}^{-1}$ is plotted in a log-log scale, with a fitting of low temperature data to ${}^{1}T_{1}{}^{-1} \propto T^{2}$. Adapted from Cui et al.¹⁴⁴; (C) Dispersion of magnetic excitations in NdNiO₂ and fit to the linear spin wave theory. Magnetic mode energy ε is denoted by filled red circles and damping factor γ is denoted by empty red circles, versus projected in-plane momentum transfers $q_{//}$ along high-symmetry directions. Adapted from Lu et al.¹⁴⁹





(A) Superconducting phase diagram H(T). Symbols used here denote the temperaturedependent μ_0H_{c2} and μ_0H_0 obtained from ρ -T curves, measured at different magnetic fields, and the solid (dashed) lines show the fitting results (theoretical curves) obtained from the WHH theory, from which the values of α can be extracted. μ_0H_{c2} are determined using the criteria 95% $\rho_n(T)$, and 98% $\rho_n(T)$, μ_0H_0 are determined using the criteria 0.1% $\rho_n(T)$ and 1% $\rho_n(T)$. Adapted from Xiang et al.¹⁵³; (B) Superconducting H_{c2} -T phase diagrams for magnetic fields along the c axis and in the ab plane. The regions above H_{c2} (open and filled circles) are shaded orange, representing the normal state, while the regions under H_{c2} are shaded as a transition from red regions near T_c to green regions near 0 K, representing a shift from superconductivity limited by orbital de-pairing to Pauli-limited superconductivity. The solid green lines are WHH fits of the H_{c2} data above the low-temperature upturn. Adapted from Wang et al.¹⁶⁵





(A) 3D illustration of the topographic image after top tactical reaction method, one can see the surface roughness about 1-2 nm; (B) A tunneling spectrum with a V-shape, which is measured at the rough surface. The Dynes model fitting yields a gap function $\Delta = 3.9\cos 2\theta$ (meV); (C) A tunneling spectrum with full gap feature, which is measured at the rough surface. The Dynes model fitting is $\Delta = 2.35(0.85+0.15\cos 4\theta)$ (meV); (D) 3D illustration of the topographic image after a long time vacuum annealing. The roughness becomes much smaller. We can see a clear step with the height about 0.17 nm, being consistent with one half of the unit cell height; (E) A typical V-shape spectrum measured on the smooth surface. A gap function $\Delta = 3.95(0.95\cos 2\theta+0.05\cos 6\theta)$ (meV) is used in the fitting; (F) A mixture of the twogap features on the spectrum is measured on the smooth surface. Dynes fitting results, $\Delta_1 = 5.3(0.8\cos 2\theta+0.2\cos 6\theta)$ (meV), $\Delta_2 = 2$ meV, $p_1 = 85\%$ and $p_2 = 15\%$.

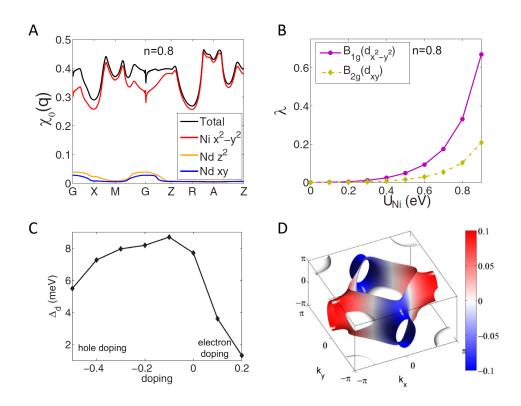


Figure 9. Robust *d*-wave paring

(A) Bare susceptibility for n = 0.8; (B) The pairing eigenvalues as a function of the interaction U_{Ni} for n = 0.8; (C) The $d_{x^2-y^2}$ -wave gap as a function doping with $J_1 = J_2 = 0.1$ eV. Positive (negative) values relate to electron (hole) doping; (D) 3D illustration of $d_{x^2-y^2}$ -wave gap. Adapted from Wu et al.⁹⁰

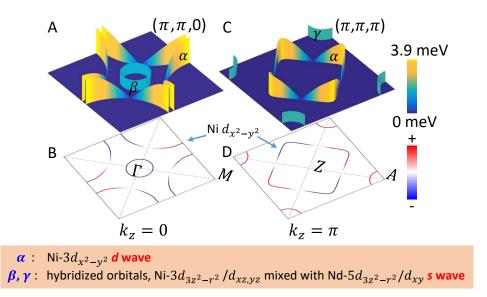


Figure 10. Cartoon picture for the Fermi surfaces and the gap structure

(A),(B) The Fermi surfaces and the gap amplitude at cut $k_z = 0$. A *d*-wave gap is formed on the α Fermi pocket centered around Γ , and a full gap may appear on the β pocket. Actually the Fermi surface on the α pocket at this cut looks very similar to that of underdoped cuprates. The height of the colored walls in a represents gap magnitude on each Fermi surface; (C),(D) The Fermi surfaces and the gap amplitude at the cut $k_z = \pi$. A *d*-wave gap is formed on the α Fermi pocket centered around Z, now the Fermi surface becomes a closed square like mimicking that of overdoped cuprates, and a full gap may appear on the γ pocket around A. The height of the colored walls in (C) indicates the gap magnitude on each Fermi surface. The blue and red colors in (B) and (D) represent the gap signs. Adapted from Gu et al.¹⁷¹