Quantum Proton Effects from Density Matrix Renormalization Group Calculations

Robin Feldmann,[†] Andrea Muolo,[‡] Alberto Baiardi,[†] and Markus Reiher^{*,†}

†ETH Zürich, Laboratory of Physical Chemistry, Vladimir-Prelog-Weg 2, 8093 Zürich, Switzerland

‡Fritz Haber Center for Molecular Dynamics, Institute of Chemistry, The Hebrew University of Jerusalem, Jerusalem 91904, Israel

E-mail: markus.reiher@phys.chem.ethz.ch

Abstract

We recently introduced [J. Chem. Phys. 152 2020, 204103] the nuclear-electronic all-particle density matrix renormalization group method (NEAP-DMRG) to solve the molecular Schrödinger equation, based on a stochastically optimized orbital basis, without invoking the Born-Oppenheimer approximation. In this work, we combine the DMRG with nuclear-electronic Hartree-Fock (NEHF-DMRG), treating nuclei and electrons on the same footing. Inter- and intra-species correlations are described within the DMRG without truncating the excitation degree of the full configuration interaction wave function. We extend the concept of orbital entanglement and mutual information to nuclear-electronic wave functions and demonstrate that they are reliable metrics to detect strong correlation effects. We apply NEHF-DMRG to the HeHHe⁺ molecular ion, to obtain accurate proton densities, ground-state total energies, and vibrational transition frequencies by comparison with state-of-the-art data obtained with grid-based approaches and modern configuration interaction methods. For HCN, we improve on the accuracy of the latter approaches with respect to both groundstate absolute energy and proton density which is a major challenge for multi-reference nuclear-electronic state-of-the-art methods.

1 Introduction

Whereas methods of many-particle quantum mechanics relying on the omnipresent Born– Oppenheimer (BO) approximation are cornerstones of quantum chemistry and molecular physics, the recent advances of methods that do not rely on the BO approximation highlight the relevance of nuclear quantum and non-adiabatic effects in many chemical phenomena, including hydrogen tunneling, vibrationally excited states, and proton transfer reactions.^{1–10}

In nuclear-electronic methods, nuclei are treated on an equal footing with electrons. As a consequence, approximations of eigenfunctions of the nuclear-electronic Hamiltonian include nonadiabatic couplings between nearly degenerate electronic states systematically,¹¹⁻¹⁴ and the zero-point vibrational energy level is obtained in a single calculation. This avoids the need to approximate different potential energy hypersurfaces, which is a prohibitive task already for systems comprising more than a few atoms.¹⁵⁻¹⁷ A salient feature of the nuclear-electronic Hamiltonian is that it only contains one- and two-body terms as opposed to the BO vibrational Hamiltonian that contains complicated couplings of arbitrary higher order.¹⁸ The foremost challenge of nuclear-electronic methods is to include the nuclear-electronic correlations reliably and to effectively identify and screen the orbital active space for all particle types.

The nuclear-electronic wave function ansatz consists of a linear combination of either explicitly correlated basis functions¹⁹ or (anti)symmetrized products of single-particle functions,^{8,20} i.e., the orbitals. Approaches based on the former have been successfully applied to calculate highly accurate energies of small molecules, but are limited by the factorial scaling of the (anti)symmetrization operators^{19,21} that prevents systems larger than eightparticle systems, such as BH, from being studied.⁷ Conversely, this problem is absent for (anti)symmetric products of orbitals, for which the Slater–Condon or Löwdin rules can be exploited so that the corresponding methods are applicable to much larger systems. The first method based on nuclear and electronic orbitals was introduced in a series of articles by Thomas in 1969.^{22–25} Pettitt developed²⁶ in 1986 the first nuclear-electronic Hartree– Fock (NEHF) with self-consistent field (SCF) optimization, which was in 1987 employed to compute proton densities.²⁷ Nakai et al. were in 1998 the first to develop a practical theory within the molecular-orbital theory, called the NOMO method.²⁰ Since then, various orbitalbased SCF approaches have been developed under different names, i.e., NEO,²⁸ ENMO,²⁹ MCMO,³⁰ and APMO.³¹ For inter- and intra-species correlation effects, post-HF methods have been generalized to nuclear-electronic wave functions,³² such as second-order Møller– Plesset perturbation theory,³³ coupled cluster singles and doubles (CCSD),³⁴ and configuration interaction (CI) methods.^{5,6,29,35,36} In parallel, also the development of nuclear-electronic density functional theory is progressing.^{37–40}

While nuclear-electronic methods have been primarily based on the single-reference ansatz, the development of multi-reference methods has been hindered by the steep factorial scaling of the number of many-particle basis functions in the full orbital space or a subset of it [as in complete active space (CAS) approaches].^{28,35} An example of a multi-reference method is the nuclear-electronic variant of the heat-bath configuration interaction (HBCI) method^{41,42} developed by Brorsen et al.^{5,6} The nuclear electronic HBCI method has been developed as a CI method with single, double, triple, and quadruple excitations (CISDTQ) and CAS-SCF approach which has been applied to systems with up to 21 particles. In our previous work,⁴ we address the factorial scaling problem in the full orbital space with the density matrix renormalization group (DMRG) optimization, extended to systems composed of different types of quantum particles.⁴ The DMRG method scales polynomially with respect to the number of orbitals owing to the matrix product state (MPS) factorization of the molecular wave function.⁴³⁻⁵⁵ We employed⁴ a stochastically sampled all-particle ansatz wave function composed by variationally optimized non-orthogonal nuclear-electronic molecular orbitals. The resulting optimization algorithm was called the nuclear-electronic all-particle (NEAP) method.

The NEAP algorithm relies on a fully stochastic optimization of all wave function parameters, a task that becomes challenging for large basis sets. This work provides a computationally less demanding method by combining DMRG with molecular orbitals that are expressed as a linear combination of pre-optimized basis sets and optimized with NEHF. We consider the case of spin-restricted electrons and spin-unrestricted nuclei for molecules with an electronic closed-shell ground-state configuration. The nuclei are well separated in space and highly localized in comparison to electrons and, hence, the unrestricted ansatz is a suitable one.²⁹

By comparison to data obtained for HeHHe⁺ and HCN with the nuclear-electronic HBCI(SDTQ) method by Brorsen,⁶ we show that NEHF-DMRG can efficiently describe the electron-proton correlations in the ground state and yield accurate proton densities. We elaborate the concept of orbital entanglement and mutual information for the nuclear-electronic case and we study how they vary for canonical HF orbitals and natural orbitals. We note here that Schilling et al. recently pointed out that the actual quantity measured by the von Neumann entropy is not solely the entanglement, but instead a mixture of classical correlation and entanglement, termed total correlation.^{56,57} However, since the term correlation has a different meaning in quantum chemistry and for the sake of consistency with previous literature, ⁵⁸⁻⁶¹ we will refer to the total correlation as orbital entanglement.

This work is organized as follows. Sec. 2.1 introduces the Hamiltonian and wave function ansatz. Sec. 2.2 presents the working equations of the nuclear-electronic Hartree–Fock method and Sec. 2.3 the Hamiltonian and the FCI wave function in second quantization. Afterwards, we review the DMRG algorithm in Sec. 2.4. In Sec. 3, we define orbital entanglement for nuclear-electronic wave functions. The computational details and the results obtained for HeHHe⁺ and HCN are presented in Sec. 4.

2 Theory

2.1 Nuclear-Electronic Hamiltonian and Wave function

Consider a system composed of N_t different types of particles in the presence of N_c external point charges Q_b , with $b = 1, ..., N_c$. N_i is the number of particles of type i with corresponding masses m_i and charges q_i . $\mathbf{r}_{ia}, \mathbf{R}_b \in \mathbb{R}^3$ are position vectors for the *a*-th particle of type i and point charge b, respectively. The non-relativistic nuclear-electronic Hamiltonian for such a system in Hartree atomic units and in the position representation reads

$$\mathcal{H} = \sum_{i}^{N_t} \sum_{a}^{N_i} h(\mathbf{r}_{i,a}) + \frac{1}{2} \sum_{ij}^{N_t} \sum_{a}^{N_i} \sum_{\substack{i \neq j \\ \text{if } i = j \\ \text{then } a \neq b}}^{N_j} g(\mathbf{r}_{i,a}, \mathbf{r}_{i,b}) , \qquad (1)$$

with one-body and two-body operators defined as

$$h(\mathbf{r}_{i,a}) = -\frac{1}{2m_i} \nabla_{i,a}^2 + \sum_{b}^{N_c} \frac{q_i Q_b}{|\mathbf{r}_{i,a} - \mathbf{R}_b|} , \qquad (2)$$

and

$$g(\mathbf{r}_{i,a}, \mathbf{r}_{j,b}) = \frac{q_i q_j}{|\mathbf{r}_{i,a} - \mathbf{r}_{j,b}|} , \qquad (3)$$

respectively. $\nabla_{i,a}^2$ is the Laplace operator acting on the *a*-th particle of type *i*. The one-body operator, *h*, in Eq. (2) consists of the kinetic-energy operator and the Coulomb interaction of quantum particles and classical point charges (e.g., atomic nuclei heavier than the proton). The two-body operator, *g*, in Eq. (3), describes the Coulomb interaction between quantum particles.

We approximate the ground state of the Hamiltonian in Eq. (1) with the HF wave function, Ψ . In contrast to electronic structure theory, Ψ explicitly depends on nuclear and electronic coordinates and is given by

$$\Psi(\mathbf{r}_1,\ldots,\mathbf{r}_{N_{\mathrm{t}}}) = \prod_i^{N_{\mathrm{t}}} \Phi_i(\mathbf{r}_i) , \qquad (4)$$

where Φ_i is a Slater determinant for all particles of type *i* and \mathbf{r}_i collects their position vectors. Each of these Slater determinants for particle type *i* is constructed from a set of spatial molecular orbitals, $\varphi_{is,\mu}$, that is expressed as a linear combinations of L_i (nuclear or electronic) Gaussian orbitals (LCGO)

$$\varphi_{is,\mu}(\mathbf{r}_{i,a}) = \sum_{p}^{L_i} c_{is,\mu p} \,\chi_{i,p}(\mathbf{r}_{i,a}) \,.$$
(5)

where $\chi_{i,p}(\mathbf{r}_{i,a})$ are (contracted) Gaussian type orbitals [(c)GTOs], defined by their Gaussian width, shift, angular momentum and possibly pre-optimized contraction coefficients. The corresponding spin orbital, $\phi_{is,\mu}$, is obtained by multiplying the spatial orbital, $\varphi_{is,\mu}$, with an appropriate spin function. The molecular and Gaussian orbitals are written in the Dirac notation as $\varphi_{is,\mu}(\mathbf{r}) \rightarrow |\mu_{is}\rangle$ and $\chi_{i,p}(\mathbf{r}) \rightarrow |p_i\rangle$, respectively.

In the following, if not stated otherwise, i, j correspond to particle types, running from 1 to N_t , lower case Greek indices μ, ν refer to molecular orbitals, $s = \uparrow, \downarrow$ to the fermionic spin projection, and p, q, r, t label different cGTOs.

2.2 Nuclear-Electronic Hartree–Fock Method

2.2.1 Unrestricted nuclear-electronic Hartree–Fock equations

The nuclear-electronic Hartree–Fock equations follow from the minimization of the molecular spin-orbital Lagrangian functional

$$\mathcal{L}[\{\phi_{is,\mu}\}] = E[\{\phi_{is,\mu}\}] - \sum_{i}^{N_{t}} \sum_{\mu\nu}^{N_{i}} \sum_{ss'=\uparrow,\downarrow} \epsilon_{iss',\mu\nu} \left(\langle \mu_{is} \mid \nu_{is'} \rangle - \delta_{\mu\nu} \delta_{ss'}\right) , \qquad (6)$$

where $\epsilon_{iss',\mu\nu}$ are Lagrangian multipliers for all orthonormalization constraints. By writing one-body integrals as $h_{is,\mu}$ and two-body integrals in physics notation as $\langle \mu_{is}\nu_{js'} | \mu_{is}\nu_{js'} \rangle$ and integrating out the spin, we evaluate the energy functional based on the Slater–Condon rules

$$\begin{split} E &= \sum_{i}^{N_{t}} \sum_{\mu}^{N_{i\uparrow}} h_{i\uparrow,\mu} + \sum_{i}^{N_{t}} \sum_{\mu}^{N_{i\downarrow}} h_{i\downarrow,\mu} \\ &+ \frac{1}{2} \sum_{i}^{N_{t}} \sum_{\mu\neq\nu}^{N_{i\uparrow}} \langle \mu_{i\uparrow}\nu_{i\uparrow} \mid \mu_{i\uparrow}\nu_{i\uparrow} \rangle - \langle \mu_{i\uparrow}\nu_{i\uparrow} \mid \nu_{i\uparrow}\mu_{i\uparrow} \rangle \\ &+ \frac{1}{2} \sum_{i}^{N_{t}} \sum_{\mu\neq\nu}^{N_{i\downarrow}} \langle \mu_{i\downarrow}\nu_{i\downarrow} \mid \mu_{i\downarrow}\nu_{i\downarrow} \rangle - \langle \mu_{i\downarrow}\nu_{i\downarrow} \mid \nu_{i\downarrow}\mu_{i\downarrow} \rangle \\ &+ \sum_{i}^{N_{t}} \sum_{\mu\neq\nu}^{N_{i\uparrow}} \sum_{\nu,\nu\neq\mu}^{N_{i\downarrow}} \langle \mu_{i\uparrow}\nu_{i\downarrow} \mid \mu_{i\uparrow}\nu_{i\downarrow} \rangle + \sum_{i\neq j}^{N_{t}} \sum_{\mu}^{N_{i\uparrow}} \sum_{\nu}^{N_{j\downarrow}} \langle \mu_{i\uparrow}\nu_{j\downarrow} \mid \mu_{i\uparrow}\nu_{j\downarrow} \rangle \\ &+ \frac{1}{2} \sum_{i\neq j}^{N_{t}} \sum_{\mu}^{N_{i\uparrow}} \sum_{\nu}^{N_{j\uparrow}} \langle \mu_{i\uparrow}\nu_{j\uparrow} \mid \mu_{i\uparrow}\nu_{j\uparrow} \rangle + \frac{1}{2} \sum_{i\neq j}^{N_{t}} \sum_{\mu}^{N_{i\downarrow}} \sum_{\nu}^{N_{i\downarrow}} \langle \mu_{i\downarrow}\nu_{j\downarrow} \mid \mu_{i\downarrow}\nu_{j\downarrow} \rangle . \end{split}$$

In the following, we abbreviate the functional derivative according to

 \mathbf{as}

$$rac{\delta}{\delta \langle \kappa_{i\uparrow} |}: \quad \langle \kappa_{i\uparrow} |
ightarrow \langle \delta \kappa_{i\uparrow} | \; \; .$$

By setting the variation of \mathcal{L} to zero and obtaining the variation of the energy functional from Eq. (7), we write

$$\frac{\delta \mathcal{L}}{\delta \langle \kappa_{i\uparrow} |} = \langle \delta \kappa_{i\uparrow} | h | \kappa_{i\uparrow} \rangle + \sum_{\nu}^{N_{i\uparrow}} \langle \delta \kappa_{i\uparrow} \nu_{i\uparrow} | \kappa_{i\uparrow} \nu_{i\uparrow} \rangle - \langle \delta \kappa_{i\uparrow} \nu_{i\uparrow} | \nu_{i\uparrow} \kappa_{i\uparrow} \rangle
+ \sum_{\nu}^{N_{i\downarrow}} \langle \delta \kappa_{i\uparrow} \nu_{i\downarrow} | \kappa_{i\uparrow} \nu_{i\downarrow} \rangle + \sum_{j\neq n}^{N_{t}} \sum_{\nu}^{N_{j\uparrow}} \langle \delta \kappa_{i\uparrow} \nu_{j\uparrow} | \kappa_{i\uparrow} \nu_{j\uparrow} \rangle
+ \sum_{j\neq n}^{N_{t}} \sum_{\nu}^{N_{j\downarrow}} \langle \delta \kappa_{i\uparrow} \nu_{j\downarrow} | \kappa_{i\uparrow} \nu_{j\downarrow} \rangle - \sum_{\nu}^{N_{i\uparrow}} \epsilon_{i\uparrow,\kappa\nu} \langle \delta \kappa_{i\uparrow} | \nu_{i\uparrow} \rangle
= 0.$$
(8)

In order to find an expression for the Fock operators, we define Coulomb operator, $\mathcal{J}_{is,\mu}(1)$, and exchange operator, $\mathcal{K}_{is,\mu}(1)$, in analogy to the Hartree–Fock method of electronic structure theory. With the two-body interaction, g, the Coulomb operator is written as

$$\mathcal{J}_{is,\mu}(1) |\mu_{i\uparrow}(1)\rangle = \left(\int \mathrm{d}^3 \boldsymbol{r}_{j2} |\varphi_{js,\nu}(2)|^2 g(\mathbf{r}_{i1}, \mathbf{r}_{j2}) \right) |\mu_{i\uparrow}(1)\rangle , \qquad (9)$$

and couples spatial orbitals, $\varphi_{is,\mu}$, of different particle types and spins, and the exchange operator reads

$$\mathcal{K}_{i\uparrow,\mu}(1) |\mu_{i\uparrow}(1)\rangle = \left(\int \mathrm{d}^{3} \boldsymbol{r}_{i2} \varphi_{i\uparrow,\nu}(2) g(\mathbf{r}_{i1},\mathbf{r}_{i2}) \varphi_{i\uparrow,\mu}(2)\right) |\nu_{i\uparrow}(1)\rangle \quad , \tag{10}$$

which couples only spatial orbitals of particles of the same type and spin. The corresponding matrix elements of the operators read

$$\langle \mu_{i\uparrow}(1) | \mathcal{J}_{js,\nu}(1) | \mu_{i\uparrow}(1) \rangle = \langle \mu_{i\uparrow} \nu_{js} | \mu_{i\uparrow} \nu_{js} \rangle , \qquad (11)$$

and

$$\langle \mu_{i\uparrow}(1) | \mathcal{K}_{i\uparrow,\nu}(1) | \mu_{i\uparrow}(1) \rangle = \langle \mu_{i\uparrow} \nu_{i\uparrow} | \nu_{i\uparrow} \mu_{i\uparrow} \rangle .$$
(12)

Based on the definitions of Coulomb, Eq. (9), and exchange, Eq. (10), operators, the variation of the Lagrangian functional, Eq. (8), reads

$$\frac{\delta \mathcal{L}}{\delta \langle \kappa_{i\uparrow} |} = \langle \delta \kappa_{i\uparrow}(1) | \left(h + \sum_{\nu}^{N_{i\uparrow}} \left(\mathcal{J}_{i\uparrow,\nu}(1) - \mathcal{K}_{i\uparrow,\nu}(1) \right) + \sum_{\nu}^{N_{i\uparrow}} \mathcal{J}_{j\downarrow,\nu}(1) + \sum_{j\neq n}^{N_{i\uparrow}} \sum_{\nu}^{N_{j\uparrow}} \mathcal{J}_{j\uparrow,\nu}(1) + \sum_{j\neq n}^{N_{i}} \sum_{\nu}^{N_{j\downarrow}} \mathcal{J}_{j\downarrow,\nu}(1) \right) | \kappa_{i\uparrow}(1) \rangle
- \sum_{\nu}^{N_{i\uparrow}} \epsilon_{i\uparrow,\kappa\nu} \langle \delta \kappa_{i\uparrow} | \nu_{i\uparrow} \rangle
= 0.$$
(13)

We define in close analogy to electronic structure theory, the Fock operator acting on particles of type i with spin-up as

$$f_{i\uparrow} = h + \sum_{\nu}^{N_{i\uparrow}} \left(\mathcal{J}_{i\uparrow,\nu}(1) - \mathcal{K}_{i\uparrow,\nu}(1) \right) + \sum_{\nu}^{N_{i\downarrow}} \mathcal{J}_{i\downarrow,\nu}(1) + \sum_{j\neq i}^{N_{t}} \sum_{\nu}^{N_{j\uparrow}} \mathcal{J}_{j\uparrow,\nu}(1) + \sum_{j\neq i}^{N_{t}} \sum_{\nu}^{N_{j\downarrow}} \mathcal{J}_{j\downarrow,\nu}(1) .$$

$$(14)$$

The Fock operator for spin-down follows by analogy. A Slater determinant is invariant upon unitary rotations between orbitals of the same particle type, and therefore, the HF equations can be written in a canonical form as

$$\begin{aligned}
f_{i\uparrow} |\mu_{i\uparrow}\rangle &= \epsilon_{i\uparrow,\mu} |\mu_{i\uparrow}\rangle , \\
f_{i\downarrow} |\mu_{i\downarrow}\rangle &= \epsilon_{i\downarrow,\mu} |\mu_{i\downarrow}\rangle .
\end{aligned} \tag{15}$$

2.2.2 Unrestricted Pople–Nesbet-like equations

By recalling Eq. (5), we express the spatial part of a molecular spin-orbital as a linear combination of GTOs

$$|\mu_{is}\rangle = \sum_{p}^{L_i} c_{is,\mu p} |p_i\rangle .$$
(16)

Substituting Eq. (16) into the Hartree–Fock equation, Eq. (15), yields

$$f_{i\uparrow} |\mu_{i\uparrow}\rangle = f_{i\uparrow} \sum_{p}^{L_{i}} c_{i\uparrow,\mu q} |q_{i}\rangle = \sum_{p}^{L_{i}} c_{i\uparrow,\mu q} f_{i\uparrow} |q_{i}\rangle \quad .$$
(17)

Next, we multiply by $\langle p_i |$ from the left to derive the unrestricted nuclear-electronic Fock matrix projected into the GTO basis

$$F_{i\uparrow,pq} = \langle p_i | f_{i\uparrow} | q_i \rangle = h_{i,pq} + \sum_{\nu}^{N_{i\uparrow}} \left(\langle p_i | \mathcal{J}_{i\uparrow,\nu} | q_i \rangle - \langle p_i | \mathcal{K}_{i\uparrow,\nu} | q_i \rangle \right) + \sum_{\nu}^{N_{i\downarrow}} \langle p_i | \mathcal{J}_{i\downarrow,\nu} | q_i \rangle + \sum_{j\neq i}^{N_{t}} \left(\sum_{\nu}^{N_{j\uparrow}} \langle p_i | \mathcal{J}_{j\uparrow,\nu} | q_i \rangle + \sum_{\nu}^{N_{j\downarrow}} \langle p_i | \mathcal{J}_{j\downarrow,\nu} | q_i \rangle \right) .$$

We introduce the unrestricted Hartree–Fock density matrix, $\boldsymbol{D}_{i\uparrow},$ as

$$D_{i\uparrow,pq} = \sum_{\mu}^{N_{i\uparrow}} c_{is,\mu p} c_{is,\mu q} , \qquad (18)$$

write the Coulomb operator expressed in the GTO basis as

$$\sum_{\nu}^{N_{j\uparrow}} \langle p_i | \mathcal{J}_{j\uparrow,\nu} | q_i \rangle = \sum_{rt}^{L_j} D_{j\uparrow,rt} \langle p_i r_j | q_i t_j \rangle \quad , \tag{19}$$

and the exchange operator accordingly

$$\sum_{\nu}^{N_{i\uparrow}} \langle p_i | \mathcal{K}_{i\uparrow,\nu} | q_i \rangle = \sum_{rt}^{L_i} D_{i\uparrow,rt} \langle p_i r_i | t_i q_i \rangle \quad .$$
 (20)

The Fock matrix can then be expressed in terms of density matrices and integrals over GTOs

$$F_{i\uparrow,pq} = h_{i,pq} + \sum_{rt}^{L_i} \left(D_{i\uparrow,rt} \left(\left\langle p_i r_i \, | \, q_i t_i \right\rangle - \left\langle p_i r_i \, | \, t_i q_i \right\rangle \right) + D_{i\downarrow,rt} \left\langle p_i r_i \, | \, q_i t_i \right\rangle \right) + \sum_{j \neq i}^{N_t} \sum_{rt}^{L_j} \left(D_{j\uparrow,rt} + D_{j\downarrow,rt} \right) \left\langle p_i r_j \, | \, q_i t_j \right\rangle .$$

$$(21)$$

The unrestricted nuclear-electronic Hartree–Fock equations in the basis of the GTOs read

$$\sum_{q}^{L_{i}} F_{i\uparrow,pq} c_{i\uparrow,\mu q} = \epsilon_{i\uparrow,\mu} \sum_{q}^{L_{i}} S_{i,pq} c_{i\uparrow,\mu q} , \qquad (22)$$

where the overlap matrix S_i is defined as

$$S_{i,pq} = \langle p_i \, | \, q_i \rangle \,. \tag{23}$$

Considering all particle types, the resulting Eq. (22) forms a set of coupled Pople–Nesbet equations, i.e., the unrestricted analogues to the Roothaan–Hall equations.⁶² Accordingly and following Sherril et al.,²⁹ we will refer to them as Pople–Nesbet-like equations. In matrix notation they consist of a set of matrix-eigenvalue equations which are coupled via density matrices:

$$\boldsymbol{F}_{is}(\{\boldsymbol{D}_{js'}\})\boldsymbol{C}_{is} = \boldsymbol{S}_i\boldsymbol{C}_{is}\boldsymbol{E}_{is} \quad \forall \ ij, \ ss' = \uparrow, \downarrow.$$

$$(24)$$

The energy of the corresponding determinant is

$$E = \sum_{i}^{N_{t}} \sum_{pq}^{L_{i}} \left(D_{i\uparrow,pq} + D_{i\downarrow,pq} \right) h_{i,pq} + \frac{1}{2} \sum_{i}^{N_{t}} \sum_{pq}^{L_{i}} \left(D_{i\uparrow,pq} G_{i\uparrow,pq} + D_{i\downarrow,pq} G_{i\downarrow,pq} \right), \quad (25)$$

where $G_{i\uparrow,pq} = F_{i\uparrow,pq} - h_{i,pq}$.

2.2.3 Restricted-Unrestricted nuclear-electronic Hartree–Fock method

In the restricted case, the coefficients for spin-up and down-up will be set equal, according to

$$|\mu_{\mathrm{e}^{-\uparrow}}\rangle = |\mu_{\mathrm{e}^{-\downarrow}}\rangle. \tag{26}$$

With Eq. (26), the energy functional defined in Eq. (7) reads

$$E = 2\sum_{\mu}^{N_{\rm e^-}/2} h_{\rm e^-\mu} + \sum_{\mu\nu}^{N_{\rm e^-}/2} 2\left\langle \mu_{\rm e^-}\nu_{\rm e^-} \,|\, \mu_{\rm e^-}\nu_{\rm e^-}\right\rangle - \left\langle \mu_{\rm e^-}\nu_{\rm e^-} \,|\, \nu_{\rm e^-}\mu_{\rm e^-}\right\rangle$$

$$+ 2\sum_{i\neq e^{-}}^{N_{t}} \sum_{\nu}^{N_{e^{-}}/2} \sum_{\nu}^{N_{i\uparrow}} \langle \mu_{e^{-}}\nu_{i\uparrow} | \mu_{e^{-}}\nu_{i\uparrow} \rangle + 2\sum_{i\neq e^{-}}^{N_{t}} \sum_{\mu}^{N_{e^{-}}/2} \sum_{\nu}^{N_{i\downarrow}} \langle \mu_{e^{-}}\nu_{i\downarrow} | \mu_{e^{-}}\nu_{i\downarrow} \rangle$$

$$+ \sum_{i\neq e^{-}}^{N_{t}} \sum_{\mu}^{N_{i\uparrow}} h_{i\uparrow,\mu} + \sum_{i}^{N_{t}} \sum_{\mu}^{N_{i\downarrow}} h_{i\downarrow,\mu}$$

$$+ \frac{1}{2} \sum_{i\neq e^{-}}^{N_{t}} \sum_{\mu\nu}^{N_{i\uparrow}} \langle \mu_{i\uparrow}\nu_{i\uparrow} | \mu_{i\uparrow}\nu_{i\uparrow} \rangle - \langle \mu_{i\uparrow}\nu_{i\uparrow} | \nu_{i\uparrow}\mu_{i\uparrow} \rangle$$

$$+ \frac{1}{2} \sum_{i\neq e^{-}}^{N_{t}} \sum_{\mu\nu}^{N_{i\downarrow}} \langle \mu_{i\downarrow}\nu_{i\downarrow} | \mu_{i\downarrow}\nu_{i\downarrow} \rangle - \langle \mu_{i\downarrow}\nu_{i\downarrow} | \nu_{i\downarrow}\mu_{i\downarrow} \rangle$$

$$+ \sum_{i\neq e^{-}}^{N_{t}} \sum_{\mu\nu}^{N_{i\uparrow}} \sum_{\nu}^{N_{i\downarrow}} \langle \mu_{i\uparrow}\nu_{i\downarrow} | \mu_{i\uparrow}\nu_{i\downarrow} \rangle + \sum_{j\neq i,e^{-}}^{N_{t}} \sum_{\mu}^{N_{j\downarrow}} \langle \mu_{i\uparrow}\nu_{j\downarrow} | \mu_{i\uparrow}\nu_{j\downarrow} \rangle$$

$$+ \frac{1}{2} \sum_{j\neq i,e^{-}}^{N_{t}} \sum_{\mu}^{N_{i\uparrow}} \sum_{\nu}^{N_{i\uparrow}} \langle \mu_{i\uparrow}\nu_{j\uparrow} | \mu_{i\uparrow}\nu_{j\uparrow} \rangle + \frac{1}{2} \sum_{j\neq i,e^{-}}^{N_{t}} \sum_{\mu}^{N_{i\downarrow}} \langle \mu_{i\downarrow}\nu_{j\downarrow} | \mu_{i\downarrow}\nu_{j\downarrow} \rangle , \qquad (27)$$

and the variation of the Lagrangian functional with respect to an electronic orbital is written as $N_{\rm e}/2$

$$\frac{\delta \mathcal{L}}{\delta \langle \kappa_{\mathrm{e}^{-}} |} = \frac{\delta E}{\delta \langle \kappa_{\mathrm{e}^{-}} |} - 2 \sum_{\nu}^{N_{\mathrm{e}^{-}}/2} \epsilon_{\mathrm{e}^{-},\kappa\nu} \langle \delta \kappa_{\mathrm{e}^{-}} | \nu_{\mathrm{e}^{-}} \rangle = 0.$$
⁽²⁸⁾

After inserting the derivative of the energy expression of Eq. (27), the restricted-unrestricted electronic Fock operator is obtained as

$$f_{e^{-}} = h_{e^{-}}(1) + \sum_{\nu}^{N_{e^{-}}/2} \left(2\mathcal{J}_{e^{-},\nu}(1) - \mathcal{K}_{e^{-},\nu}(1) \right) + \sum_{i \neq e^{-}}^{N_{t}} \left(\sum_{\nu}^{N_{i\uparrow}} \mathcal{J}_{i\uparrow,\nu}(1) + \sum_{\nu}^{N_{i\downarrow}} \mathcal{J}_{i\downarrow,\nu}(1) \right) , \qquad (29)$$

where the definitions of electronic Coulomb and exchange operators for the restricted case follow trivially from Eqs. (9) and (10), respectively. The restricted-unrestricted nuclear Fock operator has the same structure as the unrestricted operator, see Eq. (14), with the addition of the Coulomb interaction term between quantum nuclei and electrons

$$f_{i\uparrow} = h_i(1) + \sum_{\nu}^{N_{i\uparrow}} \left(\mathcal{J}_{i\uparrow,\nu}(1) - \mathcal{K}_{i\uparrow,\nu}(1) \right) + \sum_{\nu}^{N_{i\downarrow}} \mathcal{J}_{i\downarrow,\nu}(1) + \sum_{j\neq i,e^-}^{N_t} \sum_{\nu}^{N_{j\uparrow}} \mathcal{J}_{j\uparrow,\nu}(1) + \sum_{j\neq i,e^-}^{N_t} \sum_{\nu}^{N_{j\downarrow}} \mathcal{J}_{j\downarrow,\nu}(1) + \sum_{\nu}^{N_{e^-}/2} 2\mathcal{J}_{e^-,\nu}(1) .$$

$$(30)$$

2.2.4 Restricted-unrestricted Pople–Nesbet-like equations

Since in the restricted determinant, the spatial part of spin-up and spin-down molecular orbitals are identical, the electronic density matrix D_{e^-} follows from the condition $c_{e^-\uparrow,\mu p} = c_{e^-\downarrow,\mu p}$ as

$$D_{\rm e^{-},pq} = 2 \sum_{\mu}^{N_{\rm e^{-}/2}} c_{\rm e^{-},\mu p} c_{\rm e^{-},\mu q} , \qquad (31)$$

while the nuclear density matrix for spin s reads

$$D_{is,pq} = \sum_{\mu}^{N_{is}} c_{is,\mu p} c_{is,\mu q} .$$
(32)

With Eqs. (31) and (32), the electronic Fock matrix can be expressed in the GTO basis as

$$F_{e^{-},pq} = h_{e^{-},pq} + \sum_{rt}^{L_{e^{-}}} D_{e^{-},rt} \left(\left\langle p_{e^{-}}r_{e^{-}} \mid q_{e^{-}}t_{e^{-}} \right\rangle - \frac{1}{2} \left\langle p_{e^{-}}r_{e^{-}} \mid t_{e^{-}}q_{e^{-}} \right\rangle \right) + \sum_{j \neq e^{-}}^{N_{t}} \sum_{rt}^{L_{j}} \left(D_{j\uparrow,rt} + D_{j\downarrow,rt} \right) \left\langle p_{e^{-}}r_{j} \mid q_{e^{-}}t_{j} \right\rangle ,$$
(33)

and the nuclear counterpart for the spin-up component (the extension to the spin-down component follows trivially) as

$$F_{i\uparrow,pq} = h_{i,pq} + \sum_{rt}^{L_i} \left[D_{i\uparrow,rt} \left(\left\langle p_i r_i \, | \, q_i t_i \right\rangle - \left\langle p_i r_i \, | \, t_i q_i \right\rangle \right) + D_{i\downarrow,rt} \left\langle p_i r_i \, | \, q_i t_i \right\rangle \right] + \sum_{j \neq i,e^-}^{N_t} \sum_{rt}^{L_j} \left(D_{j\uparrow,rt} + D_{j\downarrow,rt} \right) \left\langle p_i r_j \, | \, q_i t_j \right\rangle + \sum_{rt}^{L_{e^-}} D_{e^-,rt} \left\langle p_i r_{e^-} \, | \, q_i t_{e^-} \right\rangle ,$$
(34)

The nuclear-electronic Pople–Nesbet-like equations in matrix notation read

$$\boldsymbol{F}_{\mathrm{e}^{-}}(\boldsymbol{D}_{\mathrm{e}^{-}}, \{\boldsymbol{D}_{js'}\})\boldsymbol{C}_{\mathrm{e}^{-}} = \boldsymbol{S}_{\mathrm{e}^{-}}\boldsymbol{C}_{\mathrm{e}^{-}}\boldsymbol{E}_{\mathrm{e}^{-}}, \qquad \forall \ j \neq \mathrm{e}^{-}, \ s' = \uparrow, \downarrow,$$
(35)

$$\boldsymbol{F}_{is}(\boldsymbol{D}_{\mathrm{e}^{-}}, \{\boldsymbol{D}_{js'}\})\boldsymbol{C}_{is} = \boldsymbol{S}_{i}\boldsymbol{C}_{is}\boldsymbol{E}_{is}, \qquad \forall \ ij \neq \mathrm{e}^{-}, \ ss' = \uparrow, \downarrow \ . \tag{36}$$

The solution of this system of equations yields sets of molecular orbitals $\mathcal{B}_{is} = \{|\mu_{is}\rangle\}$ with dimensions dim $(\mathcal{B}_{is}) = L_i$. As opposed to the case of electrons in the external field of classical nuclear point charges, for two or more particle types one can choose between different schemes to solve Eqs. (35)–(36) self-consistently. We solve them sequentially, i.e., we first update the density matrix of a given type and then employ it to construct the Fock matrix of the next type. A single iteration is finished, when the density matrices of all types have been updated once. Furthermore, we employ the DIIS algorithm⁶³ to accelerate convergence.

With the nuclear-nuclear interaction matrix, $G_{i\uparrow}$, with elements

$$G_{i,\uparrow,pq} = \sum_{rt}^{L_i} \left[D_{i\uparrow,rt} \left(\langle p_i r_i \, | \, q_i t_i \rangle - \langle p_i r_i \, | \, t_i q_i \rangle \right) + D_{i\downarrow,rt} \langle p_i r_i \, | \, q_i t_i \rangle \right] + \sum_{j \neq i,e^-}^{N_t} \sum_{rt}^{L_j} \left(D_{j\uparrow,rt} + D_{j\downarrow,rt} \right) \langle p_i r_j \, | \, q_i t_j \rangle , \qquad (37)$$

and the electron-nuclear interaction matrix, I_{e^-} ,

$$I_{\mathrm{e}^{-},pq} = \sum_{j\neq\mathrm{e}^{-}}^{N_{\mathrm{t}}} \sum_{rt}^{L_{j}} \left(D_{j\uparrow,rt} + D_{j\downarrow,rt} \right) \left\langle p_{\mathrm{e}^{-}}r_{j} \mid q_{\mathrm{e}^{-}}t_{j} \right\rangle , \qquad (38)$$

the energy can be expressed as

$$\begin{split} E &= \sum_{i \neq e^{-}}^{N_{t}} \sum_{pq}^{L_{i}} \left(D_{i\uparrow,pq} + D_{i\downarrow,pq} \right) h_{i,pq} + \frac{1}{2} \sum_{i \neq e^{-}}^{N_{t}} \sum_{pq}^{L_{i}} \left(D_{i\uparrow,pq} G_{i\uparrow,pq} + D_{i\downarrow,pq} G_{i\downarrow,pq} \right) \\ &+ \frac{1}{2} \sum_{pq}^{L_{e^{-}}} D_{e^{-},pq} \left(h_{e^{-},pq} + F_{e^{-},pq} + I_{e^{-},pq} \right) \\ &= \frac{1}{2} \text{Tr} \left[\boldsymbol{D}_{e^{-}} \left(\boldsymbol{h}_{e^{-}} + \boldsymbol{F}_{e^{-}} + \boldsymbol{I}_{e^{-}} \right) \right] + \sum_{i\neq e^{-}}^{N_{t}} \sum_{s=\uparrow,\downarrow} \text{Tr} \left[\boldsymbol{D}_{is} \left(\boldsymbol{h}_{i} + \frac{1}{2} \boldsymbol{G}_{is} \right) \right] \,. \end{split}$$

2.3 Second quantization

The nuclear-electronic Hamiltonian of Eq. (1) can be written in the second quantization formalism as

$$\mathcal{H} = \sum_{i}^{N_{t}} \sum_{\mu\nu}^{L_{i}} \sum_{s=\uparrow,\downarrow}^{L_{i}} t_{\mu\nu}^{(i)} a_{is,\mu}^{\dagger} a_{is,\nu} + \frac{1}{2} \sum_{ij}^{N_{t}} \sum_{\mu\nu}^{L_{i}} \sum_{\kappa\lambda}^{L_{j}} \sum_{ss'=\uparrow,\downarrow}^{L_{j}} V_{\mu\nu\kappa\lambda}^{(ij)} a_{is,\mu}^{\dagger} a_{js',\nu}^{\dagger} a_{js',\lambda} a_{is,\kappa} , \qquad (39)$$

where $t_{\mu\nu}^{(i)}$ and $V_{\mu\nu\kappa\lambda}^{(ij)}$ are the one- and two-body integrals, respectively, calculated over spatial molecular orbitals. Moreover, we define the creation, $a_{is,\mu}^{\dagger}$, and annihilation operators, $a_{is,\mu}$, acting on orbital μ of particle type i with spin s that follow the set of anticommutation relations for fermions

$$\{a_{is,\mu}^{\dagger}, a_{is',\nu}^{\dagger}\} = 0$$

$$\{a_{is,\mu}, a_{is',\nu}\} = 0$$

$$\{a_{is,\mu}^{\dagger}, a_{is',\nu}\} = \delta_{\mu\nu}\delta_{ss'} ,$$

$$(40)$$

where $\{\cdot, \cdot\}$ is the anticommutator. Operators belonging to different particle types commute since they act on different subspaces.

We denote the basis functions of the Fock space as occupation number vectors $|\sigma_{i,1}, \cdots, \sigma_{i,L_i}\rangle$, where $\sigma_{i,\mu}$ is the occupation number of the spatial orbital $\varphi_{i,\mu}$. The Hamiltonian, \mathcal{H} , acts on the nuclear-electronic Fock space, which is spanned by the direct product of the occupation number vectors (ONVs) of all particle types $(|\boldsymbol{\sigma}\rangle)$

$$|\boldsymbol{\sigma}\rangle = |\boldsymbol{\sigma}_1\rangle \otimes |\boldsymbol{\sigma}_2\rangle \otimes \cdots \otimes |\boldsymbol{\sigma}_{N_{\rm t}}\rangle = |\boldsymbol{\sigma}_1, \boldsymbol{\sigma}_2, \cdots, \boldsymbol{\sigma}_{N_{\rm t}}\rangle .$$
 (41)

We restrict the presentation to the spin-restricted formalism for spin- $\frac{1}{2}$ fermionic particles. In this case, an orbital can be either empty, occupied with a spin-up or spin-down particle, or doubly occupied, $|\sigma_{i,\mu}\rangle \in \{|0\rangle, |\uparrow\rangle, |\downarrow\rangle, |\uparrow\downarrow\rangle\}$. The full configuration interaction (FCI) wave function reads in terms of ONVs

$$|\Psi_{\rm FCI}\rangle = \sum_{\boldsymbol{\sigma}_1 \boldsymbol{\sigma}_2 \cdots \boldsymbol{\sigma}_{N_{\rm t}}}^{N_{\rm FCI}} C_{\boldsymbol{\sigma}_1 \boldsymbol{\sigma}_2 \cdots \boldsymbol{\sigma}_{N_{\rm t}}} |\boldsymbol{\sigma}_1\rangle \otimes |\boldsymbol{\sigma}_2\rangle \otimes \cdots \otimes |\boldsymbol{\sigma}_{N_{\rm t}}\rangle = \sum_{\boldsymbol{\sigma}} C_{\boldsymbol{\sigma}} |\boldsymbol{\sigma}\rangle , \qquad (42)$$

with coefficients $C_{\sigma_1\sigma_2...\sigma_{N_t}}$ that form the CI coefficient tensor. The exact CI tensor is obtained by exact diagonalization of the Hamiltonian in the FCI basis.

2.4 DMRG as nuclear-electronic FCI solver

The FCI space spans all possible ONVs with identical numbers of particles. Its size grows factorially with the dimension of the molecular orbital basis for each particle type. Exact diagonalization of \mathcal{H} in this basis is computationally feasible only for systems composed of a few particles. The DMRG algorithm aims at the FCI solution by approximating the ground and excited states as matrix product states (MPSs) where the CI tensor of Eq. (42) is represented by its low-rank tensor-train (TT) factorization:

$$|\Psi_{\rm MPS}\rangle = \sum_{\boldsymbol{\sigma}} \underbrace{\sum_{a_1, a_2, \dots, a_{L-1}}^{m} M_{1, a_1}^{\sigma_1} M_{a_1, a_2}^{\sigma_2} \cdots M_{a_{L-1}, 1}^{\sigma_L}}_{C_{\boldsymbol{\sigma}}} |\boldsymbol{\sigma}\rangle , \qquad (43)$$

The MPS in Eq. (43) is defined by $\mathcal{O}(Lm^2)$ parameters. By the TT factorization, C_{σ} is decomposed into a product of (L-2) rank-3 tensors $M_{a_{i-1},a_i}^{\sigma_i}$ and two rank-2 tensors at sites 1 and L, respectively. The maximum value of the auxiliary indices a_i , is known as

bond dimension m and controls the accuracy of the MPS factorization. By systematically increasing m, Eq. (43) can approximate the FCI wave function to arbitrary accuracy.^{45–55,64,65}

Analogously to the MPS, the Hamiltonian operator can be encoded in a tensor-decomposed form as a so-called matrix-product operator (MPO) being

$$\mathcal{H} = \sum_{\boldsymbol{\sigma},\boldsymbol{\sigma}'}^{N_{\text{FCI}}} \sum_{b_{1},b_{2}...,b_{L-1}}^{b_{\text{max}}} H_{1,b_{1}}^{\sigma_{1},\sigma_{1}'} H_{b_{1},b_{2}}^{\sigma_{2},\sigma_{2}'} \cdots H_{b_{L-1},1}^{\sigma_{L},\sigma_{L}'} |\boldsymbol{\sigma}\rangle \langle \boldsymbol{\sigma}'| \quad .$$
(44)

In contrast to the MPS, the Hamiltonian representation of Eq. (44) is exact; the algorithm for the MPO construction introduced in Ref. 66 was applied to electronic,⁶⁷ as well as vibrational⁶⁸ Hamiltonians. We recently extended this algorithm to Hamiltonians describing systems composed of multiple types of quantum particles.⁴ In this case, each DMRG lattice site is associated with a different particle type, which makes it difficult to impose the proper wave function symmetry. We employ the symmetry-adapted DMRG algorithm introduced in Ref. 69 to enforce the conservation of the particle number for each particle type. For indistinguishable fermionic particles, we ensure the proper antisymmetry of the wave function with the Jordan–Wigner transformation,⁴ as suggested in Ref. 70. Note that, unlike the electronic formulation of DMRG, different so-called Jordan–Wigner filling operators must be defined for each particle type. As shown in our previous work,⁴ the Jordan–Wigner counterpart of Eq. (39) can be straightforwardly encoded as an MPO as described in Ref. 67. In general, we divide the DMRG lattice into sublattices, one for each particle type, but we note that the algorithm is also capable of intertwining sites of different particles.

DMRG optimizes the MPS energy based on the variational principle similar to the alternating least-squares algorithm: in the one-site variant of the DMRG algorithm, the tensors \mathbf{M}^{σ_i} are optimized sequentially, starting from the first site and traversing the DMRG lattice. The optimization of a single tensor is called micro-iteration, while an iteration of the optimization of the whole MPS (once back and forth) is called macro-iteration or sweep. From Eqs. (43) and (44), the minimization of the energy of site *i* leads to the following eigenvalue problem for site i,

$$\sum_{\sigma_i'} \sum_{a_{i-1}',a_i'}^m \sum_{b_{i-1},b_i}^{b_{\max}} L_{a_{i-1},a_i'}^{b_{i-1}} H_{b_{i-1},b_i}^{\sigma_i,\sigma_i'} R_{a_i,a_i'}^{b_i} M_{a_{i-1}',a_i'}^{\sigma_i'} = E M_{a_{i-1},a_i}^{\sigma_i} .$$
(45)

The rank-3 tensors $L_{a_{i-1},a'_{i}}^{b_{i-1}}$ and $R_{a_{i},a'_{i}}^{b_{i}}$ collect the partial contraction of the MPS with the MPO for all sites ranging from 1 to (*i*-1) and from (*i*+1) to *L*, respectively. We solve the eigenvalue problem from Eq. (45) with the Jacobi–Davidson algorithm.⁷¹ To assess the simulation accuracy, we repeat the DMRG optimization with increasing bond dimension, *m*, and monitor the energy convergence.

3 Orbital entanglement in Nuclear-Electronic Wave Functions

In this section, we introduce an entropy-based metric to quantify inter- and intra-species orbital entanglement based on the one- and two-orbital von Neumann entropy. To obtain the von Neumann entropy of a given set of orbitals, i.e, a single or two orbitals, the Hilbert space is partitioned into the system and an environment, where the system corresponds to the Hilbert space of the target orbital space, while the environment is constructed of all remaining orbitals.⁵⁸ With the single- and two-orbital entropies, we can subsequently obtain the mutual information between pairs of orbitals. This allows us to employ the Fiedler⁷² orbital ordering on the sublattices of the particle types to enhance the convergence of the DMRG optimization.^{73,74} To obtain the entropies, we calculate the one- and two-orbital reduced density matrices as described in the following.

3.1 One-Orbital Reduced Density Matrices

A pure state $\rho = |\Psi\rangle \langle \Psi|$ can be partitioned into two entangled subsystems, referred to as system $(\sigma_{i,\mu})$ and environment $(\boldsymbol{\kappa})$, with the wave function of Eq. (42) re-written as⁷⁵

$$\begin{aligned} |\Psi_{\text{FCI}}\rangle &= \sum_{\boldsymbol{\kappa},\sigma_{i,\mu}} C_{\boldsymbol{\kappa},\sigma_{i,\mu}} |\kappa_{1},\ldots,\sigma_{i,\mu},\ldots,\kappa_{L-1}\rangle \\ &= \sum_{\boldsymbol{\kappa},\sigma_{i,\mu}} \eta_{i,\mu} C_{\boldsymbol{\kappa},\sigma_{i,\mu}} |\kappa_{1},\ldots,\kappa_{L-1},\sigma_{i,\mu}\rangle \\ &= \sum_{\boldsymbol{\kappa},\sigma_{i,\mu}} \eta_{i,\mu} C_{\boldsymbol{\kappa},\sigma_{i,\mu}} |\boldsymbol{\kappa}\rangle \otimes |\sigma_{i,\mu}\rangle, \end{aligned}$$

$$(46)$$

where $\eta_{i,\mu}$ is the resulting phase factor from permuting the columns of the Slater determinants. Here, the system is defined as the μ -th orbital of the *i*-th particle on the DMRG lattice and the environment, $|\kappa\rangle$, collects all other sites on the lattice. The von Neumann entropy is defined as

$$S = -\mathrm{Tr}\left[\rho \ln \rho\right],\tag{47}$$

where S = 0 for a pure state and $S = \ln L$ for a maximally mixed state, L is the dimension of the lattice. We can quantify the degree of entanglement of the orbital μ of particle type i with the environment according to its single-orbital entropy as

$$s(1)_{i,\mu} = -\operatorname{Tr}_{\kappa} \left[\rho_{i,\mu} \ln \rho_{i,\mu} \right], \tag{48}$$

where the trace is calculated over the states of the environment and $\rho_{i,\mu}$ is the one-orbital reduced density matrix (10-RDM).

The 1o-RDM can be straightforwardly calculated by substituting Eq. (46) into the definition $\rho_{i,\mu} = \text{Tr}_{\kappa} |\Psi\rangle \langle\Psi|$. This is, however, computationally very inefficient, since the CI coefficients are explicitly required. A different strategy relies on the following projection operator $\mathcal{O}_{i,\mu}^{59}$

$$\left(\mathcal{O}_{i,\mu}\right)_{\sigma\sigma'} = \sum_{\boldsymbol{\kappa}} |\boldsymbol{\kappa}\rangle \otimes |\sigma_{i,\mu}\rangle \left\langle \sigma'_{i,\mu} \right| \otimes \left\langle \boldsymbol{\kappa} \right| = |\sigma_{i,\mu}\rangle \left\langle \sigma'_{i,\mu} \right| \otimes I_{\boldsymbol{\kappa}} , \qquad (49)$$

where we could introduce the identity, I_{κ} , due to the completeness of the $|\kappa\rangle$ basis. The matrix elements of the 10-RDM can be recast as

$$(\rho_{i,\mu})_{\sigma\sigma'} = \left\langle \Psi \left| \left(\mathcal{O}_{i,\mu} \right)_{\sigma\sigma'} \right| \Psi \right\rangle.$$
(50)

The one-orbital von Neumann entropy can then be determined after diagonalizing the 1o-RDM as

$$s(1)_{i,\mu} = -\sum_{\lambda \in \operatorname{spec}(\rho_{i,\mu})} \lambda \ln \lambda .$$
(51)

In the following, we drop the indices i and μ for the sake of readability, whenever they are not explicitly required. We derive the 10-RDM for a system consisting of multiple spin- $\frac{1}{2}$ fermions of different types.

The single-orbital transition operator, $\mathcal{O}_{\sigma\sigma'}$, is defined by 16 matrix elements, given by all combinations of two basis states σ and σ' . We re-label the transition operators, $\mathcal{O}_{\sigma\sigma'}$, by mapping the indices $\sigma\sigma'$ onto a number n = 1, 2, ..., 16, as introduced in our previous publication,⁷⁶ according to

The matrix elements of the operators are given by $O_{kl}^{(n)} = \delta_{(l+d(k-1)),n}$ for $n = 1, \ldots, d^2$. The states are labeled by $k, l = 1, \ldots, d$, and d denotes the dimension of the basis (where d = 4

for spin- $\frac{1}{2}$ particles). For the 10-RDM, only transition operators that conserve the particle number will have a non-zero expectation value over an MPS with a well-defined number of particles. Additionally, an optimized MPS is an eigenfunction of the $S_{z,i}$ operator for all fermionic particle types *i*. Therefore, the matrix elements of operators that do not conserve $S_{z,i}$ will be zero as well.

It is convenient to calculate the expectation value, $\langle \Psi | \mathcal{O}^{(n)} | \Psi \rangle$, of a transition operator starting from its second-quantized form. In the case of spin- $\frac{1}{2}$ fermions, the transition operators in second quantization are presented in Ref. 76. We can obtain the spectrum of the 10-RDM as

$$\operatorname{spec}(\rho_{i,\mu}) = \{ \langle \mathcal{O}_{i,\mu}^{(1)} \rangle, \langle \mathcal{O}_{i,\mu}^{(6)} \rangle, \langle \mathcal{O}_{i,\mu}^{(11)} \rangle, \langle \mathcal{O}_{i,\mu}^{(16)} \rangle \} .$$
(53)

3.2 Two-Orbital Reduced Density Matrices

The two-orbital reduced density matrix (2o-RDM) is obtained by applying the derivation presented in the previous paragraph to a system of two orbitals, $\sigma_{i,\mu}$ and $\tau_{j,\nu}$, that may belong to different particle types. The matrix elements of the 2o-RDM are conveniently expressed in terms of the two-site transition operator:

$$\left(\mathcal{O}_{ij,\mu\nu}\right)_{\sigma\tau,\sigma'\tau'} = \sum_{\substack{\boldsymbol{\kappa}\\\sigma_{i,\mu}\sigma'_{i,\mu}\\\tau_{j,\nu}\tau'_{j,\nu}}} |\boldsymbol{\kappa}\rangle \otimes |\sigma_{i,\mu},\tau_{j,\nu}\rangle \left\langle \sigma'_{i,\mu},\tau'_{j,\nu}\right| \otimes \left\langle \boldsymbol{\kappa}\right| = |\sigma_{i,\mu}\rangle \left\langle \sigma'_{i,\mu}\right| \otimes |\tau_{j,\nu}\rangle \left\langle \tau'_{j,\nu}\right| \otimes I_{\boldsymbol{\kappa}} \quad , \quad (54)$$

where κ refers to the environment states. The matrix elements of the 2o-RDM consequently read

$$\left(\rho_{ij,\mu\nu}\right)_{\sigma\tau,\sigma'\tau'} = \left\langle \Psi \left| \left(\mathcal{O}_{ij,\mu\nu}\right)_{\sigma\tau,\sigma'\tau'} \right| \Psi \right\rangle.$$
(55)

If the dimension of the basis at site μ of particle type *i* is *d* and at site ν of particle type *j* is *d'*, then the size of the basis of $\rho_{ij,\mu\nu}$ will be *dd'*. Consequently, $\rho_{ij,\mu\nu} \in \mathbb{R}^{dd' \times dd'}$. In the case of two spin- $\frac{1}{2}$ particle types, dd' = 16.

The matrix elements of the 2o-RDM can be expressed in terms of products of singleorbital transition operators, $\mathcal{O}_{i,\mu}^{(n)}$ and $\mathcal{O}_{j,\nu}^{(m)}$, of the one-orbital density matrix acting on site μ and ν , respectively, defined in Eq. (49). The elements of $\rho_{ij,\mu\nu}$ are written as

$$(\rho_{ij,\mu\nu})_{kl,pq} = \mathcal{O}_{i,\mu}^{(n)} \mathcal{O}_{j,\nu}^{(m)} , \qquad (56)$$

and mediate a transition from state $|p,q\rangle$ to $|k,l\rangle$. Here, n = p + d(k-1), m = q + d'(l-1), where p and k label states of site μ , and q and l label states of site ν . As for the 1o-RDM, the 2o-RDM matrix must conserve both the number of particles and the value of the total spin projected onto the z-axis, S_z .

We first consider the canonical case of the 2o-RDM for sites belonging to the same spin- $\frac{1}{2}$ fermionic particle type *i*. Here, the matrix decomposes into 9 different blocks, $\rho_{ii,\mu\nu}^{N,S_z}$, and hence simplifies to

$$\rho_{ii,\mu\nu} = \rho_{ii,\mu\nu}^{0,0} \oplus \rho_{ii,\mu\nu}^{1,-\frac{1}{2}} \oplus \rho_{ii,\mu\nu}^{1,\frac{1}{2}} \oplus \rho_{ii,\mu\nu}^{2,-1} \oplus \rho_{ii,\mu\nu}^{2,0} \oplus \rho_{ii,\mu\nu}^{2,1} \oplus \rho_{ii,\mu\nu}^{3,-\frac{1}{2}} \oplus \rho_{ii,\mu\nu}^{3,\frac{1}{2}} \oplus \rho_{ii,\mu\nu}^{4,0} , \qquad (57)$$

where N is the particle number. For the matrix elements of the blocks $\rho_{ii,\mu\nu}^{N,S_z}$, expressed with single-orbital transition operators, $\mathcal{O}_{i,\mu}^{(n)}$, we refer to Ref. 76.

Due to particle number conservation, the 2o-RDM for orbitals belonging to particles of different types is diagonal with elements consisting of all combinations of the diagonal transition operators from the respective one-orbital density matrices. Therefore, the spectrum of the two-orbital reduced density matrix for two different fermions of particle types i and j reads

spec
$$(\rho_{ij,\mu\nu}) = \{ \langle \mathcal{O}_{i,\mu}^{(n)} \mathcal{O}_{j,\nu}^{(m)} \rangle : n, m = 1, 6, 11, 16 \} .$$
 (58)

The two-orbital entropy is calculated as

$$s(2)_{ij,\mu\nu} = -\sum_{\lambda \in \operatorname{spec}(\rho_{ij,\mu\nu})} \lambda \ln \lambda .$$
(59)

where λ are the eigenvalues of the 2o-RDM matrix, in our case calculated for an optimized MPS. The mutual information between orbitals μ and ν can then be obtained according to

$$I_{ij,\mu\nu} = \frac{1}{2} \left(s(2)_{ij,\mu\nu} - s(1)_{i,\mu} - s(1)_{j,\nu} \right) .$$
(60)

4 Numerical Results

In this section, we calculate ground-state energies, vibrational transition frequencies and proton densities of HeHHe⁺ and HCN. While the electronic molecular orbitals are approximated with the atomic basis by Pople,⁷⁷ the Karlsruhe basis sets,⁷⁸ and the correlation consistent basis sets,^{78,79} the protonic basis (PB) are chosen as PB4-D = {4s3p2d}, PB4-F1 = {4s3p2d1f}, and PB5-G = {5s4p3d2f1g} that were recently introduced by Hammes-Schiffer and coworkers.⁸⁰ The Hammes-Schiffer PB Gaussian width parameters were optimized to reproduce the ground-state energy and proton density, calculated with CCSD, and the vibrational excitation energies, calculated with time-dependent nuclear-electronic HF, of HCN and FHF⁻, with reference data calculated with the Fourier grid Hamiltonian^{81,82} (FGH) method.

In the following, we indicate the combined electronic (X) and protonic (Z) basis sets as $[e^{-}:(X),p^{+}:(Z)]$. For cases in which we use different electronic basis sets (X) and (Y) for atoms A and B, respectively, we refer to the corresponding notation as $[e^{-}:A(X)B(Y),p^{+}:(Z)]$. We calculated nuclear-electronic HF energies and orbitals with our implementation of the theory presented so far that exploits the DIIS algorithm⁶³ to enhance the convergence of the SCF iterations and relies on the Libint library for integral evaluation.⁸³

The NEHF molecular orbital integrals serve to construct the Hamiltonian MPO, as outlined in Sec. 2.4. Depending on the number of particles and the basis set size, which is equal to the DMRG lattice size L, the bond dimension m can be tuned to reach the desired compromise between accuracy and computational effort. The nuclear-electronic DMRG algorithm is implemented in the open-source QCMaquis program.⁸⁴ If not stated otherwise, the DMRG lattice is constructed with NEHF orbitals which are sorted with the canonical ordering, i.e., with increasing NEHF orbital energy, and it is divided into separate sublattices, one for each particle type. All DMRG calculations were performed with the two-site formulation to enhance the DMRG convergence.⁸⁵

However, the optimization may converge to local minima of the energy functional with this setup. In these cases, we improve DMRG convergence with: (i) the Fielder ordering, ^{58,72} or (ii) natural orbitals (NOs). The former is a solution to the problem of inefficient optimization when pairs of highly entangled orbitals end up at a distance on the lattice. In fact, this will be the case when orbitals are sorted with the canonical ordering. The Fielder ordering is based on the mutual information between orbital pairs on the lattice and optimizes the ordering based on the assumption that pairs of entangled orbital should be close to each other on the lattice.⁵⁸ In this work, we optimize the ordering separately for the protonic and the electronic sublattices. We note that the Fiedler ordering requires an additional initial optimization of the MPS, based on which the mutual information is calculated. In our previous work,⁶¹ we have shown that the mutual information is sufficiently converged within less than 8 sweeps and with a moderate bond dimension of m = 250 - 500. Additionally, NEHF-DMRG convergence can be enhanced also by constructing the MPS based on NOs. Under the assumption that the main features of the one-particle reduced density matrix do not change qualitatively with the bond dimension m, we obtain the approximate NOs from a low-m nearly-converged MPS. This procedure enables us to screen and sort the orbitals based on their natural orbital occupation numbers (NOONs). It is known^{86,87} that the CI expansion converges more rapidly with NOs and that the orbitals that have a vanishing occupation number contribute negligibly to the CI expansion. Hence, those NOs can be screened out. Moreover, the NOs can significantly reduce the multireference character of nuclear-electronic wave functions, as was observed with the HBCI method.^{5,6} We note here that the Fiedler ordering does not improve upon the ordering of NOs based on their NOONs.

For the evaluation of the NOs, see Appendix A.

4.1 The HeHHe⁺ molecular Ion

The Helium nuclear point charges are placed at the equilibrium position of the electronic potential energy surface evaluated with all-electron CCSD,⁶ that is, at ± 1.74535105 Bohr on the *x*-axis. The NEHF-SCF ground-state energies are shown in Tab. 1 for different combinations of electronic and protonic basis sets. We note that by increasing the size of the latter, from PB4-D (25 functions) to PB4-F1 (35 functions) to PB5-G (69 functions), the energy does not decrease monotonically. Most likely, this effect is a consequence of the PB basis sets that are not solely optimized with respect to the CCSD energy, but also with respect to proton densities and vibrational excitation energies.⁸⁰

Table 1: NEHF energies for the HeHHe $^+$ molecule with different basis sets for the electrons and the proton.

p ⁺ /e ⁻	def2-SVP	def2-TZVP	cc-pVTZ	$\frac{\text{He(cc-pVTZ)}}{\text{H(cc-pV5Z)}}$
PB4-D	-5.771739	-5.781570	$-5.785\ 569$	$-5.786\ 434$
PB4-F1	-5.771 735	-5.781 566	$-5.785 \ 635$	$-5.786\ 431$
PB5-G	$-5.771\ 740$	-5.781 562	$-5.785\ 638$	$-5.786\ 434$

We investigate the DMRG ground-state energy convergence with respect to the bond dimension m for the [e⁻:(cc-pVTZ),p⁺:(PB4-D)] basis set. The results shown in Tab. 2 suggest that for $m \ge 500$ the energy is converged to 1 mHa, and with $m \ge 1000$ better than 1 μ Ha.

Table 2: NEHF-DMRG energies of HeHHe⁺ calculated with the $[e^{-}:(cc-pVTZ), p^{+}:(PB4-D)]$ basis sets, i.e., L = 70, and with increasing bond dimension m.

\overline{m}	Energy/Ha
250	-5.881 944
500	$-5.882\ 161$
1000	-5.882 226
1500	-5.882 226

We report in Tab. 3 the NEHF-DMRG ground and first excited state energies. For a given electronic basis set, the ground-state energy is converged to 0.1 mHa with the PB4-F1 protonic basis set, and the energy decreases significantly (by 30 mHa) from the def2-SVP to the cc-pVTZ basis set. In contrast to the Hartree–Fock energy (Tab. 1), we observe that the NEHF-DMRG energy decreases continuously with the proton basis set size, as one would expect for a a class of basis sets designed for correlated calculations. With the two largest basis sets, i.e., [e⁻:He(cc-pVTZ)H(cc-pV5Z)] for electrons and [p⁺:(PB4-D)] and [p⁺:(PB4-F1)] for the proton, we carried out DMRG calculations with NOs by including in the protonic lattice only the orbitals with NOON > 10^{-12} . The basis set pruning through NOON accelerates the DMRG convergence by reducing the lattice size L. With the PB4-D basis set, 13/25 orbitals NOs have NOONs below the threshold and for PB4-F1 it was 22/35. The removal of these NOs allows us to converge in both cases the m = 500 MPS with L = 112 and L = 113, respectively.

We compare our DMRG ground-state energies to data taken from Ref. 6 obtained with the HBCI(SDTQ) method⁶ which includes for HeHHe⁺ all excitations. The lowest energy obtained with HBCI is $-5.887\ 293$ Ha, with the [e⁻:He(cc-pVTZ)H(cc-pV5Z),p⁺:(8s8p8d)] basis set. For the same electronic basis set, but with the PB4-D basis set for the proton, the converged NEHF-DMRG energy is $-5.887\ 271$ Ha. Hence, the resulting energy is 0.022 mHa above the HBCI energy where the latter relied on the same electronic basis but a larger protonic basis, i.e., 80 orbitals against 12 orbitals after pruning (or 25 orbitals before). By including *f*-type functions with the PB4-F1 basis set, the final NEHF-DMRG energy is 0.343 mHa below the HBCI energy. Here, due to the pruning, the size of the DMRG lattice was increased only by one site compared to the PB4-D basis set.

4.2 Excited-State Calculation

Among the DMRG approaches for excited-state calculations available in the literature,^{88–91} we optimize excited states with a state-specific DMRG optimization constrained to the space

Table 3: NEHF-DMRG ground (N = 0) and excited (N = 1) state energies for the HeHHe⁺ molecule with different basis sets for the electrons and the quantum proton. The bond dimension was m = 1000. L_{e^-} and L_{p^+} are provided in parentheses. The energy obtained with the HBCI method and the [e⁻:He(cc-pVTZ)H(cc-pV5Z),p⁺:(8s8p8d)] basis set, taken from Ref. 6, is E = -5.887 293 Ha.

				$II_{\alpha}(\alpha \alpha n VTT7)$
p^+/e^-	def2-SVP (15)	def2-TZVP (18)	cc-pVTZ (45)	$\frac{\text{He(cc-pVTZ)}}{\text{H(cc-pV5Z)}} (100)$
$E_{N=0}/\text{Ha}$				
PB4-D (25)	-5.849810	-5.861894	-5.882226	$-5.887271^{m=500}$
PB4-F1 (35)	-5.849929	-5.862012	-5.882358	-5.887626 $^{m=500}$
PB5-G (69)	-5.849945	-5.862029	-5.882467	
$E_{N=1}/\text{Ha}$				
PB4-D	-5.840512	-5.852474	-5.873610	
PB4-F1	-5.841252	-5.853282	-5.875386	
PB5-G	-5.841417	-5.853493	-5.875831	
$\Delta E/\mathrm{cm}^{-1}$				
PB4-D	2041	2068	1891	
PB4-F1	1904	1916	1530	
PB5-G	1872	1873	1460	

orthogonal to the ground state, as described in Ref. 67. The first excited-state energies of HeHHe⁺ for different protonic and electronic basis sets are shown in Tab. 3. By contrast to the ground state, the energy convergence with respect to the protonic basis set size is slower for the excited state, and the PB4-F1 basis set is necessary to converge the energy below 1 mHa. This is a further indication that the protonic wave function, which is more delocalized for excited states, requires higher angular momentum protonic orbitals or floating functions which are not centered at the BO equilibrium geometry.⁴

We extend the analysis of the excited-state energy convergence to the comparison with the three-dimensional FGH method based on a Born–Oppenheimer PES calculated with FCI based on the 6-31G basis set which contains 2s orbitals at H and He.⁷⁷ The results are taken from Ref.²⁸ For the comparison, we employ the 6-31G basis set for the He atoms, which are set apart by 3.40151 Bohr, and we successively increase the electronic basis set size for the H atom and the PB basis set size. The NEHF-DMRG results for bond dimension m = 1000 are plotted in Fig. 1 and listed in Tab. 4. For the 6-31G electronic basis set, the discrepancy with the FGH energy difference is remarkable: while the latter constructs the delocalized proton wave function based on the 6-31G PES, the NEHF-DMRG wave function does not have diffuse function, which are needed to populate regions of space far from the equilibrium BO geometry, especially for the excited states. This energy difference vanishes with the Dunning basis set cc-pVTZ which contains up to d orbitals. For the largest basis set, def2-QZVP, which includes up to f orbitals, NEHF-DMRG converges toward smaller energy differences than FGH. This result suggests that the error associated with the PES might be greater than a few hundred cm⁻¹.

We highlight here the methodological advantage: while 64³ single-point calculations were necessary to approximate the Hydrogen PES in the field of fixed Helium atoms on a threedimensional grid,²⁸ a single NEHF-DMRG calculation approximates the zero-point energy proton electron wave function. Conversely, the downside of nuclear-electronic methods is the need for large basis sets that increases the computational cost of nuclear-electronic post-SCF methods.

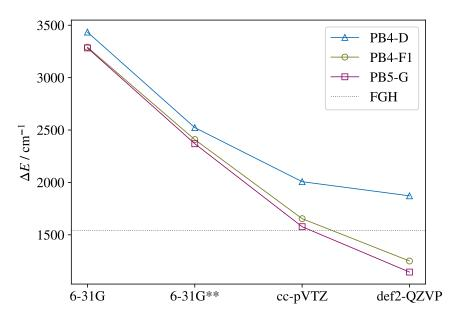


Figure 1: Energy differences (in cm⁻¹) of ground and first excited state of the HeHHe⁺ molecule obtained with the 6-31G electronic basis⁷⁷ for He and different electronic and nuclear basis sets for the proton. The He–He distance is 3.40151 Bohr and m = 1000. The reference excitation energy, obtained with FCI for the electrons and the 3D Fourier Grid Hamiltonian (FGH) for the proton^{81,82} with the 6-31G basis set, is $\Delta_{\rm FGH} = 1541 \text{ cm}^{-1}$.²⁸

Table 4: Energy differences (in cm⁻¹) between ground and first excited state of the HeHHe⁺ molecule obtained with the 6-31G electronic basis⁷⁷ and different PB nuclear basis sets, for a He–He distance of 3.40151 Bohr and m = 1000. The reference excitation energy, obtained with FCI for the electrons and 3D Fourier Grid Hamiltonian (FGH) for the proton^{81,82} with the 6-31G basis set, is $\Delta_{\rm FGH} = 1541 {\rm ~cm^{-1}}.^{28}$

p^+	Δ_{DMRG}	$\Delta_{\rm DMRG} - \Delta_{\rm FGH}$
$e^{-}: 6-31G(He)/6-31G(H)$		
PB4-D	3435	1894
PB4-F1	3291	1750
PB5-G	3284	1743
$e^{-}: 6-31G(He)/6-31G^{**}(H)$		
PB4-D	2523	982
PB4-F1	2409	868
PB5-G	2369	828
$e^{-}: 6-31G(He)/cc-pVTZ(H)$		
PB4-D	2007	466
PB4-F1	1654	113
PB5-G	1577	36
e^{-} : 6-31G(He)/def2-QZVP(H)		
PB4-D	1872	331
PB4-F1	1250	-291
PB5-G	1145	-396

4.3 **Proton Density and Multireference Effects**

In this section, we present one- and three-dimensional proton densities for the lowest vibrational states of HeHHe⁺ with He–He distance of 3.49 Bohr. For the evaluation of particle densities see Eq. (64) in Appendix A. The qualitative features of the proton densities for the lowest four states are shown in Fig. 2, and the quantitative analysis of ground state proton density and comparison with reference data is shown in Fig. 3. For a quantitative comparison of proton densities, we consider on- and off-axis densities (on-axis refers to the bond-axis, on which the proton's basis functions are centered in this context, and off-axis refers to the axis that is perpendicular to the bond axis and passes through the centers of the protonic basis function. The NEHF proton distributions are much more localized than the NEHF-DMRG ones, with the NEHF density of the proton at the center of mass being ≈ 25 a.u. higher than the NEHF-DMRG ones. Proton overlocalization in single configuration nuclear-electronic wave function is a well known phenomenon that has been investigated for different systems, e.g., HeHHe⁺, HCN, and FHF⁻, and different basis sets.^{6,8} This has usually been taken as an indication that the nuclear-electronic wave function is even qualitatively well described only by a multi-determinantal expansion.

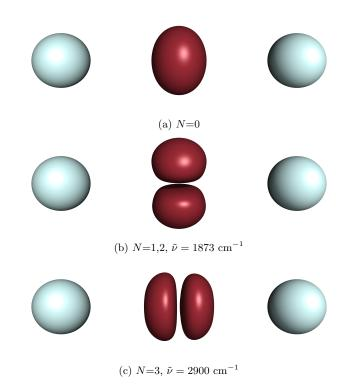


Figure 2: Proton densities and vibrational transition frequencies for (a) the ground state, (b) the degenerate out-of-plane bends, and (c) the antisymmetric stretching mode in the fourth excited state of the HeHHe⁺ ion. The He–He distance is 3.49 Bohr. The results for each state were obtained with NEHE-DMRG (m = 1000), and the [e⁻:(def2-TZVP),p⁺:(PB5-G)] basis set. The isosurface value chosen is 0.3 a.u.

Consequently, a proper inclusion of electron-proton correlation effects through multideterminantal wave function is crucial to reproduce the delocalized proton density correctly. We address the problem of approximating the FCI wave function with the DMRG. In Fig. 3, the NEHF-DMRG results are compared with HBCI(SDTQ) proton densities obtained with the [e⁻:He(cc-pVTZ)H(cc-pV5Z),p⁺:(8s8p8d)] basis set and FGH results obtained with the BO-CCSD method (note that the data are obtained from a different geometry and method

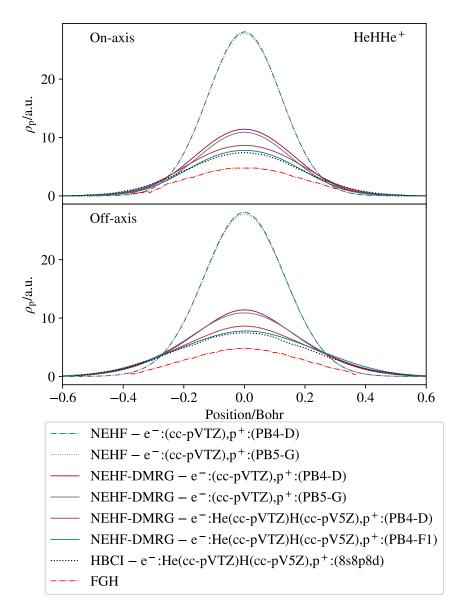


Figure 3: NEHF and NEHF-DMRG on and off-axis proton densities for HeHHe⁺ obtained with the different basis sets and He nuclei centered at ± 1.74535105 Bohr. The DMRG calculations with [e⁻:(cc-pVTZ),p⁺:(PB5-G)], [e⁻:He(cc-pVTZ)H(cc-pVQZ),p⁺:(PB5-G)], [e⁻:He(cc-pVTZ)H(cc-pV5Z),p⁺:(PB4-D)], and [e⁻:He(cc-pVTZ)H(cc-pV5Z),p⁺:(PB4-F1)] were carried out with the Fiedler ordering and NOs. m = 1000 for all calculations but the ones with the cc-pV5Z basis sets, where m = 500. The HBCI and FGH results are takend from Ref. 6.

compared to the FGH data presented above). Both the HBCI(SDTQ) and FGH results are taken from Ref. 6. As for the ground-state energy, results show that the protonic basis set size has a relatively small effect on the ground-state proton density, while the He electronic basis set is less decisive for the proton density convergence and properties. As a consequence, we keep the latter fixed. For the PB4-D basis set, both the energy and the proton density decrease significantly by increasing the electronic basis at the H nucleus from cc-pVTZ to cc-pV5Z. For basis sets larger than [e⁻:(cc-pVTZ),p⁺:(PB4-D)], we carried out DMRG calculations with NOs by including in the protonic lattice only the orbitals with NOON $> 10^{-12}$. Additionally, the best NEHF-DMRG result reproduces the reference FGH proton density qualitatively and matches the HBCI density, which was obtained with the same electronic and a larger protonic basis set.

We report in Fig. 4 the mutual information between protonic and electronic orbitals for the ground and the first excited state of the HeHHe⁺ molecule with def2-TZVP and PB4-D basis sets. The mutual information is calculated from the MPS optimized with m=1000. We note that the number of strongly entangled electronic orbitals is larger than the number of nuclear ones, even though entanglement is stronger between nuclear orbitals. Furthermore, the protonic single-orbital entropy decreases significantly with increasing orbital energy, while this is not the case for the electrons. This explains why the ground-state energy convergence with respect to the protonic basis set size is faster than that of the electronic basis set, as shown in Tab. 3, and why truncating the protonic basis does not lead to a significant loss in accuracy. As observed in Ref. 6 with HBCI, the orbital entanglement and, therefore, the multireference character of the nuclear-electronic wave function, is reduced when the MPS (or the CI wave function) is constructed based on the NOs.

To further investigate proton entanglement effects, Fig. 5 depicts the protonic molecular orbitals 1, 2, 3, 5, 10, and 12, of which 1, 5, and 10 are strongly correlated in the ground state. These orbitals, which are symmetric with respect to the inversion center of the molecule, transform according to the A_{1g} representation of the $D_{\infty h}$ point group. Hence, they are the only ones that can contribute to the totally symmetric ground-state wave function. Conversely, the corresponding mutual information diagram becomes less sparse for the first excited state MPS. The strongly correlated orbitals are in this case 2, 3, and 12, which transform according to the E_{1u} representation of the $D_{\infty h}$ point group, as shown in Fig. 5.

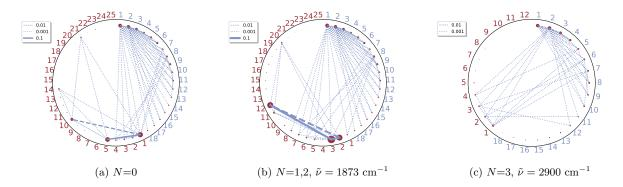


Figure 4: Mutual information and single-orbital entropies of the ground state with HF and natural orbitals and the first excited state with HF orbitals of the HeHHe⁺ molecular ion for a He–He distance of 3.49 Bohr, obtained with the basis set [e⁻:(def2-TZVP),p⁺:(PB4-D)]. Proton orbitals are associated with red numbers, and electron ones to blue numbers. The orbitals are numbered according to increasing orbital energy.

4.4 The HCN Molecule

We apply NEHF-DMRG to calculate the ground-state energy and proton density of HCN with electronic and protonic basis sets of increasing size. We fix the N nucleus at 4.1649564 Bohr, the C nucleus at 1.9611577 Bohr, and center the protonic orbitals at the origin. First, we optimize the MPS, with m = 500 or m = 750, and calculate the corresponding mutual information. We then calculate the NEHF-DMRG energy for larger m values based on the resulting Fiedler ordering. We report ground-state energies with various nuclear and electronic basis sets in Tab. 5 and on-axis and off-axis proton densities are shown in Fig. 6. We note that the protonic basis set size has a smaller effect on the proton density than the electronic basis set located at the proton's position. We compare our NEHF-DMRG results with HBCI(SDTQ) energies and proton densities obtained with the basis set [e⁻:CN(ccpVDZ)H(cc-pV5Z),p⁺:(8s8p8d)], taken from Ref. 6. The best NEHF-DMRG density has

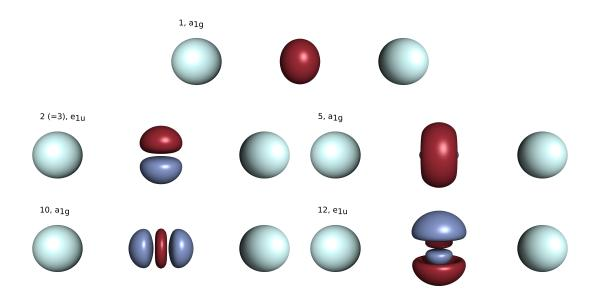


Figure 5: Proton orbitals 1, 2 (=3), 5, 10, and 12 of HeHHe⁺ for a He–He distance of 3.49 Bohr calculated with the basis set [e⁻:(def2-TZVP),p⁺:(PB4-D)]. Orbitals are numbered according to increasing orbital energy. The isosurface value chosen is 0.8 a.u.

been obtained with [e⁻:CN(cc-pVDZ)H(cc-pVQZ),p⁺:(PB4-F1)] and is closer to the FGH reference than HBCI(SDTQ) with a larger basis. In fact, NEHF-DMRG, which does not truncate the full-CI wave function, yields a lower absolute energy and a proton density closer to the FGH reference than truncated HBCI(SDTQ) results obtained with a larger basis set. This suggests that higher-order excitations contribute significantly to the nuclear-electronic wave function.

In the following, we analyze the nature of correlation effects for HCN based on orbital entanglement measures. We focus on the relative weight of intra-species (i.e., electronelectron and proton-proton) and inter-species (electron-proton) correlations. We report in the upper panel of Figure 7 the single-orbital entropy and mutual information of the NEHF-DMRG ground state wave function obtained with the $[e^-:CN(6-31G)H(cc-pVQZ),p^+:(PB4-$ D)] basis set, and the canonical orbital ordering. The orbital-entanglement diagram shows that the inter-species mutual information is consistently lower than 10^{-3} , while it is larger than 0.1 for the nuclear orbitals 1 and 5, as well as for the electronic orbitals 6, 7, 8, and 9. The inter-species entanglement is, in this case, smaller than the intra-species one and

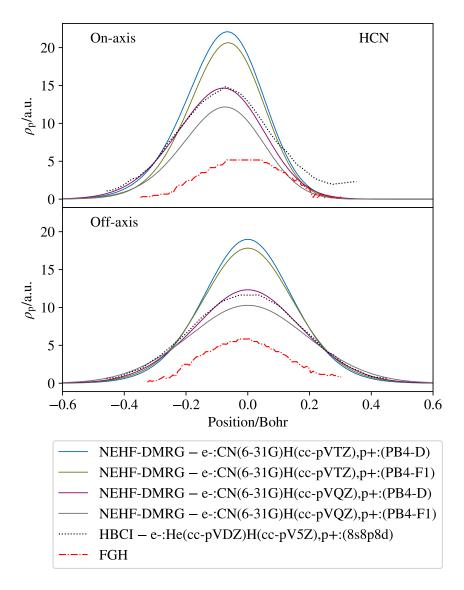


Figure 6: NEHF-DMRG (m = 1000) on and off-axis proton densities of HCN obtained with the 6-31G electronic basis set for the C and N atoms, the cc-pVTZ and cc-pVQZ electronic bases for the H atom, and the PB4-D and PB4-F1 protonic basis sets. The H atom is located at the origin, and the C and N nuclei are located at 1.961157773 Bohr and 4.1649564 Bohr on the x-axis, respectively. For comparison, we report the proton density obtained with the HBCI(SDTQ) and the [e⁻:CN(cc-pVDZ)H(cc-pV5Z),p⁺:(8s8p8d)] basis set, taken from Ref. 6.

Table 5: NEHF-DMRG (m = 1000) energies for the HCN molecule obtained with different electronic and protonic bases for the H atom. The electronic basis set for the C and N atoms is 6-31G. L_{e^-} and L_{p^+} are provided in parentheses. As reference values, the HBCI(SDTQ) energy obtained with [e⁻:CN(cc-pVDZ)H(cc-pV5Z),p⁺:(8s8p8d)] is E = -93.17069 Ha, while the nuclear-electronic CCSD energy is E = -93.1803 Ha and the CAS-SCF(10,39)/(1,14) is E = -93.1857 Ha, taken from Refs. 80 and 5, respectively. The two latter results are based on the [e⁻:CN(cc-pVDZ)H(cc-pV5Z),p⁺:(PB4-D)] basis set.⁸⁰ We report the electronic and protonic active space sizes in parentheses.

p ⁺ /e ⁻	$\frac{C,N(6-31G)}{H(cc-pVTZ)}$ (L = 33)	$\begin{array}{c} \text{C,N(6-31G)} \\ \text{H(cc-pVQZ)} \ (L=53) \end{array}$	$\frac{\text{C,N(cc-pVDZ)}}{\text{H(cc-pVQZ)}} (L = 65)$
NEHF			
PB4-D $(L = 25)$	-92.792643	-92.797787	/
PB4-F1 ($L = 35$)	-92.792812	-92.798135	-92.845254
DMRG			
PB4-D $(L = 25)$	-93.053328	-93.069328	/
PB4-F1 $(L = 35)$	-93.053690	-93.069620	-93.196494^{a}

 $^{a} m = 1500.$

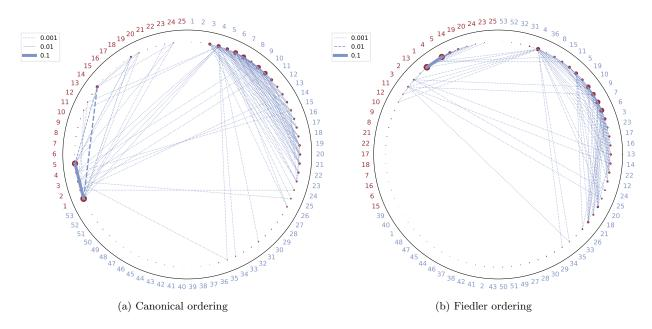


Figure 7: Mutual information and single-orbital entropies of the ground state of the HCN molecule obtained with NEHF-DMRG, the [e⁻:CN(6-31G)H(cc-pVQZ),p⁺:(PB4-D)] basis set, and canonical and Fiedler orbital ordering. Protonic orbitals are associated with red numbers, and electronic ones with blue numbers. The orbitals are numbered according to increasing orbital energy.

this confirms the efficiency of the intra-species Fiedler ordering. Note that the single-orbital entropy and mutual information decrease monotonically by increasing the electronic orbital index, which is not the case for the nuclear orbitals. This effect is also observable in the lower panel of Figure 7, where we report the entanglement diagram obtained with the Fiedler ordering. The orbital ordering optimization leads to a significantly more compact nuclear orbital entanglement, whereas the changes in the electronic one are only minor. This is confirmed by the relative value of the Fiedler cost function, which decreases from 71.3 to 6.64 for the protons, and only from 121.6 to 89.7 for the electrons. Figure 7 also shows that many orbitals, especially the nuclear ones, are associated with a mutual information smaller than 10^{-3} . The orbital basis could be, therefore, pruned based on the single-orbital entropy, in the spirit of automatic active space electronic-structure algorithms⁶¹ to reduce the computational cost associated with NEHF-DMRG. However, this scheme can be efficient only if the orbital entropies can be obtained from a partially converged NEHF-DMRG calculation. It has been demonstrated⁶¹ that this is the case for electronic wave functions and, as we show in Figures 8, the same holds true for nuclear-electron wave functions.

In fact, a bond dimension of m = 500 is sufficient to converge the protonic one-orbital entropy and, therefore, s(1) converge faster with bond dimension m than the energy. Conversely, the convergence of the NOON for the protonic orbitals with m is, instead, as slow as for the energy. These findings suggest that, as already observed for electronic-structure calculations,⁶¹ s(1) is a more robust correlation metric and therefore it is better suited to automatize nuclear-electron multireference calculations than NOONs.

5 Conclusions

In this work, we harnessed the synergies of a combination of the nuclear-electronic HF method with the DMRG algorithm to accurately represent multi-reference nuclear-electronic wave functions. We demonstrated that NEHF-DMRG reproduces the reference ground-state total

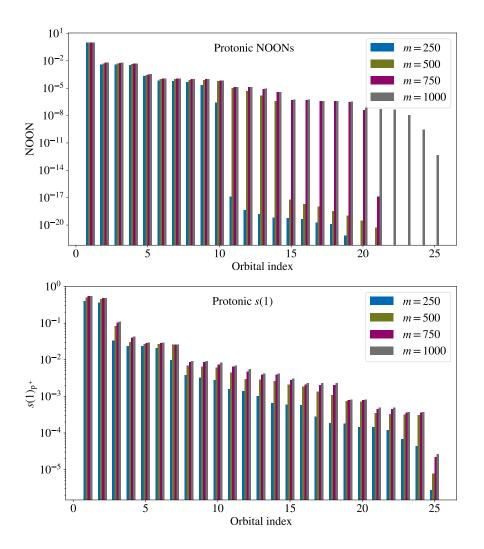


Figure 8: Protonic NOONs and single-orbital entropies, s(1), sorted decreasingly, with varying values for the bond dimension m of the orbitals of the HCN molecule, obtained with the basis set [e⁻:CN(6-31G)H(cc-pVQZ),p⁺:(PB4-D)].

energy and proton density of the HeHHe⁺ molecular ion. Additionally, for the HCN system, we were able to efficiently represent nuclear-electronic full-CI wave functions and yielded more accurate ground-state energy and proton density than state-of-the-art results obtained with larger basis sets.

We investigated the interplay of nuclear and electronic basis set effects on the energy convergence of NEHF and NEHF-DMRG. Our results suggest that the flexibility of the electronic basis set that is located at the position of the protonic basis set is especially crucial to obtain accurate proton-related properties. Moreover, the size of the protonic basis set becomes significantly more important for excited states, for which the nuclear probability amplitude is more delocalized. Finally, the size of the electronic basis sets located at the heavier nuclear point charges strongly affects the total energy of the system. For both systems, we note that high angular momentum atomic orbitals are necessary to qualitatively reproduce the FGH reference data for proton-related properties. This is an indication that improved basis sets might help reduce the active orbital space and the multi-reference character of the nuclear-electronic wave functions.

We extended the concepts of orbital entanglement and mutual information to nuclearelectronic wave functions, which provide measures to identify correlated orbitals qualitatively that belong to the same or different particle types. We optimized the mapping of the nuclearelectronic orbitals onto the DMRG lattice based on these entanglement measures to improve on the DMRG convergence.

This work paves the ground for the development of nuclear-electronic DMRG variants that can tackle the correlation problem more efficiently. In future works, we will develop an algorithm that applies DMRG only to the strongly-correlated orbitals and optimizes the orbitals with nuclear-electronic CAS-SCF.⁵ The quantum information metrics introduced here will enable us to fully automate these active-space-based methods, following the strategy of the AutoCAS algorithm^{61,92–94} for electronic-structure calculations. Our future work will also focus on designing the multi-reference extension of nuclear-electronic perturbative^{95,96} and CC-based approaches,^{97,98} based on their electronic-structure counterpart,^{99–105} to include efficiently the dynamical correlation lacking in active-space approaches. In this way, we will push NEHF-DMRG for molecules with multiple, near-degenerate protons that may display strong correlation effects.

Acknowledgments

R.F. is grateful to the Günthard Foundation for a PhD scholarship. A.M. acknowledges the Swiss National Science Foundation (SNSF) for the funding received through the Early Postdoc Mobility fellowship (grant number P2EZP2_187994).

A Particle-Densities and Natural Orbitals

The particle density operator for a given particle type i follows from the correspondence principle as

$$\gamma_i(\mathbf{r}) = \sum_{\mu}^{N_i} \delta(\mathbf{r} - \mathbf{r}_{i,\mu}), \tag{61}$$

where $\delta(\mathbf{r})$ is the Dirac-delta distribution. In second quantization, the density operator from Eq. (61) reads

$$\gamma_i(\mathbf{r}) = \sum_{\mu\nu}^{L_i} \sum_{s=\uparrow,\downarrow} \gamma_{\mu\nu}^{(i)}(\mathbf{r}) \ a_{is,\mu}^{\dagger} a_{i,s,\nu}, \tag{62}$$

where L_i is the number of orbitals of type *i* and $\gamma_{\mu\nu}^{(i)}(\mathbf{r})$ is the matrix element of the particle density operator between two orbitals, i.e.,

$$\gamma_{\mu\nu}^{(i)}(\mathbf{r}) = \langle \mu_i | \delta(\mathbf{r} - \mathbf{r}_{i1}) | \nu_i \rangle = \phi_{i,\mu}(\mathbf{r}) \phi_{i,\nu}(\mathbf{r}) , \qquad (63)$$

where the integration is over \mathbf{r}_{i1} . Consider a nuclear-electronic N-body wave function, Ψ , then the density expectation value is

$$\langle \gamma_i(\mathbf{r}) \rangle = \sum_{\mu\nu}^{L_i} \gamma_{\mu\nu}^{(i)}(\mathbf{r}) \underbrace{\left\langle \Psi \left| \sum_{s=\uparrow,\downarrow} a_{is,\mu}^{\dagger} a_{is,\nu} \right| \Psi \right\rangle}_{\Gamma_{i,\mu\nu}} .$$
(64)

In our approach, the one-particle reduced density matrix, $\Gamma_{i,\mu\nu}$, is evaluated by encoding the wave function as an MPS and the operator as an MPO. We then evaluate the matrix element of the particle density operators from Eq. (63) in our integral evaluation routine. $\Gamma_{i,\mu\nu}$ is contracted with the matrix elements to give the particle density distribution at a given point **r**. We emphasize here that one should not confuse the one-particle reduced density matrix, $\Gamma_{i,\mu\nu}$, with the one-orbital and two-orbital reduced density matrices $\rho_{i,\mu}$ (10-RDM) and $\rho_{ij,\mu\nu}$ (20-RDM) defined in Eqs. (50) and (55), respectively. For the connection between the orbital and particle RDMs see, e.g., Ref. 106.

By diagonalizing the one-particle density matrix, one can obtain the natural orbitals which provide a more rapidly convergent CI expansion.^{86,87} The diagonalization of the symmetric matrix may be expressed as

$$\mathbf{U}_i^{\mathrm{T}} \boldsymbol{\Gamma}_i \mathbf{U}_i = \boldsymbol{\Lambda}_i, \tag{65}$$

where the elements $\lambda_{i,\mu} \in \Lambda_i$ are the occupation numbers. The natural orbitals are then written as⁸⁶

$$\phi_{i,\mu}^{\rm NO}(\mathbf{r}) = \sum_{\nu} U_{i,\nu\mu} \phi_{i,\nu}^{\rm HF}(\mathbf{r}), \qquad (66)$$

where NO and HF refer to natural and Hartree–Fock orbitals, respectively.

References

- Sibaev, M.; Polyak, I.; Manby, F. R.; Knowles, P. J. Molecular second-quantized Hamiltonian: Electron correlation and non-adiabatic coupling treated on an equal footing. J. Chem. Phys. 2020, 153, 124102.
- (2) Dresselhaus, T.; Bungey, C. B. A.; Knowles, P. J.; Manby, F. R. Coupling electrons and vibrations in molecular quantum chemistry. J. Chem. Phys. 2020, 153, 214114.
- (3) Sasmal, S.; Vendrell, O. Non-adiabatic quantum dynamics without potential energy surfaces based on second-quantized electrons: Application within the framework of the MCTDH method. J. Chem. Phys. 2020, 153, 154110.
- (4) Muolo, A.; Baiardi, A.; Feldmann, R.; Reiher, M. Nuclear-electronic all-particle density matrix renormalization group. J. Chem. Phys. 2020, 152, 204103.
- (5) Fajen, O. J.; Brorsen, K. R. Multicomponent CASSCF Revisited: Large Active Spaces Are Needed for Qualitatively Accurate Protonic Densities. J. Chem. Theory Comput. 2020, 17, 965–974.
- (6) Brorsen, K. R. Quantifying multireference character in multicomponent systems with heat-bath configuration interaction. J. Chem. Theory Comput. 2020, 16, 2379–2388.
- (7) Bubin, S.; Adamowicz, L. Computer program ATOM-MOL-nonBO for performing calculations of ground and excited states of atoms and molecules without assuming the Born–Oppenheimer approximation using all-particle complex explicitly correlated Gaussian functions. J. Chem. Phys. 2020, 152, 204102.
- (8) Pavošević, F.; Culpitt, T.; Hammes-Schiffer, S. Multicomponent Quantum Chemistry: Integrating Electronic and Nuclear Quantum Effects via the Nuclear–Electronic Orbital Method. *Chem. Rev.* 2020, 120, 4222–4253.

- (9) Härkönen, V. J.; van Leeuwen, R.; Gross, E. K. U. Many-body Green's function theory of electrons and nuclei beyond the Born-Oppenheimer approximation. *Phys. Rev. B* 2020, 101, 235153.
- (10) Lively, K.; Albareda, G.; Sato, S. A.; Kelly, A.; Rubio, A. Simulating Vibronic Spectra without Born-Oppenheimer Surfaces. J. Phys. Chem. Lett. 2021, 12, 3074–3081.
- (11) Born, M.; Huang, K. Dynamical Theory of Crystal Lattices; 1954.
- (12) Kołos, W.; Wolniewicz, L. Accurate adiabatic treatment of the ground state of the hydrogen molecule. J. Chem. Phys. 1964, 41, 3663–3673.
- (13) Gauss, J.; Tajti, A.; Kállay, M.; Stanton, J. F.; Szalay, P. G. Analytic calculation of the diagonal Born-Oppenheimer correction within configuration-interaction and coupledcluster theory. J. Chem. Phys. 2006, 125, 144111.
- (14) Pachucki, K.; Komasa, J. Nonadiabatic corrections to rovibrational levels of H₂. J. Chem. Phys. 2009, 130, 164113.
- (15) Behler, J.; Lorenz, S.; Reuter, K. Representing molecule-surface interactions with symmetry-adapted neural networks. J. Chem. Phys. 2007, 127, 014705.
- (16) Paukku, Y.; Yang, K. R.; Varga, Z.; Truhlar, D. G. Global ab initio ground-state potential energy surface of N₄. J. Chem. Phys. **2013**, 139, 044309.
- (17) Dawes, R.; Lolur, P.; Li, A.; Jiang, B.; Guo, H. Communication: An accurate global potential energy surface for the ground electronic state of ozone. J. Chem. Phys. 2013, 139, 201103.
- (18) Christiansen, O. A second quantization formulation of multimode dynamics. J. Chem. Phys. 2004, 120, 2140–2148.

- (19) Bubin, S.; Pavanello, M.; Tung, W.-C.; Sharkey, K. L.; Adamowicz, L. Born-Oppenheimer and non-Born-Oppenheimer, atomic and molecular calculations with explicitly correlated Gaussians. *Chem. Rev.* **2013**, *113*, 36–79.
- (20) Tachikawa, M.; Mori, K.; Nakai, H.; Iguchi, K. An extension of ab initio molecular orbital theory to nuclear motion. *Chem. Phys. Lett.* **1998**, *290*, 437–442.
- (21) Mitroy, J.; Bubin, S.; Horiuchi, W.; Suzuki, Y.; Adamowicz, L.; Cencek, W.; Szalewicz, K.; Komasa, J.; J., B.; Varga, K. Theory and application of explicitly correlated Gaussians. *Rev. Mod. Phys.* **2013**, *85*, 693–749.
- (22) Thomas, I. L. Protonic structure of molecules. I. Ammonia molecules. *Phys. Rev.* 1969, 185, 90.
- (23) Thomas, I. L. The protonic structure of methane, ammonia, water, and hydrogen fluoride. *Chem. Phys. Lett.* **1969**, *3*, 705–706.
- (24) Thomas, I. L.; Joy, H. W. Protonic Structure of Molecules. II. Methodology, Centerof-Mass Transformation, and the Structure of Methane, Ammonia, and Water. *Phys. Rev. A* 1970, *2*, 1200.
- (25) Thomas, I. L. "Vibrational" and "Rotational" Energy Levels as Protonic Structure in Molecules. *Phys. Rev. A* 1971, *3*, 565.
- (26) Pettitt, B. A. Hartree-Fock theory of proton states in hydrides. *Chem. Phys. Lett.* 1986, 130, 399–402.
- (27) Pettitt, B.; Danchura, W. Self-consistent field proton densities in XH4 molecules. J. Phys. B 1987, 20, 1899.
- (28) Skone, J. H.; Pak, M. V.; Hammes-Schiffer, S. Nuclear-electronic orbital nonorthogonal configuration interaction approach. J. Chem. Phys. 2005, 123, 134108.

- (29) Bochevarov, A. D.; Valeev, E. F.; David Sherrill, C. The electron and nuclear orbitals model: current challenges and future prospects. *Mol. Phys.* 2004, 102, 111–123.
- (30) Tachikawa, M. Multi-component molecular orbital theory for electrons and nuclei including many-body effect with full configuration interaction treatment: isotope effects on hydrogen molecules. *Chem. Phys. Lett.* **2002**, *360*, 494–500.
- (31) González, S. A.; Aguirre, N. F.; Reyes, A. Theoretical investigation of isotope effects: The any-particle molecular orbital code. Int. J. Quantum Chem. 2008, 108, 1742– 1749.
- (32) Pak, M. V.; Hammes-Schiffer, S. Electron-Proton Correlation for Hydrogen Tunneling Systems. *Phys. Rev. Lett.* 2004, *92*, 103002.
- (33) Nakai, H. Nuclear orbital plus molecular orbital theory: Simultaneous determination of nuclear and electronic wave functions without Born–Oppenheimer approximation. *Int. J. Quantum Chem.* 2007, 107, 2849–2869.
- (34) Nakai, H.; Sodeyama, K. Many-body effects in nonadiabatic molecular theory for simultaneous determination of nuclear and electronic wave functions: Ab initio NOMO/ MBPT and CC methods. J. Chem. Phys. 2003, 118, 1119–1127.
- (35) Webb, S. P.; Iordanov, T.; Hammes-Schiffer, S. Multiconfigurational nuclear-electronic orbital approach: Incorporation of nuclear quantum effects in electronic structure calculations. J. Chem. Phys. 2002, 117, 4106–4118.
- (36) Cassam-Chenaï, P.; Suo, B.; Liu, W. Decoupling electrons and nuclei without the Born-Oppenheimer approximation: The electron-nucleus mean-field configurationinteraction method. *Phys. Rev. A* 2015, *92*, 012502.
- (37) Sirjoosingh, A.; Pak, M. V.; Hammes-Schiffer, S. Multicomponent density functional

theory study of the interplay between electron-electron and electron-proton correlation. J. Chem. Phys. **2012**, 136, 174114.

- (38) Brorsen, K. R.; Yang, Y.; Hammes-Schiffer, S. Multicomponent Density Functional Theory: Impact of Nuclear Quantum Effects on Proton Affinities and Geometries. J. Phys. Chem. Lett. 2017, 8, 3488–3493.
- (39) Brorsen, K. R.; Schneider, P. E.; Hammes-Schiffer, S. Alternative forms and transferability of electron-proton correlation functionals in nuclear-electronic orbital density functional theory. J. Chem. Phys. 2018, 149, 044110.
- (40) Tao, Z.; Yang, Y.; Hammes-Schiffer, S. Multicomponent density functional theory: Including the density gradient in the electron-proton correlation functional for hydrogen and deuterium. J. Chem. Phys. 2019, 151, 124102.
- (41) Holmes, A. A.; Tubman, N. M.; Umrigar, C. J. Heat-Bath Configuration Interaction: An Efficient Selected Configuration Interaction Algorithm Inspired by Heat-Bath Sampling. J. Chem. Theory Comput. 2016, 12, 3674–3680.
- (42) Sharma, S.; Holmes, A. A.; Jeanmairet, G.; Alavi, A.; Umrigar, C. J. Semistochastic Heat-Bath Configuration Interaction Method: Selected Configuration Interaction with Semistochastic Perturbation Theory. J. Chem. Theory Comput. 2017, 13, 1595–1604.
- (43) White, S. R. Density matrix formulation for quantum renormalization groups. *Phys. Rev. Lett.* 1992, 69, 2863–2866.
- (44) White, S. R. Density-matrix algorithms for quantum renormalization groups. *Phys. Rev. B* 1993, 48, 10345.
- (45) Chan, G. K.-L.; Dorando, J. J.; Ghosh, D.; Hachmann, J.; Neuscamman, E.; Wang, H.;
 Yanai, T. Frontiers in Quantum Systems in Chemistry and Physics; Springer-Verlag, 2008; pp 49–65.

- (46) Chan, G. K.-L.; Zgid, D. The Density Matrix Renormalization Group in Quantum Chemistry. Annu. Rep. Comput. Chem. 2009, 5, 149–162.
- (47) Marti, K. H.; Reiher, M. The density matrix renormalization group algorithm in quantum chemistry. Z. Phys. Chem. 2010, 224, 583–599.
- (48) Schollwöck, U. The density-matrix renormalization group in the age of matrix product states. Ann. Phys. 2011, 326, 96–192.
- (49) Chan, G. K.-L.; Sharma, S. The density matrix renormalization group in quantum chemistry. Annu. Rev. Phys. Chem. 2011, 62, 465–481.
- (50) Wouters, S.; Van Neck, D. The density matrix renormalization group for ab initio quantum chemistry. *Eur. Phys. J. D* 2014, 68, 1–20.
- (51) Kurashige, Y. Multireference electron correlation methods with density matrix renormalisation group reference functions. *Mol. Phys.* 2014, *112*, 1485–1494.
- (52) Olivares-Amaya, R.; Hu, W.; Nakatani, N.; Sharma, S.; Yang, J.; Chan, G. K.-L. The ab-initio density matrix renormalization group in practice. J. Chem. Phys. 2015, 142, 34102.
- (53) Szalay, S.; Pfeffer, M.; Murg, V.; Barcza, G.; Verstraete, F.; Schneider, R.; Legeza, O. Tensor product methods and entanglement optimization for ab initio quantum chemistry. Int. J. Quantum Chem. 2015, 115, 1342–1391.
- (54) Yanai, T.; Kurashige, Y.; Mizukami, W.; Chalupský, J.; Lan, T. N.; Saitow, M. Density matrix renormalization group for ab initio calculations and associated dynamic correlation methods: A review of theory and applications. *Int. J. Quantum Chem.* **2015**, *115*, 283–299.
- (55) Baiardi, A.; Reiher, M. The density matrix renormalization group in chemistry and

molecular physics: Recent developments and new challenges. J. Chem. Phys. 2020, 152, 040903.

- (56) Ding, L.; Mardazad, S.; Das, S.; Szalay, S.; Schollwöck, U.; Zimborás, Z.; Schilling, C.
 Concept of orbital entanglement and correlation in quantum chemistry. J. Chem.
 Theory Comput. 2020, 17, 79–95.
- (57) Ding, L.; Schilling, C. Correlation paradox of the dissociation limit: A quantum information perspective. J. Chem. Theory Comput. 2020, 16, 4159–4175.
- (58) Legeza, Ö.; Sólyom, J. Optimizing the density-matrix renormalization group method using quantum information entropy. *Phys. Rev. B* 2003, 68, 195116.
- (59) Rissler, J.; Noack, R. M.; White, S. R. Measuring orbital interaction using quantum information theory. *Chem. Phys.* **2006**, *323*, 519–531.
- (60) Boguslawski, K.; Tecmer, P.; Legeza, O.; Reiher, M. Entanglement measures for singleand multireference correlation effects. J. Phys. Chem. Lett. 2012, 3, 3129–3135.
- (61) Stein, C. J.; Reiher, M. Automated Selection of Active Orbital Spaces. J. Chem. Theory Comput. 2016, 12, 1760–1771.
- (62) Pople, J. A.; Nesbet, R. K. Self-consistent orbitals for radicals. J. Chem. Phys. 1954, 22, 571–572.
- (63) Pulay, P. Convergence acceleration of iterative sequences. The case of SCF iteration. Chem. Phys. Lett. 1980, 73, 393–398.
- (64) Schollwöck, U. The density-matrix renormalization group. Rev. Mod. Phys. 2005, 77, 259.
- (65) Legeza, O.; Noack, R.; Sólyom, J.; Tincani, L. In Computational Many-Particle Physics; Fehske, H., Schneider, R., Weiße, A., Eds.; Springer Berlin Heidelberg: Berlin, Heidelberg, 2008; pp 653–664.

- (66) Crosswhite, G. M.; Bacon, D. Finite automata for caching in matrix product algorithms. *Phys. Rev. A* 2008, 78, 012356.
- (67) Keller, S.; Dolfi, M.; Troyer, M.; Reiher, M. An efficient matrix product operator representation of the quantum chemical Hamiltonian. J. Chem. Phys. 2015, 143, 244118.
- (68) Baiardi, A.; Stein, C. J.; Barone, V.; Reiher, M. Vibrational Density Matrix Renormalization Group. J. Chem. Theory Comput. 2017, 13, 3764–3777.
- (69) Singh, S.; Pfeifer, R. N. C.; Vidal, G. Tensor network states and algorithms in the presence of a global U(1) symmetry. *Phys. Rev. B* 2011, *83*, 115125.
- (70) Dolfi, M.; Bauer, B.; Keller, S.; Kosenkov, A.; Ewart, T.; Kantian, A.; Giamarchi, T.; Troyer, M. Matrix product state applications for the ALPS project. *Comput. Phys. Commun.* 2014, 185, 3430–3440.
- (71) Sleijpen, G. L.; Van der Vorst, H. A. A Jacobi–Davidson iteration method for linear eigenvalue problems. SIAM Rev. 2000, 42, 267–293.
- (72) Barcza, G.; Legeza, Ö.; Marti, K. H.; Reiher, M. Quantum-information analysis of electronic states of different molecular structures. *Phys. Rev. A* 2011, *83*, 012508.
- (73) Legeza, O.; Sólyom, J. Quantum data compression, quantum information generation, and the density-matrix renormalization-group method. *Phys. Rev. B* 2004, 70, 205118.
- Moritz, G.; Hess, B. A.; Reiher, M. Convergence behavior of the density-matrix renormalization group algorithm for optimized orbital orderings. J. Chem. Phys. 2005, 122, 024107.
- (75) Robin, C.; Savage, M. J.; Pillet, N. Entanglement rearrangement in self-consistent nuclear structure calculations. *Phys. Rev. C* 2021, 103, 034325.

- (76) Boguslawski, K.; Tecmer, P.; Barcza, G.; Legeza, O.; Reiher, M. Orbital entanglement in bond-formation processes. J. Chem. Theory Comput. 2013, 9, 2959–2973.
- (77) Binkley, J. S.; Pople, J. A.; Hehre, W. J. Self-consistent molecular orbital methods.
 21. Small split-valence basis sets for first-row elements. J. Am. Chem. Soc. 1980, 102, 939–947.
- (78) Weigend, F.; Ahlrichs, R. Balanced basis sets of split valence, triple zeta valence and quadruple zeta valence quality for H to Rn: Design and assessment of accuracy. *Phys. Chem. Chem. Phys.* 2005, 7, 3297–3305.
- (79) Dunning Jr., T. H. Gaussian basis sets for use in correlated molecular calculations. I. The atoms boron through neon and hydrogen. J. Chem. Phys. 1989, 90, 1007–1023.
- (80) Yu, Q.; Pavošević, F.; Hammes-Schiffer, S. Development of nuclear basis sets for multicomponent quantum chemistry methods. J. Chem. Phys. 2020, 152, 244123.
- (81) Marston, C. C.; Balint-Kurti, G. G. The Fourier grid Hamiltonian method for bound state eigenvalues and eigenfunctions. J. Chem. Phys. 1989, 91, 3571–3576.
- (82) Webb, S. P.; Hammes-Schiffer, S. Fourier grid Hamiltonian multiconfigurational selfconsistent-field: A method to calculate multidimensional hydrogen vibrational wavefunctions. J. Chem. Phys. 2000, 113, 5214–5227.
- (83) Valeev, E. F. Libint: A library for the evaluation of molecular integrals of many-body operators over Gaussian functions. http://libint.valeyev.net/, 2020; version 2.7.0beta.6.
- (84) QCMaquis: Implementation of the density matrix renormalization group (DMRG) algorithm for quantum chemical Hamiltonians. https://github.com/qcscine/qcmaquis, 2021; release 3.0.5.

- (85) Hubig, C.; McCulloch, I. P.; Schollwöck, U.; Wolf, F. A. Strictly single-site DMRG algorithm with subspace expansion. *Phys. Rev. B* 2015, *91*, 155115.
- (86) Löwdin, P.-O. Quantum theory of many-particle systems. I. Physical interpretations by means of density matrices, natural spin-orbitals, and convergence problems in the method of configurational interaction. *Phys. Rev.* **1955**, *97*, 1474.
- (87) Davidson, E. R. Natural orbitals. Adv. Quantum Chem. 1972, 6, 235–266.
- (88) Dorando, J. J.; Hachmann, J.; Chan, G. K.-L. Targeted excited state algorithms. J. Chem. Phys. 2007, 127, 084109.
- (89) Yu, X.; Pekker, D.; Clark, B. K. Finding Matrix Product State Representations of Highly Excited Eigenstates of Many-Body Localized Hamiltonians. *Phys. Rev. Lett.* 2017, 118, 017201.
- (90) Devakul, T.; Khemani, V.; Pollmann, F.; Huse, D. A.; Sondhi, S. L. Obtaining highly excited eigenstates of the localized XX chain via DMRG-X. *Phil. Trans. of the Roy.* Soc. A 2017, 375, 20160431.
- (91) Baiardi, A.; Stein, C. J.; Barone, V.; Reiher, M. Optimization of highly excited matrix product states with an application to vibrational spectroscopy. J. Chem. Phys. 2019, 150, 094113.
- (92) Stein, C. J.; von Burg, V.; Reiher, M. The delicate balance of static and dynamic electron correlation. J. Chem. Theory Comput. 2016, 12, 3764–3773.
- (93) Stein, C. J.; Reiher, M. Automated identification of relevant frontier orbitals for chemical compounds and processes. *Chimia* 2017, 71, 170–176.
- (94) Stein, C. J.; Reiher, M. autoCAS: A Program for Fully Automated Multiconfigurational Calculations. J. Comput. Chem. 2019, 40, 2216.

- (95) Swalina, C.; Pak, M. V.; Hammes-Schiffer, S. Alternative formulation of many-body perturbation theory for electron-proton correlation. *Chem. Phys. Lett.* 2005, 404, 394–399.
- (96) Pavošević, F.; Rousseau, B. J. G.; Hammes-Schiffer, S. Multicomponent Orbital-Optimized Perturbation Theory Methods: Approaching Coupled Cluster Accuracy at Lower Cost. J. Phys. Chem. Lett. 2020, 11, 1578–1583.
- (97) Pavošević, F.; Culpitt, T.; Hammes-Schiffer, S. Multicomponent Coupled Cluster Singles and Doubles Theory within the Nuclear-Electronic Orbital Framework. J. Chem. Theory Comput. 2019, 15, 338–347.
- (98) Pavošević, F.; Hammes-Schiffer, S. Multicomponent coupled cluster singles and doubles and Brueckner doubles methods: Proton densities and energies. J. Chem. Phys. 2019, 151, 074104.
- (99) Andersson, K.; Malmqvist, P. r.; Roos, B. O.; Sadlej, A. J.; Wolinski, K. Second-order perturbation theory with a CASSCF reference function. J. Phys. Chem. 1990, 94, 5483–5488.
- (100) Angeli, C.; Cimiraglia, R.; Evangelisti, S.; Leininger, T.; Malrieu, J.-P. Introduction of n-electron valence states for multireference perturbation theory. J. Chem. Phys. 2001, 114, 10252–10264.
- (101) Kurashige, Y.; Yanai, T. Second-order perturbation theory with a density matrix renormalization group self-consistent field reference function: Theory and application to the study of chromium dimer. J. Chem. Phys. 2011, 135, 094104.
- (102) Roemelt, M.; Guo, S.; Chan, G. K.-L. A projected approximation to strongly contracted N-electron valence perturbation theory for DMRG wavefunctions. J. Chem. Phys. 2016, 144, 204113.

- (103) Veis, L.; Antalík, A.; Brabec, J.; Neese, F.; Legeza, O.; Pittner, J. Coupled Cluster Method with Single and Double Excitations Tailored by Matrix Product State Wave Functions. J. Phys. Chem. Lett. 2016, 7, 4072–4078.
- (104) Freitag, L.; Knecht, S.; Angeli, C.; Reiher, M. Multireference Perturbation Theory with Cholesky Decomposition for the Density Matrix Renormalization Group. J. Chem. Theory Comput. 2017, 13, 451–459.
- (105) Mörchen, M.; Freitag, L.; Reiher, M. Tailored coupled cluster theory in varying correlation regimes. J. Chem. Phys. 2020, 153, 244113.
- (106) Boguslawski, K.; Tecmer, P. Orbital entanglement in quantum chemistry. Int. J. Quantum Chem. 2015, 115, 1289–1295.