Free-free background radiation from accreting primordial black holes

Hiroyuki Tashiro,* Katsuya T. Abe, and Teppei Minoda

Division of Particle and Astrophysical Science, Graduate School of Science,

Nagoya University, Chikusa, Nagoya 464-8602, Japan

(Dated: September 9, 2021)

Baryonic gas falling onto a primordial black hole (PBH) emits photons via the free-free process. These photons can contribute the diffuse free-free background radiation in the frequency range of the cosmic microwave background radiation (CMB). We show that the intensity of the free-free background radiation from PBHs depends on the mass and abundance of PBHs. In particular, considering the growth of a dark matter (DM) halo around a PBH by non-PBH DM particles strongly enhances the free-free background radiation. Large PBH fraction increase the signal of the free-free emission. However, large PBH fraction also can heat the IGM gas and, accordingly, suppresses the accretion rate. As a result, the free-free emission decreases when the PBH fraction is larger than 0.1. We find that the free-free emission from PBHs in the CMB and radio frequency is much lower than the CMB blackbody spectrum and the observed free-free emission component in the background radiation. Therefore, it is difficult to obtain the constraint from the free-free emission from cosmological origin is helpful to study the PBH abundance with the stellar mass.

I. INTRODUCTION

The existence of dark matter (DM) is strongly supported by a variety of astrophysical and cosmological observations [1, 2]. The most explored candidate is new elementary particles beyond the standard model of particle physics, i.e., weakly interacted massive particle [3, 4]. Although many experiments have been conducted aggressively to study these candidates, the detection has not been reported yet.

A primordial black hole (PBH) is one of the viable candidates for non-particle DM. The original idea of PBH is advocated by Zel'dovich and Novikov in 1960 [5]. PBHs form from the gravitational collapse of the overdense regions in the early universe, and their mass is in a wide range from the Planck mass to masses much larger than the solar mass [6]. PBHs are considered to be a candidate of DM for a long time [7, 8]. Although, currently, there is no evidence for the existence of PBHs, the recent detections of gravitational waves by LIGO/VIRGO draw attention to PBHs [9]. From the existing constraints, PBHs with mass responsible for the above GW events with stellar-mass BH binary merger, cannot account for the total amount of DM. However, still, PBHs can be a subdominant component of DM [10, 11].

The stringent constraints on PBHs with mass $M \gtrsim O(1)M_{\odot}$ have been obtained in the gas accretion scenario onto PBHs [12, 13]. PBH gravitational force attracts the surrounding gas. When accreting onto a PBH, gas is heated up and ionized enough to emit X-ray and UV photons by the free-free emission. These high energy photons can modify the thermal and ionization history of the diffuse background gas before the epoch of reionization. Since such modification affects the CMB

anisotropies, CMB observations can provide the strong constraint on the amount of PBHs [13–15]. The measurement of these effects has been also discussed in the Sunyaev-Zel'dovich effect fluctuations [16] and future 21-cm observations[17–20].

The free-free emission from accreting gas has a continuous spectrum below the UV frequency. Since these photons are not consumed for the heating and ionization of the background gas, we can observe this emission directly as diffuse background radiation. According to detailed studies in the CMB frequency range, the radiation with the free-free spectrum is in the order of several tens of μ K and most of them are considered to be of Galactic origin [21, 22]. However, some fraction of them could be the contribution from large-scale structure or the structure formation in the early universe [23–26].

In this paper, we evaluate the intensity of the free-free background radiation from PBHs. We also compare it with the current observational data of the free-free emission from the CMB observation. Furthermore, we discuss the impact of the free-free emission on the radio low frequency range. Throughout this paper, we take the flat Λ CDM model with the cosmological parameters ($\Omega_{\rm m}, \Omega_{\rm b}, h$) =(0.3, 0.05, 0.7).

II. FREE-FREE EMISSION AROUND A PBH

A PBH can accrete baryon gas after the matterradiation equality. During the accretion, the gas is heated up and ionized. As a result, the accreting gas around a PBH can emit radiation via a free-free emission process. In order to evaluate this free-free emission, it is required to obtain the gas profile of the density, temperature, and ionization rate around a PBH. Recently Refs. [12, 13] have investigated the gas accretion onto a PBH in the cosmological context. Assuming the spherical accretion and the steady-state approximation, they

^{*} hiroyuki.tashiro@nagoya-u.jp

have obtained a simple model of gas profile. In this section, following the procedure in Ref. [13], we evaluate the free-free emission from a PBH.

We consider the accretion gas onto a PBH with mass $M_{\rm PBH}$ at a redshift z. The simple spherical accretion can be described by the Bondi accretion [27]. Based on this model, we introduce the parameter λ describing the spherical accretion rate \dot{M} ,

$$\dot{M} = 4\pi\lambda\bar{\rho}_{\rm b}r_{\rm B}^2c_{\rm s},\qquad(1)$$

where $\overline{\rho}_b$ is the background baryon gas density, $c_{\rm s}$ is the sound velocity of the background baryon gas, and $r_{\rm B}$ is the Bondi radius, $r_{\rm B} = GM_{\rm PBH}/c_{\rm s}^2$.

In the determination of the radial profiles of the accreting gas, one of the largest theoretical uncertainties is the ionization process of the gas. The gas ionization is accomplished through not only the collisional ionization but also photoionization by the emission from hot ionized gas in the central region. We assume that the gas is ionized only by the thermal collision ionization process. In this assumption, for simplicity, the ionization does not proceed until the temperature reaches the critical temperature, the ionization fraction would increase until $x_e = 1$ with keeping $T = T_{\rm ion}$. This assumption provides the conservative estimation of the free-free emission [13].

Ref. [13] divides the radial gas profile into three regions; the outermost region, collisional ionization region, and innermost adiabatic region. In the outermost region, the gas density and the temperature increases from the background values, $\bar{\rho}_{\rm b}$ and \bar{T} , as the radius, r, decreases. When the steady-state approximation is valid the spherical accreting gas can be described by the following equations,

$$4\pi r^2 \rho_{\rm b} |v| = \dot{M},\tag{2}$$

$$v\frac{dv}{dr} = -\frac{GM_{\rm PBH}}{r^2} - \frac{1}{\rho_{\rm b}}\frac{dP}{dr} - \frac{4}{3}\frac{\overline{x}_e\sigma_{\rm T}\rho_{\rm CMB}}{m_{\rm p}c}v,\qquad(3)$$

$$v\rho_{\rm b}^{2/3}\frac{d}{dr}\left(\frac{T}{\rho_{\rm b}^{2/3}}\right) = \frac{8\overline{x}_e\sigma_{\rm T}\rho_{\rm CMB}}{3m_ec(1+\overline{x}_e)}(T_{\rm CMB}-T),\qquad(4)$$

where $\rho_{\rm b}$ is the gas energy density, |v| is the gas radial velocity, P is the gas pressure, $\rho_{\rm CMB}$ is the CMB energy density, $\sigma_{\rm T}$ is the cross-section of the Thomson scattering, and $\overline{x}_{\rm e}$ is the background ionization rate. The first equation is the mass conservation equation, and the second and the third equations are the momentum equation and heat equation of gas, respectively. The last terms in Eqs (3) and (4) represent the Compton drag and cooling terms. They provide a significant impact on the accretion in high redshifts. It is useful to introduce two dimensionless parameters describing the time scales of these CMB effects,

$$\beta = \frac{4}{3} \frac{\overline{x}_e \sigma_{\rm T} \rho_{\rm CMB}}{m_{\rm p} c} t_{\rm B}, \quad \gamma = \frac{8 \overline{x}_e \sigma_{\rm T} \rho_{\rm CMB}}{3 m_e c (1 + \overline{x}_e)} t_{\rm B}, \quad (5)$$

where $t_{\rm B}$ is the time scale of the Bondi accretion, $t_{\rm B} = GM_{\rm PBH}/c_{\rm s}^3$.

Once λ is determined, the gas profiles in the outermost region are provided by Eqs. (2)-(4). Although the accretion rate depends on the physical condition around a PBH, Ref. [13] have found out λ which can provide the physically valid solution of Eqs. (2)-(4). The approximated form of such λ is given by

$$\lambda(\gamma,\beta) = \frac{\lambda_{\rm ad} + (\lambda_{\rm iso} - \lambda_{\rm ad}) \left(\frac{\gamma^2}{88 + \gamma^2}\right)^{0.22}}{(\sqrt{1+\beta}+1)^2} \exp\left[\frac{9/2}{3 + \beta^{3/4}}\right]$$
(6)

where $\lambda_{\rm ad} = (3/5)^{3/2}/4$ and $\lambda_{\rm iso} = {\rm e}^{3/2}/4$. In this case, following Eqs. (2)-(4), the gas density and the temperature are proportional to $T \propto \rho^{2/3} \propto 1/r$, respectively. The smallest radius of the outermost region is r_i where the temperature reaches $T = T_{\rm ion}$. The radius r_i is $r_i \approx f T_{\rm CMB} r_{\rm B}/T_{\rm ion}$, where f the coefficient of 0.3 which can be smaller when Compton cooling is effective.

Inside $r < r_i$, the collisional ionization becomes effective. In this collisional ionization region, as we mentioned above, the gas keeps the temperature, $T_{\rm ion}$, with increasing the ionization fraction. However, since the gas suffers the adiabatic compression, the gas density follows $\rho \propto r^{-3/2}$. Then, the ionization fraction is given in $(1 + x_e) \propto r^{-1/8}$ [13]. The radius where $x_e = 1$ is provided in $r_e = (1 + \overline{x}_e)^8 r_i/2^8$.

In the innermost adiabatic region, $r < r_{\rm e}$, the gas density and temperature follow the adiabatic compression. The gas density and the temperature are proportional to $\propto r^{-2/3}$ and r^{-1} , respectively. When the temperature exceeds the electron mass, relativistic correction is required. As a result, the temperature profile is modified to $T \propto r^{-2/3}$ in the region where $T > m_e c^2$. The accretion flow reaches the Schwarzschild radius, $r_{\rm S}$, and the gas velocity becomes almost the speed of light. At $r_{\rm S}$, the temperature of gas reaches $T \sim 10^9 {\rm K}$.

So far we consider the spherical Bondi accretion. However, there exists the relative velocity between DM and baryons. The coherent scale of the velocity is several comoving Mpc. The amplitude is larger than the sound speed of baryon gas soon after the recombination epoch, $\langle v_L^2 \rangle \approx \min[1, z/10^3] \times 30 \text{ km/s}$ as shown in Ref. [28]. Due to this relative velocity, the spherically accretion model must be corrected. Ref. [13] proposed the replacement of c_s in the above discussion to

$$v_{\rm eff} \approx \begin{cases} \sqrt{v_{\rm B} \langle v_{\rm L}^2 \rangle^{1/2}}, & v_{\rm B} \ll \langle v_{\rm L}^2 \rangle^{1/2}, \\ v_{\rm B}, & v_{\rm B} \gg \langle v_{\rm L}^2 \rangle^{1/2}. \end{cases}$$
(7)

Following this procedure, we calculate the radial profile in the subsequent sections.

Although we consider the accretion of baryon gas onto PBHs, due to the gravity of a PBH, non-PBH DM particles also accrete on the PBH, and a DM halo forms around the PBH. The created PBH halo enhances the

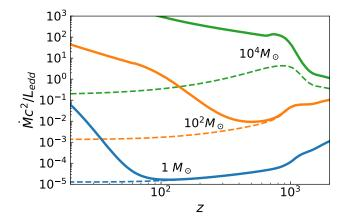


FIG. 1. Accretion rate normalized in the Eddington luminosity. The solid lines are with the DM halo effect while the dashed lines are without the DM halo effect. From top to bottom, the lines represents for $M_{\rm PBH} = 10^4$, 10^2 and $1 M_{\odot}$.

accretion of baryons onto PBHs and, resultantly, amplifies the free-free emission. In order to include this effect, we adopt the simple semi-analytical model provided in Ref. [15]. In this model, the DM halo mass M_{halo} grows as $M_{\rm halo} \propto (1+z)$ after the matter-radiation equality suggested in Ref. [29]. Fig. 1 shows the enhancement of the accretion rate by considering the DM halo effect. In this plot, we normalize the mass accretion to the Eddington luminosity. The solid lines represent the ones with the DM halo effect while the dashed lines are without the DM halo effect. The DM halo enhancement is prominent in lower redshifts. For example, in $z \approx 30$, the total mass gravitationally attracting the baryon gas in the outermost region becomes 100 times larger than the initial mass of the central PBH. In lower redshifts, the gravity of growing DM halos dominates the PBH and strongly enhances the accretion of baryon gas. The gas falling into a PBH increases the mass of the PBH. We calculate the increment of the PBH mass after the matter-radiation equality, $\Delta M(z) = \int_{t_{eq}}^{t(z)} \dot{M} dt$. Because of the accretion, the PBH mass rapidly increases in low redshifts. As the initial PBH is massive, the accreted mass grows PBH mass more. The growth of the PBH mass increases the Schwartzshild radius more than the initial one. However, this increase does not modify our final result for the PBH mass less than $10^4 M_{\odot}$.

III. DIFFUSE FREE-FREE BACKGROUND RADIATION

Ionized hot accreting gas can emit radiation via freefree emission. First, we evaluate the intensity of the freefree emission from an individual PBH.

Now we consider a line of sight with impact parameter b in unit of r from the center of the PBH. The intensity

of the free-free emission at a frequency ν is calculated by the integration over this line of sight

$$I_{\nu}(b) = \int_{-R_{\text{max}}}^{R_{\text{max}}} f_{\nu}(R) j_{\nu}(\ell) dR,$$
 (8)

where R is the position along the line of sight, and R = 0represents the center of this line of sight in the accreting gas. The radial distance ℓ satisfies $\ell^2 = R^2 + (br_s)^2$, and R_{max} is given by $R_{\text{max}} = \sqrt{1 - b^2}r_s$. The function $f_{\nu}(R)$ is given by

$$f_{\nu}(R) = \exp[-(\tau_{\nu}(R_{\max}) - \tau_{\nu}(R))], \qquad (9)$$

where the optical depth $\tau_{\nu}(R)$ at the frequency ν is obtained from

$$\tau_{\nu}(R) = \int_{-R_{\text{max}}}^{R} \alpha_{\nu}(\ell) dR, \qquad (10)$$

with the absorption coefficient α_{ν} .

The radial profiles of the emission and absorption coefficients are given by [30]

$$j_{\nu}(r) = \frac{2^3 e^6}{3m_e c^3} \sqrt{\frac{2\pi}{3k_{\rm B}Tm_e}} n_e n_p \bar{g}_{\rm ff}, \qquad (11)$$

$$\alpha_{\nu}(r) = \frac{4e^{6}}{3m_{e}ck_{\rm B}T} \sqrt{\frac{2\pi}{3k_{\rm B}Tm_{e}}} n_{e}n_{p}\bar{g}_{\rm ff}, \qquad (12)$$

where e is the electric charge, and $\bar{g}_{\rm ff}$ is the velocity averaged Gaunt factor. We adopt the approximation form in Ref. [31],

$$\bar{g}_{\rm ff} = \log\left\{\exp\left[5.960 - \sqrt{3}/\pi\log\left(\nu_9 T_4^{-3/2}\right)\right] + e\right\},\tag{13}$$

where $\nu_9 \equiv \nu/(1 \text{ GHz})$, $T_4 \equiv T/(10^4 \text{ K})$ and e is the Napier's constant. When the frequency is much smaller than $k_B T/h$ and the absorption is negligible, the frequency dependence comes from only $\bar{g}_{\rm ff}$, and its dependency on the frequency is very weak. As a result, the free-free intensity is almost scale-invariant, $I \propto \nu^{-0.1}$.

The intensity averaged over the cross-section is

$$\overline{I}(\nu) = \int_0^1 I_{\nu}(b) b db.$$
(14)

Since the radial profile of gas around a PBH depends on the redshift z, the averaged intensity is also a function of z. Hereafter we represent it as $\overline{I}(\nu, z)$.

The intensity averaged over the full sky is obtained by taking into account PBHs with the comoving number density n_{PBH} ,

$$I_{\rm PBH}(\nu_{\rm obs}) = \frac{1}{4\pi} \int_{z_{\rm c}}^{\infty} \frac{\overline{I}(\nu_z, z)}{(1+z)^3} \Delta\Omega(z) n_{\rm PBH} \frac{dV_{\rm c}}{dz} dz, \quad (15)$$

where $\nu_z = (1+z)\nu_{\rm obs}$, $\Delta\Omega(z)$ is the solid angle of a PBH at z, $\Delta\Omega = \pi(1+z)^2 r_s^2/D^2(z)$ with the comoving distance

D(z), and V_c is the comoving volume of the Universe at the redshift z. In the equation, z_c is the lower limit of the redshift integration. Although we assume the adiabatic evolution of the background gas temperature, stars and galaxies can heat up it in lower redshift. The heated gas temperature suppresses the accretion rate. The impact of the star and galaxy formation on the gas temperature evolution is still unknown. In order to avoid this model uncertainty, we set $z_c = 20$ in this paper. Eq. (15) tells us that the free-free emission intensity is proportional to $f_{\rm PBH}$, because the comoving number density $n_{\rm PBH}$ is $n_{\rm PBH} = f_{\rm PBH}\Omega_{\rm DM}\rho_c/M_{\rm PBH}$. When the optically thin approximation is valid (the absorption contribution can be negligible), Eq. (15) is approximated to

$$I_{\rm PBH}(\nu_{\rm obs}) \approx \int \frac{\overline{j}(\nu_z, z)}{(1+z)^4} \frac{dD(z)}{dz} dz, \qquad (16)$$

where \overline{j} is given by

$$\overline{j}(\nu, z) = (1+z)^3 n_{\text{PBH}} \int_0^{r_s} j_\nu(r) 4\pi r^2 dr.$$
 (17)

IV. CONSTRAINT ON THE PBH ABUNDANCE

The free-free emission has an almost-flat frequency spectrum as mentioned in the previous section. In the CMB frequency range, such frequency-invariant free-free emission is well studied as one of the main foreground sources [22]. In order to compare the observed freefree signal, we calculate the free-free emission induced by PBHs at the CMB frequency range.

The free-free emission can produce high energy photons whose energy is high enough to the heat and ionize the background IGM [12, 13]. Since the accretion rate depends on the ionization rate and temperature of the background IGM as mentioned in Sec. II. In order to the ionization and heating due to the PBH emission, we follow the procedure in Ref [13]. Modifying the public recombination code HYREC [32, 33], we calculate the thermal evolution of the IGM with the free-free emission effect from PBHs and, then, evaluate the free-free intensity in the CMB frequency range.

Fig. 2 shows the emission intensity at the observation frequency, $\nu_{\rm obs} = 44$ GHz. In this figure, we neglect the DM halo effect. In this case, the modification on the thermal history due to high energy photons from PBHs does not affect the accretion rate. As the result, the intensity is simply proportional to $f_{\rm PBH}$ through the PBH number density in Eq. (15).

We plot the redshift distribution of the free-free intensity in Fig. 3. The free-free emission from high redshifts is suppressed due to the cosmological redshifts. Therefore, the contribution from low redshift becomes large. One can find that the non-negligible contribution arises around the recombination epoch This is because the intensity depends on the accretion rate. The accretion rate is high as the redshift increases and has the peak around

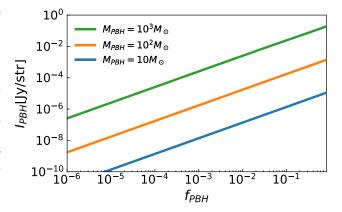


FIG. 2. Intensity of the diffuse free-free background radiation from PBHs. Here the DM halo effect is not included. The solid lines represent the intensity for $M_{\rm PBH} = 10^3 M_{\odot}$, $10^2 M_{\odot}$ and 10 M_{\odot} from top to bottoms.

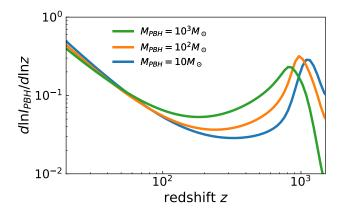


FIG. 3. Intensity of the diffuse free-free background radiation from PBHs. Here the DM halo effect is inclu. The solid lines represent the intensity for $M_{\rm PBH} = 10^3 \ M_{\odot}$, $10^2 \ M_{\odot}$ and $10 \ M_{\odot}$ from top to bottoms.

the recombination epoch. Therefore, the intensity distribution also has a peak shape around the recombination cannot negligible.

Next we take into account the DM halo effect. The DM halo effect can increase the accretion rate. Therefore the intensity is strongly enhanced. We plot the intenisty with the DM halo effect as a function of the PBH fraction in Fig. 4. The DM halo effect also enhances high energy photons which can ionize and heat the background IGM. As $f_{\rm PBH}$ increases, the heating and ionization due to PBHs cannot be negligible. The heating induce high gas pressure and, accordingly, suppresses the accretion rate. Therefore, because of this heating, the intensity decreases when $f_{\rm PBH}$ becomes larger than $f_{\rm PBH} \sim 0.1$ in these mass range.

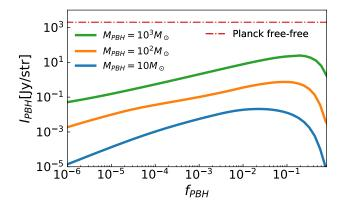


FIG. 4. Intensity of the diffuse free-free background radiation from PBHs. Here the DM halo effect is included. The solid lines represent the intensity for $M_{\rm PBH} = 10^3 \ M_{\odot}$, $10^2 \ M_{\odot}$ and $10 \ M_{\odot}$ from top to bottoms. The dotted-dashed line represents the intensity of the diffuse free-free component measured by Planck.

Fig. 5 shows the redshift distribution of the intensity with the DM halo effect. Compared with the case without the DM halo effect in Fig. 3, the contribution from low redshifts is significant in the case with the DM halo effect. The DM halo mass grows proportionally to $(1+z)^{-1}$ and the total mass gravitationally attracting the gas becomes 100 times larger than the PBH mass. As a result, the enhancement of the accretion rate appears in lower redshifts. This is the reason why the intensity is amplified in low redshifts in the case with the DM halo effect. However, as the DM mass increases, the heating effect cannot be negligible. As mentioned above the heating suppresses the accretion rate. As the PBH mass increases, the heating effect appears in higher redshifts. As a result, the suppression of the accretion rate also arises in high redshifts for large PBH mass. Because of this suppression, the redshift contribution has a peak shape and the location of the peak shifts toward low redshifts when the PBH mass decreases.

In the analysis for the foreground radiation in the CMB frequency range with the Planck data, Ref. [22] identified the free-free emission component as $I_{\rm ff} \approx 2000 \text{ Jy/str} (T_{\rm b,ff} \approx 35 \ (\nu_{\rm obs}/44 \text{ GHz})^{-2} \ \mu\text{K}$ in terms of the brightness temperature, $T_{\rm b}$). This is consistent with the results in ARCADE 2 [34]. Comparing with the observed intensity, we find out that our results are much below it.

Most of the observed free-free signals is can be Galactic origin This is because, in the Planck analysis, the observed free-free emission is strongly anisotropic [22] and the strong signals come from the galactic disk region. The signals become much lower in high galactic latitude. Using the Planck free-free emission map, Ref. [26] evaluated that the free-free emission in high galactic latitude |b| > 60, $I_{\rm ff} \sim 60$ Jy/str in the CMB frequency

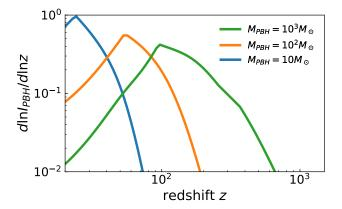


FIG. 5. Intensity of the diffuse free-free background radiation from PBHs. Here the DM halo effect is not included. The solid lines represent the intensity for $M_{\rm PBH} = 10^3 M_{\odot}$, $10^2 M_{\odot}$ and 10 M_{\odot} from top to bottoms.

range. When we apply this value, we obtain the constraint on the PBH fraction for $M > 10^3 M_{\odot}$. However the obtained limit is already is ruled out by the constraint from the CMB anisotropy.

A. Free-Free emission at the radio frequency

The free-free emission has a flat frequency spectrum. Therefore, although the spectrum is much lower than the CMB blackbody spectrum in the CMB frequency range, it might contribute to the cosmic radio background with the some fraction. Depending on the fraction, there is possibility that the free-free emission from PBHs in high redshifts can affect the absorption feature of the global 21-cm signal in the dark ages and cosmic dawn [35].

In order to study the impact on the global 21-cm signals, we calculate the brightness temperature of the freefree emission from PBHs at 1420 MHz in the redshift z = 15. In such lower frequency, we cannot neglect the absorption effect and the optically thin approximation is not valid. We calculate the intensity and obtain the fittig form for $f_{\rm PBH} < 0.1$ as

$$\frac{T_{\rm b,PBH}}{T_{\gamma}} \approx 10^{-3} \left(\frac{f_{\rm PBH}}{10^{-2}}\right)^{1/2} \left(\frac{M_{\rm PBH}}{100 \ M_{\odot}}\right)^{1.3}, \qquad (18)$$

at 1420 MHz in the redshift z = 15.

Recently, the EDGES collaboration has reported the larger absorption signals of redshifted 21-cm lines between redshift z = 20 and z = 15 [36]. The observed absorption is two times stronger than the maximum value in the predictions with the standard cosmological model. One of possibilities to explain such large absorption is the enhancement of the background radiation at 1420 MHz in the redshift z = 15. Although the required brightness temperature of the free-free emission depends on the gas temperature and the strength of the Lyman- α background radiation, the required brightness temperature is twice the CMB temperature in the simple case, where gas is adiabatically cooled and there exists strong Lyman- α background from stars.

Unfortunately our results shows that the free-free emission intensity from PBHs cannot reach the level to explain the EDGES result. The impact on the global signal is less than the percent level for PBH with allowed $f_{\rm PBH}$.

V. CONCLUSION

PBHs accrete the baryon gas by their gravity. The accreting gas is heated up and ionized due to the compression during the accretion. Such hot ionized gas can emit free-free emissions, and the sum of these emissions contributes to the diffuse free-free background radiation. In this paper, we have calculated the intensity of the free-free background radiation and obtained the relation between the intensity and the PBH abundance. We have found that considering the growth of the DM halo around a PBH enhances the free-free emission strongly. Because of the DM growth, the emission contribution from lower redshifts dominates the one from higher redshifts.

Comparing with the diffuse free-free component measured in the CMB frequency, the free-free emission is much lower than the observed signals. Therefore, it is difficult to obtain the constraint from the free-free emisThe observed free-free emission is highly anisotropic. In particular, the strong emission comes from the Galactic disk regions. It is difficult to identify the free-free emission from the cosmological origin (i.e. from the outside of Galaxies). However the upcoming SKA observation might be able to detect the extra-Galactic free-free emission signal. although it is required that one perform the careful study with other low-frequency radio point sources [23], the further understand of the cosmological free-free emission signal might be helpful to obtain the PBH abundance limit.

There is the possibility that the stellar mass and massive PBHs form the accretion disk [14]. The radiation from the disk can be stronger than in the spherical case as in this paper. However, when the radiation is strong, it induces the photoionization and heats up the gas in the cosmological scales [16, 17]. To evaluate these effects, a numerical simulation is required. We also leave them for our future work.

ACKNOWLEDGMENTS

This work is supported by Japan Society for the Promotion of Science (JSPS) KAKENHI GrantsNo. JP21K03533 (H.T) and No. JP20J22260 (K.T.A), and supported by JSPS Overseas Research Fellowships (T.M.).

- D. Clowe, M. Bradač, A. H. Gonzalez, M. Markevitch, S. W. Randall, C. Jones, and D. Zaritsky, A Direct Empirical Proof of the Existence of Dark Matter, ApJ 648, L109 (2006), arXiv:astro-ph/0608407 [astro-ph].
- [2] Planck Collaboration, Planck 2018 results. VI. Cosmological parameters, A&A 641, A6 (2020), arXiv:1807.06209 [astro-ph.CO].
- [3] G. Jungman, M. Kamionkowski, and K. Griest, Supersymmetric dark matter, Physics Reports 267, 195 (1996), arXiv:hep-ph/9506380 [hep-ph].
- [4] G. Bertone, D. Hooper, and J. Silk, Particle dark matter: evidence, candidates and constraints, Physics Reports 405, 279 (2005), arXiv:hep-ph/0404175 [hep-ph].
- [5] Y. B. Zel'dovich and I. D. Novikov, The Hypothesis of Cores Retarded during Expansion and the Hot Cosmological Model, Soviet Astronomy 10, 602 (1967).
- [6] S. Hawking, Gravitationally collapsed objects of very low mass, MNRAS 152, 75 (1971).
- [7] B. J. Carr and S. W. Hawking, Black holes in the early Universe, MNRAS 168, 399 (1974).
- [8] G. F. Chapline, Cosmological effects of primordial black holes, Nature (London) 253, 251 (1975).
- [9] S. Bird, I. Cholis, J. B. Muñoz, Y. Ali-Haïmoud, M. Kamionkowski, E. D. Kovetz, A. Raccanelli, and A. G. Riess, Did LIGO Detect Dark Matter?, Phys. Rev. Lett. **116**, 201301 (2016), arXiv:1603.00464 [astroph.CO].

- [10] B. Carr and F. Kühnel, Primordial Black Holes as Dark Matter: Recent Developments, Annual Review of Nuclear and Particle Science 70, 355 (2020), arXiv:2006.02838 [astro-ph.CO].
- [11] A. M. Green and B. J. Kavanagh, Primordial black holes as a dark matter candidate, Journal of Physics G Nuclear Physics 48, 043001 (2021), arXiv:2007.10722 [astroph.CO].
- [12] M. Ricotti, J. P. Ostriker, and K. J. Mack, Effect of Primordial Black Holes on the Cosmic Microwave Background and Cosmological Parameter Estimates, Astrophys. J. 680, 829 (2008), arXiv:0709.0524 [astro-ph].
- [13] Y. Ali-Haïmoud and M. Kamionkowski, Cosmic microwave background limits on accreting primordial black holes, Phys. Rev. D 95, 043534 (2017), arXiv:1612.05644 [astro-ph.CO].
- [14] V. Poulin, P. D. Serpico, F. Calore, S. Clesse, and K. Kohri, CMB bounds on disk-accreting massive primordial black holes, Phys. Rev. D 96, 083524 (2017), arXiv:1707.04206 [astro-ph.CO].
- [15] P. D. Serpico, V. Poulin, D. Inman, and K. Kohri, Cosmic microwave background bounds on primordial black holes including dark matter halo accretion, Physical Review Research 2, 023204 (2020), arXiv:2002.10771 [astroph.CO].
- [16] K. T. Abe, H. Tashiro, and T. Tanaka, Thermal Sunyaev-Zel'dovich anisotropy due to primordial black holes, Phys. Rev. D 99, 103519 (2019), arXiv:1901.06809 [astro-

ph.CO].

- [17] H. Tashiro and N. Sugiyama, The effect of primordial black holes on 21-cm fluctuations, MNRAS 435, 3001 (2013), arXiv:1207.6405 [astro-ph.CO].
- [18] J.-O. Gong and N. Kitajima, Small-scale structure and 21cm fluctuations by primordial black holes, J. Cosmology Astropart. Phys. **2017**, 017 (2017), arXiv:1704.04132 [astro-ph.CO].
- [19] A. Hektor, G. Hütsi, L. Marzola, M. Raidal, V. Vaskonen, and H. Veermäe, Constraining primordial black holes with the EDGES 21-cm absorption signal, Phys. Rev. D 98, 023503 (2018), arXiv:1803.09697 [astro-ph.CO].
- [20] O. Mena, S. Palomares-Ruiz, P. Villanueva-Domingo, and S. J. Witte, Constraining the primordial black hole abundance with 21-cm cosmology, Phys. Rev. D 100, 043540 (2019), arXiv:1906.07735 [astro-ph.CO].
- [21] M. Seiffert, D. J. Fixsen, A. Kogut, S. M. Levin, M. Limon, P. M. Lubin, P. Mirel, J. Singal, T. Villela, E. Wollack, and C. A. Wuensche, Interpretation of the ARCADE 2 Absolute Sky Brightness Measurement, Astrophys. J. **734**, 6 (2011).
- [22] Planck Collaboration, Planck 2015 results. X. Diffuse component separation: Foreground maps, A&A 594, A10 (2016), arXiv:1502.01588 [astro-ph.CO].
- [23] A. Cooray and S. R. Furlanetto, Free-Free Emission at Low Radio Frequencies, ApJ 606, L5 (2004), arXiv:astroph/0402239 [astro-ph].
- [24] P. P. Ponente, J. M. Diego, R. K. Sheth, C. Burigana, S. R. Knollmann, and Y. Ascasibar, The cosmological free-free signal from galaxy groups and clusters, MNRAS 410, 2353 (2011), arXiv:1006.2243 [astro-ph.CO].
- [25] B. Liu, J. Jaacks, S. L. Finkelstein, and V. Bromm, Global radiation signature from early structure formation, MNRAS 486, 3617 (2019), arXiv:1901.08994 [astroph.GA].
- [26] K. T. Abe, T. Minoda, and H. Tashiro, Constraint on the early-formed dark matter halos using the free-

free emission in the Planck foreground analysis, arXiv e-prints , arXiv:2108.00621 (2021), arXiv:2108.00621 [astro-ph.CO].

- [27] H. Bondi, On spherically symmetrical accretion, MNRAS 112, 195 (1952).
- [28] D. Tseliakhovich and C. Hirata, Relative velocity of dark matter and baryonic fluids and the formation of the first structures, Phys. Rev. D 82, 083520 (2010), arXiv:1005.2416 [astro-ph.CO].
- [29] K. J. Mack, J. P. Ostriker, and M. Ricotti, Growth of Structure Seeded by Primordial Black Holes, Astrophys. J. 665, 1277 (2007), arXiv:astro-ph/0608642 [astro-ph].
- [30] G. B. Rybicki and A. P. Lightman, Radiative Processes in Astrophysics (1986).
- [31] B. T. Draine, Physics of the Interstellar and Intergalactic Medium (2011).
- [32] Y. Ali-Haïmoud and C. M. Hirata, Ultrafast effective multilevel atom method for primordial hydrogen recombination, Phys. Rev. D 82, 063521 (2010), arXiv:1006.1355 [astro-ph.CO].
- [33] Y. Ali-Haïmoud and C. M. Hirata, HyRec: A fast and highly accurate primordial hydrogen and helium recombination code, Phys. Rev. D 83, 043513 (2011), arXiv:1011.3758 [astro-ph.CO].
- [34] D. J. Fixsen, A. Kogut, S. Levin, M. Limon, P. Lubin, P. Mirel, M. Seiffert, J. Singal, E. Wollack, T. Villela, and C. A. Wuensche, ARCADE 2 Measurement of the Absolute Sky Brightness at 3-90 GHz, Astrophys. J. 734, 5 (2011), arXiv:0901.0555 [astro-ph.CO].
- [35] C. Feng and G. Holder, Enhanced Global Signal of Neutral Hydrogen Due to Excess Radiation at Cosmic Dawn, ApJ 858, L17 (2018), arXiv:1802.07432 [astro-ph.CO].
- [36] J. D. Bowman, A. E. E. Rogers, R. A. Monsalve, T. J. Mozdzen, and N. Mahesh, An absorption profile centred at 78 megahertz in the sky-averaged spectrum, Nature (London) 555, 67 (2018), arXiv:1810.05912 [astroph.CO].