High-Throughput Study of Antisolvents on the Stability of Multicomponent Metal Halide Perovskites through Robotics-Based Synthesis and Machine Learning Approaches

Kate Higgins¹, Maxim. Ziatdinov^{2,3}, Sergei V. Kalinin² and Mahshid Ahmadi¹

¹ Joint Institute for Advanced Materials, Department of Materials Science and Engineering, The University of Tennessee Knoxville, Knoxville, TN 37996

² Center for Nanophase Materials Sciences, Oak Ridge National Laboratory, Oak Ridge, TN 37831

³ Computational Sciences and Engineering Division, Oak Ridge National Laboratory, Oak Ridge, Tennessee 37831, USA

^ζCorresponding author email: <u>mahmadi3@utk.edu</u>

Abstract

Antisolvent crystallization methods are frequently used to fabricate high-quality perovskite thin films, to produce sizable single crystals, and to synthesize nanoparticles at room temperature. However, a systematic exploration of the effect of specific antisolvents on the intrinsic stability of multicomponent metal halide perovskites has yet to be demonstrated. Here, we develop a high-throughput experimental workflow that incorporates chemical robotic synthesis, automated characterization, and machine learning techniques to explore how the choice of antisolvent affects the intrinsic stability of binary perovskite systems in ambient conditions over time. Different combinations of the endmembers, MAPbI3, MAPbBr3, FAPbI3, FAPbBr3, CsPbI3, and CsPbBr3, are used to synthesize 15 combinatorial libraries, each with 96 unique combinations. In total, roughly 1100 different compositions are synthesized. Each library is fabricated twice using two different antisolvents: toluene and chloroform. Once synthesized, photoluminescence spectroscopy is automatically performed every 5 minutes for approximately 6 hours. Non-negative Matrix Factorization (NMF) is then utilized to map the time- and compositional-dependent optoelectronic properties. Through the utilization of this workflow for each library, we demonstrate that the selection of antisolvent is critical to the stability of metal halide perovskites

in ambient conditions. We explore possible dynamical processes, such as halide segregation, responsible for either the stability or eventual degradation as caused by the choice of antisolvent. Overall, this high-throughput study demonstrates the vital role that antisolvents play in the synthesis of high-quality multicomponent metal halide perovskite systems.

Introduction

Considerable research attention has focused on metal halide perovskites (MHPs) over the recent years because of the combination of exceptional optoelectronic properties and low fabrication cost, making them ideal candidates for a variety of applications, such as solar cells¹, photodetectors², ionizing radiation sensors^{3, 4}, and light-emitting diodes^{5, 6}. Even so, the development of MHPs for commercialization must overcome an obstacle, namely stability in the pure or device-integrated form^{7, 8}. Overcoming adverse effects stemming from external stimuli can be minimized or avoided by utilizing established encapsulation techniques and device engineering ⁹⁻¹¹. Simultaneously, another strategy is to improve the intrinsic stability by cation and/or halide alloying to synthesis multicomponent MHPs ¹²⁻¹⁴. A multitude of studies have demonstrated how the incorporation of other cations, particularly cesium (Cs⁺)¹⁵ and formamidinium (FA+)¹⁶ into methylammonium (MA) systems, leads to improve stability in ambient and operational conditions. Mixing halides, such as bromine (Br⁻)¹⁷, iodide (I⁻), and chlorine (Cl⁻)¹³, has also proven to be an effective strategy toward stable perovskite materials.

Antisolvent crystallization is an efficient solution-based method to produce high-quality perovskite thin films, to synthesize high-quality single crystals¹⁸, and to fabricate nanoparticles at room temperature¹⁹. Simply, this approach requires the rapid application of the antisolvent to a perovskite solution, and the antisolvent then extracts the solvent, leading to the fast supersaturation of the perovskite precursor and subsequent precipitation. Many studies have focused on the investigation of antisolvents, including the types, volumes and the mixture of solvents²⁰. For example, Sakai et al. demonstrated that dropping toluene on the perovskite precursor deposited film during spin-coating can enhance the early stages of nucleation and grain growth, depending on the chemical composition of the precursor solution²¹. Wang et al. postulated that the use of chlorobenzene mixed with iso-propyl alcohol removes residual chlorobenzene, therefore, increasing the grain size of the perovskite film and drop in defect density²².

To date, much of these investigations have utilized manual trial and error approaches to decide which antisolvent is applicable for a particular perovskite system. Recently, automated experimentation has proven to accelerate this trial and error process through synthesis²³⁻²⁵ and full device preparation workflows²⁶. We have also previously reported the development of a workflow for materials discovery utilizing both automated synthesis and machine learning²⁷. However, the

number of groups utilizing these workflows to explore antisolvent engineering is small. Gu et al. utilized a robot-based high-throughput workflow to screen antisolvents on single component MHPs²⁴. By testing 48 different organic ligands as an antisolvent and three commonly used solvents: dimethyl sulfoxide (DMSO), γ -butyrolactone (GBL), and *N'N*-dimethylformamide (DMF), they explore how the choice of solvent and antisolvent effect on the formation of microcrystals. As shown in another high-throughput study screening antisolvents by Manion et al., the quality of thin films can be predicted by analyzing these formations²⁸. While both high-throughput studies focus on the effect of antisolvents on single endmember systems, studies exploring the effect of solvent engineering on multicomponent MHPs systems is limited, and none have explored the intrinsic stability of these compositions in ambient conditions.

Here, we utilize our previously reported workflow²⁷ to explore how the choice of antisolvent affects the photoluminescent (PL) behavior, and therefore stability, of multicomponent MHPs over time in ambient conditions. With the use of a pipetting robot, we synthesize 15 different binary perovskite systems, also referred to as a combinatorial library, twice utilizing two different solvents: toluene and chloroform. Overall, roughly 1100 unique perovskite compositions were synthesized. Next, PL spectroscopy is performed on each combinatorial library in ambient conditions for approximately 6 hours. Finally, through the incorporation of multivariate statistical analysis, specifically Non-negative Matrix Factorization (NMF), we map the time- and compositional-dependent PL behavior of each combinatorial library. Through the usage of this workflow for each combinatorial library, we characterize the intrinsic stability for each system in a specific antisolvent, helping guide future experiments done elsewhere.

Results and Discussion

We utilize an established workflow²⁷ by our group for the rapid synthesis and characterization of MHPs that combines combinatorial synthesis and rapid throughput photoluminescent (PL) measurements. Further, we adopt a multivariate statistical analysis explore the variability of the optical band gap and PL properties over time across the compositional space. A schematic of the workflow used is shown in **Figure 1a**).

In this work, we explore 15 different multicomponent MHPs binary systems as shown in **Figure 1b**). Our chosen endmembers are MAPbI₃, MAPbBr₃, FAPbI₃, FAPbBr₃, CsPbI₃, and CsPbBr₃. Synthesis details of the endmember solutions are provided in the **Supporting**

Information. We chose common solvents for each endmember, such as DMSO, GBL, and DMF to dissolve each precursor. In each combinatorial library, there are 96 unique compositions, meaning that roughly 1100 unique compositions were synthesized. We then utilize an antisolvent approach to precipitate microcrystals^{4, 29}. Commonly used antisolvents documented by other works are classified into two categories: halogenated (chlorobenzene³⁰ and chloroform²⁹) and non-halogenated (toluene¹⁷, anisole³¹, diethyl ether³², and ethyl acetate³³). Here, we chose to utilize two antisolvents: chloroform and toluene, as they represent each category and because these antisolvents are heavily used in the production of high-quality perovskites. Because we use two antisolvents, each combinatorial library is synthesized twice, and, therefore, in this study, roughly 2880 different microcrystal samples in total were synthesized.

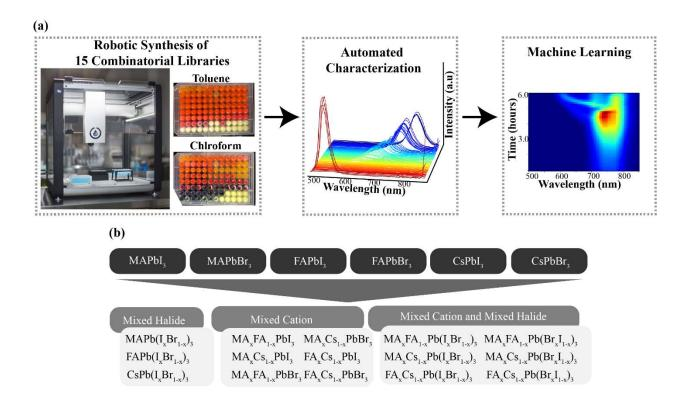


Figure 1. a) Schematic of the experimental workflow utilized for the exploration of 15 combinatorial libraries. We utilize robotic synthesis to fabricate a library twice with two different solvents: toluene and chloroform, photoluminescence (PL) spectroscopy is automatically performed next. Finally, we utilize machine learning to effectively map characteristic PL behaviors

onto composition regions. **b)** List of all combinatorial libraries that were chosen from combinations of the six endmembers.

First, utilizing a programmable pipetting robot (Opentrons: https://opentrons.com/) and employing classical 96-well microplates, we create the combinatorial libraries. We control the composition of each well by programming the robot to pipette the desired quantity of the endmember solution. After the deposition of the endmember solutions, the antisolvent is pipetted into each well. The formation of microcrystals is apparent by the color change that occurs immediately upon the addition of the antisolvent. Details of the synthesis and photos of selected microplates are provided in the **Supporting Information**.

To characterize compositional dependent optoelectronic properties, we utilize an automated Multi-Mode well plate reader with the capabilities to perform photoluminescence (PL). Details of these measurements are provided in the **Supporting Information**. By studying the evolution of optical properties, we extract information regarding dynamical processes related to MHPs formation, ionic movement, phase changes, and degradation³⁴⁻³⁶ to characterize the stability of MHPs in ambient condition. While other common methods, such as X-ray diffraction (XRD)³⁶, ³⁷, UV-vis absorption spectroscopy^{34, 38}, etc., can also be used to explore the intrinsic stability of MHPs, here, we utilize PL spectroscopy because it can be easily incorporated into automated workflows. We can measure the PL spectra of 96 compositions in roughly 5 minutes. We repeat this measurement for approximately 6 hours to obtain a time- and composition-dependent dataset for each combinatorial library.

To effectively map the time- and compositional-dependent PL properties and stability relationships concurrently, we adopt a multivariate statistical approach, in particular, Non-negative Matrix Factorization (NMF)²⁷. Here, the entire dataset, $L(x, y, \omega, t)$, is analyzed via the decomposition,

$$L(x, y, \omega, t) = \sum_{i=1}^{N} L_i(x, y) g_i(\omega, t)$$

where $L_i(x, y)$ are the loading maps, representing the variability in PL behavior across the compositional space, and $g_i(\omega, t)$ are the endmembers that determine characteristic behaviors in the time-spectral domain. Here, the loading maps are 1D plot in which the x-axis represents compositional change and y-axis is the intensity, indicating if the endmember applies to the composition, i.e., low intensity, endmember less applicable. Endmember maps are 2D plots, demonstrating how the characteristic PL behavior changes over time.

As mentioned previously, the effect of an individual antisolvent, either toluene or chloroform, for crystallization was explored by characterizing a total of 15 combinatorial libraries each containing 96 unique compositions. For each plate, we have a time- and compositional-dependent dataset by automatically measuring the PL over time. While all combinatorial libraries are fully explored in the **Supporting Information**, here, we focus on only 4 combinatorial libraries libraries: a mixed cation system, $MA_xFA_{1-x}PbI_3$, a mixed halide system, $MAPb(I_xBr_{1-x})_3$, and two mixed cation and mixed halide systems, $MA_xCs_{1-x}Pb(I_xBr_{1-x})_3$ and $MA_xCs_{1-x}Pb(Br_xI_{1-x})_3$.

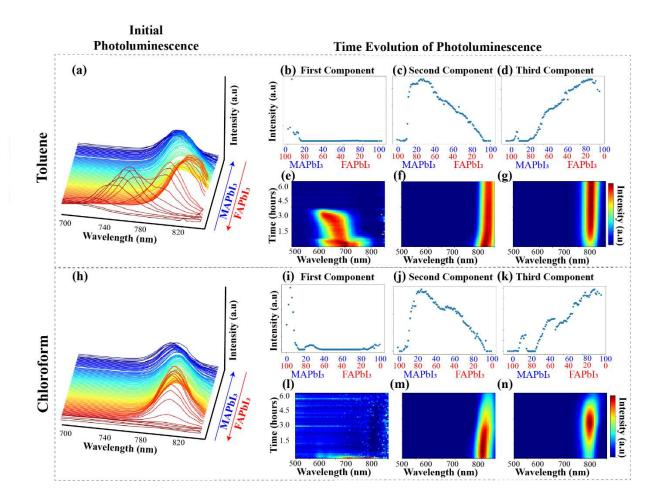


Figure 2. Double cation lead iodide system, MA_x**FA**_{1-x}**PbI**₃. **a)** initial PL behavior when toluene is used as the antisolvent. **b), c)**, and **d)** are the loading maps for FAPbI₃-rich compositions, solid solutions of FAPbI₃ and MAPbI₃, and MAPbI₃-rich compositions, respectively. **e), f)**, and **g)** Characteristic PL behavior for FAPbI₃-rich compositions, solid solutions of FAPbI₃ and MAPbI₃, and MAPbI₃-rich compositions, respectively. **h)** initial PL behavior when chloroform is used as the antisolvent. Similar to NMF decomposition for the toluene data set **i)**, **j)**, and **k)** and **l)**, **m)**, and **o)** are the loading maps and characteristic PL behavior for FAPbI₃-rich compositions, solid solutions of FAPbI₃ and MAPbI₃, and MAPbI₃-rich compositions, respectively.

Firstly, we begin with the exploration of the initial PL behavior of the mixed cation system, $MA_xFA_{1-x}PbI_3$, as shown in **Figures 2a**) and **2h**). Regardless of the antisolvent used, we observe the shifting of the PL peak as the dopants increases, confirming compositional tuning of the bandgap³⁹. Noticeably, as shown in **Figure 2a**), the FAPbI₃-rich compositions have a broad

photoluminescence peak and is shifted towards lower wavelengths. Based on this PL behavior and the yellow color of the microcrystals upon application of the antisolvent (**Figure S2**), we assume that the photoinactive, yellow phase (δ -FAPbI₃) has formed in combination with the black phase (α -FAPbI₃). Further, as shown in **Figure 2a**), the formation of this yellow phase begins to recede when the concentration of MAPbI₃ increases, confirming stabilization upon doping⁴⁰. We also observe this phenomenon when chloroform is utilized as the antisolvent; however, as the peak intensities are low compared to the other spectra, it is not evident in **Figure 2h**). Shown in **Figure SX** are the spectrum of these compositions to confirm. From this initial measurement, we reach two conclusions: 1) neither toluene nor chloroform is the appropriate antisolvent choice for the formation of a pure phase α -FAPbI₃, and 2) stabilization of the α -FAPbI₃ phases can be achieved through small amount of MAPbI₃ in agreement with previous studies⁴⁰.

Further, by exploring the time-dependent PL behavior, we conclude this double cation system is vastly more stable when toluene is utilized as the antisolvent instead of chloroform. As mentioned previously, the FAPbI₃-rich compositions are likely a solid solution between the δ -FAPbI₃ and α -FAPbI₃ phases; therefore, when we examine the characteristic PL behaviors (Figures 2e) and 2l) and corresponding loading maps, Figures 2b) and 2i)) when either toluene or chloroform is used, we observe a broad peak at lower wavelengths spanning approximately 100 nm. With chloroform, this peak disappears quickly after roughly 30 minutes, whereas with the toluene system, we see this peak begin to narrow and shift towards lower wavelengths, indicating better stability of these mixed phases in toluene rather than chloroform. Next, we observe a similar trend when comparing the solid solution between FAPbI3-rich and MAPbI3 compositions in toluene and chloroform. Even with a small peak shift and slight decrease in intensity, toluene as the antisolvent produces a stable PL peak for the entirety of the characterization (roughly 6 hours in ambient conditions), as shown in Figure 2f). Other studies have confirmed that the stabilization of a-FAPbI₃ in ambient conditions can be achieved through small amounts of doping with MAPbI₃⁴⁰. Conversely, this stabilization is temporary when chloroform is used as the antisolvent, as shown in Figure 2m). For approximately 4 hours, we observe a steady PL peak before it begins to vanish. We attribute this decrease in PL intensity to the perovskite reacting with the moisture in ambient conditions, possibly causing the sample to revert to PbI₂ or forming a hydrate product⁴¹. Our conclusions that toluene is a better choice for this system is further confirmed by analyzing the time-dependent PL behavior of the MAPbI₃-rich compositions. As shown in Figures 2d) and **2g)**, these compositions demonstrate remarkable stability as their peak properties, such as position and width, remain constant throughout the characterization even after a small increase in PL intensity at the beginning, indicating possible filling of trap states⁴². A similar increase in PL intensity is observed for the system when chloroform is used, as shown in **Figures 2k**) and **2n**); however, after approximately 5 hours, the PL intensity decreases, indicating the formation of hydrate products is occurring for these samples as well⁴¹. Overall, we conclude this system, except for the FAPbI₃-rich compositions that formed two phases, are remarkably stable with the utilization of toluene as the antisolvent. We postulate that chloroform does not fully extract the GBL, and, therefore, leaves unreacted precursors to interact with the air, eventually causing degradation.

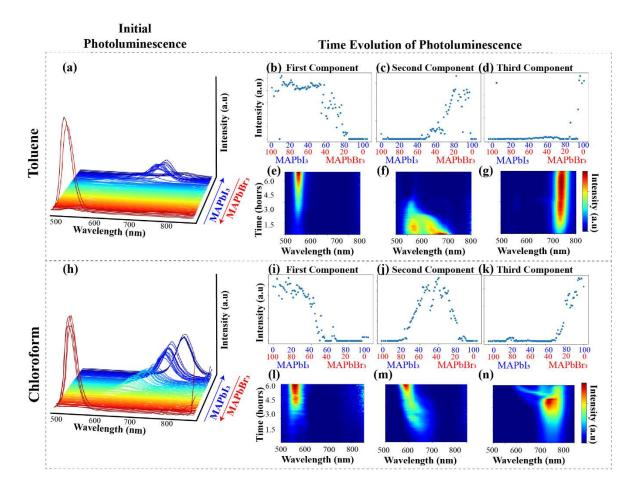


Figure 3. Methylammonium lead double halide system, $MAPb(I_xBr_{1-x})_3$. a) initial PL behavior when toluene is used as the antisolvent. b), c), and d) are the loading maps for MAPbBr₃-rich compositions, solid solutions of MAPbBr₃ and MAPI₃, and MAPbI₃-rich compositions,

respectively. **e**), **f**), and **g**) Characteristic PL behavior for MAPbBr₃-rich compositions, solution solutions of MAPbBr₃ and MAPbI₃, and MAPbI₃-rich compositions, respectively. **h**) initial PL behavior when chloroform is used as the antisolvent. Similar to NMF decomposition for the toluene data set **i**), **j**), and **k**) and **l**), **m**), and **o**) are the loading maps and characteristic PL behavior for MAPbBr₃-rich compositions, solution solutions of MAPbBr₃ and MAPbI₃-rich compositions, respectively.

Next, we further proceed by investigating how the change in antisolvent affects a mixed halide perovskite system: $MAPb(I_xBr_{1-x})_3$. As shown in **Figures 3a**) and **3h**), we observe a peak shift toward higher wavelengths as the concentration of MAPbI₃ increases, indicating an expected decrease in the bandgap. This shift is more apparent when chloroform is utilized as the antisolvent as the MAPbI₃-rich compositions have comparatively a large PL intensity as compared to the same compositions when toluene was used.

Regardless of the antisolvent, the PL behavior of MAPbBr₃-rich compositions is approximately the same; however, this is not applicable as more MAPbI₃ is introduced into the system. For MAPbBr₃-rich compositions, we observe an increase in PL intensity without any shift in peak position for both toluene (Figures 3b) and 3e)) and chloroform (Figures 3i) and 3l)), indicating that these compositions are stable regardless of antisolvent choice. Solid solutions between MAPbBr₃ and MAPbI₃ experience two different dynamical processes depending on the antisolvent used during synthesis. For example, as shown in Figures 3c) and 3f), a broad peak, likely indicative of two convolved peaks, is present initially. This peak begins to separate into two, one representing the bromine-rich phase and mixed phase. After approximately 3 hours, both peaks disappear, indicating complete degradation of the compositions. Simultaneously, when these same compositions are synthesized using chloroform as the antisolvent, we observe the presence of a broad, low-intensity peak. Over time, it appears to narrow as the intensity of the bromine-rich phase increases and the mixed-phase decreases. In both cases, we observe halide segregation caused by reactions with the environment³⁵, indicating this halide segregation cannot be prevented for these particular composition ranges. Finally, MAPbI₃-rich compositions in this system behave similarly to the same region of the phase diagram for the MA_xFA_xPbI₃, as expected. As shown in Figures 2d) and 2g), the MAPbI₃-rich compositions, specifically $x \le 10\%$, experience an increase

in PL intensity, but remain stable for the entirety of the experiment when toluene is utilized. As with the MAPbI₃-rich compositions when chloroform is used, we observe an increase and subsequent decrease in PL intensity as they are exposed to air, as shown in **Figures 2k**) and **2n**). Interestingly, we observe a small peak extending towards lower wavelengths, indicating halide segregation occurring even with small amount of MAPbBr₃. Overall, this system is particularly prone to halide segregation, and neither antisolvent can improve this phenomenon. Either antisolvent produces a stable, well-defined PL peak for MAPbBr₃-rich compositions; however, toluene is the more appropriate choice when incorporating small amounts of MAPbBr₃ into MAPbI₃.

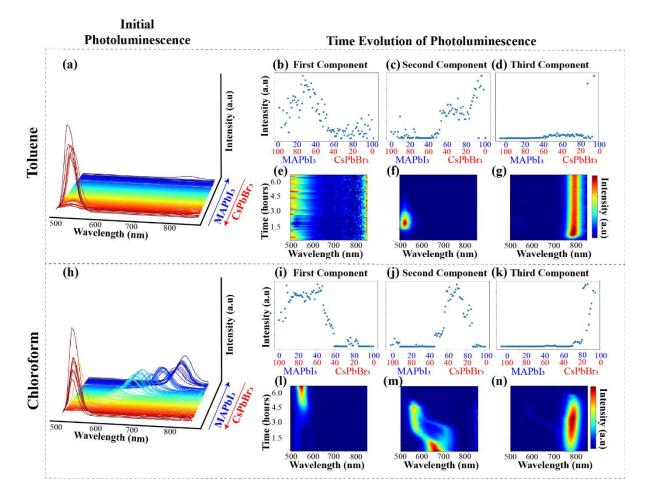


Figure 4. Double cation and double halide system, $MA_xCs_{1-x}Pb(I_xBr_{1-x})a$, a) initial PL behavior when toluene is used as the antisolvent. b), c), and d) are the loading maps for CsPbBr₃-rich compositions, solution solutions of CsPbBr₃ and MAPbI₃, and MAPbI₃-rich compositions,

respectively. **e**), **f**), and **g**) Characteristic PL behavior for CsPbBr₃-rich compositions, solution solutions of CsPbBr₃ and MAPbI₃, and MAPbI₃-rich compositions, respectively. **h**) initial PL behavior when chloroform is used as the antisolvent. Similar to NMF decomposition for the toluene data set **i**), **j**), and **k**) and **l**), **m**), and **o**) are the loading maps and characteristic PL behavior for CsPbBr₃-rich compositions, solution solutions of CsPbBr₃ and MAPbI₃-rich compositions, respectively.

We proceed further by investigating the effect of each antisolvent on the double cation and double halide system: $MA_xCs_{1-x}Pb(I_xBr_{1-x})_3$, as shown in **Figure 4.** As mentioned previously, we compare this system to a similar one, which uses different precursors, $MA_xCs_{1-x}Pb(Br_xI_{1-x})_3$, (**Figure 5**). Firstly, as shown in **Figures 4a**) and **4h**), we clearly observe that MAPbI₃-rich compositions are comparatively lower in intensity to CsPbBr₃-rich compositions when toluene is used, whereas this is not the case when chloroform is utilized as we can see high intensity MAPbI₃ peaks. However, in both cases, adherence to Vegard's law, in which the bandgap shifts based on compositional doping, is upheld.

Regarding the time-dependent PL behavior, from the NMF decompositions, it becomes apparent that toluene is a more beneficial antisolvent for MAPbI₃ and chloroform is a better antisolvent for CsPbBr₃. As shown in **Figures 4b**) and **4e**), rapid degradation of the CsPbBr₃-rich compositions is observed when toluene is used because the individual PL spectra could simply be characterized as noise, as shown in **Figure S3**. Conversely, when chloroform is utilized as the antisolvent, for these same compositions, we observe an increase in peak intensity without major peak shifts, indicating the stability of these compositions over time in ambient conditions. Next, we explore how each antisolvent effected the stability of solid solutions of MAPbI₃-rich and CsPbBr₃. For toluene, we observe a short appearance of an intense peak after approximately 2 hours before it disappears, as shown in **Figures 4c**) and **4f**). Noticeably, even though these compositions contain a considerable amount of iodide, we do not observe an iodide-rich phase PL peak. On the contrary, when chloroform is used, we initially observe a mixed-phase PL peak, as shown in **Figure 4j**) and **4f**); however, after approximately 2 hours, this peak separates into two peaks, each representing the iodide-rich and bromide-rich phases, confirming halide segregation³⁵.

towards lower wavelengths. Finally, as stated previously, MAPbI₃-rich compositions are remarkably stable with toluene as the antisolvent, as shown in **Figures 4d**) and **4g**), whereas when chloroform is used, these same compositions experience an increase in PL intensity before another decrease, as shown in **Figures 4k**) and **4n**). Overall, although it was not unexpected that for CsPbBr₃-rich compositions, toluene is not the appropriate antisolvent choice because of the polarity index disparity between DMSO and toluene⁴³, we were surprised by the finding that toluene was not the ideal antisolvent for solid solutions between CsPbBr₃ and MAPbI₃, considering there have been studies showing how toluene produces high-quality thin films when a combination of DMSO and GBL is used¹⁷.

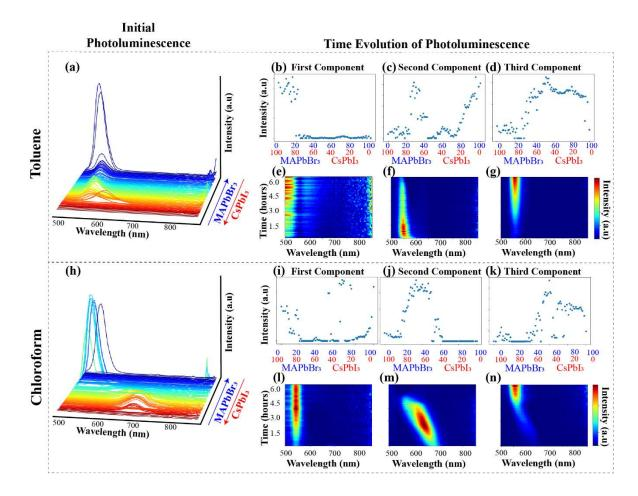


Figure 5. Double cation and double halide system, MA_xCs_{1-x}Pb(Br_xI_{1-x})₃. a) initial PL behavior when toluene is used as the antisolvent. b), c), and d) are the loading maps for CsPbI₃-rich compositions, solution solutions of CsPbI₃ and MAPbBr₃, and MAPbBr₃-rich compositions,

respectively. **e**), **f**), and **g**) Characteristic PL behavior for CsPbI₃-rich compositions, solution solutions of CsPbI₃ and MAPbBr₃, and MAPbBr₃-rich compositions, respectively. **h**) initial PL behavior when chloroform is used as the antisolvent. Similar to NMF decomposition for the toluene data set **i**), **j**), and **k**) and **l**), **m**), and **o**) are the loading maps and characteristic PL behavior for CsPbI₃-rich compositions, solution solutions of CsPbI₃ and MAPbBr₃-rich compositions, respectively.

Further, we explore a similar system as **Figure 4** by utilizing different precursors to analyze the PL behavior of the system: MA_xCs_{1-x}Pb(Br_xI_{1-x})₃. When either toluene or chloroform is utilized, the initial PL behavior for MAPbBr₃-rich compositions is a well-defined, high intensity peak, as shown in **Figures 5a**) and **5h**). For CsPbI₃-rich compositions, there is a broad lowintensity peak observed when toluene is used, as shown in **Figure S4a**), indicating this material not only formed the black phase of CsPbI₃, but also the wide-band gap, polymorph δ -CsPbI₃⁴⁴. The formation of this phase is not dependent on the antisolvent, as evidence by its presence when chloroform is used, as shown in **Figure S4b**), but instead, this phase is introduced by exposure to ambient conditions. Noticeably, Vegard's Law is better adhered to when chloroform is utilized versus the usage of toluene.

Regarding the time-dependent evolution of the PL for this system, we observe a variety of dynamical processes caused by either antisolvent. Firstly, the formation of CsPbI₃, most likely the polymorph phases, when toluene is used produces an instable composition, as evidence by **Figures 5b**) and **5e**). Surprisingly, chloroform produces a stable δ -CsPbI₃, as shown in **Figures 5i**) and **5l**). The band gap of this polymorph is roughly 2.82 eV⁴⁴, explaining the apparent peak at lower wavelengths, shown in **Figure 5l**). Next, solid solutions between rich CsPbI₃-rich and MAPbBr₃ compositions exhibit a decreasing PL intensity at one peak wavelength over the course of time, indicating degradation of the compositions, as shown in **Figures 5c**) and **5f**). Conversely, these same compositions begin with a single mixed-phase PL peak before experiencing halide segregation as the peak begins to move towards lower wavelengths, as shown in **Figures 5j**) and **5m**). Finally, we observe similar trends, in which the peak goes in intensity of time, for the MAPbBr₃-rich compositions for both antisolvents (**Figures 5d**), **5g**), **5k**), **and 5n**). However, as shown in **Figure 5k**), when chloroform is used, these compositions also include far amounts of

CsPbI₃, explaining the peak shift over time, as shown in **Figure 5n**). Full stability analysis of this system is limited by the formation of δ -CsPbI₃ as it does not allow us to fully explore dynamical processes, such as halide segregation, when toluene is used; however, chloroform appears to be the appropriate choice to help with the formation of α -CsPbI₃ through the doping of MAPbBr₃.

Finally, we compare the solid solutions of the system, $MA_xCs_{1-x}Pb(I_xBr_{1-x})_3$, and the system, $MA_xCs_{1-x}Pb(Br_xI_{1-x})_3$, to compare the effect of the precursors as related to the antisolvent choice. To clarify, in the system, $MA_xCs_{1-x}Pb(I_xBr_{1-x})_3$, $MAPbI_3$ and $CsPbBr_3$ are the precursors, while in the system, $MA_xCs_{1-x}Pb(Br_xI_{1-x})_3$, the precursors are MAPbBr_3 and CsPbI_3. For both systems, it is demonstrated that toluene is not the appropriate choice for solid solutions of CsPbX_3-rich and methylammonium lead halide. In the $MA_xCs_{1-x}Pb(I_xBr_{1-x})_3$ system, the polar index disparity between DMSO and toluene causes the formation of CsPbBr_3 to be stagnated; whereas toluene produces an instable δ -CsPbI_3 phases in the $MA_xCs_{1-x}Pb(Br_xI_{1-x})_3$ system. Conversely, in both systems, chloroform produces initial mixed phase compositions; however, eventually, halide segregation begins to occur. Overall, this comparison is indicative of the precursor having an effect of the types of dynamical processes to occur as caused by the solvent in which the endmember is dissolved.

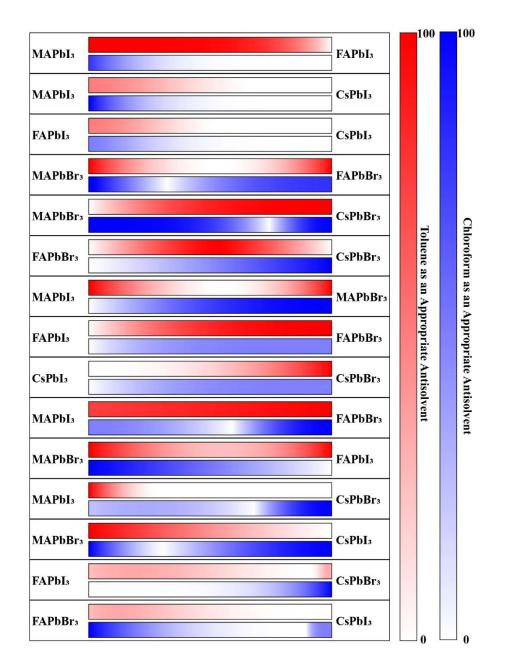


Figure 6. **Assessment for which antisolvent is more applicable for each system.** White or light red/blue indicate the antisolvent is not ideal for that section of the phase diagram as the microcrystals either form different phases or exhibit poor stability. As the color darkens, this indicates the antisolvent is an appropriate choice for the portion of the phase diagram as the correct phase forms and remains stable for longer periods of time.

In summary, we have demonstrated the effect of antisolvents on the initial photoluminescence behavior for multicomponent MHPs and on the dynamical processes experienced by these compositions over time when exposed to ambient conditions. Through the utilization of robotic synthesis, automated characterization, and machine learning, we effectively explore this effect on 15 different binary systems, analyzing approximately 1100 unique compositions. **Figure 6** provides a summary for these systems and indicates which antisolvent provides better stability in ambient conditions over time.

We have shown remarkable stability in ambient conditions for microcrystals of MAPbI₃rich compositions and solid solutions between FAPbI₃ rich and MAPbI₃ compositions when toluene is utilized. We observed different phases of FAPbI₃ and CsPbI₃ and demonstrated how antisolvents influence the stability of those phases. Dynamical processes, such as halide segregation, were explored for many systems. Finally, we compared the same compositions synthesized with different precursor solutions and illustrated how the precursor can also play a role in the stability.

Conclusion

Through the utilization of our previously reported workflow²⁷, we have demonstrated how it can be used to synthesize and characterize large amounts of compositions to explore both the effect of experimental choices and dynamical process caused by exposure to ambient conditions. As stated previously, we synthesized and characterized approximately 2880 different microcrystal samples, and all together the absolute synthesis and characterization time total only 1.5 weeks. Through this procedure, we made conclusions about which antisolvent was the appropriate choice for a particular compositional region, providing guidance for future studies by exploring the intrinsic material stability.

Acknowledgements

M.A. acknowledges support from National Science Foundation (NSF), Award Number # 2043205. This research was partially supported by StART UTK-ORNL science alliance program. M.A., K.H. acknowledge support from CNMS user facility, project# CNMS2019-268. K.H. was partially supported by the Center for Materials Processing, a Center of Excellence at the University of Tennessee, Knoxville funded by the Tennessee Higher Education Commission (THEC). The GP process development (MZ, SKV) was supported by the Center for Nanophase Materials Sciences, which is a US DOE Office of Science User Facility.

References

1. Park, N.-G.; Grätzel, M.; Miyasaka, T.; Zhu, K.; Emery, K., Towards stable and commercially available perovskite solar cells. *Nature Energy* **2016**, *1* (11).

2. Ahmadi, M.; Wu, T.; Hu, B., A Review on Organic-Inorganic Halide Perovskite Photodetectors: Device Engineering and Fundamental Physics. *Adv Mater* **2017**, *29* (41).

3. Lukosi, E.; Smith, T.; Tisdale, J.; Hamm, D.; Seal, C.; Hu, B.; Ahmadi, M., Methylammonium lead tribromide semiconductors: Ionizing radiation detection and electronic properties. *Nuclear Instruments and Methods in Physics Research Section A: Accelerators, Spectrometers, Detectors and Associated Equipment* **2019**, *927*, 401-406.

4. Shrestha, S.; Fischer, R.; Matt, G. J.; Feldner, P.; Michel, T.; Osvet, A.; Levchuk, I.; Merle, B.; Golkar, S.; Chen, H.; Tedde, S. F.; Schmidt, O.; Hock, R.; Rührig, M.; Göken, M.; Heiss, W.; Anton, G.; Brabec, C. J., High-performance direct conversion X-ray detectors based on sintered hybrid lead triiodide perovskite wafers. *Nature Photonics* **2017**, *11* (7), 436-440.

5. Zhao, B.; Bai, S.; Kim, V.; Lamboll, R.; Shivanna, R.; Auras, F.; Richter, J. M.; Yang, L.; Dai, L.; Alsari, M.; She, X.-J.; Liang, L.; Zhang, J.; Lilliu, S.; Gao, P.; Snaith, H. J.; Wang, J.; Greenham, N. C.; Friend, R. H.; Di, D., High-efficiency perovskite–polymer bulk heterostructure light-emitting diodes. *Nature Photonics* **2018**, *12* (12), 783-789.

6. Zou, Y.; Yuan, Z.; Bai, S.; Gao, F.; Sun, B., Recent progress toward perovskite lightemitting diodes with enhanced spectral and operational stability. *Materials Today Nano* **2019**, *5*.

7. Liu, W. W.; Wu, T. H.; Liu, M. C.; Niu, W. J.; Chueh, Y. L., Recent Challenges in Perovskite Solar Cells Toward Enhanced Stability, Less Toxicity, and Large-Area Mass Production. *Advanced Materials Interfaces* **2019**, *6* (9).

8. Salhi, B.; Wudil, Y. S.; Hossain, M. K.; Al-Ahmed, A.; Al-Sulaiman, F. A., Review of recent developments and persistent challenges in stability of perovskite solar cells. *Renewable and Sustainable Energy Reviews* **2018**, *90*, 210-222.

9. Hwang, I.; Jeong, I.; Lee, J.; Ko, M. J.; Yong, K., Enhancing Stability of Perovskite Solar Cells to Moisture by the Facile Hydrophobic Passivation. *ACS Appl Mater Interfaces* **2015**, *7* (31), 17330-6.

10. Lee, J.-W.; Kim, D.-H.; Kim, H.-S.; Seo, S.-W.; Cho, S. M.; Park, N.-G., Formamidinium and Cesium Hybridization for Photo- and Moisture-Stable Perovskite Solar Cell. *Advanced Energy Materials* **2015**, *5* (20).

11. Seo, S.; Jeong, S.; Bae, C.; Park, N. G.; Shin, H., Perovskite Solar Cells with Inorganic Electron- and Hole-Transport Layers Exhibiting Long-Term (approximately 500 h) Stability at 85 degrees C under Continuous 1 Sun Illumination in Ambient Air. *Adv Mater* **2018**, e1801010.

 Xu, F.; Zhang, T.; Li, G.; Zhao, Y., Mixed cation hybrid lead halide perovskites with enhanced performance and stability. *Journal of Materials Chemistry A* 2017, 5 (23), 11450-11461.
 Hieulle, J.; Wang, X.; Stecker, C.; Son, D. Y.; Qiu, L.; Ohmann, R.; Ono, L. K.; Mugarza, A.; Yan, Y.; Qi, Y., Unraveling the Impact of Halide Mixing on Perovskite Stability. *J Am Chem Soc* 2019, *141* (8), 3515-3523.

14. David P. McMeekin, G. S., Waqaas Rehman, Giles E. Eperon, Michael Saliba, Maximilian T. Hörantner, Amir Haghighirad, Nobuya Sakai, Lars Korte, Bernd Rech, Michael B. Johnston, Laura M. Herz, Henry J. Snaith, A Mixed-Cation Lead Mixed-Halide Perovskite Absorber for Tandem Solar Cells. *Science* **2016**, *351* (6269).

15. Saliba, M.; Matsui, T.; Seo, J. Y.; Domanski, K.; Correa-Baena, J. P.; Nazeeruddin, M. K.; Zakeeruddin, S. M.; Tress, W.; Abate, A.; Hagfeldt, A.; Gratzel, M., Cesium-containing

triple cation perovskite solar cells: improved stability, reproducibility and high efficiency. *Energy Environ Sci* **2016**, *9* (6), 1989-1997.

16. Li, W.-G.; Rao, H.-S.; Chen, B.-X.; Wang, X.-D.; Kuang, D.-B., A formamidiniummethylammonium lead iodide perovskite single crystal exhibiting exceptional optoelectronic properties and long-term stability. *Journal of Materials Chemistry A* **2017**, *5* (36), 19431-19438.

17. Jeon, N. J.; Noh, J. H.; Kim, Y. C.; Yang, W. S.; Ryu, S.; Seok, S. I., Solvent engineering for high-performance inorganic-organic hybrid perovskite solar cells. *Nat Mater* **2014**, *13* (9), 897-903.

18. Shi, D.; Adinolfi, V.; Comin, R.; Yuan, M.; Alarousu, E.; Buin, A.; Chen, Y.; Hoogland, S.; Rothenberger, A.; Katsiev, K.; Losovyj, Y.; Zhang, X.; Dowben, P. A.; Mohammed, O. F.; Sargent, E. H.; Bakr, O. M., Solar cells. Low trap-state density and long carrier diffusion in organolead trihalide perovskite single crystals. *Science* **2015**, *347* (6221), 519-22.

19. Seth, S.; Samanta, A., A Facile Methodology for Engineering the Morphology of CsPbX3 Perovskite Nanocrystals under Ambient Condition. *Sci Rep* **2016**, *6*, 37693.

20. Jung, M.; Ji, S. G.; Kim, G.; Seok, S. I., Perovskite precursor solution chemistry: from fundamentals to photovoltaic applications. *Chem Soc Rev* **2019**, *48* (7), 2011-2038.

21. Sakai, N.; Pathak, S.; Chen, H.-W.; Haghighirad, A. A.; Stranks, S. D.; Miyasaka, T.; Snaith, H. J., The mechanism of toluene-assisted crystallization of organic–inorganic perovskites for highly efficient solar cells. *Journal of Materials Chemistry A* **2016**, *4* (12), 4464-4471.

22. Wang, Y.; Wu, J.; Zhang, P.; Liu, D.; Zhang, T.; Ji, L.; Gu, X.; David Chen, Z.; Li, S., Stitching triple cation perovskite by a mixed anti-solvent process for high performance perovskite solar cells. *Nano Energy* **2017**, *39*, 616-625.

23. Epps, R. W.; Bowen, M. S.; Volk, A. A.; Abdel-Latif, K.; Han, S.; Reyes, K. G.; Amassian, A.; Abolhasani, M., Artificial Chemist: An Autonomous Quantum Dot Synthesis Bot. *Adv Mater* **2020**, *32* (30), e2001626.

24. Gu, E.; Tang, X.; Langner, S.; Duchstein, P.; Zhao, Y.; Levchuk, I.; Kalancha, V.; Stubhan, T.; Hauch, J.; Egelhaaf, H. J.; Zahn, D.; Osvet, A.; Brabec, C. J., Robot-Based High-Throughput Screening of Antisolvents for Lead Halide Perovskites. *Joule* **2020**, *4* (8), 1806-1822.

25. Choubisa, H.; Askerka, M.; Ryczko, K.; Voznyy, O.; Mills, K.; Tamblyn, I.; Sargent, E. H., Crystal Site Feature Embedding Enables Exploration of Large Chemical Spaces. *Matter* **2020**, *3* (2), 433-448.

26. B. P. MacLeod, F. G. L. P., T. D. Morrissey, F. Häse, L. M. Roch, K. E. Dettelbach, R. Moreira, L. P. E. Yunker, M. B. Rooney, J. R. Deeth, V. Lai, G. J. Ng, H. Situ, R. H. Zhang, M. S. Elliott, T. H. Haley, D. J. Dvorak, A. Aspuru-Guzik, J. E. Hein, C. P. Berlinguette, Self-driving laboratory for accelerated discovery

ofthin-film materials. Sci Adv 2020, 6 (eaaz8867).

27. Higgins, K.; Valleti, S. M.; Ziatdinov, M.; Kalinin, S. V.; Ahmadi, M., Chemical Robotics Enabled Exploration of Stability in Multicomponent Lead Halide Perovskites via Machine Learning. *ACS Energy Letters* **2020**, *5* (11), 3426-3436.

28. Manion, J. G.; Proppe, A. H.; Hicks, G. E. J.; Sargent, E. H.; Seferos, D. S., High-Throughput Screening of Antisolvents for the Deposition of High-Quality Perovskite Thin Films. *ACS Appl Mater Interfaces* **2020**, *12* (23), 26026-26032.

29. Chen, S.; Hou, Y.; Chen, H.; Tang, X.; Langner, S.; Li, N.; Stubhan, T.; Levchuk, I.; Gu, E.; Osvet, A.; Brabec, C. J., Exploring the Stability of Novel Wide Bandgap Perovskites by a Robot Based High Throughput Approach. *Advanced Energy Materials* **2018**, *8* (6).

30. Yi Hou, X. D., Simon Scheiner, David P. McMeekin, Zhiping Wang,; Ning Li, M. S. K., Haiwei Chen, Moses Richter, Ievgen Levchuk,; Nadine Schrenker, E. S., Tobias Stubhan, Norman A. Luechinger,; Andreas Hirsch, P. S., Hans-Peter Steinrück, Rainer H. Fink, Marcus Halik, Henry J. Snaith, Christoph J. Brabec, A generatic interface to reduce the efficiency-stability-cost gap of perovskite cells. *Science* **2017**, *358* (6367), 1192-97.

31. Yavari, M.; Mazloum-Ardakani, M.; Gholipour, S.; Tavakoli, M. M.; Turren-Cruz, S.-H.; Taghavinia, N.; Grätzel, M.; Hagfeldt, A.; Saliba, M., Greener, Nonhalogenated Solvent Systems for Highly Efficient Perovskite Solar Cells. *Advanced Energy Materials* **2018**, *8* (21).

32. Ahn, N.; Son, D. Y.; Jang, I. H.; Kang, S. M.; Choi, M.; Park, N. G., Highly Reproducible Perovskite Solar Cells with Average Efficiency of 18.3% and Best Efficiency of 19.7% Fabricated via Lewis Base Adduct of Lead(II) Iodide. *J Am Chem Soc* **2015**, *137* (27), 8696-9.

33. Yin, M.; Xie, F.; Chen, H.; Yang, X.; Ye, F.; Bi, E.; Wu, Y.; Cai, M.; Han, L., Annealing-free perovskite films by instant crystallization for efficient solar cells. *Journal of Materials Chemistry A* **2016**, *4* (22), 8548-8553.

34. Babbe, F.; Sutter-Fella, C. M., Optical Absorption-Based In Situ Characterization of Halide Perovskites. *Advanced Energy Materials* **2020**, *10* (26).

35. Knight, A. J.; Wright, A. D.; Patel, J. B.; McMeekin, D. P.; Snaith, H. J.; Johnston, M. B.; Herz, L. M., Electronic Traps and Phase Segregation in Lead Mixed-Halide Perovskite. *ACS Energy Letters* **2018**, *4* (1), 75-84.

36. Ruan, S.; Surmiak, M.-A.; Ruan, Y.; McMeekin, D. P.; Ebendorff-Heidepriem, H.; Cheng, Y.-B.; Lu, J.; McNeill, C. R., Light induced degradation in mixed-halide perovskites. *Journal of Materials Chemistry C* **2019**, *7* (30), 9326-9334.

37. Schelhas, L. T.; Li, Z.; Christians, J. A.; Goyal, A.; Kairys, P.; Harvey, S. P.; Kim, D. H.; Stone, K. H.; Luther, J. M.; Zhu, K.; Stevanovic, V.; Berry, J. J., Insights into operational stability and processing of halide perovskite active layers. *Energy & Environmental Science* **2019**, *12* (4), 1341-1348.

38. Pellet, N.; Teuscher, J.; Maier, J.; Grätzel, M., Transforming Hybrid Organic Inorganic Perovskites by Rapid Halide Exchange. *Chemistry of Materials* **2015**, *27* (6), 2181-2188.

39. Bush, K. A.; Frohna, K.; Prasanna, R.; Beal, R. E.; Leijtens, T.; Swifter, S. A.; McGehee, M. D., Compositional Engineering for Efficient Wide Band Gap Perovskites with Improved Stability to Photoinduced Phase Segregation. *ACS Energy Letters* **2018**, *3* (2), 428-435.

40. Binek, A.; Hanusch, F. C.; Docampo, P.; Bein, T., Stabilization of the Trigonal High-Temperature Phase of Formamidinium Lead Iodide. *J Phys Chem Lett* **2015**, *6* (7), 1249-53.

41. Christians, J. A.; Miranda Herrera, P. A.; Kamat, P. V., Transformation of the excited state and photovoltaic efficiency of CH3NH3PbI3 perovskite upon controlled exposure to humidified air. *J Am Chem Soc* **2015**, *137* (4), 1530-8.

42. Stranks, S. D.; Burlakov, V. M.; Leijtens, T.; Ball, J. M.; Goriely, A.; Snaith, H. J., Recombination Kinetics in Organic-Inorganic Perovskites: Excitons, Free Charge, and Subgap States. *Physical Review Applied* **2014**, *2* (3).

43. Kerner, R. A.; Zhao, L.; Xiao, Z.; Rand, B. P., Ultrasmooth metal halide perovskite thin films via sol–gel processing. *Journal of Materials Chemistry A* **2016**, *4* (21), 8308-8315.

44. Wang, B.; Novendra, N.; Navrotsky, A., Energetics, Structures, and Phase Transitions of Cubic and Orthorhombic Cesium Lead Iodide (CsPbI3) Polymorphs. *J Am Chem Soc* **2019**, *141* (37), 14501-14504.

Supporting Information

High-Throughput Study of Antisolvents on the Stability of Multicomponent Lead Halide Perovskites through Robotics-Based Synthesis and Machine Learning Approaches

Kate Higgins¹, Maxim. Ziatdinov^{2,3}, Sergei V. Kalinin² and Mahshid Ahmadi¹

¹ Joint Institute for Advanced Materials, Department of Materials Science and Engineering, The University of Tennessee Knoxville, Knoxville, TN 37996

² The Center for Nanophase Materials Sciences, Oak Ridge National Laboratory, Oak Ridge, TN 37831

³ Computational Sciences and Engineering Division, Oak Ridge National Laboratory, Oak Ridge, Tennessee 37831, USA

[¢]Corresponding author email: <u>mahmadi3@utk.edu</u>

Materials

Methylammonium iodide (Sigma-Aldrich, \geq 99%, anhydrous), methylammonium bromide (Sigma-Aldrich, \geq 99%, anhydrous), formamidinium iodide (Sigma Aldrich, \geq 99%, anhydrous), formamidinium bromide (Sigma-Aldrich, \geq 99%, anhydrous), cesium iodide (Sigma-Aldrich, anhydrous, beads, -10 mesh, 99.999% trace metals basis), cesium bromide (Sigma-Aldrich, 99.999% trace metals basis), lead iodide (Sigma-Aldrich, 99.999% trace metals basis) and lead bromide (Sigma-Aldrich, 99.999% trace metals basis) were used without further purification.

Methods

Precursor Solution Synthesis

We made 0.3 M solutions by dissolving the precursor materials into the solvent shown in **Table S1**. The precursor solutions were left to stir for approximately one hour before they were removed and immediately used for the robotic synthesis.

Material	Solvent				
MAPbI ₃	γ-butyrolactone (GBL)				
MAPbBr ₃	<i>n'n</i> -dimethylformamide (DMF)				
FAPbI ₃	γ-butyrolactone (GBL)				
FAPbBr3	<i>n'n</i> -dimethylformamide (DMF)				
CsPbI ₃	<i>n'n</i> -dimethylformamide (DMF)				
CsPbBr ₃	Dimethyl sulfoxide (DMSO)				

 Table S1. Chosen solvent for each material synthesized.

Robotic Synthesis

Automated synthesis of microcrystals was performed using Opentrons OT-2 pipetting robot. The protocol was written using their python API.

Synthesis for Time-dependent Photoluminescence Measurements

To study the time-dependent changes in photoluminescence as the microcrystals are exposed to ambient conditions, we synthesized 15 different binary systems. For each system, the exact volumes shown in **Table S2** were deposited into each well. Once each of the precursors was deposited in their respective wells, $250 \ \mu$ L of the chosen antisolvent (chloroform or toluene) was added. We observed an immediate change in color, indicating the formation of microcrystals. As shown in **Figure S1**, there is an apparent difference in the formation, based on the color, of the microcrystals depending on the selection of antisolvent.

	1	2	3	4	5	6	7	8	9	10	11	12
A	50	49	48	47.5	47	46.5	46	45.5	45	44.5	44	43.5
	0	1	2	2.5	3	3.5	4	4.5	5	5.5	6	6.5
В	43	42.5	42	41.5	41	40.5	40	39.5	39	38.5	38	37.5
	7	7.5	8	8.5	9	9.5	10	10.5	11	11.5	12	12.5
С	37	36.5	36	35.5	35	34.5	34	33.5	33	32.5	32	31.5
	13	13.5	14	14.5	15	15.5	16	16.5	17	17.5	18	18.5
D	31	30.5	30	29.5	29	28.5	28	27.5	27	26.5	26	25.5
	19	19.5	20	20.5	21	21.5	22	22.5	23	23.5	24	24.5
E	25	24.5	24	23.5	23	22.5	22	21.5	21	20.5	20	19.5
	25	25.5	26	26.5	27	27.5	28	28.5	29	29.5	30	30.5
F	19	18.5	18	17.5	17	16.5	16	15.5	15	14.5	14	13.5
	31	31.5	32	32.5	33	33.5	34	34.5	35	35.5	36	36.5
G	13	12.5	12	11.5	11	10.5	10	9.5	9	8.5	8	7.5
	37	37.5	38	38.5	39	39.5	40	40.5	41	41.5	42	42.5
Η	7	6.5	6	5.5	5	4.5	4	3.5	3	2	1	0
	43	43.5	44	44.5	45	45.5	46	46.5	47	48	49	50

Table S2. Exact volume of each precursor deposited into each well. Precursor 1 is shown in black

 and precursor 2 is shown in red.

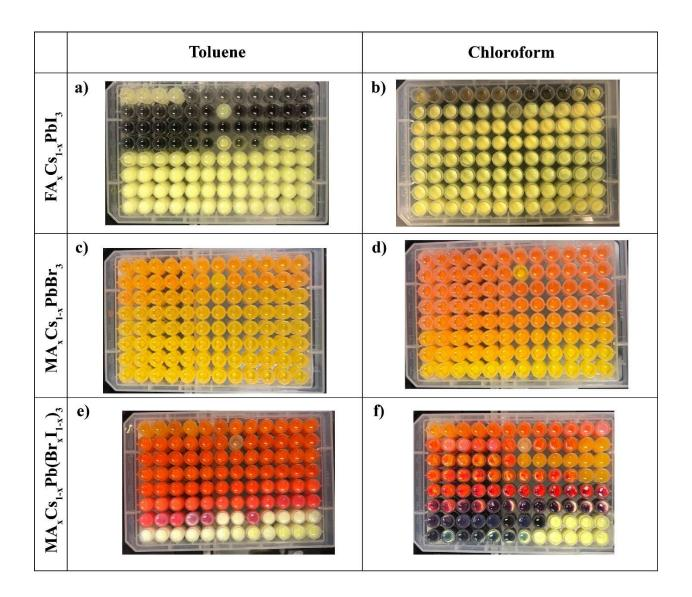


Figure S1. Photographs of the microplates when **a**), **c**), and **e**) toluene and **b**), **d**), and **f**) chloroform is used as the antisolvent for $FA_xCs_{1-x}PbI_3$, $MA_xCs_{1-x}PbBr_3$, and $MA_xCs_{1-x}Pb(Br_xI_{1-x})_3$ systems, respectively.

Photoluminescence Measurements

BioTek Cytation Hybrid Multi-Mode Reader is used for photoluminescence spectroscopy. The data collection is designed through Gen 5TM software with capability of data processing for most complex arrays. Photoluminescence measurements were performed with an excitation wavelength of 450 nm and measured over the range of 500 to 850 nm with steps of 5 nm. It was measured from the bottom, approximately 7 mm below the well plate. All measurements were performed in

a sweep mode. Photoluminescence measurements were performed every 5 minutes for approximately 6 hours.

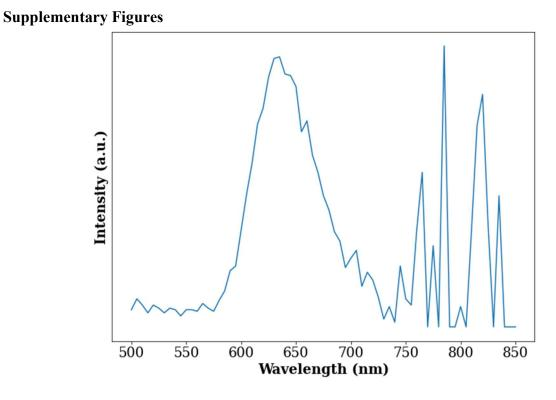


Figure S2: PL spectrum of FAPbI3. Observed a broad peak around 650 nm, indicating the formation of the photoinactive, yellow phase (δ-FAPbI3).

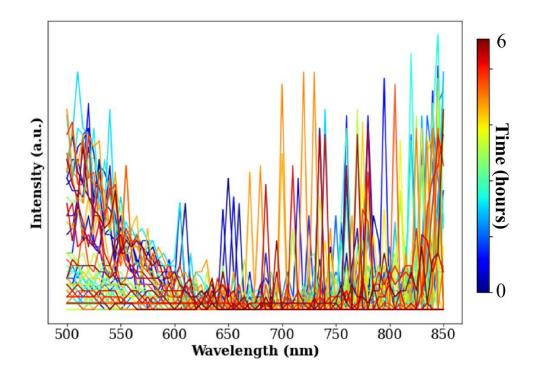


Figure S3: PL spectrum of $MA_{0.20}Cs_{0.80}Pb(I_{0.20}Br_{0.80})_3$. Absence of a defined peak, indicating the rapid degradation of CsPbBr₃-rich compositions when toluene is used as the antisolvent.

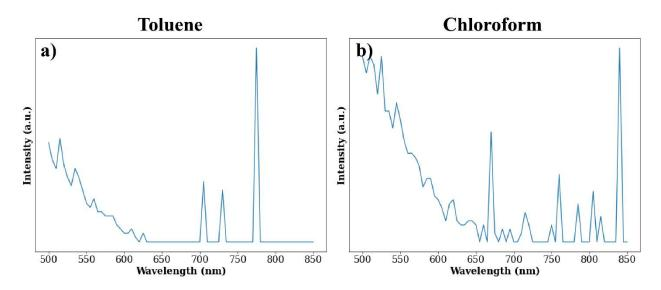


Figure S4: PL spectra of CsPbI₃ when a) toluene and b) chloroform is used as the antisolvent. Notably, we observe a broad peak at lower wavelengths, indicating the formation of the wide-band gap, polymorph δ -CsPbI₃.

Individual Binary Systems

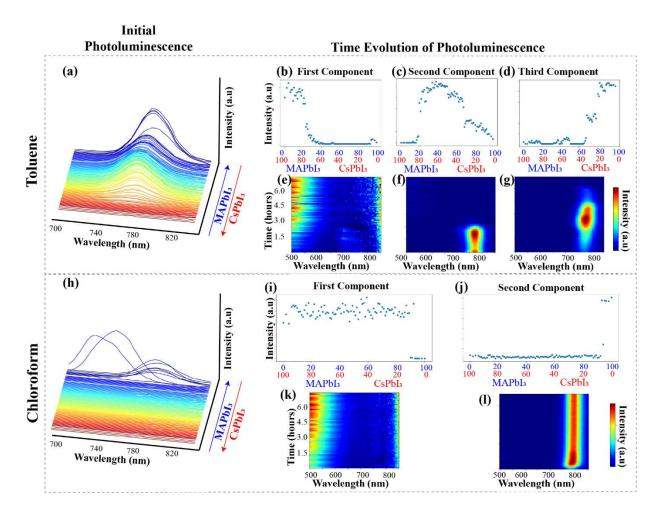


Figure S5: Double cation lead iodide system, MA_x**Cs**_{1-x}**PbI**₃. Initial PL behavior when a) toluene and h) chloroform is used as the antisolvent. When toluene is used as the antisolvent, b), c), and d) are the loading maps for CsPbI₃-rich compositions, solid solutions of CsPbI₃ and MAPbI₃, and MAPbI₃-rich compositions, respectively. e), f), and g) Characteristic PL behavior for CsPbI₃-rich compositions, solid solutions of CsPbI₃ and MAPbI₃, and MAPbI₃-rich compositions, respectively. When chloroform is used as the antisolvent, i) and j) and k) and l) are the loading maps and characteristic PL behavior for CsPbI₃-rich compositions, solid solutions of CsPbI₃ and MAPbI₃, and MAPbI₃-rich compositions, respectively.

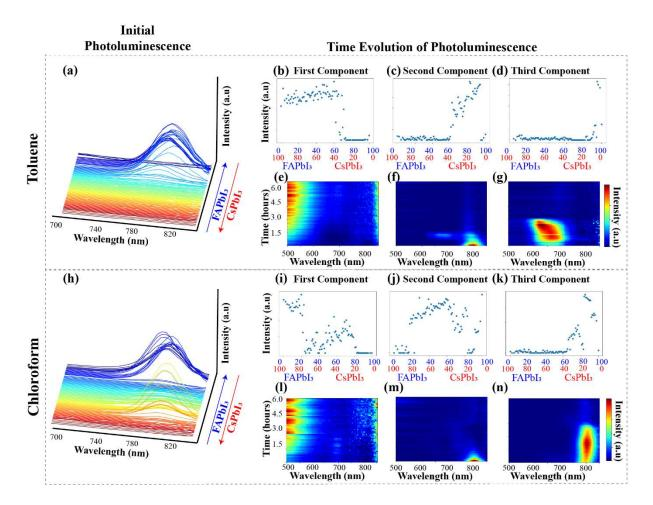


Figure S6: Double cation lead iodide system, FA_x**Cs**_{1-x}**PbI**₃. Initial PL behavior when a) toluene and **h)** chloroform is used as the antisolvent. When toluene is used as the antisolvent, **b**), **c**), and **d)** are the loading maps for CsPbI₃-rich compositions, solid solutions of CsPbI₃ and FAPbI₃, and FAPbI₃-rich compositions, respectively. **e**), **f**), and **g**) Characteristic PL behavior for CsPbI₃-rich compositions, solid solutions of CsPbI₃ and FAPbI₃, and FAPbI₃-rich compositions, respectively. When chloroform is used as the antisolvent, **i**), **j**) and **k**) and **l**), **m**), and **n**) are the loading maps and characteristic PL behavior for CsPbI₃-rich compositions, solid solutions of CsPbI₃ and FAPbI₃, and FAPbI₃-rich compositions, respectively.

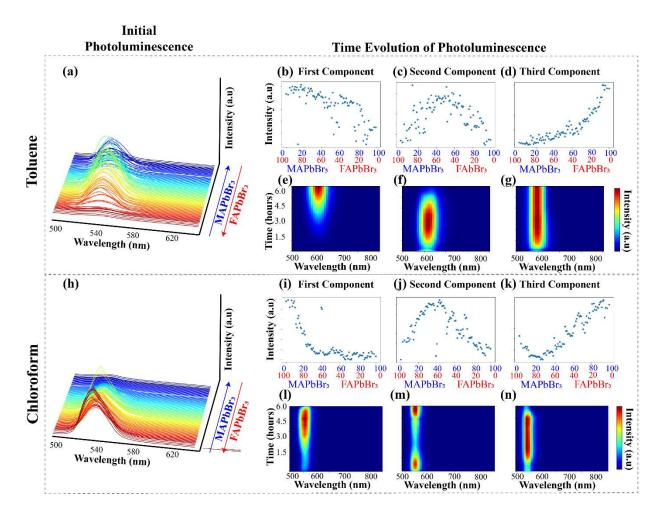


Figure S7: Double cation lead bromide system, MA_x**FA**_{1-x}**PbBr**₃. Initial PL behavior when a) toluene and **h**) chloroform is used as the antisolvent. When toluene is used as the antisolvent, **b**), **c**), and **d**) are the loading maps for FAPbBr₃-rich compositions, solid solutions of FAPbBr₃ and MAPbBr₃, and MAPbBr₃-rich compositions, respectively. **e**), **f**), and **g**) Characteristic PL behavior for FAPbBr₃-rich compositions, solid solutions of FAPbBr₃, and MAPbBr₃-rich compositions, respectively. **i**), **j**) and **k**) and **l**), **m**), and **n**) are the loading maps and characteristic PL behavior for FAPbBr₃-rich compositions, solid solutions of FAPbBr₃-rich compositions, solid solutions of solutions, **i**), **j**) and **k**) and **l**), **m**), and **n**) are the loading maps and characteristic PL behavior for FAPbBr₃-rich compositions, solid solutions of FAPbBr₃-rich compositions, solid solutions of FAPbBr₃-rich compositions, solid solutions for FAPbBr₃-rich compositions, solid solutions of FAPbBr₃ and MAPbBr₃-rich compositions, respectively.

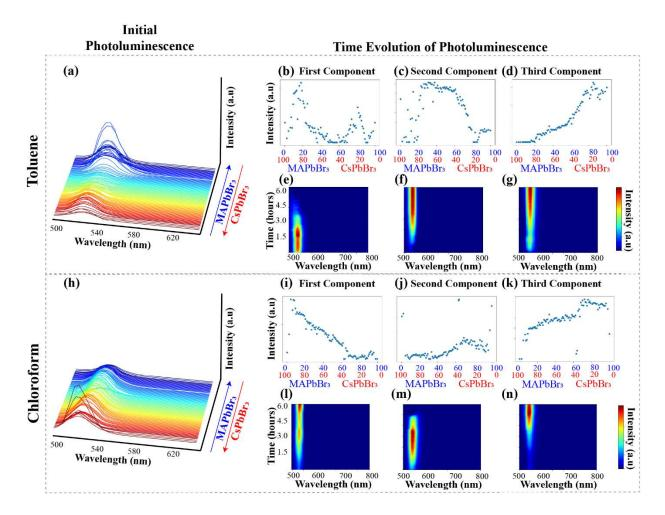


Figure S8: Double cation lead bromide system, MA_x**Cs**_{1-x}**PbBr**₃. Initial PL behavior when a) toluene and **h**) chloroform is used as the antisolvent. When toluene is used as the antisolvent, **b**), **c**), and **d**) are the loading maps for CsPbBr₃-rich compositions, solid solutions of CsPbBr₃ and MAPbBr₃, and MAPbBr₃-rich compositions, respectively. **e**), **f**), and **g**) Characteristic PL behavior for CsPbBr₃-rich compositions, solid solutions of CsPbBr₃, and MAPbBr₃-rich compositions, respectively. **e**), **f**), and **g**) Characteristic PL behavior for CsPbBr₃-rich compositions, solid solutions of CsPbBr₃ and MAPbBr₃, and MAPbBr₃-rich compositions, respectively. When chloroform is used as the antisolvent, **i**), **j**) and **k**) and **l**), **m**), and **n**) are the loading maps and characteristic PL behavior for CsPbBr₃-rich compositions, solid solutions of CsPbBr₃-rich compositions, solid solutions of CsPbBr₃-rich compositions, solid solutions for CsPbBr₃-rich compositions, respectively. When chloroform is used as the antisolvent, **i**), **j**) and **k**) and **l**), **m**), and **n**) are the loading maps and characteristic PL behavior for CsPbBr₃-rich compositions, solid solutions of CsPbBr₃ and MAPbBr₃, and MAPbBr₃-rich compositions, respectively.

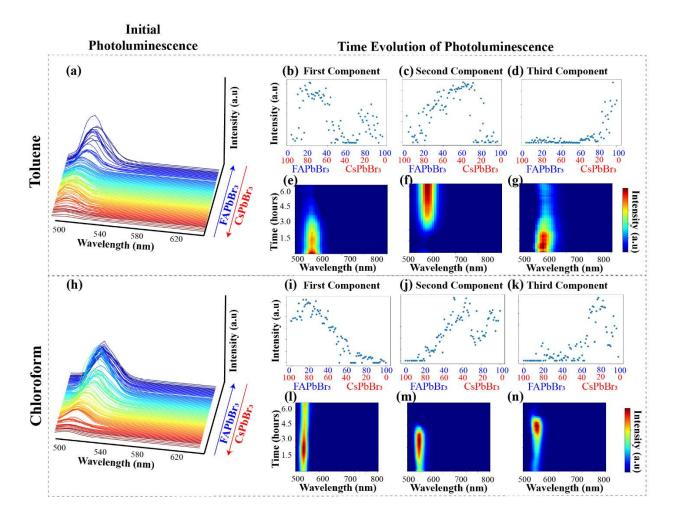


Figure S9: Double cation lead bromide system, FA_xCs_{1-x}PbBr₃. Initial PL behavior when **a**) toluene and **h**) chloroform is used as the antisolvent. When toluene is used as the antisolvent, **b**), **c**), and **d**) are the loading maps for CsPbBr₃-rich compositions, solid solutions of CsPbBr₃ and FAPbBr₃, and FAPbBr₃-rich compositions, respectively. **e**), **f**), and **g**) Characteristic PL behavior for CsPbBr₃-rich compositions, solid solutions of CsPbBr₃, and FAPbBr₃-rich compositions, respectively. **e**), **f**), and **g**) Characteristic PL behavior for CsPbBr₃-rich compositions, solid solutions of CsPbBr₃ and FAPbBr₃, and FAPbBr₃-rich compositions, respectively. When chloroform is used as the antisolvent, **i**), **j**) and **k**) and **l**), **m**), and **n**) are the loading maps and characteristic PL behavior for CsPbBr₃-rich compositions, solid solutions of CsPbBr₃-rich compositions, solid solutions of CsPbBr₃-rich compositions, solid solutions for CsPbBr₃-rich compositions, respectively. When chloroform is used as the antisolvent, **i**), **j**) and **k**) and **l**), **m**), and **n**) are the loading maps and characteristic PL behavior for CsPbBr₃-rich compositions, solid solutions of CsPbBr₃-rich compositions, solid solutions of CsPbBr₃ and FAPbBr₃, and FAPbBr₃-rich compositions, respectively.

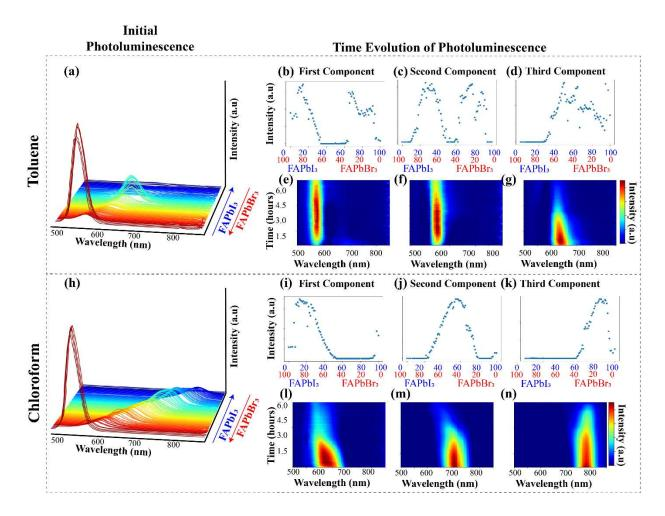


Figure S10: Formamidinium lead double halide system, FAPb(IxBr1-x)3. Initial PL behavior when **a**) toluene and **h**) chloroform is used as the antisolvent. When toluene is used as the antisolvent, **b**), **c**), and **d**) are the loading maps for FAPbBr3-rich compositions, solid solutions of FAPbBr3 and FAPbI3, and FAPbI3-rich compositions, respectively. **e**), **f**), and **g**) Characteristic PL behavior for FAPbBr3-rich compositions, solid solutions of FAPbBr3 and FAPbI3, and FAPbI3-rich compositions of FAPbBr3 and FAPbI3, and FAPbI3-rich compositions of FAPbBr3 and FAPbI3, and FAPbI3-rich compositions, solid solutions of FAPbBr3 and FAPbI3, and FAPbI3-rich compositions, respectively. **w**, **i**), **j**) and **k**) and **l**), **m**), and **n**) are the loading maps and characteristic PL behavior for FAPbBr3-rich compositions, solid solutions, respectively.

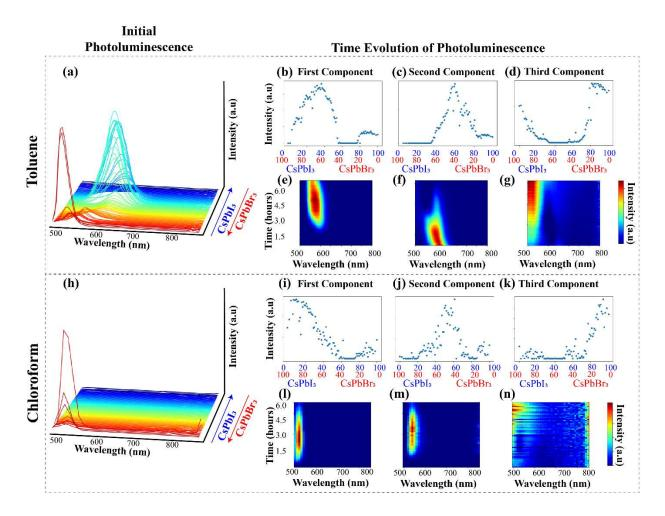


Figure S11: Cesium lead double halide system, CsPb(I_xBr_{1-x})3. Initial PL behavior when **a**) toluene and **h**) chloroform is used as the antisolvent. When toluene is used as the antisolvent, **b**), **c**), and **d**) are the loading maps for CsPbBr₃-rich compositions, solid solutions of CsPbBr₃ and CsPbI₃, and CsPbI₃-rich compositions, respectively. **e**), **f**), and **g**) Characteristic PL behavior for CsPbBr₃-rich compositions, solid solutions of CsPbBr₃ and CsPbI₃, and CsPbI₃-rich compositions of CsPbBr₃ and CsPbI₃, and CsPbI₃-rich compositions, solid solutions of CsPbBr₃ and CsPbI₃, and CsPbI₃-rich compositions, respectively. **i**), **j**) and **k**) and **l**), **m**), and **n**) are the loading maps and characteristic PL behavior for CsPbBr₃-rich compositions, solid solutions of CsPbBr₃ and CsPbI₃, and CsPbI₃-rich compositions, respectively.

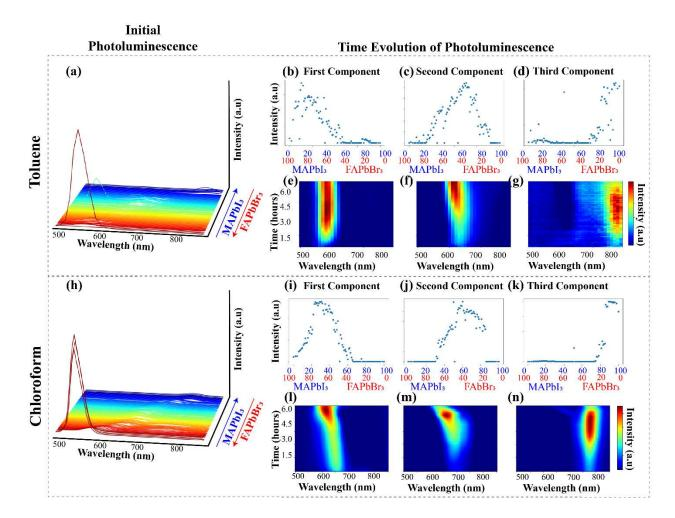


Figure S12: Double cation lead double halide system, MA_x**FA**_{1-x}**Pb**(**I**_x**Br**_{1-x})₃. Initial PL behavior when **a**) toluene and **h**) chloroform is used as the antisolvent. When toluene is used as the antisolvent, **b**), **c**), and **d**) are the loading maps for FAPbBr₃-rich compositions, solid solutions of FAPbBr₃ and MAPbI₃, and MAPbI₃-rich compositions, respectively. **e**), **f**), and **g**) Characteristic PL behavior for FAPbBr₃-rich compositions, solid solutions of FAPbBr₃ and MAPbI₃, and MAPbI₃-rich compositions of FAPbBr₃ and MAPbI₃, and MAPbI₃-rich compositions, solid solutions of FAPbBr₃ and MAPbI₃, and MAPbI₃-rich compositions, solid solutions of FAPbBr₃ and MAPbI₃, and MAPbI₃-rich compositions, respectively. When chloroform is used as the antisolvent, **i**), **j**) and **k**) and **l**), **m**), and **n**) are the loading maps and characteristic PL behavior for FAPbBr₃-rich compositions, solid solutions of FAPbBr₃-rich compositions, solid solutions for FAPbBr₃-rich compositions, respectively. When chloroform is used as the antisolvent, **i**), **j**) and **k**) and **l**), **m**), and **n**) are the loading maps and characteristic PL behavior for FAPbBr₃-rich compositions, respectively. When chloroform is used as the antisolvent, **i**), **j**) and **k**) and **l**), **m**), and **n**) are the loading maps and characteristic PL behavior for FAPbBr₃-rich compositions, solid solutions of FAPbBr₃ and MAPbI₃-rich compositions, respectively.

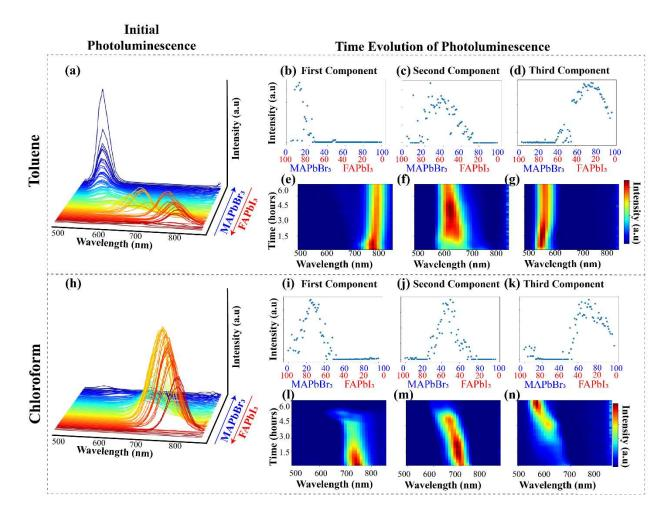


Figure S13: Double cation lead double halide system, $MA_xFA_{1-x}Pb(Br_xI_{1-x})_3$. Initial PL behavior when a) toluene and h) chloroform is used as the antisolvent. When toluene is used as the antisolvent, b), c), and d) are the loading maps for FAPbI₃-rich compositions, solid solutions of FAPbI₃ and MAPbBr₃, and MAPbBr₃-rich compositions, respectively. e), f), and g) Characteristic PL behavior for FAPbI₃-rich compositions, solid solutions of FAPbI₃ and MAPbBr₃-rich compositions, respectively. When chloroform is used as the antisolvent, i), j) and k) and l), m), and n) are the loading maps and characteristic PL behavior for FAPbI₃-rich compositions and characteristic PL behavior for FAPbI₃-rich compositions, respectively. When chloroform is used as the antisolvent, i), j) and k) and l), m), and n) are the loading maps and characteristic PL behavior for FAPbI₃-rich compositions, respectively. and MAPbBr₃-rich compositions, solid solutions of FAPbI₃-rich compositions, respectively. The probability of the probability

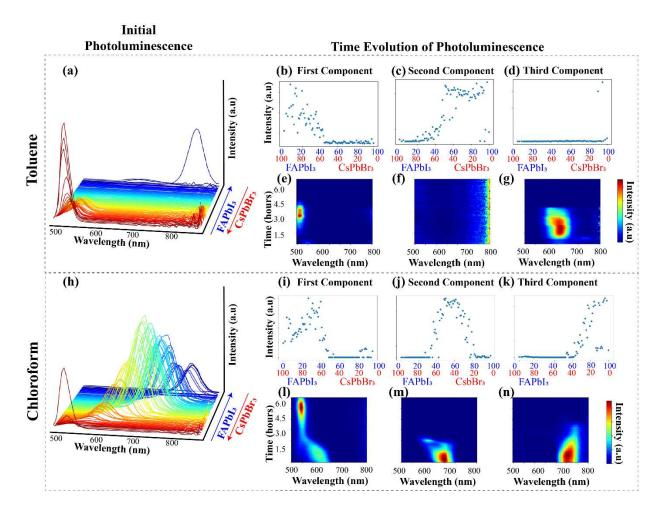


Figure S14: Double cation lead double halide system, FA_x**Cs**_{1-x}**Pb**(**I**_x**Br**_{1-x})₃. Initial PL behavior when **a**) toluene and **h**) chloroform is used as the antisolvent. When toluene is used as the antisolvent, **b**), **c**), and **d**) are the loading maps for CsPbBr₃-rich compositions, solid solutions of CsPbBr₃ and FAPbI₃, and FAPbI₃-rich compositions, respectively. **e**), **f**), and **g**) Characteristic PL behavior for CsPbBr₃-rich compositions, solid solutions of CsPbBr₃ and FAPbI₃, and FAPbI₃-rich compositions of CsPbBr₃ and FAPbI₃, and FAPbI₃-rich compositions, solid solutions of CsPbBr₃ and FAPbI₃, and FAPbI₃-rich compositions, respectively. **i**), **j**) and **k**) and **l**), **m**), and **n**) are the loading maps and characteristic PL behavior for CsPbBr₃-rich compositions, solid solutions of CsPbBr₃-rich compositions, solid solutions of CsPbBr₃-rich compositions, solid solutions of CsPbBr₃-rich compositions, respectively. **W** and **l**), **m**), and **n**) are the loading maps and characteristic PL behavior for CsPbBr₃-rich compositions, solid solutions of CsPbBr₃-rich compositions, solid solutions of CsPbBr₃-rich compositions, solid solutions for CsPbBr₃-rich compositions, solid solutions for CsPbBr₃-rich compositions, solid solutions of CsPbBr₃-rich compositions, solid solutions for CsPbBr₃-rich compositions, solid solutions of CsPbBr₃-rich compositions, solid solutions of CsPbBr₃ and FAPbI₃, and FAPbI₃-rich compositions, respectively.

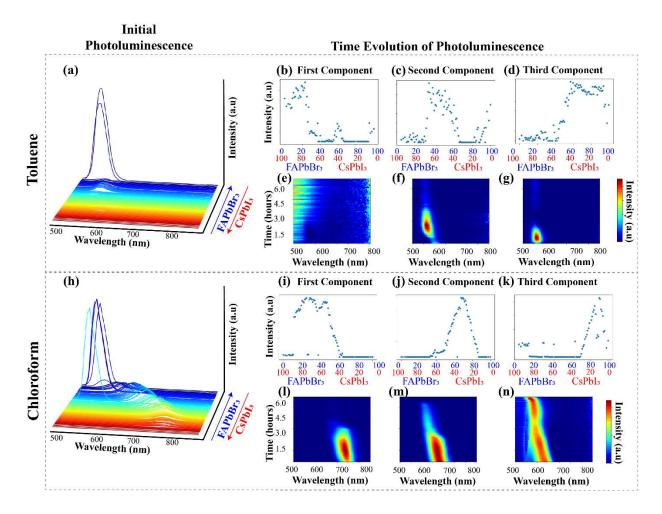


Figure S15: Double cation lead double halide system, FA_x**Cs**_{1-x}**Pb**(**Br**_x**I**_{1-x})₃. Initial PL behavior when **a**) toluene and **h**) chloroform is used as the antisolvent. When toluene is used as the antisolvent, **b**), **c**), and **d**) are the loading maps for CsPbI₃-rich compositions, solid solutions of CsPbI₃ and FAPbBr₃, and FAPbBr₃-rich compositions, respectively. **e**), **f**), and **g**) Characteristic PL behavior for CsPbI₃-rich compositions, solid solutions of CsPbI₃ and FAPbBr₃, and FAPbBr₃-rich compositions of CsPbI₃ and FAPbBr₃, and FAPbBr₃-rich compositions, solid solutions of CsPbI₃ and FAPbBr₃, and FAPbBr₃-rich compositions, respectively. **i**), **j**) and **k**) and **l**), **m**), and **n**) are the loading maps and characteristic PL behavior for CsPbI₃-rich compositions, solid solutions, solid solutions of CsPbI₃-rich compositions, solid solutions of CsPbI₃-rich compositions, solid solutions, **i**), **j**) and **k**) and **l**), **m**), and **n**) are the loading maps and characteristic PL behavior for CsPbI₃-rich compositions, solid solutions, solutions, solid solutions, solid solutions, solid