How frustrated magnets hide a phase transition and challenge quantum spin liquids

S. V. Syzranov and A. P. Ramirez

Physics Department, University of California Santa Cruz, Santa Cruz, CA 95064

A geometrically frustrated (GF) magnet consists of localised magnetic moments, spins, whose orientation cannot be arranged to minimise simultaneously the interaction energies between all nearby spins. Such materials may host novel fascinating phases of matter, such as a fluidlike state called a quantum spin-liquid. At sufficiently low temperatures and in the presence of randomly located defects or impurities, GF systems, like many other magnets, enter a spin glass state, where the magnetic moments of the impurities are "frozen" in a random orientation. Here, we analyse the available data for the spin-glass freezing transition in GF materials and show that they exhibit a surprising trend: the glass-transition temperature grows with decreasing the concentration of impurities and reaches a finite value in the impurity-free (clean) limit. Thus, the cleaner the GF material is, the easier it is for spins to freeze into a random configuration. Furthermore, this trend implies that pure GF systems possess a previously unidentified, "hidden", energy scale that determines the temperature of the glass transition in the impurity-free limit. Such a glass transition may obscure or even destroy the widely-sought spin-liquid states even in rather clean systems. We propose a scenario in which the interplay of interactions and entropy in the disorder-free system yields a temperature dependent magnetic permeability with a crossover temperature that determines the hidden energy scale. We discuss the implications of the "hidden" phase transition in GF materials for quantum spin liquids and other exotic states of matter.

In magnetic systems, frustration [1, 2] is essential to avoid long-range order and realise theoretically predicted quantum-spin-liquid states, of potential use for quantum computation. Frustration may come from tuned interactions, as in potential Kitaev materials [3], or from the geometry of the lattice, as in a broad class of materials called geometrically frustrated (GF) materials, the focus of this work. As a result, spin liquids are actively sought in materials with antiferromagnetic (AF) interactions on geometrically frustrating lattices [4], exemplified by the pyrochlore, Kagome and triangular structures.

Whereas spin liquid theories assume perfect lattices, real materials possess quenched disorder, such as vacancies or impurities, in varying degrees. Such disorder may fundamentally alter the nature of the ground state in geometrically frustrated systems by inducing a disordered state, possibly precluding the formation of a spin liquid.

Here we first address the disorder-induced spin-glass-freezing in GF materials and compare it with conventional spin-glass (SG) transitions in non-GF materials. The nature of disorder and the medium between impurities or vacancies are quite different in GF and non-GF SGs. The medium between impurities in non-GF systems is non-magnetic, while the medium in GF systems consists

of atomic spins. This usually leads, for example, to a large quadratic in temperature specific heat $\mathcal{C}(T)$ in GF SGs [5-8], in contrast with the impurity-dominated linear-in-temperature $\mathcal{C}(T)$ found in non-GF SGs [9]. Defects in GF systems are normally represented by magnetic atom vacancies, while impurities in non-GF SGs are magnetic atoms.

Despite these differences, spin glasses in GF and non-GF systems share a number of common properties. Both classes of systems are believed to display spin-glass transitions in the same universality class [10] and both: i) display a cusp in magnetic susceptibility $\chi(T)$ at the glass-transition temperature T_g ; ii) display hysteresis in $\chi(T)$ below T_g [11, 12] [5]; iii) show a divergence in the non-linear susceptibility at T_g [5, 13]; iv) show no specific heat anomaly at T_g . Also, increasing the amount of quenched disorder in both GF and non-GF systems is commonly believed, and confirmed by numerous models, to favour spin freezing and increase the glass-transition temperature, regardless of the nature of disorder, (see, for example, Refs. [10, 14-16]).

In this paper, we are questioning conventional understanding of the response of GF systems to disorder. We analyse the available experimental data for $\chi(T)$ and T_g as a function of disorder and demonstrate that the phenomenology of the glass transition in GF and non-GF systems is dramatically different. With increasing disorder, $\chi(T)$ increases in both classes of materials. In GF systems, however, this trend is accompanied by a *decrease* of the critical temperature T_g , in contrast with non-GF SGs as well as with common intuition. Furthermore, extrapolating T_g in GF materials to the limit of zero disorder gives a finite value, T^* , far below the Weiss constant θ_W . In this limit, it is reasonable to assert that pure GF systems undergo a transition at T^* that can be detected by introducing defects at a very low density.

This observation calls into question the observability of quantum spin liquids since all solids possess some disorder and an SG state may be anothema to a spin liquid. In this paper, we propose a scenario of the transition, consistent with the available experimental data, in which the interplay of interactions and the entropy of the impurity spins leads to a crossover in the effective magnetic permeability of the medium, which in turn drives the transition.

Summary of observations

We analyse and compare experimental data on the glass transition for GF and non-GF systems with varying degrees of quenched disorder. For the former, we consider only strongly frustrated GF systems, i.e. $f = \theta_W/T_a \gtrsim 10$ [17].

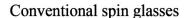
Disorder in GF systems. Unlike in non-GF systems, where disorder scales with atomic spin density, in GF materials disorder can arise from different sources, the most common of which are spin vacancies and structural distortions. For most of the materials considered here, disorder was varied by substituting a non-magnetic atom for a magnetic atom. Such a spin vacancy is generally considered to be the degree of freedom that freezes at T_g – the vacancy induces a shielding effect among its neighbouring spins, thus creating a composite spin-like variable [10, 18]. In a few systems, the structure itself creates disorder, an extreme example of which is $Y_2Mo_2O_7$, where a dynamic Jahn-Teller transition, driven by the Mo^{4+} ion, induces a (disordered) orbital dimer phase at its T_g , thus leading to bond disorder among the spins [19]. When this native disorder is increased by substitution of non-magnetic Ti^{4+} [20], the behaviour, to be discussed below, is similar to spin vacancy introduction in other GF systems. The other systems considered here do not possess Jahn-

Teller active ions but may, in synthesis, acquire disorder that exists below typical X-ray diffraction detection limits.

Dichotomy between GF and non-GF systems. To reveal universal trends in GF and non-GF systems, which are independent of the nature of disorder, we plot in Fig. 1 $\chi(T)$ as a function of T for various amounts of disorder (upper panel) and $\chi(T_g)$ as a function of T_g (lower panels). The upper panels demonstrate a dramatic difference between representative non-GF and GF systems – while $\chi(T_g)$ increases with T_g for the non-GF example, $\chi(T_g)$ decreases with T_g for the GF example. In the lower panels of Fig. 1 we show the dimensionless $\chi(T_g)$ versus T_g , using all available experimental data for families of compounds with variable disorder [5, 11, 20-29]. (Details on methodology are provided in the SI.) Thus, irrespective of the origin of disorder, we find a qualitative difference in the response to disorder between these two classes of SGs.

Hidden energy. The second representation of the data (Fig. 2a) considers, for GF systems, the behaviour of T_g not in relation to $\chi(T_g)$ but as a function of a known amount of disorder, specifically the nominal spin vacancy concentration, x. Although spin vacancies may not be the only source of disorder, as in $Y_2Mo_2O_7$, decreasing x results in decreasing the total disorder strength, at least for sufficiently small x. In this linear x vs. $\log T_g$ plot, we see that the glasstransition temperature increases with decreasing disorder, suggesting that T_g reaches a finite value, T^* , in the pure system. We note that since no other substantial sources of disorder distinct from spin vacancies are known in the reviewed materials, with the exception of $Y_2Mo_2O_7$, the extrapolation to the $x \to 0$ limit gives the perceived transition temperature, T^* , in pure materials. Since T^* is an apparent property of the pure compound, and since it is at least an order of magnitude smaller than θ_W , and has not been described via a microscopic theory, we refer to this as a "hidden" energy scale. Values for T^* , θ_W , and other materials characteristics are compiled in Table 1.

Effective degrees of freedom. In order to fully appreciate the implications of the GF/non-GF dichotomy shown in Fig. 1, one needs to consider the degrees of freedom undergoing freezing in both cases. For the non-GF systems there can be no doubt that the degrees of freedom are atomic spins, e.g. Mn atoms in a Cu host, as alluded to above [10, 14, 15]. For GF systems, however, there are two options for identifying the degrees of freedom. First, if one adopts the spin-vacancy model mentioned above, then the freezing degree of freedom is a "ghost" spin, formed by the effective shielding of the vacancy by neighbouring spins. While this model readily explains the increase of $\chi(T_g)$ with increasing vacancy density, it fails to explain why T_g is finite in the pure limit, i.e. vanishing vacancy density. The second option is to consider that all of the atomic spins in the GF system undergo SG freezing. In this picture, it may be possible to describe a finite T_g in the pure limit, but it will be impossible to explain why the cusp in $\chi(T_q)$ decreases in this limit. Thus, it is clear that neither existing theories of SG freezing nor common intuition can be used to explain the *combined* behaviour of $\chi(T_a)$ and T_a as a function of disorder. This conundrum in the behaviour of GF SGs had been commented on previously for the case of SrCr_{9x}Ga_{12-9x}O₁₉ [5, 22, 30], but here we show that it applies to the entire class of GF systems. Therefore, any explanation, including microscopic theories, of the behaviour of GF SGs must be constrained by the equation $d\chi(T_q)/dT_q < 0.$



Geometrically frustrated spin glasses

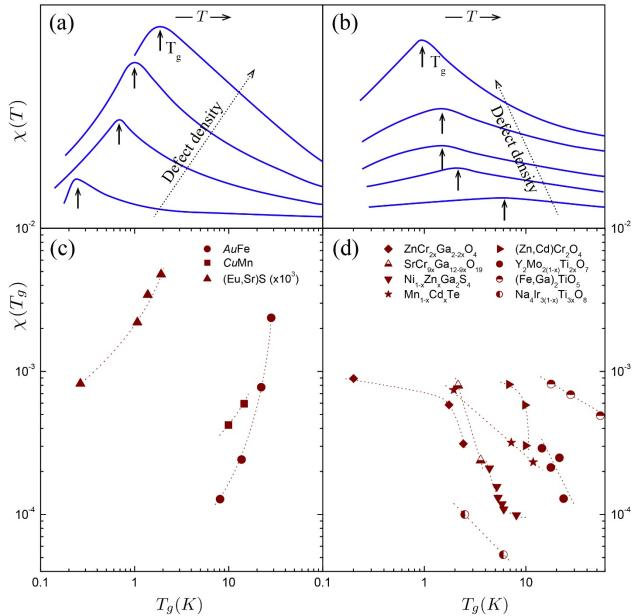


Figure 1 Behaviour of susceptibilities, $\chi(T)$ and $\chi(T_g)$ in conventional [(a) and (c)] and geometrically frustrated [(b) and (d)] systems. (a) and (b): The susceptibilities $\chi(T)$ of (Eu,Sr)S [31] and NiGa₂S₄ [23] as a function of temperature for various defect concentrations. The lines have been rendered from digitized data in the referenced publications and the T_g values are plotted in the lower panels [32, 33]. (c) and (d): The susceptibilities $\chi(T_g)$ at T_g vs. T_g for conventional and frustrated spin glasses. The reference sources for these data are provided in Table 1

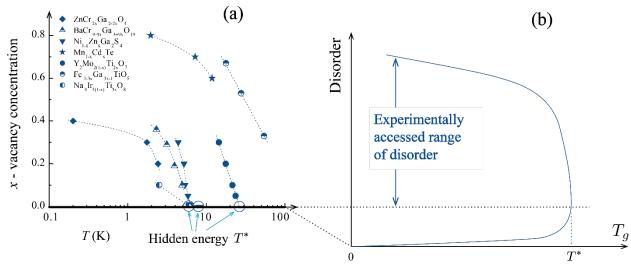


Figure 2. The dependencies of the glass transition temperatures T_g on the amount of disorder in geometrically frustrated systems. (a) The dependencies for real materials following from the available experimental data analysed in this work. The non-vanishing of T_g in the limit of vanishing disorder for NiGa₂S₄, Na₄Ir₃O₈ and Y₂Mo₂O₇ suggests the existence of a hidden energy scale T^* . (b) The dependence proposed here for a broader range of disorder. The upper part of the curve ("experimentally accessed range of disorder") illustrates the experimental data analysed in this work. The lower part, for weaker disorder, is conjectured.

GF compound	lattice	S	$\theta_W(K)$	T_g (K)	f	T *	Ref.
ZnCr _{1.6} Ga _{0.4} O ₄	spinel	3/2	115	2.4	48	n.e.	[21, 34]
$Zn_{0.95}Cd_{0.05}Cr_{2}O_{4}$	spinel	3/2	500 ± 20	10	50	n.e.	[25, 35]
SrCr ₈ Ga ₄ O ₁₉	Kagome (layered)	3/2	515	3.5	147	n.e.	[5, 22]
BaCr _{8.1} Ga _{3.9} O ₁₉	Kagome (layered)	3/2	695	4.9	142	n.e.	[36]
NiGa ₂ S ₄	triangular (layered)	1	80	8.0	10	8 ± 0.2	[6, 23]
Mn _{0.53} Cd _{0.47} Te	fcc	5/2	292	15 ± 3	19	n.e.	[24]
$Na_4Ir_{3(1-x)}Ti_{3x}O_8$	hyperkagome	1/2	570	6.0	100	6.0	[27, 28]
Y ₂ Mo ₂ O ₇	pyrochlore	1	200	23.5	8.5	25 ± 1	[11, 20]
(Fe,Ga) ₂ TiO ₅	pseudobrookite	5/2	900 ± 10	55	16	n.e.	[26]

Table 1. Strongly geometrically frustrated magnets and their magnetic lattice, atomic spin (S), AF Weiss constant θ_W , glass transition temperature T_g , frustration parameter $f = \theta_W/T_g$ and the hidden energy scale T^* , for compounds pure enough to allow an estimate. Compounds for which T^* is not estimated due to insufficient disorder range are indicated by n.e. Entries not having an error estimate can be considered accurate to one digit in the least significant place. The compounds listed are the lowest-disorder members of their respective dilution series, data for which can be found in the references.

Glass transition driven by a crossover in the GF medium

As discussed above, the observed increase of T_g with decreasing disorder is in sharp contrast with numerous models of GF spin glasses [10, 14, 15] (we confirm, by a microscopic calculation, in [16] that T_g vanishes in the limit of vanishing disorder strength for quenched disorder and scales as $T_g \propto n_{imp}^{1/2}$ if determined by sparsely located vacancies with the average density n_{imp}).

We propose that T^* is determined by a crossover in the GF medium. We assume that the transition temperature will eventually vanish in the limit of zero disorder and that GF systems studied to date have residual disorder (in the form of defects or other sources). A sharp crossover in the medium, as a function of temperature, can trigger a transition to the glass state with the temperature T^* determined by the properties of the medium and weakly dependent on the strength of the residual disorder for experimentally available systems.

Crossover in the GF medium. To illustrate a possible microscopic mechanism for a crossover in the properties of the GF medium, which may drive the glass transition, we consider a GF system in the ``Coulomb phase'` [4, 37-39]. In such a description, applicable to a vast variety of GF systems, the spin medium produces a coarse grained classical field $\bf B$ that has zero flux through any closed surface, thus $div \, \bf B = 0$. Topological defects, equivalent to monopole charges for the field $\bf B$, may be activated thermally or created by impurities. The spin medium between the defects

determines the interaction energy $E_{int} = \frac{1}{\mu(T)} \sum_{i,j < i} \frac{Q_i Q_j}{|\mathbf{r}_i - \mathbf{r}_j|}$ between monopole charges Q_i via the effective permeability $\mu(T)$.

By introducing the characteristic energy \tilde{T} of the static field **B** per spin (arising, e.g., from the dipole-dipole interactions or further-neighbour interactions), we arrive at the permeability (see [16] for details)

$$\mu(T) = \frac{\tilde{T}}{\tilde{T} + T} \tag{1}$$

that exhibits a crossover from a constant value $\mu = 1$ at $T \gg \tilde{T}$ to a strongly suppressed value at $T \ll \tilde{T}$. The crossover in the permeability, $\mu(T)$, leads to a crossover in the ratio $\delta E/T \propto [\mu(T)\,T]^{-1} = \frac{T+\tilde{T}}{T\,\tilde{T}}$ of the fluctuation of the interaction energy of impurity spins to the temperature. In weakly disordered samples, this ratio is small at high temperatures $T \gg \tilde{T}$ and grows rapidly for $T \ll \tilde{T}$, thus favouring the glass state. The crossover in the magnetic permeability suggests that the glass transition, for sufficiently strong disorder, occurs at a temperature T^* on the order of \tilde{T} .

We derived the permeability (1) under the assumption of a classical coarse-grained field **B**. In the presence of magnetic dipolar or further-neighbour interactions, the system may have excitations with discrete energies and substantially suppressed concentrations at temperatures smaller than the characteristic value of those interactions. The temperature dependence of the permeability $\mu(T)$ may then deviate from Eq. (1). This dependency, however, will still display a crossover between $\mu = 1$ at high temperatures and strongly suppressed μ at low temperatures and our results will hold qualitatively.

We suggest, therefore, that the SG transitions in GF materials observed to date are driven by the GF medium, with the transition temperature $T^* = \tilde{T}$ weakly dependent on the amount of disorder for the lowest achieved concentrations of impurities. The dependence of the critical temperature on disorder implies a region of higher purity, depicted in Fig. 2b, that has not yet been probed. This is not surprising given that sample quality determination is usually made via X-ray diffraction, which is not sensitive to random impurities in the range of a percent or less. Importantly for future studies, however, knowledge of the existence of T^* may enable a systematic approach to making GF materials purer specifically by pursuing synthetic routes that yield progressively smaller $\chi(T)$ anomalies. Similar to the use of mobility as a proxy for purity in 2DEG systems, the inverse magnitude of $\chi(T_g)$ may be used to measure the approach towards a quantum-spin-liquid-bearing material. A careful verification of the scenario of the glass transition proposed here will require a thorough experimental investigation of the details of the transition and advances in the synthesis of clean GF systems.

Implications for Quantum Spin Liquids

The above discussion provides a framework for a microscopic theory of the low-energy excitations in GF systems that addresses the main experimental finding presented here. This framework suggests that a spin glass phase may be inescapable in real materials, even if they can be made significantly purer, which raises the important question of whether a quantum spin liquid can coexist with a spin glass – a question that is beyond the scope of the present work – and if not, whether spin liquids are achievable in GF systems.

More specifically, the hidden-energy-driven glass scenario seems, at first glance, to be in conflict with existing experiments on some s=½ GF systems [4, 40, 41]. Indeed, while the s = ½ systems Na₄Ir₃O₈ [27, 28] and YbMgGaO₄ [42], exhibit spin glass freezing, others such as such as Herbertsmithite [43], H₃LiIr₂O₆ [44, 45] and Cu₃Zn(OH)₆FBr [46], show no signs of spin freezing at temperatures down to 50 mK, and possess features not inconsistent with a spin liquid interpretation. The lack of observations of the glass phase in those systems, however, may be attributable to their effectively 2D nature and, thus, a different character of excitations. A system may already be in a glass state for the entire range of accessed temperatures or disallow for the glass phase (e.g., 2D Ising models with bond disorder [47]) or enter another phase (e.g, the random singlet phase [45, 48]) before reaching the glass state.

Conclusion

In this paper, we have analysed known SG transitions in GF magnets and show that they differ qualitatively from those in conventional glasses. The freezing temperature of such SG transitions grows with decreasing the amount of quenched disorder in the system and reaches a finite value in the limit of vanishing disorder. This observation calls into question the achievability of quantum spin liquids in GF magnets. Indeed, if a glass transition occurs at a temperature determined by the properties of the medium and not by the amount of disorder, a system may always be entering the spin-glass state instead of becoming a spin liquid. We emphasise that such a possibility would be peculiar to materials with GF lattices and does not concern systems with bipartite lattices, such as the Shastry-Sutherland [49] and Kitaev's honeycomb [3] models, in which frustration is achieved via tuning of the interactions and not via the lattice structure and which suggest an alternative root for achieving quantum spin liquids.

The results in this work call for a thorough theoretical investigation of the role of quenched disorder in GF systems. While weak disorder is perturbatively irrelevant in a GF material [50], non-perturbative fluctuations of the locations of the impurities and inter-spin couplings may still result in a glass state even for very small amounts of disorder, as seems to be the case in many systems.

We have also proposed a phenomenological model for glass transitions in GF systems. In this model, the interactions between impurity spins capable of supporting a Coulomb phase are strong below a characteristic temperature \tilde{T} and suppressed above this temperature. This leads to a crossover in the magnetic permeability of the frustrated medium which drives the glass transition in GF systems for experimentally achievable impurity concentrations.

We conjecture that the SG transition temperature vanishes at strictly zero disorder. However, for available impurity concentrations to date, glass freezing is driven by the crossover in the magnetic permeability rather than by the amount disorder. As a result, an extrapolation of the SG transition temperature in existing materials to the limit of zero disorder leads to a finite value. The phenomenological picture of the SG transition developed here calls for a thorough investigation of the critical features of the transition and for synthesis of cleaner GF materials. Another question which deserves a thorough investigation is the possibility of a spin-freezing transition in a GF material in the absence of quenched disorder. We leave the investigation of such a possibility to future studies.

Acknowledgements. We have benefited from useful discussion with C. Batista, S. Brown, J.T. Chalker, S. Kivelson, S.-H. Lee, R. Moessner, A.W. Sandvik and A.P. Young. APR would like to acknowledge support by the U.S. Department of Energy Office of Basic Energy Science, Division of Condensed Matter Physics grant DE-SC0017862.

Data Availability

The Data used to generate Figure 1, Figure 2 and Table 1 are available from the cited articles published by the Physical Society of Japan, American Physical Society and Institute of Physics. The Data are however available from the authors upon reasonable request and with permission of the Physical Society of Japan, American Physical Society and Institute of Physics.

References

- [1] P. W. Anderson, *Ordering and antiferromagnetism in ferrites*, Physical Review **102**, 1008 (1956).
- [2] A. P. Ramirez, *Thermodynamic Measurements on Geometrically frustrated magnets*, Journal of Applied Physics **70**, 5952 (1991).
- [3] A. Kitaev, Anyons in an exactly solved model and beyond, Annals of Physics **321**, 2 (2006).
- [4] L. Savary, and L. Balents, *Quantum spin liquids: a review*, Reports on Progress in Physics **80**, 016502, (2017).
- [5] A. P. Ramirez, G. P. Espinosa, and A. S. Cooper, *Strong Frustration and Dilution-Enhanced Order in a Quasi-2d Spin-Glass*, Physical Review Letters **64**, 2070 (1990).
- [6] S. Nakatsuji, Y. Nambu, H. Tonomura, O. Sakai, S. Jonas, C. Broholm, H. Tsunetsugu, Y. M. Qiu, and Y. Maeno, *Spin disorder on a triangular lattice*, Science **309**, 1697 (2005).
- [7] D. Podolsky, and Y. B. Kim, *Halperin-Saslow modes as the origin of the low-temperature anomaly in NiGa*₂S₄, Physical Review B **81**, 229903, (2010).
- [8] S. J. Garratt, and J. T. Chalker, *Goldstone modes in the emergent gauge fields of a frustrated magnet*, Physical Review B **101**, 024413, (2020).
- [9] P. W. Anderson, B. I. Halperin, and C. M. Varma, *Anomalous low-temperature thermal properties of glasses and spin glasses*, Philosophical Magazine **25**, 1 (1972).
- [10] A. Andreanov, J. T. Chalker, T. E. Saunders, and D. Sherrington, *Spin-glass transition in geometrically frustrated antiferromagnets with weak disorder*, Physical Review B **81**, 014406, (2010).
- [11] J. E. Greedan, M. Sato, Y. Xu, and F. S. Razavi, *Spin-glass-like behavior in Y₂Mo₂O₇, a concentrated, crystalline system with negligible apparent disorder*, Solid State Communications **59**, 895 (1986).
- [12] P. Schiffer, A. P. Ramirez, D. A. Huse, P. L. Gammel, U. Yaron, D. J. Bishop, and A. J. Valentino, *Frustration Induced Spin Freezing in a Site-Ordered Magnet Gadolinium Gallium Garnet*, Physical Review Letters **74**, 2379 (1995).
- [13] M. J. P. Gingras, C. V. Stager, B. D. Gaulin, N. P. Raju, and J. E. Greedan, *Nonlinear susceptibility measurements at the spin-glass transition of the pyrochlore antiferromagnet* $Y_2Mo_2O_7$, Journal of Applied Physics **79**, 6170 (1996).
- [14] M. Mezard, G. A. Parisi, and M. Virasoro, *Spin Glass Theory and Beyond* (World Scientific, Singapore, 1986), Vol. 9, World Scientific Lecture Notes in Physics.
- [15] V. S. Dotsenko, *Physics of a spin-glass state*, Uspekhi Fizicheskikh Nauk **163**, 1 (1993).
- [16] Supplemental Information.
- [17] A. P. Ramirez, *Strongly Geometrically Frustrated Magnets*, Annual Review of Materials Science **24**, 453 (1994).
- [18] A. Sen, K. Damle, and R. Moessner, *Fractional Spin Textures in the Frustrated Magnet SrCr₉pGa_{12-9p}O₁₉*, Physical Review Letters **106**, 127203, (2011).
- [19] P. M. M. Thygesen, J. A. M. Paddison, R. H. Zhang, K. A. Beyer, K. W. Chapman, H. Y. Playford, M. G. Tucker, D. A. Keen, M. A. Hayward, and A. L. Goodwin, *Orbital Dimer Model for the Spin-Glass State in Y*₂*Mo*₂*O*₇, Physical Review Letters **118**, 067201, (2017).

- [20] Y. Ying, W. Zhang, J. Yu, L. Qiao, J. W. Zheng, W. C. Li, J. Li, W. Cai, and S. L. Che, Structure and Magnetic Properties of the Ti-Doped Pyrochlore Molybdate Y₂Mo_{2(1-x)}Ti_{2x}O₇, Journal of Superconductivity and Novel Magnetism **32**, 3563 (2019).
- [21] D. Fiorani, J. L. Dormann, J. L. Tholence, and J. L. Soubeyroux, From the antiferromagnetic regime to the spin-glass state in the frustrated spinel system $ZnCr_{2x}Ga_{2-2x}O_4$, Journal of Physics C-Solid State Physics 18, 3053 (1985).
- [22] B. Martinez, F. Sandiumenge, A. Rouco, A. Labarta, J. Rodriguezcarvajal, M. Tovar, M. T. Causa, S. Gali, and X. Obradors, *Magnetic dilution in the strongly frustrated kagome antiferromagnet SrGa*_{12-x}Cr_xO₁₉, Physical Review B **46**, 10786 (1992).
- [23] Y. Nambu, S. Nakatsuji, and Y. Maeno, *Coherent behavior and nonmagnetic impurity effects of spin disordered state in NiGa₂S₄*, Journal of the Physical Society of Japan 75, 043711, (2006).
- [24] S. B. Oseroff, Magnetic-susceptibility and electron-paramagnetic-res measurements in concentrated spin-glasses Cd_{1-x}Mn_xTe and Cd_{1-x}Mn_xSe, Physical Review B **25**, 6584 (1982).
- [25] W. Ratcliff, S. H. Lee, C. Broholm, S. W. Cheong, and Q. Huang, *Freezing of spin correlated nanoclusters in a geometrically frustrated magnet*, Physical Review B **65**, 220406, (2002).
- [26] D. Phelan, P. G. LaBarre, F. Ye, T. Besara, T. Siegrist, S. Rosenkranz, S. V. Syzranov, and A. P. Ramirez, *Behavior of the spin glass phase in the psuedobrookite* $Fe_{(3-3x)}Ga_{(3x-1)}TiO_5$, to appear in arXiv (2021).
- [27] Y. Okamoto, M. Nohara, H. Aruga-Katori, and H. Takagi, *Spin-liquid state in the S=1/2 hyperkagome antiferromagnet Na₄Ir₃O₈*, Physical Review Letters **99**, 137207, (2007).
- [28] A. Balodhi, A. Thamizhavel, and Y. Singh, *Evolution of magnetic, transport, and thermal properties in Na_{4-x}Ir₃O₈*, Physical Review B **91**, 224409, (2015).
- [29] P. G. LaBarre, D. Phelan, Y. Xin, F. Ye, T. Besera, T. Siegrist, S. V. Syzranov, S. Rosenkranz, and A. P. Ramirez, *Fluctuation-induced interactions and the spin-glass transition in Fe*₂*TiO*₅, Physical Review B **103**, L220404, (2021).
- [30] P. Mendels, and A. S. Wills, in *Introduction to Frustrated Magnetism*, edited by P. M. C. Lacroix, F. Mila (Springer Verlag, Berlin, 2011).
- [31] H. Maletta, and W. Felsch, *Insulating spin-glass system Eux* Sr_{1-x}S, Physical Review B **20**, 1245 (1979).
- [32] V. Cannella, and J. A. Mydosh, *Magnetic ordering in gold-iron alloys*, Physical Review B-Solid State **6**, 4220 (1972).
- [33] S. Nagata, P. H. Keesom, and H. R. Harrison, *LOW-DC-FIELD SUSCEPTIBILITY OF CuMn Spin glass*, Physical Review B **19**, 1633 (1979).
- [34] A. D. LaForge, S. H. Pulido, R. J. Cava, B. C. Chan, and A. P. Ramirez, *Quasispin Glass in a Geometrically Frustrated Magnet*, Physical Review Letters **110**, 017203, (2013).
- [35] H. Martinho, N. O. Moreno, J. A. Sanjurjo, C. Rettori, A. J. Garcia-Adeva, D. L. Huber, S. B. Oseroff, W. Ratcliff, S. W. Cheong, P. G. Pagliuso, J. L. Sarrao, and G. B. Martins, *Magnetic properties of the frustrated antiferromagnetic spinel* $ZnCr_2O_4$ and the spin-glass $Zn_{1-x}Cd_xCr_2O_4$ (x=0.05,0.10), Physical Review B **64**, 024408, (2001).
- [36] J. J. Yang, A. M. Samarakoon, K. W. Hong, J. R. D. Copley, Q. Z. Huang, A. Tennant, T. J. Sato, and S. H. Lee, *Glassy Behavior and Isolated Spin Dimers in a New Frustrated Magnet BaCr_{9p}Ga_{12-9p}O₁₉*, Journal of the Physical Society of Japan **85**, 094712, (2016).

- [37] S. V. Isakov, K. Gregor, R. Moessner, and S. L. Sondhi, *Dipolar spin correlations in classical pyrochlore magnets*, Physical Review Letters **93**, 167204, (2004).
- [38] M. Hermele, M. P. A. Fisher, and L. Balents, *Pyrochlore photons: The U(1) spin liquid in a S=1/2 three-dimensional frustrated magnet*, Physical Review B **69**, 064404, (2004).
- [39] C. L. Henley, *Power-law spin correlations in pyrochlore antiferromagnets*, Physical Review B **71**, 014424, (2005).
- [40] C. Broholm, R. J. Cava, S. A. Kivelson, D. G. Nocera, M. R. Norman, and T. Senthil, *Quantum spin liquids*, Science **367**, 263 aay0668, (2020).
- [41] J. R. Chamorro, T. M. McQueen, and T. T. Tran, *Chemistry of Quantum Spin Liquids*, Chemical Reviews **121**, 2898 (2021).
- [42] Z. Ma, J. H. Wang, Z. Y. Dong, J. Zhang, S. C. Li, S. H. Zheng, Y. J. Yu, W. Wang, L. Q. Che, K. J. Ran, S. Bao, Z. W. Cai, P. Cermak, A. Schneidewind, S. Yano, J. S. Gardner, X. Lu, S. L. Yu, J. M. Liu, S. Y. Li, J. X. Li, and J. S. Wen, *Spin-Glass Ground State in a Triangular-Lattice Compound YbZnGaO*₄, Physical Review Letters **120**, 087201, (2018).
- [43] J. S. Helton, K. Matan, M. P. Shores, E. A. Nytko, B. M. Bartlett, Y. Yoshida, Y. Takano, A. Suslov, Y. Qiu, J. H. Chung, D. G. Nocera, and Y. S. Lee, *Spin dynamics of the spin-1/2 Kagome lattice antiferromagnet ZnCu₃(OH)₆Cl₂*, Physical Review Letters **98**, 107204, (2007).
- [44] K. Kitagawa, T. Takayama, Y. Matsumoto, A. Kato, R. Takano, Y. Kishimoto, S. Bette, R. Dinnebier, G. Jackeli, and H. Takagi, *A spin-orbital-entangled quantum liquid on a honeycomb lattice*, Nature **554**, 341 (2018).
- [45] I. Kimchi, J. P. Sheckelton, T. M. McQueen, and P. A. Lee, *Scaling and data collapse from local moments in frustrated disordered quantum spin systems*, Nature Communications **9**, 4367 (2018).
- [46] Z. L. Feng, Z. Li, X. Meng, W. Yi, Y. Wei, J. Zhang, Y. C. Wang, W. Jiang, Z. Liu, S. Y. Li, F. Liu, J. L. Luo, S. L. Li, G. Q. Zheng, Z. Y. Meng, J. W. Mei, and Y. G. Shi, *Gapped Spin-1/2 Spinon Excitations in a New Kagome Quantum Spin Liquid Compound Cu*₃*Zn(OH)*₆*FBr*, Chinese Physics Letters **34**, 077502, (2017).
- [47] L. A. Fernandez, E. Marinari, V. Martin-Mayor, G. Parisi, and J. J. Ruiz-Lorenzo, *Universal critical behavior of the two-dimensional Ising spin glass*, Phyical Review B **94**, (2016).
- [48] L. Liu, H. Shao, Y. C. Lin, W. A. Guo, and A. W. Sandvik, *Random-Singlet Phase in Disordered Two-Dimensional Quantum Magnets*, Physical Review X 8, 041040, (2018).
- [49] B. S. Shastry, and B. Sutherland, *Exact Ground-State of a Quantum-Mechanical Antiferromagnet*, Physica B & C **108**, 1069 (1981).
- [50] L. Savary, and L. Balents, *Disorder-Induced Quantum Spin Liquid in Spin Ice Pyrochlores*, Phys Rev Lett **118**, 087203 (2017).

Supplemental Material for "How frustrated magnets hide a phase transition and challenge quantum spin liquids"

Sergey Syzranov¹ and Arthur Ramirez¹

¹Physics Department, University of California, Santa Cruz, California 95064, USA

I. DETAILS OF PUBLISHED DATA PRESENTATION

The data presented in Figs. 1 and 2 were obtained by digitising data from published work, referenced in the text. Any error introduced in digitising is less than the size of the symbols in our plots. Converting susceptibility units from the conventional emu/mole to dimensionless units requires knowledge of the mass density. For the end-members of the series, we used either published density values or obtained values from the Materials Project (https://materialsproject.org/). For compounds that are solid-solutions of two end-members, we assumed a Vegard's law (linear) interpolation of the lattice constant and thus density. Values of T_g were taken from the position of the peak in zero-field-cooled susceptibility.

In Fig. 2 are plotted T_g vs. disorder, x, for those materials where disorder can be related to a chemical constituent. For most of the compound series, x represents the concentration of spin vacancies due to the introduction of non-magnetic impurity atoms $^{S1-S4}$, but it can also indicate substitution on a non-magnetic site $^{S5-S7}$. In these cases, if the size of the impurity atoms differs significantly from that of the host atoms, as exemplified by La^{3+} in $Y_2Mo_2O_7$, chemical substitution can lead to large values of random strain, leading to a large modulation of the exchange interactions. Thus, the series $Y_{2(1-x)}La_{2x}Mo_2O_7$ is not included in our Fig. 2a survey because θ_W changes sign from antiferromagnetic to ferromagnetic as x increases from 0 to 0.3, indicating that introduction of the La^{3+} ion for Y^{3+} significantly alters the character of the exchange interactions that govern the behaviour of the background spins S^{S} . The compound $Zn_{1-x}Cd_xCrO_4$, where Cd^{2+} replaces Zn^{2+} , is not included in Fig. 2a due to the absence of vacancy variation. At the same time, it is included in Fig. 1, as the disorder resulting from the replacement has no effect on frustration S^{S} .

As alluded to in the main text, some of the substitution series shown in Fig. 2a do not approach the pure limit. For the (Mn, Cd)Te and $Zn(Cr, Ga)_2O_4$ series, the SG phase is replaced by an antiferromagnetic phase, accompanied by a change in the characteristic $1/\chi(T)$ behaviour. For the $(Fe, Ga)_2TiO_5$ series, the Fe_2TiO_5 end member has the highest possible Fe content for the pseudobrookite structure. Randomness arises from mixing of the Fe^{3+} and Ti^{4+} ions among their respective crystallographic sites. Thus, due to the different oxidation states of Fe and Ti, increasing Fe^{3+} content beyond 2/3 is not possible within the same structure without destroying the insulating phase.

II. GLASS TRANSITION IN A WEAKLY DISORDERED SYSTEM

In this section, we estimate the glass transition temperature in a system of spins with exchange interactions with randomly located generic defects and demonstrate its vanishing in the limit of the vanishing density $n_{\rm imp}$ of the defects. Such defects may be represented, for example, by vacancies in the lattice of the system, spinless foreign atoms or perturbations in the exchange interaction between the spins. In order to analyse the glass transition, we employ the replica trick. The replicated Hamiltonian of the system is given by

$$\mathcal{H} = \mathcal{H}_0 + \mathcal{H}_{dis},\tag{S1a}$$

$$\mathcal{H}_0 = \frac{1}{2} \sum_{\mathbf{r}, \mathbf{r}', \alpha} J_{\mathbf{r}, \mathbf{r}'} s_{\mathbf{r}}^{\alpha} s_{\mathbf{r}'}^{\alpha}, \tag{S1b}$$

$$\mathcal{H}_{dis} = \frac{1}{2} \sum_{i,\alpha} s_{\mathbf{r}}^{\alpha} K_{\mathbf{r} - \boldsymbol{\rho}_i, \mathbf{r}' - \boldsymbol{\rho}_i} s_{\mathbf{r}'}^{\alpha}, \tag{S1c}$$

where we consider, for simplicity, classical Ising spins $s_{\mathbf{r}} = \pm 1$ labelled by their locations \mathbf{r} and \mathbf{r}' in the lattice and the replica index α ; the Hamiltonian \mathcal{H}_0 describes the pure systems; \mathcal{H}_{dis} accounts for the effect of the defects; $J_{\mathbf{r}\mathbf{r}'}$ is the coupling between spins at locations \mathbf{r} and \mathbf{r}' and is a function of only the relative position $\mathbf{r} - \mathbf{r}'$. Quenched disorder is represented by the randomness of the locations $\boldsymbol{\rho}_i$ of the defects in Eq. (S1c); the matrix $K_{\mathbf{r}_1,\mathbf{r}_2}$ is non-random and describes the modifications of the couplings $J_{\mathbf{r},\mathbf{r}'}$ caused by one defect located at $\boldsymbol{\rho} = 0$.

The defects thus create identical perturbations near different locations ρ_i . For example, vacancies in a lattice with nearest-neighbour exchange coupling $J_{\mathbf{r},\mathbf{r}'} = J$ are described by the elements $K_{\mathbf{r}-\rho,0} = K_{\mathbf{0},\mathbf{r}-\rho} = -J$ at all sites \mathbf{r} adjacent to the location ρ of the vacancy, effectively cancelling the interactions between the spin at the location of the vacancy and the neighbouring spins, and to vanishing elements of $K_{\mathbf{r}_1,\mathbf{r}_2}$ for all other positions. If the defect is represented by a foreign atom with the same spin as the atoms in the compound, the elements of the matrix $K_{\mathbf{r}_1,\mathbf{r}_2}$ may represent small perturbations of the exchange couplings around a defect. If quenched disorder is represented by random-bond disorder on all sites coming from, e.g., random strain fields, it can be described by the same model with the defect density set to the density of the sites, $n_{\text{imp}} \sim n$.

We perform averaging of the replicated partition function of the system over the locations ρ_i of all defects, $\langle Z \rangle \equiv \frac{1}{N^{N_{\rm imp}}} \sum_{\rho_1} \sum_{\rho_2} \dots \sum_{\rho_{N_{\rm imp}}} Z$, where N is the total number of sites in the system and $N_{\rm imp}$ is the number of defects. Keeping the first two cumulants of the impurity-induced perturbation in the action of the disorder-averaged partition function $\langle Z \rangle$ gives the action

$$\frac{f(s)}{T} = \frac{1}{2T} \sum_{\mathbf{r}, \mathbf{r}'} s_{\mathbf{r}}^{\alpha} s_{\mathbf{r}'}^{\alpha} \left(J_{\mathbf{r}, \mathbf{r}'} + n_{\text{imp}} k_{\mathbf{r}\mathbf{r}'} \right) + \frac{n_{\text{imp}}}{2T^2} \sum_{\mathbf{r}_1, \mathbf{r}_2, \mathbf{r}'_1, \mathbf{r}'_2, \alpha, \beta} s_{\mathbf{r}_1}^{\alpha} s_{\mathbf{r}_2}^{\beta} \left(F_{\mathbf{r}_1 \mathbf{r}_2 \mathbf{r}'_1 \mathbf{r}'_2} - n_{\text{imp}} k_{\mathbf{r}_1 \mathbf{r}'_1} k_{\mathbf{r}_2 \mathbf{r}'_2} \right) s_{\mathbf{r}'_1}^{\alpha} s_{\mathbf{r}'_2}^{\beta},$$
(S2)

where we have introduced the ratio $n_{\text{imp}} = N_{\text{imp}}/N$ of the number of defects to the total number of sites in the lattice and the quantities

$$k_{\mathbf{r}\mathbf{r}'} = \sum_{\rho} K_{\mathbf{r}-\rho,\mathbf{r}'-\rho},\tag{S3}$$

$$F_{\mathbf{r}_1\mathbf{r}_2\mathbf{r}_1'\mathbf{r}_2'} = \frac{1}{4} \sum_{\boldsymbol{\rho}} K_{\mathbf{r}_1 - \boldsymbol{\rho}, \mathbf{r}_1' - \boldsymbol{\rho}} K_{\mathbf{r}_2 - \boldsymbol{\rho}, \mathbf{r}_2' - \boldsymbol{\rho}}.$$
 (S4)

Taking into account higher-order cumulants of the disorder-induced perturbation may change coefficients of order unity in the mean-field phase boundary of the glass phase but will not lead to qualitatively new effects.

Decoupling the variables $s^{\alpha}_{\bf r} s^{\beta}_{{\bf r}'}$ by the Hubbard-Stratonovich field $Q^{\alpha\beta}_{{\bf r}{\bf r}'}$ gives

$$\frac{f(s,Q)}{T} = \frac{1}{2T} s_{\mathbf{r}}^{\alpha} \tilde{J}_{\mathbf{r},\mathbf{r}'} s_{\mathbf{r}'}^{\alpha} - \frac{n_{\text{imp}}}{2T^{2}} Q_{\mathbf{r}_{1}\mathbf{r}_{2}}^{\alpha\beta} \tilde{F}_{\mathbf{r}_{1}\mathbf{r}_{2}\mathbf{r}'_{1},\mathbf{r}'_{2}} s_{\mathbf{r}'_{1}}^{\alpha} s_{\mathbf{r}'_{2}}^{\beta}
- \frac{n_{\text{imp}}}{2T^{2}} s_{\mathbf{r}_{1}}^{\alpha} s_{\mathbf{r}_{2}}^{\beta} \tilde{F}_{\mathbf{r}_{1}\mathbf{r}_{2}\mathbf{r}'_{1},\mathbf{r}'_{2}} Q_{\mathbf{r}'_{1}\mathbf{r}'_{2}}^{\alpha\beta} + \frac{n_{\text{imp}}}{2T^{2}} Q_{\mathbf{r}_{1}\mathbf{r}_{2}}^{\alpha\beta} \tilde{F}_{\mathbf{r}_{1}\mathbf{r}_{2}\mathbf{r}'_{1},\mathbf{r}'_{2}} Q_{\mathbf{r}'_{1}\mathbf{r}'_{2}}^{\alpha\beta}, \tag{S5}$$

where $\tilde{J}_{\mathbf{r},\mathbf{r}'} = J_{\mathbf{r},\mathbf{r}'} + n_{\mathrm{imp}} k_{\mathbf{r}\mathbf{r}'}$ and $\tilde{F}_{\mathbf{r}_1\mathbf{r}_2\mathbf{r}'_1\mathbf{r}'_2} = F_{\mathbf{r}_1\mathbf{r}_2\mathbf{r}'_1\mathbf{r}'_2} - n_{\mathrm{imp}} k_{\mathbf{r}_1\mathbf{r}'_1} k_{\mathbf{r}_2\mathbf{r}'_2}$ and summation over repeated indices is implied. We note that in the limit of low concentrations n_{imp} of the defects, their effect on the quantities $\tilde{J}_{\mathbf{r},\mathbf{r}'} \approx J_{\mathbf{r},\mathbf{r}'}$ and $\tilde{F}_{\mathbf{r}_1\mathbf{r}_2\mathbf{r}'_1\mathbf{r}'_2} \approx F_{\mathbf{r}_1\mathbf{r}_2\mathbf{r}'_1\mathbf{r}'_2}$ in Eq. (S5) may be neglected.

Summing over the spin degrees of freedom leads to the free energy as a function of the fields Q given by

$$F(Q) = \frac{n_{\text{imp}}}{2T} Q_{\mathbf{r}_{1}\mathbf{r}_{2}}^{\alpha\beta} \tilde{F}_{\mathbf{r}_{1}\mathbf{r}_{2}\mathbf{r}'_{1},\mathbf{r}'_{2}} Q_{\mathbf{r}'_{1}\mathbf{r}'_{2}}^{\alpha\beta}$$

$$- \frac{n_{\text{imp}}^{2}}{8T^{3}} Q_{\mathbf{r}_{1}\mathbf{r}_{2}}^{\alpha\beta} \tilde{F}_{\mathbf{r}_{1}\mathbf{r}_{2}\mathbf{r}'_{1},\mathbf{r}'_{2}} G_{\mathbf{r}'_{1}\mathbf{R}'_{1}} G_{\mathbf{r}'_{2}\mathbf{R}'_{2}} \tilde{F}_{\mathbf{R}'_{1}\mathbf{R}'_{2}\mathbf{R}_{1}\mathbf{R}_{2}} Q_{\mathbf{R}_{1}\mathbf{R}_{2}}^{\alpha\beta}$$

$$- \frac{n_{\text{imp}}^{2}}{8T^{3}} Q_{\mathbf{r}_{1}\mathbf{r}_{2}}^{\alpha\beta} \tilde{F}_{\mathbf{r}_{1}\mathbf{r}_{2}\mathbf{r}'_{1},\mathbf{r}'_{2}} G_{\mathbf{r}'_{1}\mathbf{R}'_{1}} G_{\mathbf{r}'_{2}\mathbf{R}'_{2}} \tilde{F}_{\mathbf{R}'_{2}\mathbf{R}'_{1}\mathbf{R}_{1}\mathbf{R}_{2}} Q_{\mathbf{R}_{1}\mathbf{R}_{2}}^{\beta\alpha} + \mathcal{O}(Q^{3}), \tag{S6}$$

where $G_{\mathbf{r}\mathbf{r}'} = \langle s_{\mathbf{r}}^{\alpha} s_{\mathbf{r}'}^{\alpha} \rangle$ is the correlator of spins in the same replica in the pure system. To obtain the phase boundary of the glass phase, we look for the mean-field solution for the fields $Q_{\mathbf{r}_1 \mathbf{r}_2}^{\alpha \beta}$.

This solution has the same symmetry $Q_{\mathbf{r}_1\mathbf{r}_2}^{\alpha\beta} = Q_{\mathbf{r}_2\mathbf{r}_1}^{\alpha\beta} = Q_{\mathbf{r}_1\mathbf{r}_2}^{\beta\alpha}$ as the averaged correlators $\langle s_{\mathbf{r}_1}^{\alpha} s_{\mathbf{r}_2}^{\beta} \rangle$. Furthermore, although the glass phase breaks replica symmetry S10–S12, it is sufficient to look for the replica-symmetric solution to obtain the phase boundary.

Taking into account the symmetry $Q_{\mathbf{r}_1\mathbf{r}_2}^{\alpha\beta} = Q_{\mathbf{r}_2\mathbf{r}_1}^{\alpha\beta} = Q_{\mathbf{r}_1\mathbf{r}_2}^{\beta\alpha}$, the free energy (S6) can be rewritten as

$$f(Q) = \frac{n_{\text{imp}}}{2T} \hat{Q} \check{F} \hat{Q} - \frac{n_{\text{imp}}^2}{4T^3} \hat{Q} \check{F} (\hat{G} \otimes \hat{G}) \check{F} \hat{Q} + \mathcal{O}(Q^3), \tag{S7}$$

where \hat{Q} is our convention for the matrix $Q_{\mathbf{r}_1\mathbf{r}_2}^{\alpha\beta}$ and \hat{F} and $\hat{G}\otimes\hat{G}$ are superoperators acting on matrices of the respective dimension; $\hat{Q}\check{F}\hat{Q}\equiv Q_{\mathbf{r}_1\mathbf{r}_2}^{\alpha\beta}\tilde{F}_{\mathbf{r}_1\mathbf{r}_2\mathbf{r}_1',\mathbf{r}_2'}Q_{\mathbf{r}_1'\mathbf{r}_2'}^{\alpha\beta}$ and $\hat{Q}\check{F}(\hat{G}\otimes\hat{G})\check{F}\hat{Q}\equiv Q_{\mathbf{r}_1\mathbf{r}_2}^{\alpha\beta}\tilde{F}_{\mathbf{r}_1\mathbf{r}_2\mathbf{r}_1',\mathbf{r}_2'}Q_{\mathbf{r}_1'\mathbf{r}_2'}^{\alpha\beta}$ and $\hat{Q}\check{F}(\hat{G}\otimes\hat{G})\check{F}\hat{Q}\equiv Q_{\mathbf{r}_1\mathbf{r}_2}^{\alpha\beta}\tilde{F}_{\mathbf{r}_1\mathbf{r}_2\mathbf{r}_1',\mathbf{r}_2'}Q_{\mathbf{r}_1'\mathbf{r}_2'}^{\alpha\beta}$ and $\hat{G}\check{F}(\hat{G}\otimes\hat{G})\check{F}\hat{G}$

$$T = \left(\frac{1}{2}n_{\rm imp}\lambda\right)^{\frac{1}{2}},\tag{S8}$$

where λ is the minimum eigenvalue of the (positive) operator $\check{F}(\hat{G}\otimes\hat{G})$. Because this operator is independent of the the defect concentration in the limit of low defect density $n_{\rm imp}$, the glass transition temperature vanishes in the limit of vanishing defect concentration.

We emphasise that the result (S8) can be applied to models of disorder of various nature, including vacancies in GF systems as well as random-bond disorder, or combinations of different sources of disorder. For weak random-bond disorder on all bonds ($n \sim n_{\rm imp}$), Eq. (S8) predicts a transition temperature proportional to the amplitude of the fluctuation of the exchange coupling, in agreement with the result of Refs. S6 and S7.

III. ON THE POSSIBILITY OF GLASSINESS IN 2D

Some of the GF compounds discussed in our work $(SrCr_8Ga_4O_{19}, BaCr_{9-9x}Ga_{3+9x}O_{19})$ and $NiGa_2S_4$ are layered with weak interlayer coupling and, therefore, may be considered as effectively two-dimensional (2D) systems at short distances. In this section, we argue that the 3D nature of those systems, which accounts for the interlayer coupling, is essential to observe the glass transition in them.

There is abundant numerical evidence (see, for example, Refs. S13–S18) of the absence of a glass state at a finite temperature T > 0 in 2D spin systems with bond disorder. This changes in the presence of field disorder, for a system described by the Hamiltonian

$$\mathcal{H} = \mathcal{H}_0 - \sum_i b_i s_i, \tag{S9}$$

where b_i is a random field. In this case, the system has a finite glass order parameter

$$q^{\alpha\beta} = \left\langle s_i^{\alpha} s_i^{\beta} \right\rangle = \text{Tr} \left[s_i^{\alpha} s_i^{\beta} \exp \left(-\frac{1}{T} \sum_{\gamma} H_0^{\gamma} - \frac{\varkappa}{2T^2} \sum_{j,\gamma,\gamma'} s_j^{\gamma} s_j^{\gamma'} \right) \right] > 0$$
 (S10)

due to the identity

$$\frac{\partial q^{\alpha\beta}}{\partial \varkappa} = -\frac{1}{T^2} \tag{S11}$$

in the limit of weak disorder strength $\varkappa=\langle b_j^2\rangle_{\rm dis}$. The presence of a finite glass order parameter in a system with random-field disorder is similar, in some sense, to the existence of a finite magnetisation in a magnet in a magnetic field. Because the order parameter $q^{\alpha\beta}$ is nonzero at all temperatures, there is no phase transition between the glass $(q^{\alpha\beta} \neq 0)$ and non-glass $(q^{\alpha\beta} = 0)$ phases.

Both in the case of bond- and random-field disorder, the glass transition is absent; the system either has the glass order parameter at all temperatures or never has it. Because the glass transition is observed in all geometrically frustrated compounds discussed in the main text of this paper, the three-dimensional nature of the discussed layered compounds $(SrCr_8Ga_4O_{19}, BaCr_{9-9x}Ga_{3+9x}O_{19})$ and $NiGa_2S_4$ is, therefore, important for the existence of the transition.

IV. CROSSOVER IN THE MAGNETIC PERMEABILITY IN THE COULOMB PHASE

In this section, we describe the mechanism of a crossover in the behaviour of a GF medium that drives the glass transition. Such a crossover is a property of the clean system and, albeit insufficient to cause a transition on its own, determines the conditions favourable for the onset of the glass phase.

We assume that the medium is described by the Coulomb phase^{S19-S23}. The role of the variables in this description is played by a coarse-grained classical field $\bf B$ associated with the polarisations of the spins. In the absence of impurities and interactions other than the exchange interactions between the spins, the classical ground states of the system (states that minimise the total exchange energy) are hugely degenerate, corresponding to all configurations of the field $\bf B$ that satisfy the condition div $\bf B=0$.

Flipping a spin creates a pair of monopoles with opposite charges that can be further separated by local rotations of the spins. Creating an isolated monopole requires a large energy of the order of the AF coupling and will not be central to our arguments here. Defects with spins that mismatch

the spins of the parent compound also correspond to monopole charges Q_i at the locations of the defects.

Interactions other than the antiferromagnetic exchange interactions between the spins may lift the degeneracy of the abovementioned classical ground states. Here, we assume that such interactions are present and, in the limit of small B, lead to the temperature-independent contribution $\frac{1}{8\pi} \int \mathbf{B}^2 d\mathbf{r}$ (measured in appropriate units) to the free energy of the system. It may come, for example, from the magnetic dipole-dipole interactions between the spins or from interactions beyond nearest neighbours^{S24}. Another possible mechanism for generating this energy is quantum tunnelling S25–S27 between classical ground states of the regions with div $\mathbf{B} = 0$. While it does not require the existence of an energy scale other than the exchange energy, the amplitude of the tunnelling is in general exponentially suppressed by the number of spins that need to be rotated in order to arrive from one classical ground state to another [17-19]. The exact nature of the energy of the field \mathbf{B} is not important for our consideration and cannot be uniquely inferred from the available data, which is why we leave the investigation of the origin of this energy for future studies.

The free energy of the systems also includes the "entropic" contribution S22 $\frac{1}{8\pi} \frac{T}{\tilde{T}} \int \mathbf{B}^2 d\mathbf{r}$ linear in the temperature T, scaled by a constant prefactor $1/\tilde{T}$. This contribution accounts for the decrease of the entropy of the systems with increasing the parameter \mathbf{B} .

Combining all the discussed contributions gives the free energy of low-energy excitations in a GF material in the form

$$F(\phi, \mathbf{B}) = \frac{1}{8\pi} \frac{T + \tilde{T}}{\tilde{T}} \int \mathbf{B}^2 d\mathbf{r} - \frac{1}{4\pi} \int \phi \operatorname{div} \mathbf{B} d\mathbf{r} + \sum_i \left[\phi(\mathbf{r}_i) + E_Q \right] Q_i$$
$$- \int \mathbf{h} \cdot \mathbf{B} d\mathbf{r} - \frac{1}{8\pi} \int h_0 \mathbf{B}^2 d\mathbf{r}$$
(S12)

where Q_i and \mathbf{r}_i are the charges and the locations of the monopoles introduced by the defects; E_Q is the energy of the defect, which may depend on the state of the defect spin; $\mathbf{h}(\mathbf{r})$ and $h_0(\mathbf{r})$ are weak quenched random fields that account for disorder other than monopole charges created by magnetic vacancies, e.g. random strain. In Eq. (S1), we have introduced the field ϕ , minimisation with respect to which enforces the Gauss theorem in the form $\operatorname{div} \mathbf{B} = 4\pi \sum_i Q_i \delta(\mathbf{r} - \mathbf{r}_i)$. For states that minimise the free energy (S12), the scalar field ϕ plays the role of the potential of the Coulomb field, $\nabla = -\frac{T+\tilde{T}}{\tilde{T}}\mathbf{B} + 4\pi\mathbf{h} + h_0\mathbf{B}$, where the random fields $4\pi\mathbf{h}$ and $h_0\mathbf{B}$ come from the fluctuations of the effective magnetisation and magnetic permeability. The free energy (S1) describes a system of randomly located magnetic charges (defects) in a disordered medium with the average magnetic permeability determined by the properties of the disorder-free system and given by Eq. (1) in the

main text.

We emphasise that the permeability $\mu(T)$ given by Eq. (1) characterises the interaction between excitations in the system and is in general unrelated to the magnetic susceptibility $\chi(T)$, which characterises response to the external magnetic field. The energy $E \approx E_0 + \frac{1}{\mu(T)} \sum_{i,j < i} \frac{Q_i Q_j}{|\mathbf{r}_i - \mathbf{r}_j|}$ of a system of monopoles in the material consists of a temperature-independent contribution E_0 determined by the exchange coupling between spins and the interaction contribution $\propto [\mu(T)]^{-1}$. The temperature dependence of the permeability $\mu(T)$ can thus be independently verified via spin resonance spectroscopy of multi-charge, e.g, dipole, excitations in the system.

The glass state in the system described by the free energy (S1) requires sufficiently strong disorder represented by randomly located impurities, which create monopole charges Q_i , or other sources of randomness represented by the quenched parameters \mathbf{h} and h_0 in Eq. (1). We emphasise that the hidden energy scale T^* , the glass transition temperature at zero impurity concentration, cannot be explained solely by the residual disorder distinct from impurities because the glass transition temperature grows with decreasing disorder. This trend, the exact microscopic mechanism of which we leave for future studies, suggests also a significant role of the disorder-free medium for the "hidden" energy scale T^* discussed in this paper.

[S1] P. Schiffer and I. Daruka, "Two-population model for anomalous low-temperature magnetism in geometrically frustrated magnets," Phys. Rev. B 56, 13712–13715 (1997).

- [S3] A. D. LaForge, S. H. Pulido, R. J. Cava, B. C. Chan, and A. P. Ramirez, "Quasispin glass in a geometrically frustrated magnet," Phys. Rev. Lett. 110, 017203 (2013).
- [S4] Arnab Sen and R. Moessner, "Topological spin glass in diluted spin ice," Phys. Rev. Lett. 114, 247207 (2015).
- [S5] W. Ratcliff, S.-H. Lee, C. Broholm, S.-W. Cheong, and Q. Huang, "Freezing of spin correlated nanoclusters in a geometrically frustrated magnet," Phys. Rev. B 65, 220406 (2002).
- [S6] A. Andreanov, J. T. Chalker, T. E. Saunders, and D. Sherrington, "Spin-glass transition in geometrically frustrated antiferromagnets with weak disorder," Phys. Rev. B 81, 014406 (2010).
- [S7] T. E. Saunders and J. T. Chalker, "Spin freezing in geometrically frustrated antiferromagnets with weak disorder," Phys. Rev. Lett. 98, 157201 (2007).
- [S8] M. Sato and J.E. Greedan, "Pyrochlore solid solutions $(La_xY_{1-x})2Mo2O7$, x=0.0 to 0.5 Spin-glass-

[[]S2] Arnab Sen, Kedar Damle, and Roderich Moessner, "Fractional Spin Textures in the Frustrated Magnet $SrCr_{9p}Ga_{12-9p}O_{19}$," Phys. Rev. Lett. **106**, 127203 (2011).

- like behavior," Journal of Solid State Chemistry 67, 248–253 (1987).
- [S9] H. Martinho, N. O. Moreno, J. A. Sanjurjo, C. Rettori, A. J. García-Adeva, D. L. Huber, S. B. Oseroff, W. Ratcliff, S.-W. Cheong, P. G. Pagliuso, J. L. Sarrao, and G. B. Martins, "Magnetic properties of the frustrated antiferromagnetic spinel ZnCr₂O₄ and the spin-glass Zn_{1-x}Cd_xCr₂O₄ (x = 0.05, 0.10)," Phys. Rev. B 64, 024408 (2001).
- [S10] Marc Mézard, Giorgio Parisi, and Miguel Angel Virasoro, Spin glass theory and beyond: An Introduction to the Replica Method and Its Applications, Vol. 9 (World Scientific Publishing Company, 1987).
- [S11] Viktor S Dotsenko, "Physics of the spin-glass state," 36, 455–485 (1993).
- [S12] K. Binder and A. P. Young, "Spin glasses: Experimental facts, theoretical concepts, and open questions," Rev. Mod. Phys. 58, 801–976 (1986).
- [S13] W. L. McMillan, "Domain-wall renormalization-group study of the three-dimensional random Ising model," Phys. Rev. B **30**, 476–477 (1984).
- [S14] A. K. Hartmann and A. P. Young, "Lower critical dimension of Ising spin glasses," Phys. Rev. B 64, 180404 (2001).
- [S15] A. C. Carter, A. J. Bray, and M. A. Moore, "Aspect-Ratio Scaling and the Stiffness Exponent θ for Ising Spin Glasses," Phys. Rev. Lett. 88, 077201 (2002).
- [S16] C. Amoruso, E. Marinari, O. C. Martin, and A. Pagnani, "Scalings of domain wall energies in two dimensional ising spin glasses," Phys. Rev. Lett. 91, 087201 (2003).
- [S17] L. A. Fernandez, E. Marinari, V. Martin-Mayor, G. Parisi, and J. J. Ruiz-Lorenzo, "Universal critical behavior of the two-dimensional Ising spin glass," Phys. Rev. B 94, 024402 (2016).
- [S18] Heiko Rieger, Ludger Santen, Ulrich Blasum, Martin Diehl, Michael Jünger, and Giovanni Rinaldi, "The critical exponents of the two-dimensional Ising spin glass revisited: exact ground-state calculations and Monte Carlo simulations," Journal of Physics A: Mathematical and General 29, 3939 (1996).
- [S19] S. V. Isakov, K. Gregor, R. Moessner, and S. L. Sondhi, "Dipolar spin correlations in classical pyrochlore magnets," Phys. Rev. Lett. 93, 167204 (2004).
- [S20] C. L. Henley, "Power-law spin correlations in pyrochlore antiferromagnets," Phys. Rev. B **71**, 014424 (2005).
- [S21] Michael Hermele, Matthew P. A. Fisher, and Leon Balents, "Pyrochlore photons: The u(1) spin liquid in a $s = \frac{1}{2}$ three-dimensional frustrated magnet," Phys. Rev. B **69**, 064404 (2004).
- [S22] Christopher L. Henley, "The "Coulomb Phase" in Frustrated Systems," Annual Review of Condensed Matter Physics 1, 179–210 (2010), https://doi.org/10.1146/annurev-conmatphys-070909-104138.
- [S23] Lucile Savary and Leon Balents, "Quantum spin liquids: a review," 80, 016502 (2016).
- [S24] Villain, J. and Loveluck, J.M., "Néel temperature of a low-dimensional antiferromagnet in a magnetic field," J. Physique Lett. **38**, 77–80 (1977).
- [S25] Jan von Delft and Christopher L. Henley, "Spin tunneling in the kagomé antiferromagnet," Phys. Rev.

- B **48**, 965–984 (1993).
- [S26] K. Iida, S.-H. Lee, and S.-W. Cheong, "Coexisting order and disorder hidden in a quasi-two-dimensional frustrated magnet," Phys. Rev. Lett. 108, 217207 (2012).
- [S27] Junjie Yang, Anjana Samarakoon, Sachith Dissanayake, Hiroaki Ueda, Israel Klich, Kazuki Iida, Daniel Pajerowski, Nicholas P. Butch, Q. Huang, John R. D. Copley, and Seung-Hun Lee, "Spin jam induced by quantum fluctuations in a frustrated magnet," Proceedings of the National Academy of Sciences 112, 11519–11523 (2015), https://www.pnas.org/content/112/37/11519.full.pdf.