Degenerate magnetic ground state and metastable state on trihexagonal Co-sublattices in $Co_3Sn_2(S_*Se)_2 \ single \ crystals$

Dong-Hwa Shin*, Jin-Hyeon Jun, Sang-Eon Lee and Myung-Hwa Jung

Department of Physics, Sogang University, Seoul 04107, Republic of Korea

Abstract

A trihexagonal lattice has been predicted to retain a degenerate magnetic state which enriches physical properties. Especially, $Co_3Sn_2S_2$, possessing trihexagonal Co-sublattices, has been observed to own topological quantum properties. Experimentally, $Co_3Sn_2S_2$ has been reported to have hidden magnetic phases due to magnetic anomalies. To clarify the hidden magnetic phase, we fabricated high-quality single crystals of $Co_3Sn_2S_{2x}Se_x$ (x = 0, 0.26, & 0.86). The Se-substitution is intended to broaden the distance between Co atoms. For each Se-composition, magnetizations of single-crystalline $Co_3Sn_2S_{2x}Se_x$ implicate that the magnetic ground state consists of the out-of-plane ferromagnetism and the in-plane antiferromagnetism: Being degenerate. Meanwhile, along out-of-plane, remanent magnetizations of $Co_3Sn_2S_{2x}Se_x$ have a first-order phase transition, so $Co_3Sn_2S_{2x}Se_x$ owns an excited magnetic state, denoted as the metastable state. Consequently, we have provided semiclassical magnetic structures of the degenerate ground state and the metastable state via both magnetic symmetries and experimental constraints. Moreover, we have discovered mechanisms raising degeneracy and metastability.

^{*} Authors to whom correspondence should be addressed: donghwashin728@gmail.com

I. INTRODUCTION

A degenerate magnetic state, often called a quantum spin liquid, consists of multiple magnetic states which coexist at the same energy level [1–4]. The degenerate magnetic state is not a partial state but a macroscopic symmetric structure. Moreover, the degenerate magnetic state used to be described as a widely entangled spin fluctuation in terms of semiclassical physics. *i.e.*, the degenerate magnetic state seems to be a dynamic magnetic phase.

The degenerate magnetic state has been predicted to emerge easily on geometrically frustrated lattices – such as a pyrochlore lattice [5–8], a triangular lattice in spinel structure [4,9,10], and a trihexagonal lattice (Fig.1a) [9,11–15]. Experimentally, the degenerate magnetic state has been discovered on such lattices: For example, a 'spin ice' is a degenerate ground state satisfying tetrahedral symmetries in a pyrochlore, so the spin ice is semiclassically described as a 3-dimensional magnetic structure [5,6]; Furthermore, in Fe-based spinel Fe₃O₄, a spiral magnetic structure of Fe₃O₄ has a degeneracy caused by double-exchange interaction mechanism [16]. Furthermore, some degenerate magnetic states possess excited magnetic states – such as spin density wave in Co₃V₂O₈ [17], a helical magnetic state in Mn₃Sn [18], and Kitaev paramagnetism in α-RuCl₃ [19].

We have focused on the trihexagonal lattice, predicted to retain topological quantum properties [9,11,13–15,20]. Experimentally, magnetic trihexagonal materials have been reported to own extraordinary physical characters: For instance, Fe₃Sn₂, containing trihexagonal Fe-sublattices, is a massive Dirac semimetal with noncollinear ferromagnetism [21,22]; (Fe/Co)Sn, possessing trihexagonal Fe/Co-sublattices, has Dirac cones and flat bands [23,24]; Mn₃Sn, retaining trihexagonal Mn-sublattices, is a Weyl semimetal with in-plane antiferromagnetic ground state and helical excited state [18,25]; Moreover, Co₃Sn₂S₂, including trihexagonal Co-sublattices, has been observed to hold topological quantum properties – such as a ferromagnetic Weyl phase [26–30], planar Hall effect [31,32], broken Ohm's law [33,34], a flat band [35,36], and giant skewness of anomalous Hall conductivity [37,38].

Experimentally, $Co_3Sn_2S_2$ has been reported to own hidden magnetic phases [39–43]. First, in AC susceptibility measurements with weak H-field, there is a peak below a Curie temperature (T_C), which indicates a new magnetic phase, differing from collinear ferromagnetism (FM) [40,42,43]. Second, in zero-field muon-spin rotation (zero-field μ SR), there are both a primary muon-spin precession at 5 K and a secondary precession below T_C , which implies the existence of two distinct in-plane magnetic structures at 5 K and below T_C [39]. Finally, exchange biased anomalous Hall effect at 2 K was observed, which means the coexistence of FM and antiferromagnetism (AFM) [43].

To clarify the hidden magnetic phases, we broadened the distance between Co atoms by substituting Se for S in $Co_3Sn_2S_2$. The Se-substitution has merit: $Co_3Sn_2Se_2$ has been expected to be in the same crystal phase of $Co_3Sn_2S_2$ and the magnetic Weyl phase [29]. However, bulk $Co_3Sn_2Se_2$ is unstable. Experimentally, for $x \ge 1$, bulk $Co_3Sn_2S_{2-x}Se_x$ cannot be fabricated [44]. As a result, we fabricated bulk single-crystal $Co_3Sn_2S_{2-x}Se_x$ of $0 \le x < 1$.

II. EXPERIMENTS

A. Single crystal fabrication

To fabricate high quality single crystals, congruent mixtures (Co: Sn: S+Se = 3: 2: 2) were sealed in quartz tubes, were heated to 930 °C over 2 days, and were kept for 2 days before being slowly cooled to 700 °C over 7 days. Moreover, the stoichiometric mixtures were kept at 700 °C for 2 days to obtain translationally symmetric crystals. A crystal structure was determined by Cu K α X-ray diffraction (XRD) whose X-ray wavelength is 1.5406 Å. As shown in Fig.1b, Co₃Sn₂(S,Se)₂ crystallizes as a rhombohedral structure: the space group $R\overline{3}m$ (no. 166). Fig.app1 is a picture of a Co₃Sn₂(S,Se)₂ single crystal. Its cleaved shining surface is an ab-plane. Define 'in-plane' (ip) as a direction parallel with ab-plane, and 'out-of-plane' (op) as c-axis. Compositions of single-crystalline samples were measured via a field emission electron probe microanalyzer (FE-EPMA). We have confirmed that all elements distribute uniformly. Denote Se-composition (x) given by

$$(\# \text{ of Co atoms}) : (\# \text{ of Se atoms}) = 3 : x$$
 (1)

Co-composition is a reliable criterion, for S is evaporative. Fig.app2a & app2b are FE-EPMA data of x = 0.26 & 0.86, respectively. Consequently, we have obtained three single crystals: x = 0, 0.26, & 0.86.

Fig.1c displays that crushed single crystals were characterized as $R\overline{3}m$ by powder X-ray diffraction (XRD). The powder XRD of x=0 imply hexagonal lattice constants of x=0: a=5.39(4) Å & c=13.2(9) Å which are similar to reported lattice constants [37]. Furthermore, red dashed lines in Fig.1c indicate that x=0.26 & 0.86 are also in the same phase. Nevertheless, the powder XRD of x=0.26 & 0.86 are slightly different to those of x=0. Each peak of x=0.26 & 0.86 splits and translates to lower angles, which implicates the Se-substitution broadening lattice constants. Moreover, relative intensities are changed: For instance, the 40.94° peak of x=0 is the highest intensity, yet those of x=0.26 & 0.86 are not. Such variations originate from which the radius of the Se atom is bigger than that of the S atom. The variations agree with the previous report [44]. In Appendix.A, we have verified that the Se-substitution satisfies translational symmetry by analyzing the peak variations.

B. Magnetization measurement

Magnetic properties of x=0, 0.26, & 0.86 were measured by a superconducting quantum interference device-vibrating sample magnetometer (SQUID-VSM) in a magnetic field up to 7 T and temperature down to 2 K. *H*-fields are applied along *op* and *ip*. Magnetizations depending on temperature were measured in three different methods: a zero-field-cooling (ZFC), a field-cooling (FC), and a remanent magnetization (M_R) measurement. The ZFC is a process of cooling without *H*-field and then of heating and measuring magnetic moments with 1 T. The FC is the process of cooling with 1 T and then of heating and measuring magnetic moments with 1 T. The M_R measurement is the process of cooling with 7 T and then of heating and measuring magnetic moments without an *H*-field. Magnetizations along *op* depending on magnetic field strength were measured at 2 K, T_{com} –10 K, T_{com} +10 K, T_{com} –10 K, & 300 K. Magnetizations along *ip* depending on magnetic field strength were measured at 2 K, T_N –10 K, & 300 K.

C. M(T) measurement

In Fig.2a for x = 0, op-ZFC/FC characterize magnetism of x = 0 as FM with $T_C = 181.6$ K, the minimum point of $\partial M/\partial T$ (the inset of x = 0). In addition, the $T_C = 181.6$ K corresponds with reported data [37–43]. However, ip-ZFC/FC imply AFM with the Néel temperature $T_N = 177.2$ K, the maximum point in ip-M(T). As a result, op-FM and ip-AFM coexist at 2 K. Due to the coexistence, we shall denote the ground magnetic state of x = 0 as a 'degenerate ground state'.

In Fig.2a for x=0, $op-M_R(T)$ shows a first-order phase transition whose transition temperature is denoted as ' $T_{\rm com}$ '= 149.5 K, the minimum temperature at which $op-M_R$ compensates. The state in $T_{\rm com}$ < T < $T_{\rm C}$ is not FM, for the FM has a second-order phase transition. As we mentioned in the introduction, the unknown state in $T_{\rm com}$ < T < $T_{\rm C}$ has been observed indirectly under a weak H-field [40–43]. Hence, we shall denote the new degenerate excited state in $T_{\rm com}$ < T < $T_{\rm C}$ as a

'metastable state'. The metastability is an adequate terminology, for the state emerges over the firstorder phase transition and under weak *H*-field.

Likewise, x = 0.26 & 0.86 also own the degenerate ground state ($T < T_{\rm com}$) and the metastable state ($T_{\rm com} < T < T_{\rm C}$). Fig.2b shows the transition temperatures with respect to x. Transition temperatures of x = 0 are $T_{\rm C} = 181.6$ K, $T_{\rm N} = 177.2$ K, and $T_{\rm com} = 149.5$ K; those of x = 0.26 are $T_{\rm C} = 172.7$ K, $T_{\rm N} = 166.9$ K, and $T_{\rm com} = 134.7$ K; moreover, those of x = 0.86 are $T_{\rm C} = 150.0$ K, $T_{\rm N} = 141.2$ K, and $T_{\rm com} = 90.2$ K. As $T_{\rm com} = 134.7$ K; moreover, those of $T_{\rm Com} = 134.7$ K; moreo

D. M(H) measurement

As shown in Fig.3a for x = 0, we also measured M(H). op-M(H) were measured at 2 K, $T_{com}-10$ K, $T_{com}+10$ K. As shown in the inset for $T_{com}+10$ K, $T_{com}+10$ K, they do not at $T_{com}+10$ K, $T_{com}+10$ K. As shown in the inset for $T_{com}+10$ K, $T_{com}+10$ K, $T_{com}+10$ K, as shown in the inset for $T_{com}+10$ K, $T_{com}+10$ K, as shown in the inset for $T_{com}+10$ K, $T_{com}+10$ K, as shown in the inset for $T_{com}+10$ K, $T_{com}+10$ K, as shown in the inset for $T_{com}+10$ K, as shown in the inset for

By the way, physical values derived from M(H) suggest other information, such as sample quality (Appendix.B) and variation of exchange-interaction intensity. Even though the Se-substitution rarely affects $op\text{-}M_R(2 \text{ K})$, ~1.02 $\mu_B/f.u.$, the coercivity (H_C) at 2 K decreases from 5000 Oe at x=0 to 2250 Oe at x=0.86 (Fig.3b). Moreover, magnetocrystalline anisotropy energy density (K_u) increases from 0.90(0) MJ/m³ at x=0 to 0.96(4) MJ/m³ at x=0.86 (Fig.3b), where K_u is obtained by

$$K_u = \mu_0 \int (M_{op,initial} - M_{ip}) dH$$
 (2)

Note that K_u of x = 0 is similar to the reported value [41]. Consequently, the Se-substitution reduces H_C and enhances K_u , so the substitution weakens the ferromagnetic exchange interaction at 2 K.

E. Semiclassical magnetic structures

1. Summary for magnetic data

We have found out the magnetic phases of $Co_3Sn_2(S,Se)_2$: the degenerate ground state (*op*-FM + *ip*-AFM), the metastable state (weak *op*-AFM + *ip*-AFM). Also, we have verified that the Se-substitution weakens the ferromagnetic exchange interaction. Here, we shall figure out semiclassical, visualized magnetic structures of the degenerate ground state and the metastable state by using the magnetic symmetries in $Co_3Sn_2(S,Se)_2$ and their experimental constraints. Furthermore, we shall discover mechanisms of how degeneracy and metastability rise.

2. All magnetic structures in $R\overline{3}m$

We shall use group theory to discover all possible magnetic structures. A group of magnetic symmetries is a subgroup of the space group $R\overline{3}m$ due to a relativistic duality between electric field and magnetic field: For example, if a space group has a 3-fold ip-symmetry, then 4-fold magnetic ip-symmetry cannot be allowed. Furthermore, the group of the magnetic symmetries is a normal subgroup of $R\overline{3}m$ (Appendix.C), so suffice to find all normal subgroups of $R\overline{3}m$. Since $R\overline{3}m$ consists of 3-fold ip-rotation (r), parity conjugation (p), and mirror conjugation (m), then $R\overline{3}m$ can be written as the following: For a group identity e and a cyclic group C_n of order n,

$$R\overline{3}m = \langle r, p, m | r^3 = p^2 = m^2 = rpr^{-1}p^{-1} = (rm)^2 = e \rangle \cong C_6 \rtimes C_2 \tag{3}$$

viz., $R\overline{3}m$ is group-isomorphic to the dihedral group of order 12. Since there are exactly 6 normal subgroups of the dihedral group of order 12, then there are 7 possible magnetic structures, including the dihedral group of order 12. Indeed, the trivial group $\langle e \rangle$ has no symmetry, so $\langle e \rangle$ -structure is paramagnetism, the most degenerate magnetic state.

3. Mechanism raising degenerate ground state

Fig.4 is a Hasse diagram of $R\overline{3}m$ normal series and their corresponding magnetic structures. viz., for groups G and G', $G \to G'$ implies that G' is a normal subgroup of G. Note that $\langle r, p, m \rangle$ -structure, satisfying all $R\overline{3}m$ symmetries, only consists of ip-structure, for m-symmetry prohibits op-components (Appendix.D). However, the degenerate ground state and the metastable state have op-structure, so m-symmetry has to be broken at 2 K. In fact, an m-breaking mechanism is antisymmetric superexchange interaction mediated by S/Se atoms. In other words, since S/Se sites are not centers of p-conjugation, then the antisymmetric term of superexchange interaction cannot be canceled out. [45] Thus, antisymmetry superexchange interaction raises op-FM [11]. Indeed, op-FM satisfies r-symmetry and p-symmetry, so the degenerate ground state is $\langle r, p \rangle$ -structure.

4. Mechanism raising metastable state

On the other hand, the metastable state is a substructure of the degenerate ground state, either $\langle p \rangle$ structure or $\langle r \rangle$ -structure. Using a proof of contradiction, we shall verify that the metastable state
violates r-symmetry. Were the metastable state $\langle r \rangle$ -structure, the state would violate p-symmetry. Due
to p-violation, $\langle r \rangle$ -structure possesses an expanded magnetic unit cell along the c-axis (Fig.app5),
called a spin density wave. However, neutron scattering measurements of $Co_3Sn_2S_2$ indicate no spin
density wave [39,46], which contradicts. As a result, the metastable state is not $\langle r \rangle$ -structure but $\langle p \rangle$ structure, an unexpanded op-AFM.

There is an r-violating mechanism which is an expansion of distance (a/2) between Co atoms. In detail, thermal expansion causes a/2-expansion in Co₃Sn layers and brings out an antiferromagnetic exchange interaction, explained by Ruderman-Kittel-Kasuya-Yosida (RKKY) interaction between Co d-orbitals [47–49]. To substantiate the mechanism, we broadened the distance between Co atoms by the Se-substitution. Recall that T_{com} decreases as x increases, which indicates the Se-substitution enhances the antiferromagnetic exchange interaction.

5. Semiclassical magnetic structure of metastable state

Based on p-symmetry and r-violation, we have discovered a semiclassical structure of the metastable state along with op & ip. First, over T_{com} , the antiferromagnetic exchange interaction overcomes the ferromagnetic exchange interaction, so the p-symmetric unexpanded op-AFM emerges. The unexpanded op-AFM consists of upward moments, downward moments, and zero moments. The zero moments are the degeneracy of both the upward moments and the downward moments. In addition, the unexpanded op-AFM seems to be the semiclassical expression of Wannier's degenerate op-AFM [4].

On the other hand, the antiferromagnetic exchange interaction also affects ip-AFM of the metastable state. Note that r-symmetry only allows ip-AFM to possess a positive winding number which is a topological invariant in (pseudo)vector field M_{ip} , given by

(winding number) =
$$\frac{1}{2\pi} \oint M_{ip}$$
 (4)

However, the antiferromagnetic exchange interaction, r-violation, causes a negative winding number that a secondary ip-AFM retains. There is experimental evidence for the negative ip-AFM in the metastable state. First, the secondary precession of zero-field μ SR indicates a new ip-AFM, differing from the positive ip-AFM of the degenerate ground state [39]. Note that the secondary precession overcomes the primary precession near T_{com} . Second, another evidence of negative ip-AFM is a giant skewness of Hall current ($=\sigma_{xy}/\sigma_{xx}$) of $Co_3Sn_2S_2$ near $T_{com}=150$ K [37]. Since there are two ip-AFM of opposite winding numbers, neither are dominant near T_{com} , then a difference between opposite topological invariants maximizes. As a result, because of topological conservation law, the skewness also maximizes near T_{com} [50].

III. CONCLUSION

As shown in Fig.5, we have visualized semiclassically the degenerate magnetic state and the metastable state of Co₃Sn₂(S,Se)₂. Although there are microscopic, partial magnetic fluctuations, we may choose macroscopic, symmetric magnetic backgrounds, guaranteed by the axioms of quantum physics. Our study implicates two scientific significances. First, both good-quality single crystals and their magnetic data are enough to find magnetic structures. Second, we show that Co₃Sn₂(S,Se)₂ is an excellent platform to research electromagnetic properties in degenerate magnetic states. For instance, in a 3-dimensional magnetic structure, a conducting electron is affected by the Aharonov-Bohm effect, described as a virtual magnetic field (or a real-space Berry curvature). Indeed, the virtual magnetic field boosts anomalous Hall conductivity. Likewise, Co-based shandite, Co₃Sn₂(S,Se)₂, is an attractive material group because of its 3-dimensional magnetic structure or its magnetic degeneracy.

Magnetizations of the degenerate magnetic states seem to be complicated, so studying the degenerate magnetic states used to demand various measurements – such as AC susceptibility, magnetic specific heat measurement, μSR, neutron diffraction, and neutron spectrometer [2]. Nevertheless, magnetization suggests two essential clues to finding magnetic structures: (1) the existence of degeneracy and (2) constraint for the number of possible magnetic structures. These are our new paradigm to analyze magnetizations of the degenerate magnetic states.

Reference

- [1] F. Alet, A. M. Walczak, and M. P. A. Fisher, *Exotic Quantum Phases and Phase Transitions in Correlated Matter*, Phys. A Stat. Mech. Its Appl. **369**, 122 (2006).
- [2] L. Balents, Spin Liquids in Frustrated Magnets, Nature 464, 199 (2010).
- [3] X. G. Wen, *Quantum Orders and Symmetric Spin Liquids*, Phys. Rev. B Condens. Matter Mater. Phys. **65**, 1 (2002).
- [4] G. H. Wannier, *The Triangular Ising Net*, Phys. Rev. **79**, 357 (1950).
- [5] S. T. Bramwell and M. J. P. Gingras, *Spin Ice State in Frustrated Magnetic Pyrochlore Materials*, Science (80-.). **294**, 1495 (2001).
- [6] A. P. Ramirez, A. Hayashi, R. J. Cava, R. Siddharthan, and B. S. Shastry, *Zero-Point Entropy in "Spin Ice,"* Nature **399**, 333 (1999).
- [7] Y. Taguchi, Y. Oohara, H. Yoshizawa, N. Nagaosa, and Y. Tokura, *Spin Chirality, Berry Phase, and Anomalous Hall Effect in a Frustrated Ferromagnet*, Science (80-.). **291**, 2573 (2001).
- [8] S. T. Bramwell and M. J. Harris, *Frustration in Ising-Type Spin Models on the Pyrochlore Lattice*, J. Phys. Condens. Matter **10**, (1998).
- [9] S. Sachdev, *Triangular-Lattice Heisenberg Antiferromagnets: Ordering from Quantum Fiuctuations*, Phys. Rev. B **45**, 377 (1992).
- [10] R. Coldea, D. A. Tennant, A. M. Tsvelik, and Z. Tylczynski, *Experimental Realization of a 2D Fractional Quantum Spin Liquid*, Phys. Rev. Lett. **86**, 1335 (2001).
- [11] M. Elhajal, B. Canals, and C. Lacroix, Symmetry Breaking Due to Dzyaloshinsky-Moriya Interactions in the Kagomé Lattice, Phys. Rev. B Condens. Matter Mater. Phys. 66, 1 (2002).
- [12] S. V. Isakov, S. Wessel, R. G. Melko, K. Sengupta, and Y. B. Kim, *Hard-Core Bosons on the Kagome Lattice: Valence-Bond Solids and Their Quantum Melting*, Phys. Rev. Lett. **97**, 6 (2006).
- [13] K. Ohgushi, S. Murakami, and N. Nagaosa, *Spin Anisotropy and Quantum Hall Effect in the Kagomé Lattice: Chiral Spin State Based on a Ferromagnet*, Phys. Rev. B Condens. Matter Mater. Phys. **62**, 6065 (2000).
- [14] K. Morita, M. Kishimoto, and T. Tohyama, *Ground-State Phase Diagram of the Kitaev-Heisenberg Model on a Kagome Lattice*, Phys. Rev. B **94**, 1 (2018).
- [15] P. Sindzingre and C. Lhuillier, *Low-Energy Excitations of the Kagomé Antiferromagnet and the Spin-Gap Issue*, Europhys. Lett. **88**, (2009).
- [16] R. J. McQueeney, M. Yethiraj, S. Chang, W. Montfrooij, T. G. Perring, J. M. Honig, and P. Metcalf, *Zener Double Exchange from Local Valence Fluctuations in Magnetite*, Phys. Rev. Lett. **99**, 1 (2007).
- [17] J. S. Helton, N. P. Butch, D. M. Pajerowski, S. N. Barilo, and J. W. Lynn, *Three-Dimensional Magnetism and the Dzyaloshinskii-Moriya Interaction in S* = 3 / 2 Kagome Staircase Co 3 V 2 O 8, 1 (2020).
- [18] P. Park, J. Oh, K. Uhlířová, J. Jackson, A. Deák, L. Szunyogh, K. H. Lee, H. Cho, H. L. Kim, H. C. Walker, D. Adroja, V. Sechovský, and J. G. Park, *Magnetic Excitations in Non-Collinear Antiferromagnetic Weyl Semimetal Mn3Sn*, Npj Quantum Mater. **3**, (2018).

- [19] S. H. Do, S. Y. Park, J. Yoshitake, J. Nasu, Y. Motome, Y. S. Kwon, D. T. Adroja, D. J. Voneshen, K. Kim, T. H. Jang, J. H. Park, K. Y. Choi, and S. Ji, *Majorana Fermions in the Kitaev Quantum Spin System α-RuCl 3*, Nat. Phys. **13**, 1079 (2017).
- [20] Y. L. Lin and F. Nori, *Quantum Interference on the Kagome Lattice*, Phys. Rev. B **50**, 15953 (1994).
- [21] L. Ye, M. Kang, J. Liu, F. Von Cube, C. R. Wicker, T. Suzuki, C. Jozwiak, A. Bostwick, E. Rotenberg, D. C. Bell, L. Fu, R. Comin, and J. G. Checkelsky, *Massive Dirac Fermions in a Ferromagnetic Kagome Metal*, Nature **555**, 638 (2018).
- [22] L. A. Fenner, A. A. Dee, and A. S. Wills, *Non-Collinearity and Spin Frustration in the Itinerant Kagome Ferromagnet Fe3Sn2*, J. Phys. Condens. Matter **21**, (2009).
- [23] M. Kang, S. Fang, L. Ye, H. C. Po, J. Denlinger, C. Jozwiak, A. Bostwick, E. Rotenberg, E. Kaxiras, J. G. Checkelsky, and R. Comin, *Topological Flat Bands in Frustrated Kagome Lattice CoSn*, Nat. Commun. 11, 1 (2020).
- [24] M. Kang, L. Ye, S. Fang, J. S. You, A. Levitan, M. Han, J. I. Facio, C. Jozwiak, A. Bostwick, E. Rotenberg, M. K. Chan, R. D. McDonald, D. Graf, K. Kaznatcheev, E. Vescovo, D. C. Bell, E. Kaxiras, J. van den Brink, M. Richter, M. Prasad Ghimire, J. G. Checkelsky, and R. Comin, *Dirac Fermions and Flat Bands in the Ideal Kagome Metal FeSn*, Nat. Mater. 19, 163 (2020).
- [25] K. Kuroda, T. Tomita, M. T. Suzuki, C. Bareille, A. A. Nugroho, P. Goswami, M. Ochi, M. Ikhlas, M. Nakayama, S. Akebi, R. Noguchi, R. Ishii, N. Inami, K. Ono, H. Kumigashira, A. Varykhalov, T. Muro, T. Koretsune, R. Arita, S. Shin, T. Kondo, and S. Nakatsuji, Evidence for Magnetic Weyl Fermions in a Correlated Metal, Nat. Mater. 16, 1090 (2017).
- [26] M. P. Ghimire, J. I. Facio, J.-S. You, L. Ye, J. G. Checkelsky, S. Fang, E. Kaxiras, M. Richter, and J. van den Brink, *Creating Weyl Nodes and Controlling Their Energy by Magnetization Rotation*, Phys. Rev. Res. 1, 1 (2019).
- [27] L. Jiao, Q. Xu, Y. Cheon, Y. Sun, C. Felser, E. Liu, and S. Wirth, Signatures for Half-Metallicity and Nontrivial Surface States in the Kagome Lattice Weyl Semimetal Co3Sn2 S2, Phys. Rev. B 99, 1 (2019).
- [28] D. F. Liu, A. J. Liang, E. K. Liu, Q. N. Xu, Y. W. Li, C. Chen, D. Pei, W. J. Shi, S. K. Mo, P. Dudin, T. Kim, C. Cacho, G. Li, Y. Sun, L. X. Yang, Z. K. Liu, S. S. P. Parkin, C. Felser, and Y. L. Chen, *Magnetic Weyl Semimetal Phase in a Kagomé Crystal*, Science (80-.). 365, 1282 (2019).
- [29] Q. Xu, E. Liu, W. Shi, L. Muechler, J. Gayles, C. Felser, and Y. Sun, *Topological Surface Fermi Arcs in the Magnetic Weyl Semimetal Co3Sn2 S2*, Phys. Rev. B **97**, 1 (2018).
- [30] R. Yang, T. Zhang, L. Zhou, Y. Dai, Z. Liao, H. Weng, and X. Qiu, *Magnetization-Induced Band Shift in Ferromagnetic Weyl Semimetal Co3Sn2 S2*, Phys. Rev. Lett. **124**, 77403 (2020).
- [31] Shama, R. K. Gopal, and Y. Singh, *Observation of Planar Hall Effect in the Ferromagnetic Weyl Semimetal Co3Sn2S2*, J. Magn. Magn. Mater. **502**, 166547 (2020).
- [32] S. Y. Yang, J. Noky, J. Gayles, F. K. Dejene, Y. Sun, M. Dörr, Y. Skourski, C. Felser, M. N. Ali, E. Liu, and S. S. P. Parkin, *Field-Modulated Anomalous Hall Conductivity and Planar Hall Effect in Co3Sn2S2 Nanoflakes*, Nano Lett. **20**, 7860 (2020).
- [33] O. O. Shvetsov, V. D. Esin, Y. S. Barash, A. V. Timonina, N. N. Kolesnikov, and E. V. Deviatov, *Lateral Josephson Effect on the Surface of the Magnetic Weyl Semimetal*

- Co3Sn2 S2, Phys. Rev. B 101, 1 (2020).
- [34] V. Nagpal and S. Patnaik, *Breakdown of Ohm's Law and Nontrivial Berry Phase in Magnetic Weyl Semimetal Co3Sn2S2*, J. Phys. Condens. Matter **32**, (2020).
- [35] Y. Xu, J. Zhao, C. Yi, Q. Wang, Q. Yin, Y. Wang, X. Hu, L. Wang, E. Liu, G. Xu, L. Lu, A. A. Soluyanov, H. Lei, Y. Shi, J. Luo, and Z. G. Chen, *Electronic Correlations and Flattened Band in Magnetic Weyl Semimetal Candidate Co3Sn2S2*, Nat. Commun. 11, (2020).
- [36] J. X. Yin, S. S. Zhang, G. Chang, Q. Wang, S. S. Tsirkin, Z. Guguchia, B. Lian, H. Zhou, K. Jiang, I. Belopolski, N. Shumiya, D. Multer, M. Litskevich, T. A. Cochran, H. Lin, Z. Wang, T. Neupert, S. Jia, H. Lei, and M. Z. Hasan, Negative Flat Band Magnetism in a Spin-Orbit-Coupled Correlated Kagome Magnet, Nat. Phys. 15, 443 (2019).
- [37] E. Liu, Y. Sun, N. Kumar, L. Muechler, A. Sun, L. Jiao, S. Y. Yang, D. Liu, A. Liang, Q. Xu, J. Kroder, V. Süß, H. Borrmann, C. Shekhar, Z. Wang, C. Xi, W. Wang, W. Schnelle, S. Wirth, Y. Chen, S. T. B. Goennenwein, and C. Felser, *Giant Anomalous Hall Effect in a Ferromagnetic Kagome-Lattice Semimetal*, Nat. Phys. 14, 1125 (2018).
- [38] Q. Wang, Y. Xu, R. Lou, Z. Liu, M. Li, Y. Huang, D. Shen, H. Weng, S. Wang, and H. Lei, Large Intrinsic Anomalous Hall Effect in Half-Metallic Ferromagnet Co3Sn2S2 with Magnetic Weyl Fermions, Nat. Commun. 9, 1 (2018).
- [39] Z. Guguchia, J. A. T. Verezhak, D. J. Gawryluk, S. S. Tsirkin, J. X. Yin, I. Belopolski, H. Zhou, G. Simutis, S. S. Zhang, T. A. Cochran, G. Chang, E. Pomjakushina, L. Keller, Z. Skrzeczkowska, Q. Wang, H. C. Lei, R. Khasanov, A. Amato, S. Jia, T. Neupert, H. Luetkens, and M. Z. Hasan, *Tunable Anomalous Hall Conductivity through Volume-Wise Magnetic Competition in a Topological Kagome Magnet*, Nat. Commun. 11, 1 (2020).
- [40] M. A. Kassem, Y. Tabata, T. Waki, and H. Nakamura, *Low-Field Anomalous Magnetic Phase in the Kagome-Lattice Shandite C O3 S N2 S2*, Phys. Rev. B **96**, 2 (2017).
- [41] J. Shen, Q. Zeng, S. Zhang, W. Tong, L. Ling, C. Xi, Z. Wang, E. Liu, W. Wang, G. Wu, and B. Shen, *On the Anisotropies of Magnetization and Electronic Transport of Magnetic Weyl Semimetal Co3Sn2S2*, Appl. Phys. Lett. **115**, (2019).
- [42] H. C. Wu, P. J. Sun, D. J. Hsieh, H. J. Chen, D. C. Kakarla, L. Z. Deng, C. W. Chu, and H. D. Yang, *Observation of Skyrmion-like Magnetism in Magnetic Weyl Semimetal Co3Sn2S2*, Mater. Today Phys. **12**, (2020).
- [43] E. Lachman, R. A. Murphy, N. Maksimovic, R. Kealhofer, S. Haley, R. D. McDonald, J. R. Long, and J. G. Analytis, *Exchange Biased Anomalous Hall Effect Driven by Frustration in a Magnetic Kagome Lattice*, Nat. Commun. 11, 1 (2020).
- [44] R. Weihrich, W. Yan, J. Rothballer, P. Peter, S. M. Rommel, S. Haumann, F. Winter, C. Schwickert, and R. Pöttgen, *Tuneable Anisotropy and Magnetism in Sn2Co3S2-XSex-Probed by 119Sn Möβbauer Spectroscopy and DFT Studies*, Dalt. Trans. **44**, 15855 (2015).
- [45] T. Moriya, Anisotropic Superexchange Interaction and Weak Ferromagnetism, Phys. Rev. **120**, 91 (1960).
- [46] P. Vaqueiro and G. G. Sobany, A Powder Neutron Diffraction Study of the Metallic Ferromagnet Co3Sn2S2, Solid State Sci. 11, 513 (2009).
- [47] T. Kasuya, A Theory of Metallic Ferro- and Antiferromagnetism on Zener's Model, Prog. Theor. Phys. 16, 45 (1956).

- [48] K. Yosida, Magnetic Properties of Cu-Mn Alloys, Phys. Rev. 106, 893 (1957).
- [49] M. A. Ruderman and C. Kittel, *Indirect Exchange Coupling of Nuclear Magnetic Moments by Conduction Electrons*, Phys. Rev. **96**, 99 (1954).
- [50] N. Nagaosa, J. Sinova, S. Onoda, A. H. MacDonald, and N. P. Ong, *Anomalous Hall Effect*, Rev. Mod. Phys. **82**, 1539 (2010).

APPENDIX A

We shall prove that substituted samples are said to be translationally symmetric. In Fig.app3, the $(20\overline{2}4)$ peak of x = 0 is isolated and non-overlapped. While, the peaks $(20\overline{2}4)$ of x = 0.26 & 0.86 are shifted to lower angle and split into two convoluted peaks. We have deconvoluted each of the peaks by using the Pearson type VII distribution p(x).

$$p(x) = \frac{1}{\alpha B \left(m - \frac{1}{2}, \frac{1}{2}\right)} \left[1 + \left(\frac{x - \lambda}{\alpha}\right)^2\right]^{-m}$$
 (a1)

For each x, the lower peak (red) is the $(20\overline{2}4)$ reflection of $Co_3Sn_2Se_2$, and the higher peak (blue) is the $(20\overline{2}4)$ reflection of $Co_3Sn_2S_2$, for the mean distance of the red peak is broader than that of the blue peak. First of all, recall that emerging XRD reflection requires translational symmetry. Consequently, the existence of red & blue peaks indicates the translational symmetry of x = 0.26 & 0.86.

APPENDIX B

Sample quality is how translationally symmetric a crystal is. The sample quality is essential to analyze magnetic properties: If the sample quality is poor, then we cannot determine whether degenerate magnetism or amorphous magnetism. Here, there are three criteria for sample quality derived from M(H): (1) the linearity of an initial curve, (2) a coercivity (H_C), and (3) a squareness of M(H), M(0 T)/M(7 T).

Fig.app4 displays op-M(2 K, H) of x = 0, 0.26, & 0.86 (left) and M(2 K, H) of a pristine powder (right). The pristine powder sample lacks translational symmetry, so it represents a poor-quality sample. First, the initial curves of op-M(2 K, H) of x = 0, 0.26, & 0.86 are linear, which indicates a few magnetic domains in samples. In other words, were there a lot of magnetic domains in samples, then the initial curves would be non-linear, well known for Rayleigh law. Second, the coercivity H_C is also a standard for the sample quality. x = 0 has $H_C = 5000$ Oe at 2 K, yet it is much larger than reported H_C (500~800 Oe)¹⁻⁷. In fact, our samples have better quality, since the pristine powder has

 $H_{\rm C}$ = 200 Oe. Finally, a squareness ratio of hysteresis, $M(0~{\rm T})/M(7~{\rm T})$, is also one of the criteria for the sample quality. All single-crystalline samples have a squareness ratio of ~98%, yet the pristine powder has a 58% squareness ratio given by

$$\frac{M(0 \text{ T})}{M(7 \text{ T})} \times 100 \% = \frac{0.55 \ \mu_{\text{B}}/\text{f.u.}}{0.95 \ \mu_{\text{B}}/\text{f.u.}} \times 100 \% = 58 \%$$
 (a2)

Hence, the higher the squareness is, the better the sample quality is. Consequently, it is guaranteed that our samples have good quality. *i.e.*, x = 0, 0.26, & 0.86 are much translationally symmetric.

APPENDIX C

Here, we shall prove that a group of magnetic symmetries is a normal subgroup of a space group. Since we have verified that the group of magnetic symmetries is a subgroup of the space group, suffice to show that it is also the normal subgroup.

Definition: A subgroup N of a group G is said to be a 'normal subgroup' of G provided that, for any g in G and n in N, there is n' in N given by

$$n'g = gn (a3)$$

Definition: For a magnetization M and transformation g in a space group G, M is said to be g-symmetric if M is invariant under a g-conjugation:

$$\det(g) g \circ M \circ g^{-1} = M, \tag{a4}$$

where the determinant (± 1) is required due to the pseudovector field M.

Theorem: Given a space group G and its subgroup N, let a magnetization M be an N-structure, satisfying all conjugations in N. Then N is a normal group.

pf) Take any transformation g in G. Since g-conjugated M is also N-structure, the following holds:

$$\det(ng)\,ng\circ M\circ(ng)^{-1}=\det(n)\det(g)\,n\circ(g\circ M\circ g^{-1})\circ n^{-1}=\det(g)\,g\circ M\circ g^{-1} \qquad (a5)$$

Since M is N-structure, we may choose n' in N satisfying det(n')=det(n). Hence,

$$\det(g) \ g \circ M \circ g^{-1} = \det(g) \det(n') \ g \circ (n' \circ M \circ {n'}^{-1}) \circ g^{-1} = \det(gn') \ gn' \circ M \circ (gn')^{-1}$$
 (a6)

As a result,

$$\det(ng) \, ng \circ M \circ (ng)^{-1} = \det(gn') \, gn' \circ M \circ (gn')^{-1} \tag{a7}$$

i.e., *ng*=*gn*′.**■**

APPENDIX D

Proposition: *m*-symmetry prohibits *op*-components.

proof) Let m-symmetry holds. Observe that each Co atom contains at least one mirror plane, so that

$$M \circ m^{-1} = M \tag{a8}$$

Also, all mirror planes contain the c-axis. Given $M^c\hat{c}$, c-axis component of magnetization, the mirror conjugation is written as follow:

$$M^c \hat{c} = \det(m) \, m \circ (M^c \hat{c}) \circ m^{-1} = (-1) m \circ (M^c \hat{c}) = (-1) (M^c \hat{c})$$
 (a9)

 $\therefore M^c = 0 \blacksquare$

Acknowledgements

This work was supported by the National Research Foundation of Korea (NRF) grant funded by the Korean government (MEST) (Nos. 2020R1A2C3008044 and 2016M3A7B4910400).

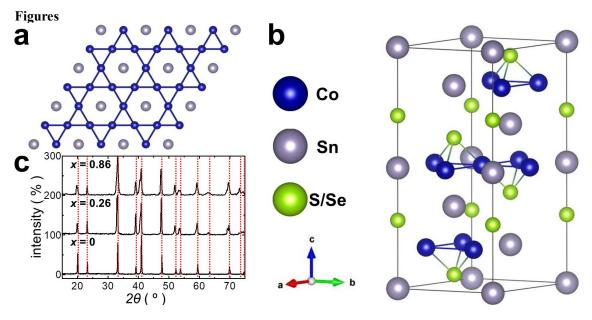


FIG. 1. Crystal structure of $Co_3Sn_2(S,Se)_2$ (a) Trihexagonal lattice, well-known as a kagomé lattice, consists of corner-sharing equilateral triangles. (b) The crystal structure ($R \ \bar{3} \ m$, no.166) of $Co_3Sn_2(S,Se)_2$ in terms of the hexagonal Bravais lattice. $Co_3Sn_2(S,Se)_2$ contains 2-dimensional $Co_3Sn_2(S,Se)_2$ and Se atoms: trihexagonal Co-sublattices. The crystal structure satisfies three symmetries: 3-fold in-plane rotational symmetry, parity symmetry, and mirror symmetry. (c) Powder XRD of crushed $Co_3Sn_2S_{2-x}Se_x$ single crystals, x = 0, 0.26 & 0.86. Red dashed lines are peak positions of powder XRD for x = 0. The samples of x = 0.26 & 0.86 have similar peak positions with respect to x = 0.

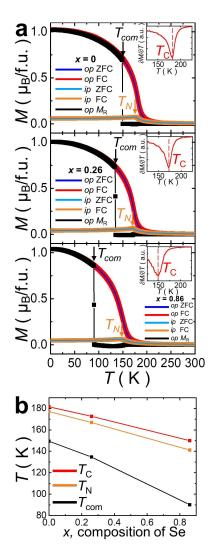


FIG. 2. Magnetization depending on temperature of $Co_3Sn_2S_{2-x}Se_x$ (a) For x = 0, 0.26, & 0.86, M(T) of $Co_3Sn_2S_{2-x}Se_x$. op-ZFC (blue) and op-FC (red) with 1 T field have the same values, and they indicate ferromagnetism. The insets are the partial derivatives of op-FC with respect to T, so the minimum points of the insets are the Curie temperatures T_C : 181.6 K, 172.7 K, & 150.0 K of x = 0, 0.26 & 0.86, respectively. ip-ZFC (celeste) and ip-FC (orange) with 1 T field also have the same values, and they imply antiferromegnetism. The maximum points of ip-M(T) are said to be Néel temperatures T_N : 177.2 K, 166.9 K, & 141.2 K of x = 0, 0.26 & 0.86, respectively. op- M_R (black) are remanent magnetization depending on temperature. Each op- M_R has a first-order phase transition T_{com} : 149.5 K, 134.7 K, & 90.2 K of x = 0, 0.26 & 0.86, respectively. (b) As x increases, transition temperatures, T_C , T_N & T_{com} decease.

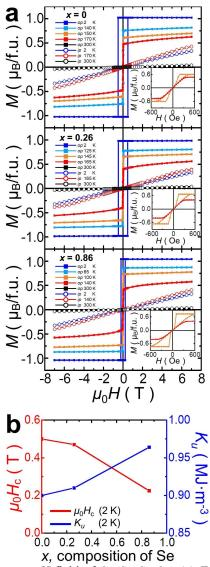


FIG. 3. Magnetization depending on H-field of $Co_3Sn_2S_{2.x}Se_x$ (a) For x = 0, 0.26, & 0.86, M(H) of $Co_3Sn_2S_{2.x}Se_x$. For each x, op-M(H) at T=2 K (blue) & $T_{com}-10$ K (celeste) indicate FM, yet op-M(H) at $T_{com}+10$ K (orange) & T_C-10 K (red) do not. Each of the insets is op-M(H) at $T_{com}+10$ K & T_C-10 K up to \pm 600 Oe. They possess neither remanent magnetizations nor coercivities. For each x, ip-M(H) at T=2 K (blue) and T_C-10 K (red) implicate AFM below T_N . For every x, both op-M(H) and ip-M(H) at 300 K (black) have the same values, so they imply paramagnetism. (b) Coercivities μ_0H_C (red) and magneto-crystalline anisotropy energy densities K_u (blue) at 2 K. x = 0, 0.26 & 0.86 have H_C : 5000 Oe, 4700 Oe, & 22550 Oe, respectively. x = 0, 0.26 & 0.86 have K_u : 9.0(0) MJ·m⁻³, 9.1(0) MJ·m⁻³, & 9.6(4) MJ·m⁻³, respectively. As x increases, μ_0H_C decreases, while K_u increases.

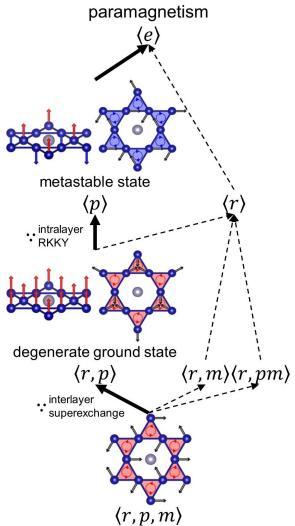


FIG. 4. Hasse diagram of $R\overline{3}m$ normal series. For groups G and G', $G \to G'$ is defined as G' is a normal subgroup of $G: G \rhd G'$. $\langle r, p, m \rangle$ -structure satisfying all symmetries of $R\overline{3}m$ only consists of ip-AFM with a positive winding number. Hence, neither the degenerate ground state nor the metastable state is $\langle r, p, m \rangle$ -structure. Meanwhile, op-FM satisfies r-symmetry and p-symmetry, so the degenerate ground state is $\langle r, p \rangle$ -structure. An unexpended op-AFM holds only p-symmetry. The unexpended op-AFM is composed of upward moments (red), downward moments (blue), and zero moments. As a result, the metastable state is $\langle p \rangle$ -structure. Due to r-violation, ip-AFM of the metastable state owns a negative winding number. At last, paramagnetism holds no symmetry, so it is $\langle e \rangle$ -structure.

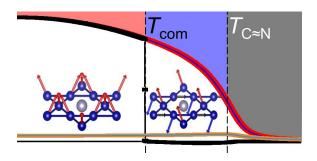


FIG. 5. Magnetic phase diagram of $Co_3Sn_2(S,Se)_2$. Semiclassical 3-dimensional magnetic structures of the degenerate ground state (op-FM + positive ip-AFM) and the metastable state (weak op-AFM + negative ip-AFM).




FIG. app1. A single crystal of Co₃Sn₂(S,Se)₂. The shining cleaved surface is an *ab*-plane.

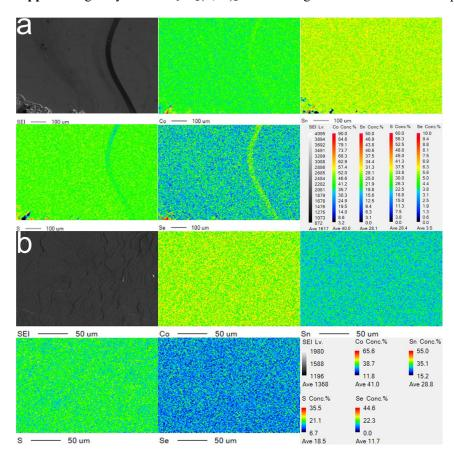


FIG. app2. FE-EPMA mapping data of (a) x = 0.26 & (b) x = 0.86

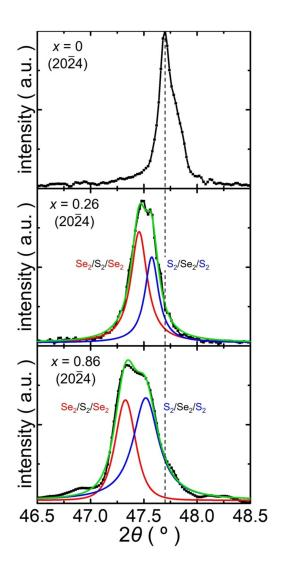


FIG. app3. (20 $\overline{2}4$) peaks of x = 0, 0.26, & 0.86. For each x=0.26 & 0.86, (20 $\overline{2}4$) peaks of are deconvoluted into a lower peak (red) and a higher peak (blue). For each x, the lower peak is the (20 $\overline{2}4$) reflection of $Co_3Sn_2Se_2$, and the higher peak is the (20 $\overline{2}4$) reflection of $Co_3Sn_2Se_2$, and the higher peak is the (20 $\overline{2}4$) reflection of $Co_3Sn_2Se_2$.

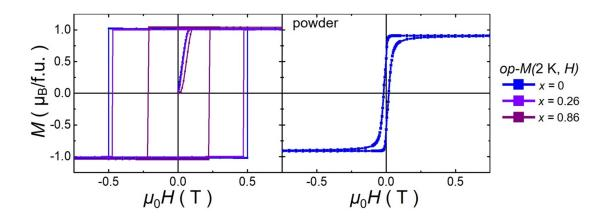


FIG. app4. At 2 K, op-M(H) of x = 0, 0.26, & 0.86 (left) and M(H) of pristine powder (right). Initial curves of M(H) are upward curves, starting at the origin (H,M) = (0,0).

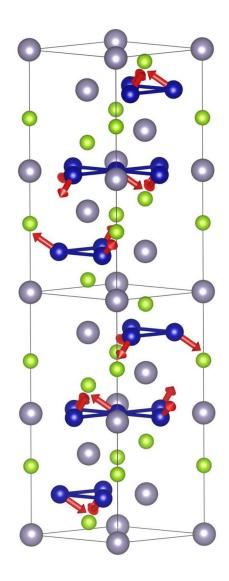


FIG. app5. $\langle r \rangle$ -structure satisfies weak *op*-AFM and positive *ip*-AFM. Due to *p*-violation, magnetic moments of *p*-conjugation pairs are distinct. Hence the magnetic unit cell of $\langle r \rangle$ -structure is expanded along the *c*-axis: $\langle r \rangle$ -structure is a spin density wave. $\langle r \rangle$ -structure only possesses a positive winding number, which disagrees with an existence of a secondary *ip*-AFM