Constraints on ultra-low-frequency gravitational waves from an eccentric supermassive black hole binary

Tomonosuke Kikunaga, ^{1★} Shinnosuke Hisano Hiroki Kumamoto, ¹ and Keitaro Takahashi ^{1,2,3}

¹Kumamoto University, Graduate School of Science and Technology, Kumamoto, 860-8555, Japan

Accepted XXX. Received YYY; in original form ZZZ

ABSTRACT

Milli-second pulsars with highly stable periods can be considered as very precise clocks and can be used for pulsar timing array (PTA) which attempts to detect nanoheltz gravitational waves (GWs) directly. Main sources of nanoheltz GWs are supermassive black hole (SMBH) binaries which have sub-pc-scale orbits. On the other hand, a SMBH binary which is in an earlier phase and has pc-scale orbit emits ultra-low-frequency ($\leq 10^{-9}$ Hz) GWs cannot be detected with the conventional methodology of PTA. Such binaries tend to obtain high eccentricity, possibly ~ 0.9 . In this paper, we develop a formalism for extending constraints on GW amplitudes from single sources obtained by PTA toward ultra-low frequencies considering the waveform expected from an eccentric SMBH binary. GWs from an eccentric binaries are contributed from higher harmonics and, therefore, have a different waveform those from a circular binary. Furthermore, we apply our formalism to several hypothetical SMBH binaries at the center of nearby galaxies, including M87, using the constraints from NANOGrav's 11-year data set. For a hypothetical SMBH binary at the center of M87, the typical upper limit on the mass ratio is 0.16 for eccentricity of 0.9 and semi-major axis of a=1 pc, assuming the binary phase to be the pericenter.

Key words: gravitational waves – pulsar

1 INTRODUCTION

Milli-second pulsars (MSPs) with very stable periods can be used as precise clocks. If gravitational waves (GWs) exist in the space between the earth and pulsars, the arrival time of pulses is changed. With this effect, we can detect low-frequency GWs (10⁻⁹ - 10⁻⁶ Hz) and this method is called pulsar timing array (PTA) (Foster & Backer 1990). So far, three PTA experiments have been conducting long-term observations of MSPs: the Parkes PTA in Australia (Manchester et al. 2013), the European PTA (Kramer & Champion 2013), and NANOGrav in North America (McLaughlin 2013). Further, Chinese PTA (Lee 2016) and Indian PTA (Joshi et al. 2018) have started in recent years.

One of the major GW sources in the frequency range of PTA is supermassive black hole (SMBH) binaries in the late stage of the evolution with sub-pc scale orbital radii. NANOGrav have released 11 years of pulsar observation data (Arzoumanian et al. 2018) and searched GWs from an individual source (Aggarwal et al. 2019). Although they could not find GWs in their 11-year data set they placed 95% upper limits on GWs amplitude and a chirp mass of a hypothetical SMBH binary in the Virgo Cluster. Recently, they also put limits on mass of SMBH binary in nearby massive galaxies (Arzoumanian et al. 2021).

On the other hand, binaries in the early stage of the evolution interact efficiently with the environmental gas and stars and their orbital radii are reduced rapidly. However, when the orbital radius

* E-mail: amqmysuto@gmail.com

becomes a few pc, the interaction becomes weak and the orbital radius shrink only through GW emission. GW emission at this stage is not efficient and the expected merger time exceeds the Hubble time (Lodato et al. 2009; Milosavljević & Merritt 2001). This is called "the final parsec problem". Therefore, to understand the evolution of SMBH binaries, it is important to detect GWs from binaries at this stage. However, such GWs have sub-nHz frequencies and are out of the sensitivity range of the conventional PTA method.

In our previous work (Yonemaru et al. 2016), we proposed a new detection method for these ultra-low-frequency GWs from a single source. The method utilizes the fact that the spin-down rate of MSPs is biased by ultra-low-frequency GWs and it was shown that the time derivative of GW amplitude is constrained from the statistics of spatial pattern of pulsar spin-down rates in the sky. Then we evaluated the sensitivity with Monte-Carlo simulations (Yonemaru et al. 2018; Hisano et al. 2019) and put constraints on GWs from the Galactic Center and M87 as $\dot{h} < 6.2 \times 10^{-18} \, \mathrm{sec}^{-1}$ and $\dot{h} < 8.1 \times 10^{-18} \, \mathrm{sec}^{-1}$, respectively, for $f_{\mathrm{GW}} = 1/(1000 \, \mathrm{year})$ (Kumamoto et al. 2019), where h is the GW amplitude and the dot represents the time derivative.

On the other hand, in Moore et al. (2015) (hereafter MCJ15), they extended the sensitivity curve of PTAs toward lower frequencies in a different way. They considered the Taylor expansion of GW waveform in low-frequency limit and proposed to extract the GW amplitude from the third and higher order terms, while terms below the second-order are absorbed by pulsar parameters. Then, signal-to-noise ratio of GWs in lower frequencies were calculated. As a result,

²Kumamoto University, International Research Organization for Advanced Science and Technology, Kumamoto, 860-8555, Japan

³National Astronomical Observatory of Japan, 2-21-1 Osawa, Mitaka, Tokyo 181-8588, Japan

the sensitivity curve of GWs was shown to be proportional to f^{-2} at lower frequencies.

A critical assumption in MCJ15 is that an SMBH binary has a circular orbit. Therefore, their method is not applicable to binaries with eccentric orbits because GWs from an eccentric binary include higher harmonics and, therefore, have a very different waveform compared to that of GWs from a circular binary (Peters & Mathews 1963). In fact, it has been shown by numerical simulations that pcscale SMBH binaries tend to obtain high eccentricity (typically e =0.9 for mass ratio $q \sim 10^{-3}$) via interaction with their environment (Sesana 2010). Thus, it is important to probe sub-nHz GWs from not only circular binaries but eccentric binaries. In this paper, we propose a method which is applicable to eccentric SMBH binaries extending the formalism of MCJ15.

The structure of this paper is following. In section 2, we briefly review the Kepler problem and analytical solution of GWs from an eccentric binary. Then, upper limits on eccentric GWs amplitude are derived expanding the MCJ15's method in section 3. In section 4, we apply our formalism to several possible SMBH binaries in nearby galaxies and derive limits on binary parameters. Finally, our results are summarized in section 5. For the rest of this paper we set c = G = 1, unless otherwise specified.

2 ECCENTRIC GRAVITATIONAL WAVEFORM

2.1 Eccentric SMBH binary

Let us consider an eccentric binary system consisting of masses m_1 and m_2 ($m_1 > m_2$), reiterating some of the notation and formalism of Yunes et al. (2009) and Taylor et al. (2016). Such a system is wellknown as the Kepler problem. Considering a coordinate system with a total mass M_{tot} as the center of mass, the binary system can be described as

$$r = a(1 - e\cos u),\tag{1}$$

$$\omega(t - t_0) = l = u - e \sin u,\tag{2}$$

$$\Phi - \Phi_0 = 2 \arctan \left[\left(\frac{1+e}{1-e} \right)^{1/2} \tan \frac{u}{2} \right], \tag{3}$$

$$\omega = 2\pi f = 2\pi \sqrt{\frac{M_{\text{tot}}}{a^3}},\tag{4}$$

where r is the distance from m_1 to m_2 , a is the semi-major axis of the orbit, e is the orbital eccentricity, u is the eccentric anomaly, ω is the average angular frequency, $l = \omega t + l_0 = 2\pi f t + l_0$ is the mean anomaly, Φ is the orbital phase, and $\Phi_0 = \Phi(0)$. In order to express Φ as the function of time, we use the first Bessel function J_n and we

$$\cos \Phi = -e + \frac{2}{e} (1 - e^2) \sum_{n=1}^{\infty} J_n(ne) \cos(nl), \tag{5}$$

$$\sin \Phi = (1 - e^2)^{1/2} \sum_{n=1}^{\infty} [J_{n-1}(ne) - J_{n+1}(ne)] \sin(nl).$$
 (6)

2.2 GW waveform

Imposing the transverse-traceless gauge (TT gauge), the GW tensor can be expressed as a superposition of two polarization modes and given by,

$$h_{ij}(t,\hat{\Omega}) = h_{+}(t)e_{ij}^{+}(\hat{\Omega}) + h_{\times}(t)e_{ij}^{\times}(\hat{\Omega}),$$
 (7)

where $\hat{\Omega}$ is the direction of GW propagation, and $e_{ii}^{+,\times}$ are polarization tensors. If a SMBH binary has non-zero eccentricity, GWs emitted from it have higher harmonics components and the amplitude of two polarization modes is as follows:

$$h_{+}(t) = h_0 \sum_{n} -\left(1 + \cos^2 \iota\right) \left[a_n(t)\cos(2\gamma) - b_n(t)\sin(2\gamma)\right]$$

$$+\left(1-\cos^2\iota\right)c_n(t),\tag{8}$$

$$h_{\times}(t) = h_0 \sum_{n} 2 \cos \iota \left[b_n(t) \cos(2\gamma) + a_n(t) \sin(2\gamma) \right], \tag{9}$$

$$h_0 = \frac{2m_1 m_2}{Da},\tag{10}$$

$$a_n(t) = x_{a_n}(e)\cos[nl(t)], \tag{11}$$

$$b_n(t) = x_{b_n}(e)\sin[nl(t)], \tag{12}$$

$$c_n(t) = x_{c_n}(e) \cos[nl(t)], \tag{13}$$

$$x_{a_n}(e) = -\frac{n}{2} \left[J_{n-2}(ne) - 2eJ_{n-1}(ne) + \frac{2}{n}J_n(ne) \right]$$

$$+2eJ_{n+1}(ne) - J_{n+2}(ne)$$
, (14)

$$x_{b_n}(e) = -\frac{n}{2}\sqrt{1 - e^2} \left[J_{n-2}(ne) - 2J_n(ne) + J_{n+2}(ne) \right], \tag{15}$$

$$x_{C_n}(e) = J_n(ne). (16)$$

Here, m_1 and m_2 are the mass of the main SMBH and second BH, respectively, D is the distance from the Earth to the source, ι is the orbital inclination, and γ is the azimuthal angle measuring the direction of pericenter. In the case of a circular binary, i.e. e = 0, only n = 2 terms remain in Eqs. (11) to (16). In this expression, $h_{+,\times}$ depends on time through the trigonometric functions. Then, we combine them into a cosine function:

$$h_{M}(t) = h_{0} \sum_{n} \sqrt{A_{M,n}^{2} + B_{M,n}^{2}} \cos(nl(t) + \alpha_{M,n})$$
 (17)

$$A_{+,n} = \left(1 + \cos^2 \iota\right) x_{b_n} \sin(2\gamma) \tag{18}$$

$$B_{+,n} = (1 - \cos^2 \iota) x_{c_n} - (1 + \cos^2 \iota) x_{a_n} \cos(2\gamma)$$
 (19)

$$A_{\times,n} = 2x_{b_n} \cos \iota \cos 2\gamma \tag{20}$$

$$B_{\times,n} = 2x_{a_n} \cos \iota \sin 2\gamma \tag{21}$$

$$\alpha_{M,n} = \tan^{-1} \left(-\frac{A_{M,n}}{B_{M,n}} \right) \tag{22}$$

where M represents two polarization mode $(+, \times)$.

2.3 Pulasr Timing Residuals

If GWs pass between the Earth and pulsars, the propagation path of pulses is changed, and the arrival time of pulses is also changed. The difference between the actual and predicted arrival time of pulses is called a timing residual. The timing residual induced by GWs for a-th pulsar is written by

$$R_a(t,\hat{\Omega}) = \int_0^t dt \, z_a(t,\hat{\Omega}),\tag{23}$$

where $z_a(t, \hat{\Omega})$ is the rate of change in the arrival time of pulses. Using the direction of unit vector \hat{p}_a $(\sin \theta_a \cos \phi_a, \sin \theta_a \sin \phi_a, \cos \theta_a), z_a$ can be written as follows:

$$z_a(t,\hat{\Omega}) = \frac{1}{2} \frac{\hat{p}_a^i \hat{p}_a^j}{1 + \hat{p}_a \cdot \hat{\Omega}} \left(h_{ij}(t,\hat{\Omega}) - h_{ij}(t_p,\hat{\Omega}) \right), \tag{24}$$

where $t_p = t - L_a \left(1 + \hat{p}_a \cdot \hat{\Omega} \right)$ is time when the GW passes the a-th pulsar and L_a is the distance from it to the Earth. In Eq. (24) the first and second terms are called "the Earth term" and "the pulsar term", respectively. When the GW wavelength is much shorter than the typical pulsar distance (\sim kpc), i.e, GW frequency is much larger than 10^{-13} Hz, the pulsar term contributes as random noise with zero mean. In this work, we consider a situation where the GW frequency is $\gtrsim 10^{-11}$ Hz and, therefore, we consider only the Earth term in the following section.

Using the antenna beam pattern $F_a^M(\hat{\Omega})$ given by Anholm et al. (2009), Eq. (23) is written as follows:

$$R_a(t,\hat{\Omega}) = \sum_{M=+\times} F_a^M \int_0^t dt h_M(t), \tag{25}$$

$$F_a^M(\hat{\Omega}) = \frac{1}{2} \frac{\hat{p}_a^i \hat{p}_a^i}{1 + \hat{p}_a \cdot \hat{\Omega}} e_{ij}^M(\hat{\Omega}). \tag{26}$$

Then we assume pulsar distribution as uniform in the sky, and average Eq. (25) with the direction of pulsars. Eq. (25) depends the direction of pulsars only through $F_a^M(\hat{\Omega})$ but this averages out to zero. Then we use the root mean square of $F_a^M(\hat{\Omega})$ which is constant. Furthermore, the dependence of polarization vanishes by this procedure. Then we can calculate the GW amplitude with either polarization. Therefore the averaged timing residual can be written as

$$R_M(t) = \bar{F} \int_0^t dt \ h_M(t), \tag{27}$$

$$\bar{F} = \int d\hat{p}_a^3 \sqrt{\left(F_a^M\right)^2} \tag{28}$$

where \hat{F} is the root mean square of $F_a^M(\hat{\Omega})$. Substituting Eq. (17), we obtain

$$R_M(t) \propto h_0 \sum_n \frac{1}{nf} \sqrt{A_{M,n}^2 + B_{M,n}^2} \sin(2\pi n f t + n l_0 + \alpha_{M,n})$$
 (29)

3 UPPER LIMITS ON ULTRA-LOW-FREQUENCY GWS FROM ECCENTRIC BINARY

In this section, we develop a formalism to derive upper limits on ultralow-frequency GWs from an eccentric SMBH binary. The signal-tonoise ratio of PTA satisfies the following equation (see MCJ15):

$$\rho^2 = \sum_{b} \sum_{a \ge b} \frac{8}{T} \int df \frac{|R_a(f)|^2 |R_b(f)|^2}{S_{n,a}^2},$$
(30)

$$S_{n,a} = \delta t_a \sigma_a^2, \tag{31}$$

where T and $1/\delta t_a$ are the observing time span and cadence, respectively, and σ_a is the root mean square in the timing residuals for the a-th pulsar. Here, we consider sky averaged timing residuals and Eq. (30) is written as

$$\rho^{2} = \sum_{M=+,\times} \frac{1}{2} N_{p} (N_{p} - 1) \frac{8}{T} \int df \frac{|R_{M}(f)|^{4}}{\delta t^{2} \sigma^{4}}, \tag{32}$$

where N_p is the number of pulsars in PTAs. Considering Parseval's theorem to change the frequency integral to a time integral, Eq. (32) can be written approximately as

$$\rho^{2} \approx \sum_{M=+,\times} \frac{1}{2} N_{p} (N_{p} - 1) T \int_{0}^{T} dt \frac{|R_{M}(t)|^{4}}{\delta t^{2} \sigma^{4}}.$$
 (33)

Substituting Eq. (29), we obtain

$$\rho^{2} \propto h_{0}^{4} \sum_{M=+,\times} \int_{0}^{T} dt \times \left(\sum_{n} \frac{1}{nf} \sqrt{A_{M,n}^{2} + B_{M,n}^{2}} \sin(2\pi nft + nl_{0} + \alpha_{M,n}) \right)^{4}.$$
(34)

In the high frequency limit $(ft \gg 1)$, right hand side can be approximated as $h_0^4(\eta_+ + \eta_\times)/f^4$, where η is the factor which depend on orbital elements (see Appendix A). Therefore, upper limits in the high frequency limits behave as

$$h_{\text{lim}}^{\text{HIGH}} \propto f(\eta_+ + \eta_\times)^{-1/4}$$
. (35)

On the other hand, in the low-frequency limit ($ft \ll 1$), the sine function is expanded as a power series

$$\sin(2\pi n f t + \phi_n) = \sin \phi_n + (2\pi n f t) \cos \phi_n - \frac{(2\pi n f t)^2}{2!} \sin \phi_n$$
$$-\frac{(2\pi n f t)^3}{3!} \cos \phi_n + O(f^4 t^4). \tag{36}$$

The first term in this expansion degenerate with the distance to the pulsar. The second and third terms degenerate with the pulse period and spin-down rate respectively. Therefore, these terms are absorbed when parameter fitting of the pulsar model is carried out. Consequently, upper limits in the low-frequency limits is obtained from the fourth term and behave as,

$$h_{\text{lim}}^{\text{LOW}} \propto f^{-2} (\xi_{+} + \xi_{\times})^{-1},$$
 (37)

$$\xi_M = \left| \sum_{n} n^2 \sqrt{A_{M,n}^2 + B_{M,n}^2} \cos(nl_0 + \alpha_{M,n}) \right|. \tag{38}$$

Coefficients on the right hand side of Eqs. (35) and (37) can be given by current PTAs observation. The most recent limits on GWs from individual SMBH binary comes from NANOGrav (Aggarwal et al. 2019), which placed 95% upper limits with $f_{\rm gw}=8$ nHz as a function of sky position from an analysis of their 11-year data set (see Figure 5 in their paper). Then we can set upper limits on the GW from eccentric SMBH binary at higher and lower frequencies as follows:

$$h_{\text{lim}} = h_{\text{lim}}^{\text{NANOGrav}} \left(f_{\text{gw}} = 8 \text{ nHz}, \, \hat{\Omega} \right)$$

$$\times \left[\left(\frac{8 \text{ nHz}}{2f} \right)^2 (\xi_+ + \xi_\times)^{-1} + \left(\frac{2f}{8 \text{ nHz}} \right) (\eta_+ + \eta_\times)^{-1} \right]$$
(39)

Note that $f_{\rm gw}$ is the frequency of GWs from a circular binary and corresponding to n=2. Therefore we chose 2f as the normalized frequency in Eq. (39). The right-hand side of Eq. (39) is determined by giving orbital parameters of the assumed SMBH binary $(m_1, m_2, a, e, l_0, \iota, \gamma)$. Finally, we obtain constraints on these parameters by comparing $h_{\rm lim}$ and h_0 .

4 APPLICATION

In this section, we apply our formalism to several nearby SMBH binary candidates. In the numerical evaluation of upper limits, it is necessary to terminate the calculation of the sum of η and ξ with the required accuracy. In our work, we terminate the calculation when

4 Kikunaga et al.

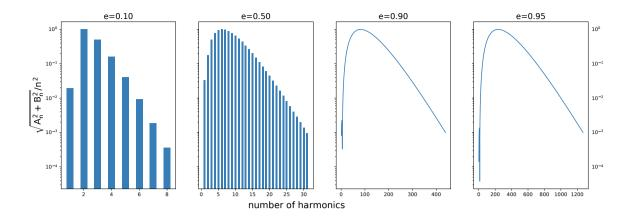


Figure 1. The contribution of higher harmonic components to ξ_+ normalized by the most contributing harmonic component for $(l_0, \iota, \gamma) = (0^{\circ}, 0^{\circ}, 0^{\circ})$.

the following conditions are satisfied:

$$\frac{\frac{1}{i}\sqrt{A_{M,i}^2 + B_{M,i}^2}}{\max_n \left(\frac{1}{n}\sqrt{A_{M,n}^2 + B_{M,n}^2}\right)} < 10^{-3} \quad \text{(for } \eta\text{)},\tag{40}$$

$$\frac{i^2 \sqrt{A_{M,i}^2 + B_{M,i}^2}}{\max_n \left(n^2 \sqrt{A_{M,n}^2 + B_{M,n}^2}\right)} < 10^{-3} \quad \text{(for } \xi\text{)}.$$
 (41)

In Fig. 1, we show the contribution of higher harmonic components to ξ_+ for several values of eccentricity. In this figure, other binary parameters are set as $(l_0, \iota, \gamma) = (0^{\circ}, 0^{\circ}, 0^{\circ})$. We can see that the contribution of higher harmonics is larger for a larger value of eccentricity. For example, $n \sim 300$ modes are contributing the most for the case of e = 0.95. In this case, we need to conduct the summation of Eq. (38) up to n = 1270, while the summation up to n = 8 is sufficient for e = 0.1.

First, let us show limits on a possible SMBH binary located at the center of M87 suggested by Lena et al. (2014). The mass of the SMBH in the center of M87 is estimated to be $6.5 \times 10^9 M_{\odot}$ and the distance from earth is $16.8\,\mathrm{Mpc}$ (Event Horizon Telescope Collaboration et al. 2019). The value of NANOGrav's limit in the direction of M87 is approximately given as:

$$h_{\rm lim,M87}^{\rm NANOGrav} \left(f_{\rm gw} = 8 \, {\rm nHz}, \, \hat{\Omega}_{\rm M87} \right) \approx 3.66 \times 10^{-15}.$$
 (42)

Fig. 2 represents the rejected parameter space of a possible eccentric SMBH binary in the center of M87 for e=0.9. Solid, dashed, dot-dashed, dot lines represent the boundary of $h_0=h_{\rm lim}$ for $l_0=0^\circ,60^\circ,120^\circ,180^\circ$, respectively. The value of h_0 is greater than $h_{\rm lim}$ in the region below each curve and, therefore, the corresponding parameter sets are rejected. The limit becomes stronger as l_0 decreases. This is because small l_0 corresponds to a binary which starts near the pericenter and consequently the GW amplitude becomes stronger. The constraint curves do not vary significantly with the value of (ι,γ) , although a smaller inclination angle leads to slightly stronger constraint. These parameters affect the relative power of two polarizations $(+,\times)$, but do not the total energy of emitted GWs. Thus, hereafter, we fix (ι,γ) to (0,0).

In the case of $l_0 = 0^{\circ}$, the mass ratio is strongly constrained especially for $a \lesssim 0.3$ pc: typically $m_2/m_1 \lesssim 3 \times 10^{-3}$. On the other hand, the lower limit on the semi-major axis is a function

of the mass ratio for $m_2/m_1 \gtrsim 3 \times 10^{-3}$ and roughly given as $a \gtrsim 2(m_2/m_1)^{0.3}$ pc. The constraints on the semi-major axis is weaker by about one order in the case of $l_0 = 60^\circ$ and even slightly weaker for $l_0 = 120^\circ$ and 180° .

Next, in Fig. 3, we show the rejected parameter space for different values of eccentricity fixing $(\iota, \gamma) = (0, 0)$. The constraints drastically change with eccentricity in the case with $l_0 = 0^\circ$, while the change is not significant for other values of l_0 . This is because the binary separation changes relatively rapidly for $l_0 = 0^\circ$ (pericenter). In fact, in the case with $l_0 = 0^\circ$, the constraints on semi-major axis at $m_2/m_1 = 0.1$ improve by a factor of 5 and 2 for the change of eccentricity from 0.5 to 0.9 and from 0.9 to 0.95, respectively.

Here it should be noted that the change of the constraint curve is not monotonic with the change of eccentricity for $l_0=180^\circ$ (apocenter). This is because there are two competing factors that affect the GW amplitude from a binary at apocenter. The first is that higher eccentricity leads to a larger separation between two SMBHs, which weakens the GW amplitude. The second is that the shape of the binary orbit near the apocenter becomes sharper for large eccentricity, which enhances the GW amplitude. Therefore, we consider that the former effect is more effective than the latter for e=0.5 and, conversely the latter effect becomes relatively more effective for e=0.1 and e=0.9.

For a high eccentricity binary at pericenter $l_0 = 0^{\circ}$, we can see a turnover in the curve as a function of a. This turnover can be interpreted as follows. From Eqs. (4), (10) and (39) in low-frequency cases $(2f \ll 8 \text{ nHz})$, i.e. $a \gtrsim 1 \text{ pc}$, h_0/h_{lim} behave as:

$$\frac{h_0}{h_{\text{lim}}} \propto \frac{m_2 f^2}{a} \propto \frac{(q+1)q}{a^4},\tag{43}$$

where $q = m_2/m_1$ is mass ratio. Because limit curves correspond to $h_0/h_{\text{lim}} = 1$, the relation between a and q is as follows:

$$\log(1+q) + \log q - 4\log a + C = 0, (44)$$

where C is the coefficient of the right hand side in Eq. (43). For large and smalls values of q, the relation is simplified to,

$$\log q = \begin{cases} 2\log a - C/2 & (q \gg 1) \\ 4\log a - C & (q \ll 1). \end{cases}$$
 (45)

For this reason, the slope of the curves slightly vary in $q \sim 1$. On the other hand, in high frequency cases $(2f \gg 8 \text{ nHz})$, i.e. $a \lesssim 0.1 \text{ pc}$,

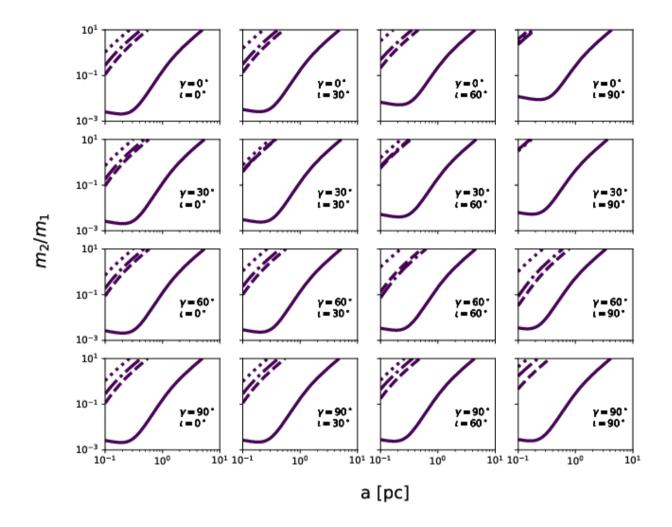


Figure 2. The rejected parameter space of an eccentric SMBH binary in the center of M87 for e = 0.9. Solid, dashed, dot-dashed, dot lines means points of $h_0 = h_{\text{lim}}$ for $l_0 = 0^{\circ}$, 60° , 120° , 180° , respectively. Regions above each curve is rejected.

we have,

$$\frac{h_0}{h_{\text{lim}}} \propto \frac{m_2}{af} \propto \sqrt{\frac{qa}{1+q}}.$$
 (46)

For $q \ll 1$, the relation reduces to,

$$\log q = -\log a - 2C'. \tag{47}$$

Considering Eqs. (45) and (47), we can understand that there is a turnover at $a \sim 0.3$ pc.

We also apply our formalism to other galaxies. In Arzoumanian et al. (2021), NANOGrav applied their 95% upper limits on GW amplitudes from single sources in galaxies listed in 2MASS Redshift Survey (Huchra et al. 2012). They calculated signal-to-noise ratio of GWs from these galaxies assuming they have an equal-mass SMBH binary in the center. These galaxies were sorted in descending order with respect to signal-to-noise ratio. We derive constraints for five galaxies with largest signal-to-noise ratios. Table 1 is a list of five galaxies considered here: the SMBH mass, the distance from earth and NANOGrav's 95% upper limits $h_{\rm lim}^{\rm NANOGrav}(f_{\rm gw}=8\,{\rm nHz})$. In Table 2 to 4, we list upper limits

Table 1. The SMBH mass, the distance from earth and NANOGrav's 95% upper limits of five galaxies considered here (Arzoumanian et al. 2021).

2MASS Name	Mass $[\log(m_1/M_{\bigodot})]$	Dist [Mpc]	$h_{ m lim}^{ m NANOGrav}$	
J13000809+2758372	10.32	112.2	3.17×10^{-15}	
J12304942+1223279	9.82	16.8	3.66×10^{-15}	
J04313985-0505099	10.23	63.8	1.04×10^{-14}	
J12434000+1133093	9.67	18.6	3.77×10^{-15}	
J13182362-3527311	9.89	53.4	2.94×10^{-15}	

on mass ratio of hypothetical SMBH binaries in these galaxies for $e=0.5,\,0.9$ and 0.95, and $l_0=0^\circ,\,60^\circ,\,120^\circ$ and $180^\circ,\,$ fixing $a=1\,$ pc.

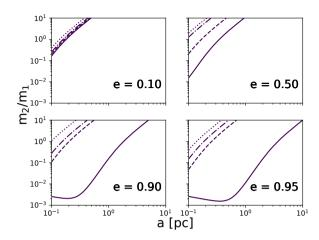


Figure 3. The rejected parameter space for e = 0.1, 0.5, 0.9 and 0.95 fixing $(\iota, \gamma) = (0, 0)$. The line types are the same as Fig. 2.

Table 2. The mass-ratio upper limits as a function of l_0 with a = 1 pc and e = 0.5.

2MASS Name	Mass ratio m_2/m_1			
	$l_0 = 0^{\circ}$	$l_0 = 60^\circ$	$l_0 = 120^{\circ}$	$l_0 = 180^{\circ}$
J13000809+2758372	4.79	22.9	75.9	110
J12304942+1223279	12.0	52.5	174	251
J04313985-0505099	9.12	39.8	145	209
J12434000+1133093	20.9	91.2	331	479
J13182363-3527311	14.5	63.1	229	331

Table 3. The mass-ratio upper limits as a function of l_0 with a=1 pc and e=0.9.

2MASS Name	Mass ratio m_2/m_1			
	$l_0 = 0^{\circ}$	$l_0 = 60^{\circ}$	$l_0 = 120^{\circ}$	$l_0 = 180^{\circ}$
J13000809+2758372	0.033	14.5	25.1	63.1
J12304942+1223279	0.158	36.3	63.1	158
J04313985-0505099	0.110	27.5	47.9	120
J12434000+1133093	0.437	63.1	110	275
J13182363-3527311	0.251	43.7	75.9	191

5 SUMMARY AND DISCUSSION

In this paper, we developed a formalism for constraining ultra-low frequency GWs from a SMBH binary with eccentric orbit. Following MCJ15, we calculated signal-to-noise ratio of GWs by Taylor expanding the waveform and using the third-order term that is not absorbed by fitting pulsar parameters. Furthermore, using upper limits on GWs from single sources at 8 nHz obtained by NANOGrav's 11-year data set, we derived constraints on binary parameters of a hypothetical SMBH binary in the center of M87. We found that the constraints depend strongly on the orbital eccentricity and initial phase while they do not depend significantly on the inclination and the azimuthal angle of pericenter. The obtained upper limits on mass ratio are typically $(m_2/m_1) < 0.16$ for e = 0.9, a = 1 pc for pericenter $(l_0 = 0^{\circ})$. We also applied our formalism to several other SMBHs in nearby massive galaxies probed by NANOGrav.

In our calculation, we assumed a uniform distribution of MSPs in

Table 4. The mass-ratio upper limits as a function of l_0 with a = 1 pc and e = 0.95.

2MASS Name	Mass ratio m_2/m_1			
	$l_0 = 0^{\circ}$	$l_0 = 60^\circ$	$l_0 = 120^{\circ}$	$l_0 = 180^{\circ}$
J13000809+2758372	0.00302	9.12	17.4	33.1
J12304942+1223279	0.0120	22.9	43.7	75.9
J04313985-0505099	0.0100	17.3	33.1	63.1
J12434000+1133093	0.0363	39.8	75.9	145
J13182363-3527311	0.0191	27.5	52.5	100

the sky. In fact, MSPs used in PTA experiments have a non-uniform distribution and many of them are located within the Galactic plane. Although the anisotropy of MSP distribution will not change the frequency dependence of GW constraints, it will affect the normalization. It is expected that GW constraints would become stronger (weaker) for a sky region with more (less) MSPs. Quantitative discussion with numerical integration of the factor in Eq. (26) is beyond the scope of the current paper and will be presented elsewhere.

We also assumed the binary orbit does not change in the observing time span, which is typically ~ 10 years, because we mainly consider the ultra-low frequency range. However, a binary orbit with semimajor axis of $\lesssim 0.1$ pc will shrink and can become circular by the GW emission with such a time scale. Therefore, if the GW waveform and frequency change, our formalism may not be valid.

ACKNOWLEDGEMENTS

SH is supported by JSPS KAKENHI Grant Number 20J20509. KT is partially supported by JSPS KAKENHI Grant Numbers 15H05896, 16H05999, 17H01110, and 20H00180, Bilateral Joint Research Projects of JSPS, and the ISM Cooperative Research Program (2020-ISMCRP-2017).

DATA AVAILABILITY

The data used in calculation for upper limits on mass ratio of 2MASS galaxies are available from this link https://github.com/nanograv/nanograv_galaxy_catalog_2MRS.

REFERENCES

30, 224009

Aggarwal K., et al., 2019, ApJ, 880, 116Anholm M., Ballmer S., Creighton J. D. E., Price L. R., Siemens X., 2009, Phys. Rev. D, 79, 084030

Arzoumanian Z., et al., 2018, ApJS, 235, 37

Arzoumanian Z., et al., 2021, arXiv e-prints, p. arXiv:2101.02716

Event Horizon Telescope Collaboration et al., 2019, ApJ, 875, L1

Foster R. S., Backer D. C., 1990, ApJ, 361, 300

Hisano S., Yonemaru N., Kumamoto H., Takahashi K., 2019, MNRAS,

Huchra J. P., et al., 2012, ApJS, 199, 26

Joshi B. C., et al., 2018, Journal of Astrophysics and Astronomy, 39, 51 Kramer M., Champion D. J., 2013, Classical and Quantum Gravity,

Kumamoto H., Imasato Y., Yonemaru N., Kuroyanagi S., Takahashi K., 2019, MNRAS, 489, 3547

Lee K. J., 2016, in Qain L., Li D., eds, Astronomical Society of the Pacific Conference Series Vol. 502, Frontiers in Radio Astronomy and FAST Early Sciences Symposium 2015. p. 19

```
Lena D., Robinson A., Marconi A., Axon D. J., Capetti A., Merritt D., Batcheldor D., 2014, ApJ, 795, 146
```

Lodato G., Nayakshin S., King A. R., Pringle J. E., 2009, MNRAS, 398, 1392

Manchester R. N., et al., 2013, Publ. Astron. Soc. Australia, 30, e017

McLaughlin M. A., 2013, Classical and Quantum Gravity, 30, 224008

Milosavljević M., Merritt D., 2001, ApJ, 563, 34

Moore C. J., Taylor S. R., Gair J. R., 2015, Classical and Quantum Gravity, 32, 055004

Peters P. C., Mathews J., 1963, Physical Review, 131, 435

Sesana A., 2010, ApJ, 719, 851

Taylor S. R., Huerta E. A., Gair J. R., McWilliams S. T., 2016, ApJ, 817, 70

Yonemaru N., Kumamoto H., Kuroyanagi S., Takahashi K., Silk J., 2016, PASJ, 68, 106

Yonemaru N., Kumamoto H., Takahashi K., Kuroyanagi S., 2018, MNRAS, 478, 1670

Yunes N., Arun K. G., Berti E., Will C. M., 2009, Phys. Rev. D, 80, 084001

APPENDIX A: HIGH FREQUENCY INTEGRAL

In MCJ15, the integration of the \sin^4 term at high frequencies ($ft \gg 1$) is

$$\int_0^T dt \sin^4(2\pi f t + \phi) = \frac{3}{8}T - \frac{1}{4}\sin(2T + 2\phi) + \frac{1}{32}\sin(4T + 4\phi). \tag{A1}$$

The first term of the right hand side is O(T) and the second and third terms are O(1). Then the second and third term could be neglected. In our work, we need to calculate the integral of Eq. (34):

$$\int_{0}^{T} dt \left(\sum_{n} \frac{1}{n} \sqrt{A_{M,n}^{2} + B_{M,n}^{2}} \sin(2\pi n f t + n l_{0} + \alpha_{M,n}) \right)^{4}$$

$$= \sum_{i,j,k,l} A_{M,ijkl} \int_{0}^{T} \sin(2\pi i f t + \phi_{M,i}) \sin(2\pi j f t + \phi_{M,j}) \sin(2\pi k f t + \phi_{M,k}) \sin(2\pi l f t + \phi_{M,l}) dt, \tag{A2}$$

where $A_{M,ijkl}$ is a unified term of coefficients of each sin and $\phi_{M,n} = nl_0 + \alpha_{M,n}$. Using formula of trigonometric function, we transform the integrand:

$$\sin(2\pi i f t + \phi_{M,i}) \sin(2\pi j f t + \phi_{M,j}) \sin(2\pi k f t + \phi_{M,k}) \sin(2\pi l f t + \phi_{M,l})$$

$$= \frac{1}{4} \left[\cos\{2\pi (i - j) f t + \phi_{M,i} - \phi_{M,j}\} - \cos\{2\pi (i + j) f t + \phi_{M,i} + \phi_{M,j}\} \right]$$

$$\times \left[\cos\{2\pi (k - l) f t + \phi_{M,k} - \phi_{M,l}\} - \cos\{2\pi (k + l) f t + \phi_{M,k} + \phi_{M,l}\} \right]$$
(A3)

By expanding the right hand side, we obtain four cos × cos terms. One of them can be transformed as follows:

$$\cos\{2\pi(i-j)ft + \phi_{M,i} - \phi_{M,j}\}\cos\{2\pi(k-l)ft + \phi_{M,k} - \phi_{M,l}\}$$

$$= \frac{1}{2}\left[\cos\{2\pi(i-j+k-l)ft + \phi_{M,i} - \phi_{M,j} + \phi_{M,k} - \phi_{M,l}\} + \cos\{2\pi(i-j-k+l)ft + \phi_{M,i} - \phi_{M,j} - \phi_{M,k} + \phi_{M,l}\}\right]. \tag{A4}$$

If i-j+k-l=0, the time dependence of the first term of the right hand side is vanished. Then, this term contributes to the signal-to-noise ratio at O(T) as a consequence of time integration. On the other hand, if $i-j+k-l\neq 0$, the time dependence of this term remains and this term behave O(1) after time integration. Therefore, among the terms expressed by expanding the Eq. (A3) and transforming it like Eq. (A4), only the terms whose the time dependence is vanished for a certain combination of (i,j,k,l) has a non-negligible value after the time integration. The conditions of (i,j,k,l) are the following equations:

$$i - j + k + l = 0, (A5)$$

$$i - j - k + l = 0, (A6)$$

$$i - j - k - l = 0, (A7)$$

$$i - j + k - l = 0, (A8)$$

$$i + j + k - l = 0,$$
 (A9)

$$i + j - k - l = 0,$$
 (A10)

$$i + j - k + l = 0.$$
 (A11)

Writing these conditions with $f_m(i, j, k, l) = 0$ ($m = 1, \dots, 7$) from the top to the bottom, sets of (i, j, k, l) satisfying $f_m = 0$ can be written as follows:

$$\Lambda_m = \{(i, j, k, l) \in \mathbb{N}_+^4 | f_m(i, j, k, l) = 0\},\tag{A12}$$

where \mathbb{N}_+ is the set of positive integer. We write the sum of $\phi_{M,i}, \phi_{M,j}, \phi_{M,k}, \phi_{M,l}$ added with the sign same as (i,j,k,l) appered in f_m (for example, $\Phi^1_{M,ijkl} = \phi_{M,i} - \phi_{M,j} + \phi_{M,k} + \phi_{M,l}$). Then the integration of Eq. (34) approximate as:

$$\int_{0}^{T} dt \left(\sum_{n} \frac{1}{n} \sqrt{A_{M,n}^{2} + B_{M,n}^{2}} \sin(2\pi n f t + n l_{0} + \alpha_{M,n}) \right)^{4} \approx \frac{T}{8} \sum_{m=1}^{7} \sum_{(i,j,k,l) \in \Lambda_{m,n}} (-1)^{m} A_{M,ijkl} \cos \Phi_{M,ijkl}^{m}. \tag{A13}$$

Therefore, we obtain upper limits in Eq. (39) defining η_M as follows:

$$\eta_{M} = \sum_{m=1}^{7} \sum_{(i,j,k,l) \in \Lambda_{m}} (-1)^{m} A_{M,ijkl} \cos \Phi_{M,ijkl}^{m}. \tag{A14}$$

In this work, the contribution of η_M in Eq (39) is small because we consider ultra-low frequency GWs (\leq nHz).

This paper has been typeset from a TEX/LATEX file prepared by the author.