Equation of State and Entropy Theory Approach to Thermodynamic Scaling in Polymeric Glass-Forming Liquids

Jack F. Douglas *,† and Wen-Sheng Xu *,‡

†Materials Science and Engineering Division, National Institute of Standards and Technology, Gaithersburg, Maryland 20899, United States

[‡]State Key Laboratory of Polymer Physics and Chemistry, Changchun Institute of Applied Chemistry, Chinese Academy of Sciences, Changchun 130022, P. R. China

E-mail: jack.douglas@nist.gov; wsxu@ciac.ac.cn

Abstract

Numerous experimental and computational studies have established that most liquids seem to exhibit a remarkable, yet poorly understood, property termed 'thermodynamic scaling' in which the structural relaxation time τ_{α} , and many other dynamic properties, can be expressed in terms of a 'universal' reduced variable, TV^{γ} , where T is the temperature, V is the material volume, and γ is a scaling exponent describing how T and V are linked to each other when either quantity is varied. Here, we show that this scaling relation can be derived by combining the Murnaghan equation of state (EOS) with the generalized entropy theory (GET) of glass formation. In our theory, thermodynamic scaling arises in the non-Arrhenius relaxation regime as a scaling property of the fluid configurational entropy density s_c , normalized by its value s_c^* at the onset temperature T_A of glass formation, s_c/s_c^* , so that a constant value of TV^{γ} corresponds to a *reduced isoentropic* fluid condition. Molecular dynamics simulations on a coarse-grained polymer melt are utilized to confirm that the predicted thermodynamic scaling of τ_{α} by the GET holds both above and below T_A and to test whether the extent L of stringlike collective motion, normalized its value L_A at T_A , also obeys thermodynamic scaling, as required for consistency with thermodynamic scaling. While the predicted thermodynamic scaling of both τ_{α} and L/L_A is confirmed by simulation, we find that the isothermal compressibility κ_T and the long wavelength limit S(0) of the static structure factor do not exhibit thermodynamic scaling, an observation that would appear to eliminate some proposed models of glass formation emphasizing fluid 'structure' over configurational entropy. It is found, however, that by defining a low temperature hyperuniform reference state, we may define a compressibility relative to this condition, $\delta \kappa_T$, a transformed dimensionless variable that exhibits thermodynamic scaling and which can be directly related to s_c/s_c^* . Further, the Murnaghan EOS allows us to interpret γ as a measure of intrinsic anharmonicity of intermolecular interactions that may be directly determined from the pressure derivative of the material bulk modulus. Finally, we show that many phenomenological relationships related to the glass formation and melting of materials can be understood based on the Murnaghan EOS

and thermodynamic scaling.

1 Introduction

The thermodynamics and dynamics of liquids and solids at equilibrium generally depend on the interplay of inertial dynamics deriving from the thermal energy of the molecules and structural effects associated with emergent density correlations associated with the local tendency of the molecules to form low energy particle configurations. The delicate balance between the kinetic and potential energy contributions to the fluid properties can be altered by the application of an applied pressure P or other type of applied stress. It is the *coupling* of these energetic contributions that somehow leads to the thermodynamic scaling of dynamic properties, such as the structural relaxation time τ_{α} , in terms of a reduced variable involving a product of the temperature T times the volume V to a power γ that quantifies the coupling effect, namely, TV^{γ} .¹⁻⁴ This scaling phenomenon can be more precisely referred to as the 'power-law density-temperature scaling', but we adopt the more notationally concise term 'thermodynamic scaling', which is also consistent with conventional terminology in experimental studies of this reduced variable description of the dynamics of glass-forming (GF) materials.¹⁻⁴

To quantitatively describe the thermodynamic scaling of dynamic properties, we must have an equation of state (EOS) that describes how P alters the volume V or density ρ of the material. Such an EOS is expected to provide insight into the material parameter, γ . An EOS formulation also offers the prospect of developing a universal reduced variable description for properties of the special classes of fluids following Pitzer's early reasoning and approach to the reduced properties of liquids and gases near their critical points.^{5–8} In the present work, however, we are interested in the properties of fluids in the low T regime where the fluid compressibility approaches a vanishing small value upon cooling^{9–13} rather than diverging upon heating so that a more appropriate reference condition must be chosen for the EOS that addresses the strong interparticle interactions in highly condensed materials at low temperatures and high pressures.

Although linear elasticity provides an adequate framework for describing the dynamics

and thermodynamics of materials at low P,^{14–16} the relatively incompressible nature of liquids in comparison to gases means that relatively large changes in P are required to impart large changes in the density of condensed materials. Thus, we require a theory that allows us to go beyond the regime where simple linear elasticity is valid. The urgent need for such an EOS theory for modeling geophysical phenomena^{17–20} and for understanding high-impact phenomenon²¹ in the 1930s led to the required theoretical framework.

Murnaghan^{22–25} formulated the 'integrated linear theory of finite strain', a theoretical framework that naturally resembles the formulation of rubber elasticity from a continuum mechanics perspective.²⁶ This framework simplifies when combined with assumptions drawn from the Debye theory of solids and further assumptions drawn from the works of Grüneisen²⁷ and Gilvarry^{28,29} quantifying the anharmonic interactions characteristic of real materials. We discuss these anharmonic interactions and their quantification below as these interactions play a central role in determining the thermodynamic scaling exponent, γ .

Murnaghan's general EOS for condensed materials subjected to large pressure changes takes the remarkably simple form,^{23,30,31}

$$P = (1/\gamma_M) B_o[(V_o/V)^{\gamma_M} - 1], \tag{1}$$

where the 'Murnaghan exponent' γ_M was originally interpreted as a phenomenological material constant quantifying the *P*-*V* relation, reminiscent of the adiabatic expansion law of gases, and B_o is the bulk modulus *B* at some reference condition indicated by the subscript 'o', a convention which we also adopt for other quantities in the present paper. For notational economy, eq 1 is termed the ME. B_o is the reciprocal of the isothermal compressibility $\kappa_{T,o}$ at a chosen reference condition, which is evidently the key thermodynamic property in the above relationship, along with γ_M . Later works provided a more fundamental interpretation of the ME. In particular, Gilvarry^{28,29} showed that the EOS of the Debye theory of solids corresponded to a specialization of the ME in which $\gamma_M \equiv \gamma_{\text{Debye}} = 1/3$ and that the ME is a

natural extension of the Debye EOS to account for anharmonic intermolecular interactions. Initially, anharmonicity was conceived of in terms of the extent to which the interparticle potential deviated from a quadratic form, but later it became appreciated that the normal modes of crystalline materials can exhibit deviations from the ideal harmonic intermolecular interactions associated with many-body interactions associated with bonding and packing interactions in complex molecules such as polymers, as we discuss below. This alternative type of anharmonicity, which we may term 'configurational anharmonicity', can be highly variable in molecular fluids even if the molecules share essentially the same local potential describing their van der Waals interactions, as is often the case in polymeric materials. In particular, configurational anharmonicity is altered by any factor that influences molecular packing of molecules such as molecular rigidity, monomer shape, cohesive interaction strength, and chemical heterogeneity. We also show below that the generalized entropy theory $(GET)^{32}$ enables the analytic calculation of measures of configurational anharmonicity and provides a framework for understanding variations in this type of anharmonicity from a molecular standpoint. We return to a discussion of potential anharmonicity in Section 3.7, a phenomenon of particular significance for metals and other solids composed of inorganic atomic species where the interatomic species can be quite different from materials with van der Waals interactions, the main concern of the present paper. Although the ME can be derived from specialized models of crystalline solids with non-quadratic local potentials, its derivation from continuum mechanics of materials subjected to large deformations makes this EOS suitable for describing materials for which linear elasticity does not apply. In practice, this means most real solid materials.

In the original derivation of the ME,^{23,30} B(T) was simply expanded in a Taylor series about P = 0 and truncated after the leading first-order term and then integrated to obtain eq 1 where γ equals $\partial B/\partial P$ evaluated at P = 0, as discussed below. Despite the remarkable simplicity of this continuum theory derivation of the ME, this relation is supported by a large body of measurements.^{33–36} Here, we point out the significance of the P dependence of B in quantifying the strength of 'anharmonic interactions' in solid materials,³⁷ as evidenced by deviations from linear elasticity theory in macroscopic elasticity and thermodynamic measurements.

As noted before, real condensed materials normally exhibit significant deviations from the idealized Debye theory arising from the inherently *anharmonic* nature of interparticle interactions in the strongly condensed state.³⁸ The practical consequences of these interactions are apparent in observations of the thermal and electrical conductivity, as well as in many other thermodynamic and dynamic properties of condensed materials.^{39,40} Grüneisen²⁷ introduced a widely utilized measure of anharmonicity based on a consideration of the thermal expansion coefficient α_P , the property that perhaps best provides the physical expression of these anharmonic interactions. Note that crystalline materials composed of particles interacting through ideal harmonic interactions exhibit no thermal expansion upon heating, and moreover, their stiffness is independent of T.⁴¹ In particular, Grüneisen introduced his famous anharmonicity parameter γ_G through the relationship,²⁷

$$\gamma_G \equiv \alpha_P V / \kappa_T C_V, \tag{2}$$

where C_V is the constant volume specific heat. Later, it was realized that the above definition could be formally obtained from the Debye theory by taking the lattice normal mode frequencies to scale with the material volume V to the power γ_G . While no unique measure of anharmonicity exists even in crystalline materials, Grüneisen's definition for γ_G has been established as a practical measure of anharmonicity. Of course, this definition of anharmonicity does not consider *why* the phenomenological scaling of the vibrational frequencies should scale as V^{γ_G} , as in the continuum theory definition of anharmonicity through the ME. Barker⁴² has emphasized from general dimensional analysis arguments that the dimensionless ratio of properties defining γ_G should make this quantity suitable for describing anharmonicity in any condensed material, regardless of whether the material is crystalline or not, and we adopt this perspective in the present work.

Given the manifold sources of 'anharmonicity' arising in real condensed materials, the abstract nature of the model assumptions underlying eq 2 is probably a strength rather than a weakness in this definition of material anharmonicity. It is also stressed that the derivation of the ME by Gilvarry^{28,29} assumes that the Poisson ratio ν of the material is constant, while one may expect both ν and γ_G to vary with $T^{43,44}$ and generally with thermodynamic conditions in real materials. As we shall discuss below, however, γ_G is often found to weakly depend on T in many real materials so that the T variation of γ_G can be reasonably neglected, at least in particular ranges of T.

Gilvarry^{28,29} showed that the 'Murnaghan exponent' γ_M can be directly interpreted in terms of Grüneisen's anharmonicity parameter, γ_G . Specifically, in a generalized EOS to incorporate anharmonicity of intermolecular interactions, Gilvarry^{28,29} found γ_M to obey the following relation,

$$\gamma_M = 2\gamma_G + 1/3. \tag{3}$$

This equation is sometimes called the 'Slater equation' in the recent literature, because Slater^{45,46} emphasized its importance. Since the ME reduces to the Debye EOS in the absence of anharmonicity (i.e., $\gamma_G = 0$),³⁸ the difference, $\Delta \gamma \equiv \gamma_M - 1/3$, provides a measure of anharmonicity of interparticle interactions from the above generalized EOS. Numerous experimental studies have shown that the ME and its extensions to address attractive and repulsive contributions to the intermolecular potential provide a markedly good description of the properties of diverse condensed materials so that we have a framework of sufficient generality to address the EOS relationships in polymeric and other GF fluids in their condensed state. For specificity, we note the excellent work of Anderson³³ for metallic and ionic crystalline materials and precise EOS measurements by Wang and coworkers^{34–36} for metallic GF materials. These works show that the ME can give an impressively accurate description of the *P-V* relationships in real condensed materials without adjustable parameters. The adaptation of the ME to polymer materials has been discussed in a previous work by Barker,⁴⁷ and we consider some experimental comparisons to the ME below based on measurements on common polymer materials.

Now, we consider materials in the reference state specified by V_o and P_o . If we apply a new pressure to the material, we can obtain the alternative form for condensed polymer materials upon rearrangement of the ME,

$$V_o/V = [1 + \gamma_M \kappa_{T,o} (P - P_o)]^{1/\gamma_M}.$$
(4)

While it is natural to adopt P = 0 as a reference condition, as implicit in eq 1, we may just as well expand B in a Taylor series about any reference pressure P_o , defining a different reference state. Cook and Rogers⁴⁸ later derived the ME by a different route and their work is of interest for understanding the relation between $\gamma_M \kappa_{T,o}$ and the material cohesive energy density and internal pressure. The work of Cook and Rogers⁴⁸ also well illustrates that deviations from the ME arise near phase transitions, such as crystal melting and insulating-conducting or magnetic phase transitions, which should come as no surprise since such transitions can lead to sharp changes in the volume or cohesive energy density. 'Kinks' in the EOS near thermodynamic transitions have independent interests in relation to the existence of such transitions in GF liquids, which we briefly consider below.

In practice, there is normally little change in the properties of condensed materials under ambient pressure in comparison to those at P = 0, and many simulations are performed at P = 0 for this reason (e.g., see refs 49–51). We then arrive at the relation,

$$(V_o/V)^{\gamma_M} = (\rho/\rho_o)^{\gamma_M} = 1 + \gamma_M \kappa_{T,o} P \equiv 1 + P/P^*,$$
(5)

where we have defined a 'characteristic pressure' P^* for the material. The regime with $P/P^* \gg 1$ defines a high P regime where thermodynamic properties and relaxation times depend strongly on P and the regime with $P/P^* \ll 1$ corresponds to a low P regime where thermodynamic properties and relaxation times are close to those at ambient pressure. The T

dependence of the EOS parameter γ_M may be inferred from the original continuum dynamic mechanics 'derivation' of eq 1 by Murnaghan,^{23,30} which can be immediately deduced from the assumption that the bulk modulus *B* varies linearly with *P*,

$$B = B_o + (dB/dP)_o P, \ B \equiv 1/\kappa_T, \tag{6}$$

where consistency requires,

$$\gamma_M = (dB/dP)_o. \tag{7}$$

Experimental estimates of $(dB/dP)_o$ can be conveniently obtained from the well-known Bridgeman equation^{27,33,43} describing the change of the volume V from its initial reference volume V_o upon the application of a change in the external pressure P,

$$V/V_o = 1 - (P/B_o) + a_1(P/B_o)^2 + \mathcal{O}[(P/B_o)^3], \ a_1 = [1 + (dB/dP)_o]/2, \tag{8}$$

where the higher-order terms a_i are specified by Macdonald⁴³ and Anderson.³³ However, the higher-order terms in the above Bridgeman equation are rarely reported except in applications involving extremely large P. The phenomenological Tait equation is obtained by the following approximation,⁵²

$$-(V - V_o)/V_o P = 1/(A + DP).$$
(9)

A and D are often treated as phenomenological constants in applications of this formula, and Cho⁵³ has shown that the ME is recovered for a particular choice of these constants. The above conventional form of the Tait equation is so closely related to the ME that the ME is sometimes described as being the 'modified Tait equation',⁴³ despite the fact that the ME has a sounder theoretical basis through its derivation by Gilvarry^{28,29} as an extension of the Debye EOS to incorporate anharmonic interactions.

One of the interesting experimental regularities in measurements on anharmonic interac-

tions in metallic materials, noted first by Slater in the case of metallic materials,⁵⁴ is that a_1 in eq 8, which links B_o to the nonlinear elasticity term, takes a value close to 2.5 ± 0.5 for a range of common metals of importance from a manufacturing standpoint, corresponding to $(dB/dP)_o \approx 4$. In a later careful experimental study, Anderson³³ found the values of $(dB/dP)_o$ for a range of metals, salts, and minerals to be roughly consistent with the earlier work of Slater, ⁵⁴ $(dB/dP)_o \approx 3.5$ to 7.0. Assuming the ME, a 'pressure coefficient' of $(dB/dP)_o \approx 4$ then corresponds to $\gamma_M \approx 4$. Barker⁴⁷ extended this pioneering analysis of the EOS of solid materials to encompass newly developed polymer materials where the first and second pressure coefficients a_1 and a_2 for polymeric materials were estimated to take 'typical' values in the corresponding ranges, $a_1 = 4.1 \pm 0.1$ and $a_2 = 8.8 \pm 0.2$. This corresponds to a rough estimate of $\gamma_M = 7.0 \pm 0.2$ for polymer materials, a value that we will find below to be remarkably consistent with estimates of the exponent γ for thermodynamic scaling governing the relaxation dynamics of our GF liquid from both the analytic GET^{32} and molecular dynamics (MD) simulations. McGowan⁵⁵ has also considered the EOS of polymer materials based on the ME, where emphasis was given to the mass dependence of the EOS parameters of the ME. Further studies along this line would be quite interesting.

Macdonald⁴³ has reviewed estimates of γ_M for molecular fluids including water, hydrocarbon fluids, and metals, along with the *T* dependence of γ_M . The precise agreement between the measurements of Anderson³³ and the ME for such a wide range of materials is highly encouraging regarding the general applicability of the ME, at least as a good first approximation, to diverse condensed materials. As a general trend, we expect that anharmonic effects, as quantified by γ_M , tend to become larger with increasing molecular structural and energetic complexity.

At a purely mathematical level, the derivation of the ME simply requires the integration^{33,43,56} of a linear equation for B(P). It is evident that eq 6 neglects the higher-order terms in the P expansion of B whose incorporation has been the focus in refinements of the ME in applications to astrophysical and geophysical phenomena where P can be extremely large,⁵⁷ but these corrections are often relatively small, at least in small-molecule liquids,⁵⁶ and the T dependence of $(dB/dP)_o$ of simple molecules is often modest.^{43,58} The reader is warned, however, that measurements of the anharmonicity parameter γ_G , based on the defining equation in eq 2, can be appreciably dependent on T in polymers⁴⁷ so that the Tdependence of the P derivative $(dB/dP)_o$ in polymers of different types should be carefully examined. It is also notable that Poisson ratio ν ,⁵⁹ which is assumed to be constant in the Gilvarry's more fundamental formulation of the ME,^{28,29} varies in polymeric and other GF materials. We might naturally expect γ_G , and thus γ_M , to be T dependent. We return to this discussion in Section 3.

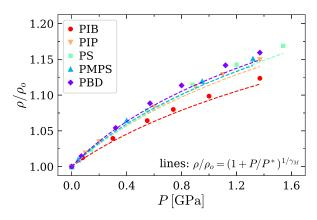


Figure 1: Pressure dependence of the density for polymer materials. The plot shows the reduced density ρ/ρ_o versus pressure P for different polymers at a temperature of T = 140 K. ρ_o is the density at ambient pressure. PIB, PIP, PS, PMPS, and PBD are short for polyisobutylene, polyisoprene, polystyrene, poly(methylphenyl siloxane), and 1,2-polybutadiene, respectively. Lines correspond to the equation: $\rho/\rho_o = (1 + P/P^*)^{1/\gamma_M}$. Experimental data were taken from ref 60, where the fitted parameters and experimental uncertainties are discussed.

As many of the references just mentioned are not recent, and oriented to metallic and inorganic materials of geophysical interest, it is worth pointing out the applicability of the ME to common polymeric and other GF materials of relatively recent interest, such as metallic glasses, as a basic 'reality check' given the importance of the ME in our development below. In Figure 1, we show the variation of the reduced density ρ/ρ_o with P for different polymers measured by the Sokolov group,⁶⁰ including polyisobutylene (PIB), polyisoprene (PIP), polystyrene (PS), poly(methylphenyl siloxane) (PMPS), and 1,2-polybutadiene (PBD). The ME exponents γ_M were found to equal 9.16, 8.66, 7.48, 8.73, and 9.12 for PIB, PIP, PS, PMPS, and PBD, respectively, and the isothermal compressibility parameter P^* was tabulated for these polymers by Sokolov and coworkers.⁶⁰ These estimates are to be compared with Baker's earlier estimates of a 'typical' value of 7.0 ± 0.2 for polymer materials,⁴⁷ as mentioned above. We shall see below that these values of γ_M are also comparable to those in our GET calculations and MD simulations of model polymeric GF liquids. We point out that the ME also provides an excellent description of relatively recent measurements on metallic GF materials.³⁴⁻³⁶

As a final point in this section, we mention that the EOS discussed above has implications for understanding many other important properties of condensed materials under high pressure conditions, such as the refractive index⁶¹ and dielectric properties⁶² and the pressure dependence of the melting temperature^{52,63–65} and the glass transition temperature,^{66,67} an application that we briefly consider in the present paper.

2 Methods

2.1 Generalized Entropy Theory

The GET essentials have been described in our recent works, ^{51,68,69} so we only present a brief summary here. The GET enables analytically investigating the influence of basic molecular parameters on polymer glass formation.³² The basic idea is to merge the lattice cluster theory $(LCT)^{70,71}$ for the thermodynamics of polymer systems and the Adam-Gibbs (AG) relation⁷² between the segmental structural relaxation time and the configurational entropy. The LCT yields an analytic expression for the Helmholtz free energy f as a function of temperature T, polymer filling fraction ϕ , molecular mass M, microscopic cohesive energy parameter ϵ_{lm} , bending energy parameter E_b , and a set of geometrical indices that reflect the size, shape, and bonding patterns of the monomers. Computations of the characteristic properties of polymer glass formation are achieved by first analyzing the T dependence of the configurational entropy per lattice site, $s_c = -\partial f/\partial T|_{\phi}$. For instance, the onset temperature T_A signals the onset of non-Arrhenius behavior of τ_{α} and can be determined by a temperature corresponding to the maximum s_c^* of s_c . The crossover temperature T_c separates two regimes of T with qualitatively different dependences of τ_{α} on T and is estimated from $\partial^2(Ts_c)/\partial T^2 = 0.3^2$ The determination of the glass transition temperature T_g follows its operational definition based on the condition, $\tau_{\alpha}(T_g) = 100$ s, where τ_{α} is computed from the AG relation,⁷²

$$\tau_{\alpha} = \tau_o \exp\left(\frac{\Delta G_o s_c^*}{k_B T s_c}\right). \tag{10}$$

The GET assumes that the high T vibrational prefactor equals $\tau_o = 10^{-13}$ s, a typical experimental estimate for polymers.⁷³ ΔG_o is the activation free energy at high T, which is anticipated from transition state theory (TST)^{74,75} to contain both enthalpic ΔH_o and entropic ΔS_o contributions, i.e., $\Delta G_o = \Delta H_o - T \Delta S_o$. Motivated by the approximation made by AG⁷² that the entropic contribution to the activation free energy is negligible and the experimental evidence³² that $\Delta H_o \approx 6k_BT_c$, the GET simply assumes that $\Delta G_o = 6k_BT_c$. The reasoning for such a relationship between ΔH_o and T_c has been discussed at length in ref 32, and we refer the reader to this reference for details. We note that ΔH_o can alternatively be estimated from experiment or simulation,⁷⁶ but the approximation adopted by the GET has the advantage that τ_{α} for polymer melts can be predicted based solely on molecular and thermodynamic parameters required to describe their thermodynamics. Finally, the characteristic temperature T_0 demarking the 'end' of glass formation,³² along the fragility index D, can be obtained from the Vogel-Fulcher-Tammann (VFT) equation,⁷⁷⁻⁷⁹

$$\tau_{\alpha} = \tau_0 \exp\left(\frac{DT_0}{T - T_0}\right),\tag{11}$$

where τ_0 is a prefactor. The VFT equation has been found to describe the T variation of τ_{α}

calculated from the GET³² rather well over a T range above $T_{\rm g}$, but below T_c . Notably, the GET allows for the direct calculation of τ_0 , D, and T_0 in terms of molecular parameters governing the thermodynamics of the fluid.³² There is a vibrational contribution to the prefactor τ_0 that scales inversely to an average phonon frequency, which is assumed to take a 'typical' value in molecular liquids, 10^{-13} s, although this time scale can be estimated precisely from the initial decay of the velocity autocorrelation function of the polymer segments or from an instantaneous normal mode analysis.⁸⁰

The present paper considers a melt of chains with the structure of polypropylene (PP) under a range of fixed P conditions, where the P range is selected to ensure that thermodynamic scaling holds.⁸¹ In all our calculations, the cell volume parameter is $V_{\text{cell}} = 2.5^3 \text{Å}^3$, the chain length is $N_c = 8000$, the cohesive energy parameter is $\epsilon_{lm}/k_B = 200$ K, and the bending energy parameter is $E_b/k_B = 640$ K. The selected chain length is typical of high molecular masses, for which τ_{α} remains nearly unchanged with varying N_c . The choices of ϵ_{lm} and E_b yield a thermodynamic scaling exponent that is consistent with the value estimated from our simulations, as shown in Section 3.

2.2 Molecular Dynamics Simulation

Our simulation study of polymer glass formation is based on a coarse-grained bead-spring model of polymer melts.^{82,83} Details for this model have been given elsewhere,⁵⁰ along with the simulation methodology, so our description is brief. This model assumes that each polymer chain is composed of a number of connected beads, where bond connectivity along neighboring beads is maintained by the finitely extensible nonlinear elastic (FENE) potential,^{82,83}

$$U_{\text{FENE}}(r) = -\frac{1}{2}k_b R_0^2 \ln\left[1 - \left(\frac{r}{R_0}\right)^2\right] + 4\varepsilon \left[\left(\frac{\sigma}{r}\right)^{12} - \left(\frac{\sigma}{r}\right)^6\right] + \varepsilon, \quad (12)$$

where r denotes the distance between two beads and ε and σ are the length and energy scales associated with the Lennard-Jones (LJ) potential. The first erm of eq 12 extends to R_0 , and the second term has a cutoff at $2^{1/6}\sigma$. Common choices are adopted for the parameters k_b and R_0 , namely, $k_b = 30\varepsilon/\sigma^2$ and $R_0 = 1.5\sigma$. Chain stiffness is controlled by an angle potential with the following form,⁸⁴

$$U_{\text{bend}}(\theta) = -a_{\theta} \sin^2(b_{\theta}\theta), \ 0 < \theta < \pi/b_{\theta}, \tag{13}$$

where the bond angle is given by $\theta = \cos^{-1}[(\mathbf{b}_j \cdot \mathbf{b}_{j+1})/(|\mathbf{b}_j||\mathbf{b}_{j+1}|)]$ in terms of the bond vector $\mathbf{b}_j = \mathbf{r}_j - \mathbf{r}_{j-1}$ between two neighboring beads j and j-1. We adopt $b_{\theta} = 1.5$ based on our previous work.⁸⁵ Nonbonded pair interactions are described by a truncated-and-shifted LJ potential,

$$U_{\rm LJ}(r) = 4\varepsilon \left[\left(\frac{\sigma}{r}\right)^{12} - \left(\frac{\sigma}{r}\right)^6 \right] + C(r_{\rm cut}), \ r < r_{\rm cut}, \tag{14}$$

where $C(r_{\rm cut})$ is a constant to ensure that $U_{\rm LJ}$ varies smoothly to zero at the cutoff distance $r_{\rm cut}$. In the present work, we use $r_{\rm cut} = 2.5\sigma$ to include attractive nonbonded interactions.

Each chain has 120 beads and the total bead number is N = 12000 in our polymer system. In accord with our calculations based on the GET, the chain length with 120 beads lies in a mass regime where the segmental dynamics is insensitive to changes in molecular mass. We describe all quantities and results from MD simulations in standard reduced LJ units. Specifically, length, time, temperature, and pressure are, respectively, given in units of σ , τ , ε/k_B , and ε/σ^3 , where $\tau = \sqrt{m\sigma^2/\varepsilon}$ with m being the bead mass and k_B is Boltzmann's constant. We utilize the HOOMD-blue simulation package^{86–88} to perform all our simulations, and details can be found in refs 50 and 85.

3 Results and Discussion

3.1 Thermodynamic Scaling in the Arrhenius Relaxation Regime

We first consider a relationship between dynamics and thermodynamics in the high T Arrhenius regime where TST in its classical form^{74,75} is applicable. The application of P modifies the enthalpy $\Delta H_A(P)$ of activation as,

$$\Delta H_A(P) = \Delta H_A(0) + PV_{\text{act}},\tag{15}$$

where $V_{\rm act}$ is the activation volume and the 'A' subscript on $\Delta H_A(P)$ and its zero pressure analog $\Delta H_A(0)$ serve as a reminder that our discussion is limited to the Arrhenius regime where $\Delta H_A(P)$ is independent of T. As noted by Keyes,⁸⁹ the results of Slater,⁴⁶ based on the elasticity theory of Eshelby,⁹⁰ and the Grüneisen's extension of the Debye model of anharmonic solids indicate that $V_{\rm act}$ can be directly estimated from $\Delta H_A(0)$ in terms of γ_M and $\kappa_{T,o}$,

$$V_{\rm act} = \gamma_M \kappa_{T,o} \Delta H_A(0). \tag{16}$$

 $\Delta H_A(P)$, in turn, takes the following form,

$$\Delta H_A(P) = \Delta H_A(0)(1 + \gamma_M \kappa_{T,o} P) = \Delta H_A(0)(1 + P/P^*) = \Delta H_A(0)(V/V_o)^{-\gamma_M}, \quad (17)$$

where we have used eq 5. See ref 91 for a discussion of eq 16 and its applicability to polymer materials. The effect of anharmonicity on the activation energy for relaxation thus leads to a rescaling of $\Delta H_A(P)$ in the P = 0 reference state by a V-dependent factor. We then see that the dimensionless activation energy $\Delta H_A(P)/k_BT$ scales as,

$$\Delta H_A(P)/k_B T \sim (\epsilon/k_B T)(V/V_o)^{-\gamma_M} \sim (\epsilon/k_B T)(\rho/\rho_o)^{\gamma_M},\tag{18}$$

where ϵ is a cohesive interaction parameter describing the strength of attractive interparticle interactions (e.g., the well depth of intermolecular potential) required to make the Tfactor dimensionless,^{51,92,93} which is denoted ϵ_{lm} in our lattice model. The appropriate dimensionless structural relaxation time and diffusion coefficient in the Arrhenius regime are then a function of $(\epsilon/k_B T)(\rho/\rho_o)^{\gamma_M}$. The existence of this reduced scaling indicates that it is problematic to naively replace T by reciprocal volume fraction⁹⁴ or pressure⁹⁵ in models or correlative expressions of the T dependence of the relaxation time or diffusion coefficient of molecular GF liquids. This scaling has been confirmed in simulations of model simplified metallic GF liquids in the Arrhenius regime by Tarjus and coworkers,⁹⁶ where γ_M was estimated to be about 4, as in classical estimates for metals. This is a typical value of γ_M in metallic materials and Keyes⁸⁹ took this a general estimate of the proportionality factor in eq 16 (See Figure 1 in ref 89). Alba-Simionesco et al.⁹⁷ and Dreyfus et al.⁹⁸ observed that the scaling relation holds over a wide range of T for a wide range of GF liquids. In the next section, we attempt to understand the origin of this unexpected phenomenon.

We remark that the argument for the 'activation energy' ΔH_A by Keyes⁸⁹ is an early variant of the 'shoving model'^{99–101} in which ΔH_A is modeled as being proportional to the shear modulus G based on the continuum theory arguments of Eshelby⁹⁰ for the energetic cost of displacing molecules in a condensed material as a description of the activation energy. Other authors have suggested that the activation energy should be more appropriately proportional to the bulk modulus B.^{102–104} Given that the Poisson ratio has been assumed to be constant in the Gilvarry formulation^{28,29} of the ME extending the Debye theory and the P dependence on the differential change of the shear modulus, this alternative model of ΔH_A leads to exactly the same result as noted by Keyes.⁸⁹ Of course, the variation of the Poisson ratio in cooled liquids at low T, which has been observed experimentally in PS and other GF liquids, means that we must be prepared to consider a T-dependent anharmonicity in the description of cooled liquids in the T regime below the onset temperature T_A for non-Arrhenius relaxation and diffusion. We consider the implications of a T-dependent anharmonicity in Section 3.7.

Parenthetically, we also note that Keyes⁸⁹ suggested a tentative expression for the activation entropy ΔS_A in which the anharmonicity parameter γ_M likewise arises, $\Delta S_A =$ $\gamma_M \alpha_P \Delta H_A$, a relation that draws upon the earlier arguments of Lawson¹⁰⁵ and the highly influential work of Wert and Zener.¹⁰⁶ This relation is quite interesting since any change of molecular structure or interaction that alters the anharmonicity should alter the entropy and enthalpy of activation in a proportionate fashion, a phenomenon termed the 'entropyenthalpy compensation' (EEC).^{107–109} Moreover, for materials in the low T solid state, α_P can be taken to be essentially constant, so that we can use the near constancy $\alpha_P T_m$ for crystalline materials and $\alpha_P T_g$ for glassy materials to arrive at an approximate proportionality between ΔS_A and $1/T_m$ and $1/T_g$, respectively. Such a phenomenology, whose origin is discussed below in Section 3.8, is widely observed in diverse crystalline and glass materials.^{110–121} In particular, it seems suitable to choose $\alpha_P T_g = 0.16$ based on the empirical rule of Boyer and Bondi for polymers, which indicates that $\alpha_P T_g$ lies in the range 0.016 to 0.19,¹²² which implies $\Delta S_A \approx \Delta H_A/T_g$ if we take γ_M to have a representative value of about 6, a value roughly consistent with our results from the GET and MD simulations below for coarse-grained models of polymer fluids. The product $\alpha_P T_g$ is also nearly constant in metallic GF materials¹²³ and $\alpha_P T_m$ is well-known to be fairly constant in metallic crystalline materials.¹²⁴ Curiously, the Keyes relation for ΔS_A implies that the compensation temperature correlates with T_m for crystalline materials and T_g for materials having a strong propensity to form glasses. We plan to investigate ΔS_A systematically in the future in view of evidence that this quantity is closely related to the dynamics of condensed materials. We note that the AG model⁷² and the GET³² simply neglect the activation entropy, which is arguably a major shortcoming of these models.

3.2 Thermodynamic Scaling in the Non-Arrhenius Relaxation Regime

It is not immediately clear whether or not the scaling in eq 18 applies in the T regime below the onset temperature T_A for non-Arrhenius relaxation, a regime that is evidently the most practically interesting for polymeric and other GF liquids. We can anticipate that anharmonic interaction effects become more prevalent in the T regime below T_A and that these interactions presumably give rise to collective particle motion underlying the non-Arrhenius relaxation.^{49,50,93,120,125-141} In Section 3.7, we show that the growth of collective motion identified in our simulated polymer melts follows an increase in the anharmonic interaction strength, as quantified by the derivative of the bulk modulus with respect to P.

An impressive body of evidence from both experiment and simulation indicates that the thermodynamic scaling exponent γ obtained from estimates of viscosity and relaxation time lies in the broad range of 0.18 to 8.5.¹ Notably, thermodynamic scaling appears to hold over the entire T range of glass formation in diverse materials,^{1,3,4} leading to different theoretical rationalizations of this fact. Some authors^{142,143} have suggested that this scaling property derives from a 'hidden symmetry' associated with the power-law nature of the pairwise repulsive intermolecular potential that is typical of molecular fluids, along with the assumption that attractive intermolecular interactions can be neglected in fluids in comparison to the harsh repulsive interactions in liquids.^{142,143} Alternatively, Casalini, Roland, and coworkers^{144–146} have emphasized that thermodynamic scaling arises from a scaling property of the fluid configurational entropy, a thermodynamic explanation with no obvious relation to the functional form of the intermolecular potential.^{142,143} Recent simulation studies of numerous GF liquids, including polymeric,^{147–149} ionic and molecular,^{150,151} and metallic GF liquids,¹⁵² have indicated that the pressure-energy correlations associated with the power-law potential and the associated virial theorem linking the potential and kinetic energies of the fluid do not generally exist so that the power-law potential argument cannot be a general explanation for thermodynamic scaling. We also note an instructive study of thermodynamic scaling in polymeric fluids based on the GET⁸¹ where the thermodynamic scaling of the segmental

structural relaxation time was observed and the scaling exponent γ was found to depend on the chain length, chain rigidity, cohesive interaction strength, and side-group length, factors that evidently influence the fragility of glass formation. The GET is based on a lattice model to enable analytically tractable calculations of the configurational entropy density s_c , where the intermolecular potential roughly has the form of a square-well potential. The potential is invariant in polymer melts having different molecular parameters that obviously greatly influence the thermodynamic scaling exponent, γ . This provides unequivocal evidence for the existence and practical importance of configurational anharmonicity on the properties of polymers and other molecular materials. Calculations based on the GET⁸¹ also confirmed the approximate inverse relation between γ and the constant volume fragility parameter m_V and the nearly linear relation between m_V and its constant pressure fragility counterpart m found experimentally by Casalini and Roland.^{153,154} These results also strongly support the view of thermodynamic scaling proposed by Casalini and Roland,¹⁴⁵ which emphasizes that thermodynamic scaling reflects the influence of anharmonic interactions on the T dependence of the configurational entropy. We next probe the extent to which thermodynamic scaling applies to the configurational entropy based on the GET and the extent of cooperative exchange motion based on MD simulations to examine the interpretation of Casalini and Roland^{153,154} more quantitatively.

Casalini and Roland¹⁴⁵ have previously investigated the thermodynamic scaling of excess entropy estimates of model GF liquids, a quantity that is often taken as an experimental counterpart of the configurational entropy, which cannot be directly measured experimentally, and they found that the thermodynamic scaling exponent for the configurational entropy was somewhat different than that for dynamic properties. It was not clear how much the same conclusion was affected by their approximate estimate of the configurational entropy, however. We can completely avoid the uncertainties in estimates of the configurational entropy in our calculations based on the GET. The MD simulations should be helpful in establishing the extent to which the scaling property of the configurational entropy is transferable to the dynamics of GF liquids.

3.3 Thermodynamic Scaling based on the GET

The GET involves a combination of the LCT of polymer thermodynamics, developed initially by Freed and coworkers,^{70,71} to address the thermodynamics of multicomponent polymers having nontrivial monomer structure, with the AG relation,⁷² which provides a formal link between the thermodynamics and dynamics of GF materials. We have calculated s_c for many systems in the past, but we never tested whether or not s_c exhibits thermodynamic scaling. The observation of thermodynamic scaling over a wide T range and the consistency of the same scaling with the GET evidently require that thermodynamic scaling should exist. Moreover, the scaling found in the high T Arrhenius regime must match the thermodynamic scaling in the T regime below the onset temperature T_A for non-Arrhenius relaxation and diffusion. This is not at all obviously true, and examining thermodynamic scaling provides a strong test for the GET framework and an opportunity to learn more about this mysterious phenomenon.

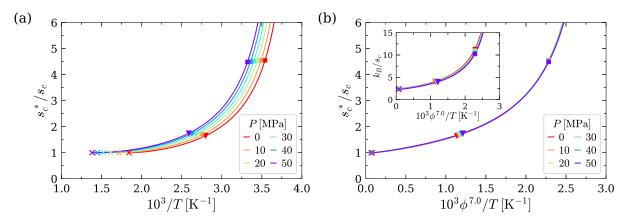


Figure 2: Generalized entropy theory test of thermodynamic scaling of the configurational entropy density. (a) Configurational entropy density ratio s_c^*/s_c versus inverse temperature $10^3/T$ for a range of P. The cross, triangle, and square symbols indicate the positions of the onset T_A , crossover T_c , and glass transition temperatures T_g of glass formation, respectively. (b) s_c^*/s_c versus $10^3\phi^{\gamma}/T$ with $\gamma = 7.0$ for this particular polymer model. The exponent γ can be tuned by changing molecular parameters, such as chain length, cohesive interaction strength, chain stiffness, monomer structure, etc. The inset in panel (b) shows that s_c by itself *does not* exhibit thermodynamic scaling.

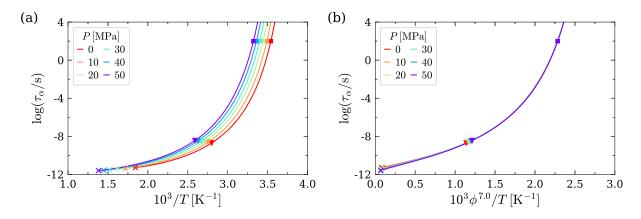


Figure 3: Generalized entropy theory test of thermodynamic scaling of the structural relaxation time. (a) Logarithm of the structural relaxation time τ_{α} versus inverse temperature $10^3/T$ for a range of P. The cross, triangle, and square symbols indicate the positions of the onset T_A , crossover T_c , and glass transition temperatures T_g of glass formation, respectively. (b) $\log \tau_{\alpha}$ versus $10^3 \phi^{\gamma}/T$ with $\gamma = 7.0$. Note that the values of τ_{α} at T_A and T_c are relatively insensitive to P for the range of P investigated.

In Figure 2a, we show the configurational entropy density ratio s_c^*/s_c versus $10^3/T$ calculated from the GET for a model of polymer fluids over a wide range of T for a range of fixed P values ranging from 0 MPa to 50 MPa. We see that altering P greatly changes the T dependence of s_c^*/s_c .

We now attempt to rescale all our data for s_c^*/s_c by invoking the existence of thermodynamic scaling in Figure 2b. All our curves for s_c^*/s_c indeed reduce to a remarkably universal master curve in terms of ϕ^{γ}/T with $\gamma = 7.0$, where this exponent is dependent on the particular polymer model.⁸¹ Note that ϕ is the *dimensionless* filling fraction defined by the ratio of the total number of united-atom groups to the total number of lattice sites. In the GET, the density, analogous to ρ in our simulations, may be defined by ϕ/V_{cell} with V_{cell} being the volume of a single lattice site, but we adopt ϕ in our analysis for convenience. Evidently, the GET gives rise to a thermodynamic scaling of s_c^*/s_c . Thermodynamic scaling for s_c^*/s_c also holds if we vary molecular parameters, such as chain length, cohesive interaction strength, chain stiffness, and monomer structure, and the exponent γ clearly depends on the polymer molecular structure and other factors that influence molecular packing in space and the 'anharmonicity' of the intermolecular interactions.⁸¹ We emphasize again that these anharmonic interactions are of a many-body nature rather than being related to the form of the local pair potential. However, thermodynamic scaling does not hold for s_c itself, as shown in the inset of Figure 2b, since the high T limit of s_c , s_c^* , depends strongly on monomer structure, chain stiffness, and cohesive interaction strength.^{32,155} It would then appear that s_c^* , which can be estimated from simulation,¹²⁶ provides a measure of the configurational anharmonicity of the intermolecular interactions that might have useful applications in the determination of optimal intermolecular potentials for simulations of fluid properties. The GET allows for the calculation of s_c^* as a function of molecular and thermodynamic parameters. The results in the inset of Figure 2b indicate that s_c^* has significance for understanding thermodynamic scaling and deserves further systematic investigation.

We next consider how thermodynamic scaling impacts the segmental structural relaxation time τ_{α} in the GET to gain insight about the consistency of the exponent γ in both the Arrhenius and non-Arrhenius relaxation regimes. The GET involves no free parameters other than molecular parameters and thermodynamic variables, such as P and T, but the model does involve some assumptions that we have discussed elsewhere.^{32,68,69} Figure 3a shows our predictions of τ_{α} over a range of T for a range of fixed P, and Figure 3b shows the corresponding reduced variable plot indicating that all our data can be reduced to a universal scaling curve in the entire range of glass formation from T_A to a T range below the glass transition temperature T_g , where equilibrium measurements are normally not even possible. We view the reduction Figure 3b as being truly remarkable. Importantly, the reduced density-temperature variable is the same in the T regime below T_A as in the Arrhenius regime so that our arguments above for the calculation of γ_M apply to the entire liquid state regime.

3.4 Thermodynamic Scaling based on Molecular Dynamics Simulation

We further examine the remarkable thermodynamic scaling through a consideration of the extent of collective motion in GF liquids, as quantified by the average length L of stringlike cooperative motion observed generally in simulations of GF liquids, ^{49-51,93,120,125-137,137-141} which has been found to play a key role in determining the activation energy for relaxation and which is closely related to the configurational entropy in the GET.³² In particular, many past works have shown that L/L_A , where L_A is a residual collective motion occurring at T_A and is something not envisioned in the original AG model,⁷² corresponds to the AG counterpart, s_c^*/s_c . The determinations of T_A and L from simulations can be found in our previous works.^{50,51} Notably, AG also did not consider constant V versus constant P conditions, which can greatly influence how the model is 'interpreted'.³² Note also that even apart from the difference between the configurational entropy and the excess entropy, the usual experimental choice, molar excess entropy, instead of its entropy density counterpart, ³² We stress again that only the configurational entropy density ratio exhibits thermodynamic scaling in the GET.

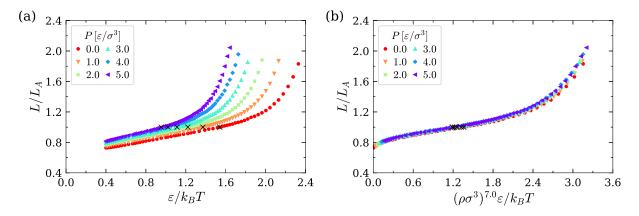


Figure 4: Simulation test of thermodynamic scaling of the extent of stringlike cooperative motion. (a) Normalized average string length L/L_A versus inverse temperature ε/k_BT for a range of P. The cross symbols indicate the positions of the onset temperature T_A of glass formation. (b) L/L_A versus ($\rho\sigma^3$) $\gamma\varepsilon/k_BT$ with $\gamma = 7.0$.

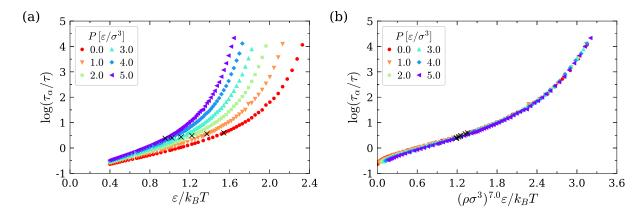


Figure 5: Simulation test of thermodynamic scaling of the structural relaxation time. (a) Logarithm of the structural relaxation time τ_{α} versus inverse temperature $\varepsilon/k_B T$ for a range of P. The cross symbols indicate the positions of the onset temperature T_A of glass formation. (b) $\log \tau_{\alpha}$ versus $(\rho\sigma^3)^{\gamma}\varepsilon/k_B T$ with $\gamma = 7.0$.

Accordingly, we plot L/L_A versus ε/k_BT in Figure 4, based on the simulations of a model of flexible polymer melts over a wide range of T for a range of fixed P that we have described in a previous work.⁵⁰ As in Figure 2, we first show our results for L/L_A for a range of fixed P in Figure 4a and then in the thermodynamic scaling form in Figure 4b. It is evident that L/L_A in our simulated polymer melt exhibits thermodynamic scaling as in our GET analysis of s_c^*/s_c where the scaling exponent γ is again near 7.0, a value consistent with typical values of γ_M from EOS studies.^{47,60} The observation of thermodynamic scaling is also consistent with the 'identification' of the strings with the abstract 'cooperatively rearranging regions' hypothesized by AG.⁷²

Again mirroring our analysis based on the GET, Figure 5 shows our simulation estimates of τ_{α} from the intermediate scattering function⁵⁰ over a range of T for a range of fixed P, where we first show $\log \tau_{\alpha}$ versus ε/k_BT in Figure 5a and the corresponding reduction based on thermodynamic scaling in Figure 5b. The thermodynamic scaling reduction of τ_{α} is excellent, as found for the viscosity, diffusion coefficient, and other dynamical properties for diverse GF liquids.¹ We can't help but marvel about this remarkable phenomenon and its mathematical and physical origin. In particular, it is not clear why s_c^*/s_c should exhibit the thermodynamic scaling property, given that the GET results are completely insensitive to the form of the intermolecular potential. Could there be some effective many-body potential responsible for this remarkable scaling? It is notable that the original continuum mechanics type of arguments by Murnaghan^{23,30} to deduce his highly successful EOS for condensed matter only required the P dependence of the bulk modulus B to be nearly linear over a wide range of P. This result, in conjunction with the theoretical derivation of the ME by Gilvarry,^{28,29} based on an extension of the Debye theory to include anharmonicity and the quantification of anharmonicity suggested by Grüneisen,²⁷ indicates that anharmonic interactions are apparently the key to understanding thermodynamic scaling and by extension variability in collective motion and fragility of GF liquids, as these interactions are critical for understanding the existence of thermal expansion of solids and T-dependent moduli¹⁵⁶ and the thermal conductivity of non-metallic solid materials.^{157,158}

We note that the work of Sastry and coworkers¹⁵⁹ indicates that the AG model exhibits thermodynamic scaling for the structural relaxation time in the Kob-Anderson model if the density scaling of the high temperature activation energy parameter of the AG model (designated as A) is considered. This is broadly consistent with our results, along with the experimental observations of Masiewicz et al.¹⁶⁰ These findings are purely empirical, but they support the origin of thermodynamic scaling as being related to the scaling of s_c .

3.5 Thermodynamic Scaling as Filter for Assessing Theories of Glass Formation

Dyre and coworkers¹⁴³ have argued that thermodynamic scaling, apart from its theoretical and practical significance, has the additional value as offering a 'filter' for assessing theories of glass formation. Even though one may argue about why thermodynamic scaling exists, theories that do not give rise to this property should be rejected. We discuss the power of this way of thinking by considering some alternative models than the AG model⁷² in relation to thermodynamic scaling. In particular, there are alternative models of the dynamics of GF liquids that emphasize, for example, the dependence of the structural relaxation time and diffusion coefficient on the static structure factor in the long wavelength limit, S(0),^{161–167} and the mean square displacement on a caging timescale on the order of a picosecond, i.e., the so-called 'Debye-Waller parameter', $\langle u^2 \rangle$.^{168,169} It is not obvious on the surface whether these models are related to the AG model, and whether the central quantities in these models should exhibit thermodynamic scaling.

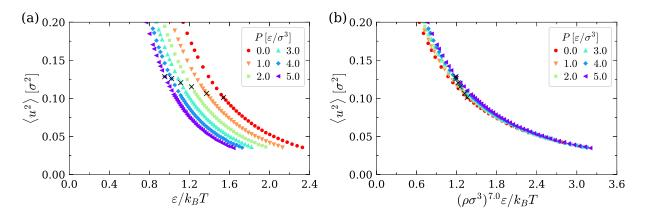


Figure 6: Simulation test of thermodynamic scaling of the Debye-Waller parameter. (a) Debye-Waller parameter $\langle u^2 \rangle$ versus inverse temperature $\varepsilon/k_B T$ for a range of P. The cross symbols indicate the positions of the onset temperature T_A of glass formation. (b) $\langle u^2 \rangle$ versus $(\rho\sigma^3)^{\gamma}\varepsilon/k_B T$ with $\gamma = 7.0$. The result in panel (b) shows a reasonably successful, but not perfect, transformation of $\langle u^2 \rangle$ to a reduced variable description consistent with the thermodynamic scaling exhibited by τ_{α} .

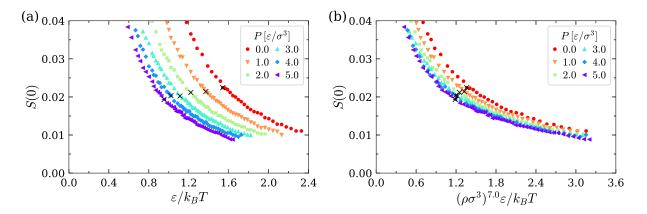


Figure 7: Simulation test of thermodynamic scaling of the long wavelength limit of the static structure factor. (a) Long wavelength limit S(0) of the static structure factor versus inverse temperature ε/k_BT for a range of P. The cross symbols indicate the positions of the onset temperature T_A of glass formation. (b) S(0) versus $(\rho\sigma^3)^{\gamma}\varepsilon/k_BT$ with $\gamma = 7.0$. The result in (b) shows that a transformation to a reduced variable description based on the thermodynamic scaling exhibited by τ_{α} is not successful for S(0).

Figures 6 and 7 show our attempt at finding a reduced scaling for $\langle u^2 \rangle$ and S(0) estimated from our simulations. In Figure 6, we find that thermodynamic scaling provides a reasonable description of our simulation observations of $\langle u^2 \rangle$, although the thermodynamic scaling of $\langle u^2 \rangle$ is apparently not as perfect as in the case of s_c/s_c^* . Further investigations are required to determine whether the small deviations from thermodynamic scaling arise from numerical uncertainties or other factors not yet identified.

The deviation from thermodynamic scaling is well beyond numerical uncertainties in the case of S(0) in Figure 7. S(0) is proportional to the isothermal compressibility of the fluid, so one might have thought that such a quantity would exactly exhibit the pressurepotential energy correlations emphasized by Dyre and coworkers¹⁴³ as a possible origin of thermodynamic scaling in many real liquids. While the estimates of S(0) based on S(q) may depend on the system size, we have confirmed that varying the system size over a reasonable range does not change our results for S(0) in any substantial way. The inordinately largescale simulations of Chremos¹⁷⁰ indicate that our estimates of S(0) in the present work are reliable. Apparently, the system cannot be too small to make reliable estimates of S(0). Our simulations and the work of Chremos show that the lowest wavenumber q should be $\sim 0.5\sigma^{-1}$ in the present polymer model, which corresponds to a total bead number of ~ 2000 for a typical number density of $\rho = 1$. Moreover, it should be noted that the estimates of S(0)by first calculating κ_T and ρ by the usual sum rule for S(0) may yield somewhat different results, where the difference should be larger for lower T. There are long-range correlations developing in the system that cause deviations from the sum rule relating κ_T , ρ , and $k_B T$ to S(0). Since long-range correlations can be expected in GF liquids, this matter should be investigated further in the future.

The simple fact that S(0) clearly does not exhibit thermodynamic scaling means that we may reject the mode-coupling theory¹⁷¹ and the nonlinear Langevin equation theory^{161–163} and its recent extension, the elastically cooperative nonlinear Langevin theory^{164–167} as acceptable models of GF liquids, based on the 'filter criterion' of Dyre and coworkers.¹⁴³ Berthier and Tarjus¹⁷² have come to the essentially same conclusion regarding the physically inadequacy of the mode-coupling theory and its variants because this class of 'generalized free volume' theories presume that the pair correlation function g(r), or its integral S(0), determines the dynamics of fluids. In physical terms, our analysis means that 'structure', based on S(0) or properties derived from g(r), does not by itself determine the dynamics of liquids.

Dyre and coworkers¹⁷³ have clarified the origin of the 'breakdown' of thermodynamic scaling of S(0) in condensed fluids through the analysis of many of the virial-related thermodynamic properties of materials composed of atomic species interacting through the ubiquitous LJ potential. As well-known,^{174,175} thermodynamic scaling is exactly recovered if the attractive contribution to the LJ potential is formally assumed to vanish, but this powerlaw density-temperature scaling no longer holds when the attractive component to the LJ potential is included.¹⁷³ An attractive interaction is essential for the stability of condensed matter at constant P so we may rather generally expect virial-related properties, such as S(0), to not exhibit thermodynamic scaling, a result that accords with our analytic results based on the GET and our simulations of polymeric GF liquids discussed below.

Of course, the loss of 'thermodynamic scaling' does not imply that a more general densitytemperature scaling does not exist. Dyre and coworkers^{176,177} have shown how to derive generalized density-temperature scaling relations from the same type of potential-virial correlations as found in the case of a purely repulsive power-law interatomic potential, and they have discussed the significance of these generalized density-temperature scaling relations, when they exist, for the dynamics of model condensed materials. In particular, they have devised a classification scheme of liquids (Roskilde simplicity classification of liquids based on 'isomorphs') based on these extended density-temperature scaling relationships.^{176,177}

Recent computational studies of a range of GF liquids, including polymeric, ^{147–149} ionic^{150,151} and certain metallic GF liquids, ¹⁵² have shown that the virial-potential scaling that is central to the existence of generalized density-temperature scaling does not hold, which minimally

seems to imply that this classification scheme is of limited value for polymeric GF liquids, which are our main interest. Nonetheless, the work of Dyre and coworkers¹⁷³ provides significant insight into how attractive interactions 'break the scaling symmetry' responsible for the simple power-law scaling of the compressibility factor, and other thermodynamic properties related to the pair correlation function. This finding has far reaching implications for the theories of the dynamics of GF liquids, such as the conventional mode-coupling theory of glass formation,¹⁷¹ that predict that a relation between the structural relaxation time and equilibrium 'structural parameters' derived from g(r), such as S(0), and the isothermal compressibility, κ_T . We note that a lack of consistent density-temperature scaling also arises in the peak height of the 4-point density function, a higher-order density correlation function than S(0), which is often considered to be a measure of 'dynamic heterogeneity' in GF liquids.¹⁷⁸

Recently, there have been efforts to address the problems in existing mode-coupling type formulations of the dynamics of GF liquids just noted. Dell and Schweizer¹⁷⁹ recognized the general failure of mode-coupling approaches in which collective interparticle interactions are modeled by S(0), and they addressed this fundamental problem in an extended mode-coupling approach, along with a series of approximations, to account for the effect of attractive interparticle interactions. Interestingly, their extended mode-coupling theory framework can apparently account for many of the shortcomings identified in earlier simulations of model atomic GF liquids based on the assumption that interparticle interactions are dominated by pairwise repulsive interactions alone. Perhaps most importantly from the standpoint of the present paper, Dell and Schweizer¹⁷⁹ found that their extended theory was consistent with thermodynamic scaling when applied to model atomic GF liquids studied previously. This promising extension of mode-coupling theory, along with novel additional elements included by Dell and Schweizer,¹⁷⁹ requires further validation and has not been applied to the much more complicated case of polymeric GF liquids. At this stage of development, we note that the structural relaxation time of even these toy atomic fluids is not simply a function of S(0) in the proposed modified mode-coupling theory so the absence of thermodynamic scaling for S(0) cannot be used to exclude the new model of Dell and Schweizer.¹⁷⁹ It will be interesting to see how this improved mode-coupling theory performs in the future for more complex GF liquids.

We shall see below that we may recover a consistent thermodynamic scaling by subjecting the isothermal compressibility to a density dependent transformation that relates this property to the configurational entropy, allowing us to obtain a reduced isothermal compressibility that satisfies thermodynamic scaling. These relations give us hope of a thermodynamic relation between the dynamics and thermodynamics of GF liquids built around the configurational entropy density and properties related to the configurational entropy density.

We finally point out that the occurrence of thermodynamic scaling is not itself a sufficient criterion for the validity of a model of glass formation. Fluids that exhibit strong correlations between the virial and potential energy fluctuations from the existence of a power-law intermolecular potential exhibit thermodynamic scaling, but molecular fluids do not normally exhibit strongly correlating dynamics because the presence of chemical bonds tends to lead to the loss of these correlations. This situation would seem to preclude the use of atomic GF liquids as model systems for describing the dynamics of molecular GF fluids. Of course, purely density-based 'free volume' models of glass formation can be ruled out because such models are inherently inconsistent with thermodynamic scaling. Dyre and coworkers¹⁴³ are indeed correct in indicating that thermodynamic scaling offers an important criterion for checking the validity of models of glass formation. We view the violation of thermodynamic scaling for S(0) and other properties related to the fluid pair correlation function g(r) as providing further evidence in favor of the interpretation of thermodynamic scaling originally proposed by Casalini and Roland.¹⁴⁵

3.6 Relationship between Configurational Entropy and Isothermal Compressibility

Although the GET is helpful in understanding the origin of thermodynamic scaling as being fully consistent with this model of the dynamics of GF liquids, the inherent difficulty, if not plain impossibility, of estimating the configurational entropy density s_c in measurements is certainly a downside of the entropy model of glass formation. Of course, there is no real problem if we express the thermodynamic scaling from the GET in terms of temperature and molecular parameters, but this situation makes us wonder if there are any other thermodynamic properties that exhibit thermodynamic scaling, which are more readily accessible experimentally and might serve as a surrogate for s_c in the GET. It is certainly helpful that the GET allows us to calculate any thermodynamic property that we can think of to examine the above possibility. The fragility parameter D of the VFT equation or the steepness parameter m, quantifying the strength of the T dependence of the structural relaxation and diffusion at constant pressure or volume, may be calculated in terms of only the molecular and thermodynamic parameters required to specify the thermodynamic properties of the material. It is clearly of some advantage that we have a fully predictive theory of all these quantities in our quest for an alternative to s_c .

As others had done before,¹⁵¹ we have found that the Debye-Waller parameter $\langle u^2 \rangle$ exhibits thermodynamic scaling to a good approximation, which gives us hope that some other thermodynamic properties might obey thermodynamic scaling. This observation can further be taken as a major clue of where we should look for such a property that encodes similar information as s_c .

We have long viewed $\langle u^2 \rangle$ as corresponding to a kind of 'dynamical free volume' that is related to the local compressibility rather than a static geometrical size of cavities on a scale set by the particles by density fluctuations as in traditional 'free volume' models emphasizing density and the 'structure' of the fluid. $\langle u^2 \rangle$ largely reflects the thermal energy of the molecules and the same can be said to be true of the isothermal compressibility κ_T of the material, which is the inverse of the bulk modulus, B. κ_T is clearly accessible by mechanical or sound propagation measurements or through measurements of the structure factor at long scattering wavelengths, S(0), in conjunction with estimates of the density through a well-known thermodynamic relation, $\kappa_T = \rho k_B T/S(0)$. κ_T is also an attractive quantity to consider for developing a description of the dynamics of GF liquids because, as we have discussed in Section 1, this property is central to defining the EOS of condensed materials and its derivatives clearly encode information about the anharmonicity of the interparticle interactions in the condensed state. While it is clear from a direct analysis based on the GET, and validating coarse-grained MD simulations, that κ_T does not normally exhibit thermodynamic scaling in molecular GF liquids, we might then consider if any obvious transformation of κ_T might give rise to the definition of a reduced compressibility which has the thermodynamic scaling property and which has some relationship to s_c/s_c^* . We next show that this is indeed the case.

We start by noting that the T variation of $\langle u^2 \rangle$ varies in a way that changes as one approaches various temperatures that are characteristic of glass formation, and thus, our transformation of κ_T should show some recognition of these characteristic temperatures. For example, we have repeatedly observed over the admittedly limited T range accessible to equilibrium simulations that $\langle u^2 \rangle$ at low T scales linearly with T and apparently extrapolates to zero at a temperature consistent with the VFT temperature T_0 , deduced from the structural relaxation time.^{180–184} The word 'extrapolation' is emphasized here as we do not literally believe that $\langle u^2 \rangle$ vanishes at T_0 any more than we think that s_c actually vanishes at its corresponding Kauzmann temperature T_K , which likewise relies on an extrapolation from the T regime above T_g . In the GET, T_K is basically equivalent to T_0 because the VFT functional form is predicted to hold rather well over the T range between T_g and the crossover temperature T_c , which is typically about $(1.2 - 1.3)T_g$, depending on chain length, chain stiffness, cohesive interaction strength, monomer structure, pressure, etc.

The thermodynamic scaling of $\langle u^2 \rangle$ at low T suggests that we consider the *relative* isother-

mal compressibility, $\Delta \kappa_T \equiv \kappa_T - \kappa_{T,0}$ with $\kappa_{T,0}$ being the value of κ_T at T_0 , which mathematically acknowledges that there are 'special' temperatures involved in glass formation and which by construction vanishes at T_0 . It is important to note that T_0 can be measured experimentally and $\kappa_{T,0}$ can be computed precisely in the GET, so we remain in complete theoretical control and are discussing quantities that can be clearly measured. Note that $\kappa_{T,0}$ depends on molecular parameters and pressure so that $\Delta \kappa_T$ may have very different scaling properties than κ_T when both T and V are varied.

Since $\Delta \kappa_T$ has the units of a reciprocal energy density, we are still comparing thermodynamic 'apples and oranges', so to speak, if we attempt to compare to the configurational entropy density ratio s_c^*/s_c . We then consider some sort of 'obvious' reduced variable that might be interrelated to s_c^*/s_c , which is the central quantity in the GET controlling the Tdependence of the activation energy for τ_{α} . We note here that s_c^* is highly dependent on molecular parameters, so reducing s_c by s_c^* is clearly the key to the existence of the thermodynamic scaling of s_c^*/s_c . Given our definition of s_c^*/s_c , it seems natural to define a reduced s_c that vanishes at the onset temperature T_A of glass formation, another characteristic temperature that may be calculated precisely in the GET and estimated experimentally. In particular, we introduce a reduced relative configurational entropy density δs_c ,

$$\delta s_c \equiv s_c^* / s_c - 1 = (s_c^* - s_c) / s_c, \tag{19}$$

which vanishes by construction at T_A . This definition may be recognized as being analogous to the type of reduced variable introduced in critical phenomena in the development of a universal reduced description of thermodynamic and dynamic properties where s_c formally replaces T. Note that δs_c naturally arises in the formal separation of the activation free energy of the GET/AG model into uncooperative and cooperative components,³² i.e., $\Delta G(T)(s_c^*/s_c) = \Delta G_o + \Delta G_o \delta s_c$.

Now if we define a corresponding dimensionless reduced variable for $\Delta \kappa_T$, then we will

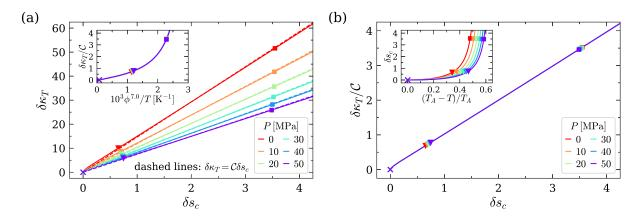


Figure 8: Relationship between the isothermal compressibility and configurational entropy density in the generalized entropy theory. (a) Reduced isothermal compressibility $\delta \kappa_T$ versus reduced configurational entropy density δs_c for a range of P. The cross, triangle, and square symbols indicate the positions of the onset T_A , crossover T_c , and glass transition temperatures T_g of glass formation, respectively. Dashed lines are fits to the equation, $\delta \kappa_T = C \delta s_c$, where C depends on P. (b) $\delta \kappa_T / C$ versus δs_c for a range of P. The inset in panel (a) displays the thermodynamic scaling of the ratio $\delta \kappa_T / C$. Symbols in panel (b) have the same meaning as in panel (a). While there is no strong 'kink' in $\delta \kappa_T$, as one would expect for the presence of a phase transition, there are small changes in slope around T_A and T_c .

be in a position to directly compare κ_T and s_c in an appropriate form that recognizes the existence of characteristic temperatures at which the thermodynamics and dynamics of GF liquids change in a significant fashion. We then define a dimensionless isothermal compressibility as,

$$\delta \kappa_T \equiv (\kappa_{T,A} - \kappa_T) / (\kappa_T - \kappa_{T,0}), \tag{20}$$

where $\kappa_{T,A}$ is the value of κ_T at T_A . This dimensionless quantity vanishes at T_A , as in the case of δs_c . However, it should be noted that our reduced variables are not well-defined as T approaches T_0 , but this extremely low T regime does not interest us practically because the GET has limited interest below T_g where equilibrium measurements on GF liquids are normally impossible. Accordingly, we might expect T_g to somehow come into our reduced variable description of $\delta \kappa_T$, since T_g is clearly an important characteristic temperature of glass formation. We show the comparison of $\delta \kappa_T$ to δs_c for different P in Figure 8a. These quantities are proportional to a high degree of approximation, if not equality, and we may fix the prefactor by invoking a condition that the reduced variable slopes should coincide by introducing $T_{\rm g}$ as a reference point. In particular, we find the reduced variable relation,

$$\delta \kappa_T = \mathcal{C} \delta s_c, \tag{21}$$

where the *P*-dependent proportionality factor may be given by $C = \delta \kappa_T(T_g)/\delta s_c(T_g)$ by taking T_g as a reference point. We plot $\delta \kappa_T/C$ in Figure 8b, where we see that $\delta \kappa_T/C$ seems to scale perfectly linearly with δs_c . The inset of Figure 8a indicates that $\delta \kappa_T/C$ obeys thermodynamic scaling. It goes without saying that δs_c obeys thermodynamic scaling, which is demanded by mathematical consistency and was checked explicitly. We now have a thermodynamic property exhibiting thermodynamic scaling defined in terms of experimentally measurable properties. As a separate matter, the inset of Figure 8b shows the *T* dependence of δs_c , which is nearly quadratic in the reduced temperature in the high *T* regime near T_A , i.e., $\delta s_c = C_s[(T_A - T)/T_A]^2$ with C_s being a material specific constant,³² but in the low *T* regime below T_c , the *T* dependence of s_c changes to a variation in which the product of s_c and *T* is linear, i.e., $Ts_c = K[(T - T_0)/T_0]$, where *K* is a constant defining the thermodynamic fragility of glass formation.³² The *T* variation of s_c predicted by the GET has recently been reviewed in ref 69.

Quite apart from achieving our practically significant goal of transforming our entropy theory to a model centered on the thermodynamically 'natural' variable of the isothermal compressibility, we may as well ask why κ_T itself does not exhibit thermodynamic scaling. Why do we need such a transformation to restore the thermodynamic scaling property? As noted before and recognized when developing the transformation, the situation here is very similar to that arising in the second-order phase transition at which a special critical temperature arises so that thermodynamic and dynamic properties of the system do not depend on *T* alone. Specifically, in the O(n) class of spin models describing the Ising model (n = 1), X-Y model (n = 2), Heisenberg model $(n = 3), \ldots$, spherical model $(n \to \infty)$, the thermodynamic and dynamic properties become universal functions of a reduced temperature, $T = (T - T_{cr})/T$, with a non-universal prefactor near the precisely defined critical temperature T_{cr} , where both the prefactor and T_{cr} depend on the interaction strength, material structure, order parameter dimension n, spatial dimension, etc. However, thermodynamic scaling is lost when the dimension is reduced below the lower critical dimension at which T_{cr} becomes zero so that the properties become only a function of T, and no finite critical temperature and thus nontrivial reduced critical temperature exists. This situation is realized, for example, in the Ising model in one dimension.¹⁸⁵ It would appear that the breaking of thermodynamic scaling in κ_T , and other properties for which virial-potential scaling might have been anticipated, can be traced to a thermodynamic transition phenomenon underlying glass formation that is characterized by well-defined characteristic temperatures defined by the equilibrium thermodynamics of the material. We have provided evidence for this scenario in a previous work,¹⁸⁶ where we have emphasized that the transition involves a particle supramolecular assembly transition responsible for the emergence of dynamic heterogeneity in GF liquids, which is a type of rounded transitions. It is characteristic of such self-assembly transitions that they have both onset and ending transition temperatures analogous to T_A and $T_{\rm g}$ and a crossover transition in the middle analogous to T_c so that the need for multiple characteristic temperatures rather than a single T_c is consistent with the proposed picture of the thermodynamic nature of glass formation and conception of the origin of dynamic heterogeneity in such transitions as a generic and dynamic phenomenon in condensed matter. Importantly, this theoretical framework, which is embodied by the string model of glass formation,^{49–51,93,120,126–131,131–133,141} provides a framework for calculating and interpreting the dynamic properties of glass formation.

We are now in a position to test our starting hypothesis that $\langle u^2 \rangle^{3/2}$ corresponds to a measure of the 'local compressibility' by directly comparing κ_T to $\langle u^2 \rangle^{3/2}$. This should also provide insight into the interrelation between the entropy theory of glass formation and the localization model, ^{120,169,182} which focuses on the seemingly different property, $\langle u^2 \rangle^{3/2}$. Historically, $\langle u^2 \rangle^{3/2}$ has been interpreted as a measure of dynamical free volume, ^{169,174,175,187–189}

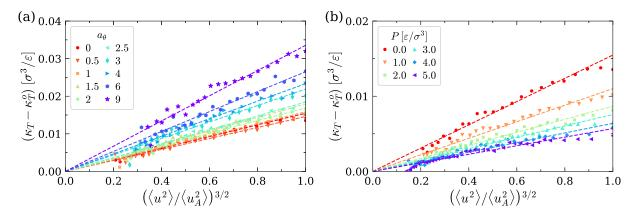


Figure 9: Relationship between the isothermal compressibility and Debye-Waller parameter in simulations. Relative isothermal compressibility $(\kappa_T - \kappa_T^o)$ versus $(\langle u^2 \rangle / \langle u^2_A \rangle)^{3/2}$ determined from simulations of polymer melts having variable chain stiffness⁴⁹ and pressure.⁵⁰ (a) Observations for a range of chain stiffness parameters a_{θ} . (b) Observations for a range of P. Note that κ_T^o is the extrapolated value of κ_T at the temperature at which $\langle u^2 \rangle$ correspondingly extrapolates to zero. Dashed lines indicates descriptions according to eq 22.

an interpretation that might illuminate the interrelation between the entropy and free volume approaches to the dynamics of GF liquids. The potential importance of this dynamical variant of free volume can be traced back to some of the earliest scientific studies of condensed matter, as illustrated below in our discussion of Sutherland's kinetic theory of solids.^{190–193} We point out that $\langle u^2 \rangle$ has also been interpreted in the theory of Leporini and coworkers¹⁶⁸ to be a measure of reciprocal rigidity or 'compliance' in a rheological terminology. Hence, $\langle u^2 \rangle$ is clearly central to a number of models of glass formation where a remarkable range of interpretations have been given to this quantity.

Since we must determine $\langle u^2 \rangle$ in simulations, we consider its relation with κ_T based on our simulation results. For generality, we also analyze the simulation results based on a coarse-grained polymer melt with variable chain stiffness parameter a_{θ} . See ref 49 for details about the polymer model. We first define κ_T^o as the value of κ_T at the temperature at which $\langle u^2 \rangle$ extrapolates to zero, a condition that corresponds to the VFT temperature in the localization model.^{120,169,182} This correspondence has been confirmed in previous simulation studies of polymeric^{180,183} and metallic GF liquids^{182,184} and grain boundary mobility.¹⁸¹ However, we again emphasize that the vanishing of $\langle u^2 \rangle$ at a low T should not be taken literally just as the divergence of τ_{α} at the VFT temperature should not be taken literally. Taking the values of $\langle u^2 \rangle$ at T_A as $\langle u_A^2 \rangle$, our analysis based on polymer melts with variable a_{θ} and P in Figure 9 indicates that the relative isothermal compressibility, $(\kappa_T - \kappa_T^o)$, and the normalized quantity, $(\langle u^2 \rangle / \langle u_A^2 \rangle)^{3/2}$, are proportional to each other to a good approximation,

$$\left(\kappa_T - \kappa_T^o\right) = \mathcal{D}\left(\langle u^2 \rangle / \langle u_A^2 \rangle\right)^{3/2},\tag{22}$$

where the proportionality factor \mathcal{D} may likewise be estimated by taking $T_{\rm g}$ as a reference point, as in eq 21. This finding is consistent with our hypothesis that $\langle u^2 \rangle^{3/2}$ can be interpreted as a local compressibility. The relative compressibility ($\kappa_T - \kappa_T^o$) may be normalized to arrive at a dimensionless reduction of the data for κ_T , but we found that this procedure results in a plot with some scatter, given the large amount of data, so we do not consider such a reduction in the present exploratory study. Note that there is some curvature in some of the data for high P and low $\langle u^2 \rangle$, which we do not currently understand, and we must admit that the best fitted exponent could be a value somewhat different than the value of 3/2 assumed in Figure 9. These are refinements beyond our main point that $\langle u^2 \rangle$ can qualitatively be interpreted as a measure of local fluid compressibility. We plan to study the interrelation between κ_T and $\langle u^2 \rangle$ more thoroughly in the future work.

It is also suggested from a comparison of Figures 8 and 9 that a relationship exists between s_c and $\langle u^2 \rangle^{3/2}$, a relationship that was noticed, but not understood, in previous works.^{120,180} These correspondences thus allow us to understand the occurrence of a common thermodynamic scaling for δs_c , $\delta \kappa_T$, and $\langle u^2 \rangle$, thereby providing some understanding of the interrelations between different models of glass formation that emphasize these thermodynamic properties in relation to dynamics.

We may obtain some insight into the critical value of $\delta \kappa_T$ from our previous study of a coarse-grained polymer melt under variable P conditions,¹³³ which considers a dimensionless compressibility defined by the ratio of S(0) to the value of the static structure factor at its

first peak corresponding to an average intersegment distance, the so-called 'hyperuniformity index', h. All the h curves intersect at a common temperature that roughly equals the VFT temperature T_0 obtained from the structural relaxation time to within simulation uncertainty, where h is near 10^{-3} , the defining condition for effective hyperuniformity.^{9,170,194–196} This intersection phenomenon of the isothermal compressibility curves is also apparent in ref 194, where we estimated h when the cohesive energy parameter was varied at constant P and then compared the results to those for variable T conditions but at constant V. The intersection point appears to be about the same as in the variable pressure study, so it appears to be some sort of invariant. This critical condition has great potential relevance for defining an EOS for dense fluids that should have comparable significance for gases and liquids near their other critical point associated with the emergence of a hyperuniform state.⁹

3.7 Quantification of Anharmonicity in the Non-Arrhenius Relaxation Regime

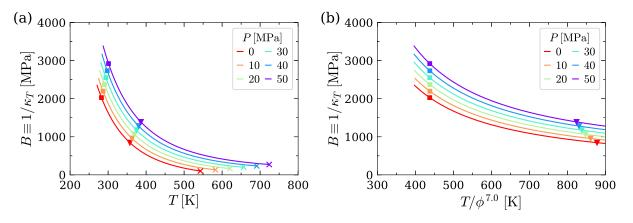


Figure 10: Generalized entropy theory test of thermodynamic scaling of the bulk modulus. (a) Bulk modulus B versus T for a range of P. The cross, triangle, and square symbols indicate the positions of the onset T_A , crossover T_c , and glass transition temperatures T_g of glass formation, respectively. (b) B versus T/ϕ^{γ} with $\gamma = 7.0$. Clearly, B does not exhibit thermodynamic scaling.

The GET allows us to consider the molecular origin of configurational anharmonicity quantitatively to better understand thermodynamic scaling since we may calculate the bulk

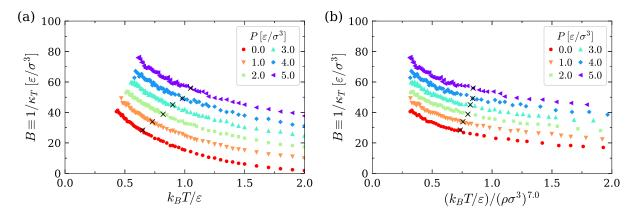


Figure 11: Simulation test of thermodynamic scaling of the bulk modulus. (a) Bulk modulus B versus $k_B T/\varepsilon$ for a range of P. The cross symbols indicate the positions of the onset temperature T_A of glass formation. (b) B versus $(k_B T/\varepsilon)/(\rho\sigma^3)^{\gamma}$ with $\gamma = 7.0$. Clearly, B does not exhibit thermodynamic scaling, in accord with the predictions from the GET.

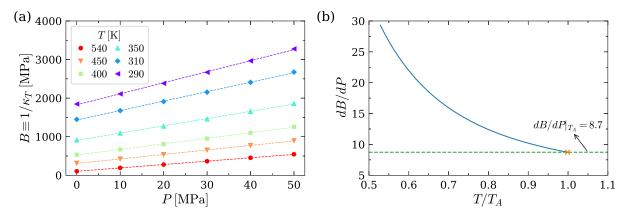


Figure 12: Pressure derivative of the bulk modulus in the generalized entropy theory. (a) Bulk modulus B versus P for a range of T. Lines are linear fits. (b) dB/dP versus T/T_A . The cross symbols indicate the position of the onset temperature T_A of glass formation. The dashed line indicates the value of dB/dP at T_A , $dB/dP_{T_A} = 8.7$. The derivative of B with respect to P progressively deceases upon heating to a value near the exponent of 7 for thermodynamic scaling at T_A for Arrhenius relaxation.

modulus B, which is just the reciprocal of the isothermal compressibility, κ_T . We show our estimates of B versus T in Figure 10 calculated from the GET for the same polymer model for a range of fixed P, as described in Section 2.1. The B estimates based on the GET and their counterpart based on simulations in Figure 11 clearly do not exhibit thermodynamic scaling, in consistency with the S(0) data shown in Figure 7, but we may estimate B in the zero pressure limit, B_o , and $(dB/dP)_o$, which provides a measure of anharmonicity given that

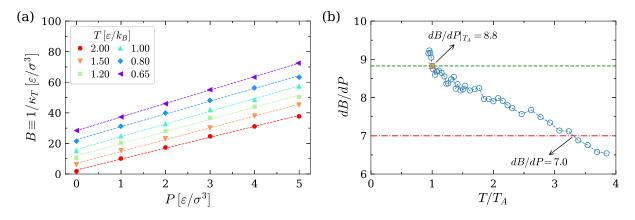


Figure 13: Pressure derivative of the bulk modulus in simulations. (a) Bulk modulus B versus P for a range of T. Lines are linear fits. (b) dB/dP versus T/T_A . The cross symbol indicates the position of the onset temperature T_A of glass formation. The dashed line indicates the value of dB/dP at T_A , $dB/dP_{T_A} = 8.8$. The derivative of B with respect to P progressively deceases upon heating to a value near the exponent of 7 in the high T Arrhenius regime. Evidently, dB/dP is somewhat larger than the scaling exponent at T_A , below which non-Arrhenius relaxation starts to be observed. A dash-dotted line indicates that the temperature where the observed thermodynamic scaling exponent is comparable with our dB/dP estimate lies in the Arrhenius regime where τ_{α} approaches its high frequency limit τ_o .

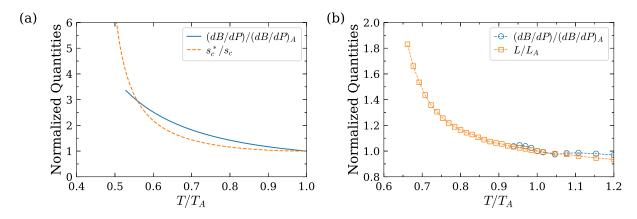


Figure 14: Temperature dependence of the pressure derivative of the bulk modulus along with the extent of stringlike cooperative motion. (a) $(dB/dP)/(dB/dP)_A$ and s_c^*/s_c versus T/T_A determined from the generalized entropy theory. (b) $(dB/dP)/(dB/dP)_A$ and L/L_A versus T/T_A determined from simulations.

 $(dB/dP)_o$ equals γ_M in the Murnaghan EOS. In Figures 12 and 13, we show how dB/dP is estimated in the GET and simulations, along with our predictions for how $(dB/dP)_o$ varies with T. As expected, this anharmonicity measure increases progressively upon cooling below T_A . This finding accords also with experimental observations of the Grüneisen

constant of PS as a function of T.⁴⁷ Regardless of the observed universal thermodynamic scaling, the effective anharmonicity $\gamma_M(T) \equiv (dB/dP)_o$ clearly becomes more prevalent in the T regime below T_A . For some reason, thermodynamic scaling of relaxation and diffusion remains dependent on $\gamma_M(T_A)$. This finding is a bit of a puzzle, but explains the existence of thermodynamic scaling in the T regime below T_A .

To gain a little further insight into this initially unexpected phenomenon, we plot dB/dPnormalized by its value at T_A and s_c^*/s_c versus T/T_A determined from the GET in Figure 14a. The simulation counterpart is provided in Figure 14b. Both quantities grow in a parallel fashion, suggesting that the enhanced collective motion in cooled liquids tracks the enhanced anharmonic interactions in the low T regime where standard TST breaks down. It would appear that $\gamma_M(T_A)$ sets the rate of change of s_c^*/s_c and the corresponding extent of collective motion in cooled liquids. We remark that the fragility of glass formation, which is determined by the differential change of s_c^*/s_c or the extent of collective motion at a fixed cohesive interaction strength, is then determined by the differential rate of change of the anharmonicity of intermolecular interactions. This provides a novel viewpoint of the origin of fragility in the dynamics of GF liquids and the origin of collective motion. The collective motion is the physical expression of anharmonic interactions and fragility, defined at a fixed cohesive interaction strength. We also note that estimates of γ_M over the T range well below T_A can be larger by a factor as large as 3. This phenomenon probably explains the discrepancy between estimates of γ_M from the P derivative of the bulk modulus in the observed thermodynamic scaling exponent in recent measurements by Grzybowski and coworkers.¹⁹⁷

There is a generalization of the Murnaghan EOS that addresses the singular repulsive and attractive contributions of the local interatomic interaction potential, which we have largely ignored in our discussion because we focus on 'simple' materials with similar van der Waals interactions governed by an intermolecular potential that has largely the same shape for this broad class of materials. Notably, this is the same starting assumption of Pitzer in his definition of 'simple' liquids^{5–8} and van der Waals in his theory of non-ideal gases,¹⁹⁸ where the interplay of attractive and repulsive interactions is essential in developing an EOS description of non-ideal gases and condensed materials. Of course, the interparticle potential can be rather different in inorganic ionic materials and metals than synthetic polymers, and the potential shape can naturally have its own influence on anharmonicity. Correspondingly, Gilvarry discusses an alternative isothermal EOS based on the assumption that the pair potential can be described by a Mie potential,¹⁹⁹ in which there is a repulsive power-law potential between interacting particles scaling as a function of distance as \mathcal{B}/r^n and an additive attractive contribution of the opposite sign scaling as $-\mathcal{A}/r^m$, where \mathcal{A} and \mathcal{B} are defined by lattice sums. The original reference to the work by Grüneisen is a bit difficult to obtain, but the essential results are reprised by Gilvarry.^{28,29} This alternative generalization of a lattice theory of solids based on the cubic lattice with this particular family of anharmonic potentials leads to an EOS that generalizes the Murnaghan EOS,

$$P/[3B_o/(n-m)] = (V_o/V)^{n/3+1} - (V_o/V)^{m/3+1} = (V_o/V)^{n/3+1} [1 - (V_o/V)^{(m-n)/3}], \quad (23)$$

where special potential index pairs have been investigated extensively in applications to particular materials. Interestingly, the Grüneisen parameter for this extension of the Debye model can be calculated exactly for this class of model anharmonic potentials²⁸ and is independent of \mathcal{A} and \mathcal{B} , $\gamma_G(\text{Mie}) = (m + n + 3)/6$. More singular attractive and repulsive interactions increase the degree of aharmonicity derived from the shape of the interparticle potential, more singular potential interactions giving rise to larger values of $\gamma_G(\text{Mie})$ and thus $\gamma_M = 2\gamma_G(\text{Mie}) + 1/3$. For fluids interacting through van der Waals interactions, this source of anhamonicity, i.e., the 'potential anharmonicity', probably just makes an additive contribution that is relatively constant in this broad class of materials so that anharmonicity related to monomer shape, molecular stiffness, cohesive interaction strength, etc., 'configurational anharmonicity', makes the predominant contribution to the thermodynamics and dynamics of GF liquids arising from anharmonic interactions. Anderson²⁰⁰ has carefully discussed the assumptions underlying the derivation of this Grüneisen-Mie EOS and further derived an often cited analytic expression for the T dependence of the bulk modulus B in terms of anharmonicity parameters based on the same theoretical framework. The resulting equation for B from this analysis is equivalent to the phenomenological 'Wachtman equation',²⁰⁰ which has been highly successful in describing the T dependence of the shear and Young's moduli of diverse inorganic materials.

This type of anharmonicity, which should not be confused with the various forms of anharmonicity that arise in molecular fluids in association with packing and interaction frustration, e.g., due to the presence of semiflexible bonds, could possibly account for thermodynamic scaling if either the attractive or repulsive interactions were formally neglected in comparison to the other term. We anticipate that this approach should have some applicability to certain atomic liquids where the intermolecular potential can reasonably be described by a functional form of this idealized form,²⁰¹ but we are doubtful that this approach would be very useful in molecular fluids where the interparticle potentials are far more complex. In particular, we expect this framework to provide useful insights into thermodynamic scaling observed in 'strongly correlating fluids',^{142,143} where the potential clearly gives rise to potential-virial correlations. Leporini and coworkers¹⁴⁹ have considered thermodynamic scaling in liquids described by the class of Mie potentials, providing an attractive set of computational data to analyze from this perspective. We plan to purse an investigation of this kind in the future.

3.8 Implications of Thermodynamic Scaling

There are many implications of thermodynamic scaling, and we discuss a few here. First, we note that a fixed value of TV^{γ} defines a state of fixed configurational entropy density ratio s_c^*/s_c rather than a structurally 'isomorphic' state defined by the pair correlation function or its integral. We are not aware of any other thermodynamic property that allows for the definition of such an isokinetic state for the fluid dynamics. The existence of the *fixed reduced isoconfigurational entropy state* means that we may determine γ by the simple derivative relation,

$$\gamma = -(\partial \log T_{\rm g}/\partial V_{\rm g})_P,\tag{24}$$

which has been utilized in some experimental studies to estimate the exponent γ for thermodynamic scaling.²⁰² We may deduce relaxation functions from the GET in a reduced variable form, $TV/T_{\rm g}V_{\rm g}$, as considered in recent experimental studies.^{97,153,203} We plan to discuss this representation based on the GET in a future study.

We may also make significant statements about the P dependence of $T_{\rm g}$ and T_m . The original derivation of a quantitative 'Lindemann relation' by Gilvarry^{28,29} (see also ref 40) for the melting temperature T_m of crystalline materials was based on the Gilvarry's quantitative, but nonetheless semi-empirical, estimate for crystal instability,⁶³

$$RT_m = \Omega_{c,m} B_m V_m, \tag{25}$$

where R is the gas constant, $\Omega_{c,m}$ is a 'critical constant' that depends on the Poisson ratio, and B_m and V_m are the bulk modulus and molar volume at T_m , respectively. Gilvarry⁶³ attributed the above melting point criterion to an earlier work by Einstein and Lindemann. Equation 25 offers a significant improvement over Lindemann's original instability condition for melting, based on the assumption that particles actually began to touch, while Gilvarry's criterion, supported by measurements, indicated a critical displacement scale on the order of 1/10th the interparticle distance.^{204,205} Accordingly, many authors refer to the widely accepted semi-empirical melting criterion given by ref 25 as the Lindemann-Gilvarry melting criterion.

Although Lindemann and Gilvarry are often recognized for the instability view of melting in the recent scientific literature, we note that it was Sutherland^{190–193} who first formulated an instability of melting as part of his pioneering and ambitious kinetic theory of solids. The theory of Sutherland was the first theory of solids to recognize the significant role of molecular kinetic energy in counterbalancing the strong attractive cohesive interactions

characteristic of condensed materials rather than just static 'structure' defined by density and molecular configurations in space. The Sutherland theory explained the T dependence of the rigidity of materials as being caused by increasing repulsive intermolecular interactions caused by molecular kinetic energy, as in a heated gas, and his theory of melting, or more generally, fluidization, emphasized that the volume of molecular 'domains' explored by the molecules by virtue of their kinetic energy increased in relation to the hard sore size of the molecules to a critical point at which the molecules were no longer 'imprisoned' by their neighbors. Sutherland also performed 'simulations' with marbles and further suggested that the instability of the solid state might only require a relatively small fraction of the molecules to be mobile in the technical sense. Sutherland recognized that a paradox of this mode of instability is that the change in the density and thus the static dimensions of the metallic materials that he was preoccupied in studying experimentally and theoretically only allowed for an increase of the average interparticle distance by a couple of percent upon changing T from absolute zero to T_m so that the molecular size, as measured by the interparticle distance, remains close to the hard core molecular size. His struggle to understand the relatively small structural change in terms of the density below T_m continues to the present day.¹²⁴ In particular, the density measurements raise the question of how the 'domains' explored by the molecules, by virtue of their kinetic energy, could be large enough to explain the existence of a melting instability. Much later with the advent of MD simulation methods, Hoover and coworkers^{174,175} and Reiss and Hammerich¹⁸⁷ illustrated the volumes explored by the centers of particles in model liquids, providing insights into the intricate shapes of the 'rattle volume' described by Sutherland, and these authors discussed the direct relation of the geometry of this volume to the EOS, as discussed and numerically estimated in more recent works by Sastry et al. 188 and Starr et al. 180 for hard-sphere and LJ fluids, respectively.

Given the nearly fixed relation between the molecular size and interparticle distance found in the condensed state, we may recognize Sutherland's model of melting as being basically equivalent to what is termed the Lindermann-Gilvarry criterion of melting. However, the

Sutherland criterion appears to have some particular merit in the case of particles, such as polymers that are not spherical, and the Sutherland picture of melting was more recently advocated²⁰⁶ without knowledge of Sutherland's pioneering theory of solids and melting. We remark that it is the strong interplay between the thermal energy and interparticle interactions that lies at the core of thermodynamic scaling, and the Sutherland model is the first theory of solids to address the fundamental duality of kinetics and structure in the properties on condensed materials without any reliance on the existence of a presumed lattice structure of the solid. The Sutherland model of solids and its general view of rigidity and mobility as being primarily kinetic rather than structural phenomena have many merits, even from a modern perspective, and this model of the condensed state deserves to be revisited with the aid of simulation studies. Finally, we note the more recent interpretation by Starr and coworkers¹⁸⁰ of the loss of ergodicity at the VFT temperature T_0 as corresponding to a critical condition in which the cohesive interactions, and corresponding increasing rigidity of cooled liquids, overwhelm the capacity of thermal energy to displace molecules, resulting in particle localization and 'structural arrest'. This interpretation of the fundamental nature of solidification accords very well with the Sutherland model of solidification as fundamentally arising from a cessation of capacity of molecules to explore a domain large enough to escape their local environment because of insufficient kinetic energies.

At any rate, the semi-empirical instability criterion by eq 25 appears to describe T_m for a wide range of materials where $\Omega_{c,m}$ is found to depend on γ_G . For a fixed Poisson ratio, where the shear modulus G is simply proportional to B, we may simply replace B_m in eq 25 by G_m , after modifying $\Omega_{c,m}$ appropriately. The shift of T_m with P is then,⁶³

$$T_m/T_{m,o} = (V_{m,o}/V_m)^{\gamma-1} = (1 + P/P^*)^{(\gamma-1)/\gamma}.$$
(26)

Note also that introducing the relation $T_m/T_{m,o} = (V_{m,o}/V_m)^{\gamma-1}$ into eq 1 leads to the empirically successful Simon equation where P is the melting pressure, P_m .^{29,63,64,207} A law

of corresponding states analogous to that for gases may be established for solid materials by taking the triple point as the reference temperature in the Simon equation.⁶³

Arguments have also been given that the glass transition should be governed by a Lindemann relation,^{32,124} and by extension of eq 25, we adopt the corresponding relation for $T_{\rm g}$,

$$RT_{\rm g} = \Omega_{c,\rm g} B_{\rm g} V_{\rm g}.$$
(27)

Egami and coworkers derived an equation of the general form of eq 25 for $T_{\rm g}$ with the specification of the Poisson ratio dependent prefactor for metallic GF materials and observed good consistency with experiment.²⁰⁸ We also notice proportionalities between $T_{\rm g}$ and T_m and the bulk and shear moduli and with each other with a constant of proportionality depending on the Poisson ratio. This has been verified in experimental studies.^{100,101}

By the same argument as above for T_m , we may expect T_g to exhibit the same type of P dependence as for T_m ,

$$T_{\rm g}/T_{\rm g,o} = (V_{m,o}/V_m)^{\gamma-1} = (1 + P/P^*)^{(\gamma-1)/\gamma}.$$
 (28)

Following Andersson and Andersson,²⁰⁹ we have fitted the P dependence of all the characteristic temperatures (T_A , T_c , T_g , and T_0) of glass formation to this general functional form in our past works,^{132,133} along with ΔH_A . We can now see the theoretical rationale for this type of relationship.

Finally, we may gain physical insight into the P dependence of the thermal expansion coefficient α_P . We can evidently calculate α_P from the GET, but the physical meaning of the result is not always clear. For temperatures above the Debye temperature, a reasonable assumption for many fluids is that the vibrational degrees of freedom are activated. We may invoke the approximation of Delong and Petit,^{210,211} $C_V \approx 3R$, so that eq 25 implies,²¹²

$$\alpha_P \approx \gamma_G(3R)\kappa_T/V. \tag{29}$$

This indicates that we may estimate the change of α_P with P as,

$$\alpha_P / \alpha_{P,o} \approx (1 + P/P^*)^{-\delta_T},\tag{30}$$

where the exponent δ_T has been termed the Anderson-Grünesisen parameter.^{213–215} This relation, with δ_T being an adjustable parameter, has been used in applications in geophysical science.²¹⁶ Given eqs 26, 28, and 30, we can then readily understand the near constancy of $\alpha_P(T_m)T_m$ and $\alpha_P(T_g)T_g$ in both crystalline and GF materials.^{124,217} This is just the result of a near cancellation of anharmonic interaction effects in α_P and the characteristic temperatures, T_m and T_g . As a remarkable general property of condensed materials, we note that there is a general approximate inverse relation between the material stiffness (tensile modulus) of diverse condensed materials and the square of α_P ,⁴⁷ although there are exceptions of this general trend in some polymeric materials. We also mention that Ledbetter⁴¹ has derived a very interesting interrelation between the thermal expansion coefficient and the bulk modulus and it derivative with respect to T.

The 'anomalous' character of thermal expansion in polymer materials can be rationalized, at least in part, by the observation that approximating C_V by a constant is often not suitable in polymer materials because the potential energy has large contributions arising from the intramolecular bonds, in addition to the intermolecular interactions similar to those dominating the potential energy in atomic and small-molecule liquids.^{42,47} Correspondingly, the most effective models of the specific heat of polymer materials have been modeled by taking the polymer chains to be one-dimensional crystals whose interchain interactions are modeled by the Debye model or its extension to include anharmonicity.^{42,47} The application of this type of model to many experimental systems has indicated that the Debye temperature associated with chain bonding tends to be quite large so that the T regime where C_V can be taken as just a constant as in eq 29 is limited in these materials. We have recently discussed these issues regarding the complexity of the T dependence of C_V in polymers from a computational standpoint.¹⁹⁴

Thermodynamic scaling thus provides quantitative and qualitative insights into widely observed scaling relations for how the melting temperature and the characteristic temperatures of glass formation depend on pressure.

4 Summary

We have shown that thermodynamic scaling can be derived within a transition state theory framework in conjunction with the well-validated Murnaghan equation of state^{23,30,31} relating changes of pressure to changes in volume in condensed materials and the Gilvarry interpretation of this equation of state^{28,29} in terms of an anharmonic extension of the Debye model of solid materials that incorporates Grüneisen's quantification of material anharmonicity in interatomic interactions.²⁷ The strict applicability of these calculations is limited to the Arrhenius regime where the fluid may be considered dynamically homogeneous so that relaxation and diffusion can be appropriately described by transition state theory. We have addressed the important extension to the temperature regime below the onset temperature T_A for non-Arrhenius relaxation and diffusion through the vehicles of the generalized entropy theory and molecular dynamics simulation, where the same thermodynamic scaling has been shown to hold below T_A as in the Arrhenius regime. This fact has been rationalized by the observation of thermodynamic scaling of the configurational entropy density s_c , normalized by its high temperature value s_c^* , in explicit calculations based on the generalized entropy theory. We have also shown that the extent L of stringlike collective motion normalized by its value L_A at T_A , which determines the temperature dependence of the activation energy below T_A in the string model, obeys thermodynamic scaling, consistent with the identification of the strings with the cooperatively rearranging regions of Adam and Gibbs.⁷²

As noted by Dyre and coworkers.¹⁴³ the existence of thermodynamic scaling offers a 'filter' for assessing models of glass formation. Accordingly, we found that the static structure factor

in the long wavelength limit, S(0), and the isothermal compressibility, do not exhibit thermodynamic scaling, raising questions about theories that purport that the structural relaxation time and diffusion are directly related to S(0).^{161–167,171} On the other hand, we found that the mean square displacement at a caging time, the Debye-Waller parameter $\langle u^2 \rangle$, follows thermodynamic scaling to a high approximation, a point made by Leporini and coworkers¹⁶⁸ and others.¹⁵¹ This means that the localization model of glass formation,^{120,169,182} and the somewhat related model of Leporini and coworkers,¹⁶⁸ passes this basic consistency test associated with thermodynamic scaling. Thermodynamic scaling then offers a powerful tool for testing models of glass formation, although this scaling property in itself does not establish any such theory.

Thermodynamic scaling also has great potential for providing new research directions on glass-forming liquids. The finding that $\langle u^2 \rangle$ and the reduced configurational entropy obey a common thermodynamic scaling has naturally led us to consider whether these properties might have some direct relationship. Based on the further plausible assumption that $\langle u^2 \rangle^{3/2}$ might be interpreted as local 'compressibility', we have found based on the GET that there is indeed a direct relation between the fluid isothermal compressibility and configurational entropy once both quantities are properly reduced. This scaling relation provides insight into why the isothermal compressibility and S(0) do not obey thermodynamic scaling, and more importantly, it allows the entropy theory to be recast in terms of a reduced isothermal compressibility, a quantity that is directly measurable. This result provides conceptual insight into the interrelation between changes in the material rigidity and configurational entropy that lie at the heart of 'shoving' or elastic models,⁹⁹⁻¹⁰¹ and the localization model,^{120,169,182} a type of 'dynamic free volume' model of glass formation that emphasizes the volume explored by particles in their condensed state rather than the local density as in Sutherland's kinetic theory of solids.¹⁹⁰⁻¹⁹³

We have considered the implications of our newly found capacity to quantify the aharmonicity in condensed materials and found that there are different types of anharmonicity, namely, potential and configurational anharmonicities, derived from the shape of the pair potential and from the monomer shape, rigidity, connectivity, and other factors that influence molecular packing, respectively. This allows us to understand why the thermodynamic scaling exponent varies greatly in polymeric and other molecular materials in which molecules interact through a similar local pair potential describing their van der Waals interactions. The generalized entropy theory allows for a direct calculation of how the thermodynamic scaling exponent γ relates to the fragility of polymeric glass-forming materials,⁸¹ along with other thermodynamic and dynamic properties of these materials within a consistent theoretical framework. We have also found the unexpected result that the Murnaghan exponent γ_M , our anharmonicity measure, can change appreciably with temperature and that these changes track the extent of stringlike collective motion below the onset temperature T_A for non-Arrhenius relaxation. This phenomenon, which certainly requires further investigation, seems to suggest that the collective motion below T_A is a direct physical expression of a growing anharmonicity of intermolecular interactions in cooled liquids. Anharmonicity is either the cause or the effect of this form of dynamic heterogeneity.

Finally, after establishing thermodynamic scaling as an attribute of our simulation observations on glass-forming polymer melts and the generalized entropy theory and the string model of glass formation, we have considered some of the many ramifications of thermodynamic scaling, such as the shift of the glass transition and melting temperatures with pressure and other material properties (e.g., thermal expansion coefficient and isothermal compressibility) that depend strongly on anharmonic interactions. We have shown that many phenomenological relationships, such as the Simon relation⁶³ for the pressure dependence of the melting temperature and its analog for the glass transition temperature of glass-forming materials, the Anderson relation^{213–215} for the thermal expansion coefficient, the Tait equation,⁵² and the Bridgeman equation,^{27,33,43} can be understood within the unifying framework of the Murnaghan equation of state. We have also obtained a better understanding of the near constancy of the product of the thermal expansion coefficient and the melting or glass transition temperatures in materials that solidify through crystallization or glass formation.

Acknowledgement

W.-S.X. acknowledges the support from the National Natural Science Foundation of China (No. 21973089). A portion of the simulations was conducted at the Oak Ridge National Laboratory's Center for Nanophase Materials Sciences, which is a DOE Office of Science User Facility. This research used resources of the Compute and Data Environment for Science (CADES) at the Oak Ridge National Laboratory, which is supported by the Office of Science of the U.S. Department of Energy under Contract No. DE-AC05-000R22725. This research also used resources of the Network and Computing Center at Changchun Institute of Applied Chemistry, Chinese Academy of Sciences.

References

- Roland, C. M.; Hensel-Bielowka, S.; Paluch, M.; Casalini, R. Supercooled dynamics of glass-forming liquids and polymers under hydrostatic pressure. *Rep. Prog. Phys.* 2005, 68, 1405–1478.
- (2) Roland, C. M. Relaxation Phenomena in Vitrifying Polymers and Molecular Liquids. Macromolecules 2010, 43, 7875–7890.
- (3) Roland, C. M. Viscoelastic Behavior of Rubbery Material; Oxford, New York, 2011.
- (4) Grzybowski, A.; Paluch, M. In *The Scaling of Relaxation Processes*; Kremer, F., Loidl, A., Eds.; Springer, New York, 2018.
- (5) Pitzer, K. S. Corresponding States for Perfect Liquids. J. Chem. Phys. 1939, 7, 583–590.

- (6) Pitzer, K. S. The Volumetric and Thermodynamic Properties of Fluids. I. Theoretical Basis and Virial Coefficients. J. Am. Chem. Soc. 1955, 77, 3427–3433.
- (7) Pitzer, K. S.; Lippmann, D. Z.; Curl Jr., R. F.; Huggins, C. M.; Petersen, D. E. The Volumetric and Thermodynamic Properties of Fluids. II. Compressibility Factor, Vapor Pressure and Entropy of Vaporization. J. Am. Chem. Soc. 1955, 77, 3433–3440.
- (8) Douglas, J. F.; Dudowicz, J.; Freed, K. F. Lattice model of equilibrium polymerization.
 VI. Measures of fluid "complexity" and search for generalized corresponding states. J. Chem. Phys. 2007, 127, 224901.
- (9) Torquato, S. Hyperuniform states of matter. Phys. Rep. 2018, 745, 1–95.
- (10) Torquato, S.; Stillinger, F. H. Local density fluctuations, hyperuniformity, and order metrics. *Phys. Rev. E* 2003, 68, 041113.
- (11) Zachary, C. E.; Torquato, S. Hyperuniformity in point patterns and two-phase random heterogeneous media. J. Stat. Mech.: Theory Exp. 2009, 12, P12015.
- (12) Atkinson, S.; Zhang, G.; Hopkins, A. B.; Torquato, S. Critical slowing down and hyperuniformity on approach to jamming. *Phys. Rev. E* 2016, *94*, 012902.
- (13) Martelli, F.; Torquato, S.; Giovambattista, N.; Car, R. Large-Scale Structure and Hyperuniformity of Amorphous Ices. *Phys. Rev. Lett.* **2017**, *119*, 136002.
- (14) Sokolnikoff, I. S. Mathematical Theory of Elasticity; McGraw-Hill, New York, 1956.
- (15) Landau, L. D.; Lifshitz, E. M. *Theory of Elasticity*; Oxford, Butterworth-Heinemann, 1981.
- (16) Slaughter, W. S. The Linearized Theory of Elasticity; Birkhäuser, Boston, 2002.
- (17) Birch, F. Elasticity and constitution of the Earth's interior. J. Geophys. Research 1952, 57, 227–286.

- (18) Knopoff, L.; Uffen, R. J. The densities of compounds at high pressures and the state of the Earth's interior. J. Geophys. Research 1954, 59, 471–484.
- (19) Gilvarry, J. J. Temperatures in the Earth's Interior. Nature 1956, 178, 1249–1250.
- (20) Gilvarry, J. J. Temperatures in the earth's interior. J. Atmospheric and Terrest. Phys. 1957, 10, 84–95.
- (21) Bardeen, J. Compressibilities of the Alkali Metals. J. Chem. Phys. 1938, 6, 372–378.
- (22) Murnaghan, F. D. Finite Deformations of an Elastic Solid. Am. J. Math. 1937, 59, 235–260.
- Murnaghan, F. D. The Compressibility of Media under Extreme Pressures. Proc. Natl. Acad. Sci. U. S. A. 1944, 30, 244–247.
- (24) Birch, F. The Effect of Pressure Upon the Elastic Parameters of Isotropic Solids, According to Murnaghan's Theory of Finite Strain. J. Appl. Phys. 1938, 9, 279–288.
- (25) Truesdell, C. The Mechanical Foundations of Elasticity and Fluid Dynamics. J. Rational Mech. and Anal. 1952, 1, 125–291.
- (26) Rivlin, R. S. Large elastic deformations of isotropic materials IV. further developments of the general theory. *Philos. Trans. Royal Soc. A* 1948, *241*, 379–397.
- (27) Gilvarry, J. J. Grüneisen's Constant for Some Metals. J. Chem. Phys. 1955, 23, 1925– 1927.
- (28) Gilvarry, J. J. Grüneisen Parameter for a Solid under Finite Strain. Phys. Rev. 1956, 102, 331–340.
- (29) Gilvarry, J. J. Temperature-Dependent Equations of State of Solids. J. Appl. Phys. 1957, 28, 1253–1261.

- (30) Murnaghan, F. D. Finite Deformation of an Elastic Solid; John Wiley & Sons, New York, 1951.
- (31) Fernández Guillermet, A. Thermodynamic Properties of the Generalized Murnaghan Equation of State of Solids. Int. J. Thermophys. 1995, 16, 1009–1026.
- (32) Dudowicz, J.; Freed, K. F.; Douglas, J. F. Generalized Entropy Theory of Polymer Glass Formation. Adv. Chem. Phys. 2008, 137, 125–222.
- (33) Anderson, O. L. The use of ultrasonic measurements under modest pressure to estimate compression at high pressure. J. Phys. Chem. Solids 1966, 27, 547–565.
- (34) Wang, J. Q.; Bai, H. Y. High-pressure behaviors of Yb-based bulk metallic glass. Scr. Mater. 2009, 61, 453–456.
- (35) Wang, W. H.; annd Li Min Wang, P. W.; Zhang, Y.; Pan, M. X.; Zhao, D. Q.;
 Wang, R. J. Equation of state of bulk metallic glasses studied by an ultrasonic method. *Appl. Phys. Lett.* 2001, 79, 3947–3949.
- (36) Wang, Z. X.; Wang, R. J.; Wang, W. H. Elastic properties of Cu₆₀Zr₂₀Hf₁₀Ti₁₀ bulk metallic glass under high pressure. *Mater. Lett* **2006**, *60*, 831–833.
- (37) Lambson, E. F.; Lambson, W. A.; Macdonald, J. E.; Gibbs, M. R. J.; Saunders, G. A.; Turnbull, D. Elastic behavior and vibrational anharmonicity of a bulk Pd₄₀Ni₄₀P₂₀ metallic glass. *Phys. Rev. B* 1986, *33*, 2380–2385.
- (38) Barron, T. H. K. Grüneisen parameters for the equation of state of solids. Ann. Phys. 1957, 1, 77–90.
- (39) Cartz, L. Thermal Vibrations of Atoms in Cubic Crystals I. The Temperature Variation of Thermal Diffuse Scattering of X-rays by Lead Single Crystals. Proc. Phys. Soc. B 1955, 68, 951–956.

- (40) Cartz, L. Thermal Vibrations of Atoms in Cubic Crystals II: The Amplitude of Atomic Vibrations. Proc. Phys. Soc. B 1955, 68, 957–967.
- (41) Ledbetter, H. Relationship between Bulk-Modulus Temperature Dependence and Thermal Expansivity. Phys. Stat. Sol. (B) 1994, 181, 81–85.
- (42) Barker, R. E. An Approximate Relation Between Elastic Moduli and Thermal Expansivities. J. Appl. Phys. 1963, 34, 107–116.
- (43) Macdonald, J. R. Some Simple Isothermal Equations of State. Rev. Mod. Phys. 1966, 38, 669–679.
- (44) Wang, R. J.; Wang, W. H.; Li, F. Y.; Wang, L. M.; Zhang, Y.; Wen, P.; Wang, J. F. The Grüneisen parameter for bulk amorphous materials. J. Phys.: Condens. Matter 2003, 15, 603–608.
- (45) Anderson, O. L. Some remarks on the volume dependence of the Grüneisen parameter.J. Geophys. Res. 1968, 73, 5187–5194.
- (46) Slater, J. C. Introduction to Chemical Physics; McGraw-Hill, New York, 1939.
- (47) Barker, R. E. Grüneisen Numbers for Polymeric Solids. J. Appl. Phys. 1967, 38, 4234–4242.
- (48) Cook, M. A.; Rogers, L. A. Compressibility of Solids and Liquids at High Pressures.
 J. Appl. Phys. 1963, 34, 2330–2336.
- (49) Xu, W.-S.; Douglas, J. F.; Xu, X. Molecular Dynamics Study of Glass Formation in Polymer Melts with Varying Chain Stiffness. *Macromolecules* **2020**, *53*, 4796–4809.
- (50) Xu, W.-S.; Douglas, J. F.; Xia, W.; Xu, X. Investigation of the Temperature Dependence of Activation Volume in Glass-Forming Polymer Melts under Variable Pressure Conditions. *Macromolecules* **2020**, *53*, 6828–6841.

- (51) Xu, W.-S.; Douglas, J. F.; Xu, X. Role of Cohesive Energy in Glass Formation of Polymers with and without Bending Constraints. *Macromolecules* **2020**, *53*, 9678– 9697.
- (52) Couchman, P. R.; Reynolds Jr., C. L. Tait equation for inorganic solids with applications to the pressure dependence of melting temperature. J. Appl. Phys. 1976, 47, 5201–5205.
- (53) Cho, B. Equation of state for liquids. J. Appl. Phys. **1988**, 64, 4236–4238.
- (54) Slater, J. C. Note on Grüneisen's Constant for the Incompressible Metals. *Phys. Rev.* 1940, 57, 744–746.
- (55) McGowan, J. C. The effects of pressure and temperature on the densities of liquid polymers. *Polymer* 1970, 111, 436–438.
- (56) Wilhelm, E. Pressure dependence of the isothermal compressibility and a modified form of the Tait equation. J. Chem. Phys. 1975, 63, 3379–3381.
- (57) Angel, R. J.; Miozzi, F.; Alvaro, M. Limits to the Validity of Thermal-Pressure Equations of State. *Minerals* 2019, 9, 562.
- (58) Sauermann, P.; Kohler, F. An Extension of the Tait Equation for Higher Temperatures and Pressures. *Chem. Ing. Tech.* **1993**, *65*, 81.
- (59) Greaves, G. N.; Greer, A. L.; Lakes, R. S.; Rouxel, T. Poisson's ratio and modern materials. *Nature Mater.* 2011, 10, 823.
- (60) Hong, L.; Begen, B.; Kisliuk, A.; Alba-Simionesco, C.; Novikov, V. N.; Sokolov, A. P. Pressure and density dependence of the boson peak in polymers. *Phys. Rev. B* 2008, 78, 134201.
- (61) Richard, A. J. The effect of pressure on refractive index of liquids, calculated up to 100 MPa. J. Chem. Phys. 1980, 72, 4063–4065.

- (62) Macdonald, J. R.; Barlow, C. A. Theory of Double-Layer Differential Capacitance in Electrolytes. J. Chem. Phys. 1962, 36, 3062–3080.
- (63) Gilvarry, J. J. Equation of the Fusion Curve. *Phys. Rev.* **1956**, *102*, 325–331.
- (64) Mitra, N. R.; Decker, D. L.; Vanfleet, H. B. Melting Curves of Copper, Silver, Gold, and Platinum to 70 kbar. *Phys. Rev.* **1967**, *161*, 613–617.
- (65) Kraut, E. A.; Kennedy, G. C. New Melting Law at High Pressures. Phys. Rev. 1966, 151, 668–675.
- (66) Koperwas, K.; Grzybowski, A.; Grzybowska, K.; Wojnarowska, Z.; Pionteck, J.; Sokolov, A. P.; Paluch, M. Pressure coefficient of the glass transition temperature in the thermodynamic scaling regime. *Phys. Rev. E* **2012**, *86*, 041502.
- (67) Ransom, T.; Oliver, W. Glass Transition Temperature and Density Scaling in Cumene at Very High Pressure. *Phys. Rev. Lett.* **2017**, *119*, 025702.
- (68) Xu, W.-S.; Douglas, J. F.; Xia, W.; Xu, X. Understanding Activation Volume in Glass-Forming Polymer Melts via Generalized Entropy Theory. *Macromolecules* 2020, 53, 7239–7252.
- (69) Xu, W.-S.; Douglas, J. F.; Sun, Z.-Y. Polymer Glass Formation: Role of Activation Free Energy, Configurational Entropy, and Collective Motion. *Macromolecules* 2021, XX, XXXX–XXXX, DOI: 10.1021/acs.macromol.0c02740.
- (70) Foreman, K. W.; Freed, K. F. Lattice Cluster Theory of Multicomponent Polymer Systems: Chain Semiflexibility and Specific Interactions. Adv. Chem. Phys. 1998, 103, 335–390.
- (71) Xu, W.-S.; Freed, K. F. Lattice cluster theory for polymer melts with specific interactions. J. Chem. Phys. 2014, 141, 044909.

- (72) Adam, G.; Gibbs, J. H. On the Temperature Dependence of Cooperative Relaxation Properties in Glass-Forming Liquids. J. Chem. Phys. 1965, 43, 139–146.
- (73) Novikov, V. N.; Sokolov, A. P. Universality of the dynamic crossover in glass-forming liquids: A "magic" relaxation time. *Phys. Rev. E* 2003, 67, 031507.
- (74) Kincaid, J. F.; Eyring, H.; Stearn, A. E. The Theory of Absolute Reaction Rates and its Application to Viscosity and Diffusion in the Liquid State. *Chem. Rev.* 1941, 28, 301–365.
- (75) Glasstone, S.; Laidler, K. J.; Eyring, H. The Theory of Rate Processes: The Kinetics of Chemical Reactions, Viscosity, Diffusion and Electrochemical Phenomena; International chemical series; McGraw-Hill Book Company: Incorporated, 1941.
- (76) Jeong, C.; Douglas, J. F. Mass dependence of the activation enthalpy and entropy of unentangled linear alkane chains. J. Chem. Phys. 2015, 143, 144905.
- (77) Vogel, H. The law of the relationship between viscosity of liquids and the temperature.*Phys. Z.* **1921**, *22*, 645–646.
- (78) Fulcher, G. S. Analysis of recent measurements of the viscosity of glasses. J. Am. Ceram. Soc. 1925, 8, 339–355.
- (79) Tammann, G.; Hesse, W. Die Abhängigkeit der viscosität von der temperatur bie unterkühlten flüssigkeiten. Z. Anorg. Allg. Chem. 1926, 156, 245–257.
- (80) Zhang, W.; Douglas, J. F.; Starr, F. W. What does the instantaneous normal mode spectrum tell us about dynamical heterogeneity in glass-forming fluids? J. Chem. Phys. 2019, 151, 184904.
- (81) Xu, W.-S.; Freed, K. F. Thermodynamic scaling of dynamics in polymer melts: Predictions from the generalized entropy theory. J. Chem. Phys. 2013, 138, 234501.

- (82) Kremer, K.; Grest, G. S. Dynamics of entangled linear polymer melts: A moleculardynamics simulation. J. Chem. Phys. 1990, 92, 5057–5086.
- (83) Grest, G. S.; Kremer, K. Molecular dynamics simulation for polymers in the presence of a heat bath. *Phys. Rev. A* 1986, *33*, 3628–3631.
- (84) Hsu, H.-P.; Kremer, K. A coarse-grained polymer model for studying the glass transition. J. Chem. Phys. 2019, 150, 091101.
- (85) Alesadi, A.; Xia, W. Understanding the Role of Cohesive Interaction in Mechanical Behavior of a Glassy Polymer. *Macromolecules* **2020**, *53*, 2754–2763.
- (86) Anderson, J. A.; Lorenz, C. D.; Travesset, A. General purpose molecular dynamics simulations fully implemented on graphics processing units. J. Comput. Phys. 2008, 227, 5342–5359.
- (87) Glaser, J.; Nguyen, T. D.; Anderson, J. A.; Lui, P.; Spiga, F.; Millan, J. A.; Morse, D. C.; Glotzer, S. C. Strong scaling of general-purpose molecular dynamics simulations on GPUs. *Comput. Phys. Commun.* **2015**, *192*, 97–107.
- (88) HOOMD-blue web page: http://glotzerlab.engin.umich.edu/hoomd-blue/. The present paper utilized the version v2.6.0, released on May 28, 2019.
- (89) Keyes, R. W. Volumes of Activation for Diffusion in Solids. J. Chem. Phys. 1958, 29, 467–475.
- (90) Eshelby, J. D. Solid State Physics; Academic Press, New York, 1956.
- (91) Eby, R. K. Empirical Relations of Thermodynamic "Constants" to the Activation Parameters of Polymer Relaxations. J. Chem. Phys. 1962, 37, 2785–2790.
- (92) Xu, W.-S.; Douglas, J. F.; Freed, K. F. Entropy Theory of Polymer Glass-Formation in Variable Spatial Dimension. Adv. Chem. Phys. 2016, 161, 443–497.

- (93) Xu, W.-S.; Douglas, J. F.; Freed, K. F. Influence of Cohesive Energy on Relaxation in a Model Glass-Forming Polymer Melt. *Macromolecules* **2016**, *49*, 8355–8370.
- (94) Mattsson, J.; Wyss, H. M.; Fernandez-Nieves, A.; Miyazaki, K.; Hu, Z.; Reichman, D. R.; Weitz, D. A. Soft colloids make strong glasses. *Nature* 2009, 462, 83.
- (95) Paluch, M.; Pawlus, S.; Roland, C. M. Pressure and Temperature Dependence of the α-Relaxation in Poly(methyltolylsiloxane). *Macromolecules* **2002**, *35*, 7338–7342.
- (96) Tarjus, G.; Kivelson, D.; Mossa, S.; Alba-Simionesco, C. Disentangling density and temperature effects in the viscous slowing down of glassforming liquids. J. Chem. Phys. 2004, 120, 6135–6141.
- (97) Alba-Simionesco, C.; Cailliaux, A.; Alegría, A.; Tarjus, G. Scaling out the density dependence of the α relaxation in glass-forming polymers. *EPL* 2004, 68, 58–64.
- (98) Dreyfus, C.; Le Grand, A.; Gapinski, J.; Steffen, W.; Patkowski, A. Scaling the αrelaxation time of supercooled fragile organic liquids. *Eur. Phys. J. B.* 2004, 42, 309–319.
- (99) Dyre, J. C. Colloquium: The glass transition and elastic models of glass-forming liquids. Rev. Mod. Phys. 2006, 78, 953–972.
- (100) Dyre, J. C.; Wang, W. H. The instantaneous shear modulus in the shoving model. J. Chem. Phys. 2012, 136, 224108.
- (101) Hecksher, T.; Dyre, J. C. A review of experiments testing the shoving model. J. Non-Cryst. Solids 2015, 407, 14–22.
- (102) Varotsos, P.; Alexopoulos, K. Calculation of diffusion coefficients at any temperature and pressure from a single measurement. I. Self diffusion. *Phys. Rev. B* 1980, 22, 3130–3134.

- (103) Varotsos, P.; Alexopoulos, K. Decisive importance of the bulk modulus and the anharmonicity in the calculation of migration and formation volumes. *Phys. Rev. B* 1981, 24, 904–910.
- (104) Papathanassiou, A. N. Density scaling of the diffusion coefficient at various pressures in viscous liquids. *Phys. Rev. E* 2009, 79, 032501.
- (105) Lawson, A. W. Correlation of ΔS[†] and ΔV[†]; In simple activated processes in solids.
 J. Phys. Chem. Solids 1957, 3, 250–252.
- (106) Wert, C.; Zener, C. Interstitial Atomic Diffusion Coefficients. Phys. Rev. 1949, 76, 1169–1175.
- (107) Liu, L.; Guo, Q.-X. Isokinetic Relationship, Isoequilibrium Relationship, and Enthalpy-Entropy Compensation. *Chem. Rev.* 2001, 101, 673–696.
- (108) Yelon, A.; Movaghar, B.; Crandall, R. S. Multi-excitation entropy: its role in thermodynamics and kinetics. *Rep. Prog. Phys.* 2006, 69, 1145–1194.
- (109) Kushima, A.; Eapen, J.; Li, J.; Yip, S.; Zhu, T. Time scale bridging in atomistic simulation of slow dynamics: viscous relaxation and defect activation. *Eur. Phys. J. B* 2011, *82*, 271–293.
- (110) Dienes, G. J. Frequency Factor and Activation Energy for the Volume Diffusion of Metals. J. App. Phys. 1950, 21, 1189–1192.
- (111) Zener, C. Theory of D_o for Atomic Diffusion in Metals. J. Appl. Phys. 1951, 22, 372–375.
- (112) Nachtrieb, N. H.; Resing, H. A.; Rice, S. A. Effect of Pressure on Self-Diffusion in Lead. J. Chem. Phys. 1959, 31, 135–138.
- (113) Brown, A. M.; Ashby, M. F. Correlations for diffusion constants. Acta Metallurgica 1980, 28, 1085–1101.

- (114) Moura Ramos, J. J.; Mano, J. F.; Sauer, B. B. Some comments on the significance of the compensation effect observed in thermally stimulated current experiments. *Polymer* **1997**, *38*, 1081–1089.
- (115) McCrum, N. G. The kinetics of the α and β relaxations in isotactic polypropylene. Polymer 1984, 25, 299–308.
- (116) Shimizu, H.; Nakayama, K. Relaxation phenomena in the vicinity of the glass transition of poly (*p*-phenylene sulfide). J. Appl. Phys. **1993**, 74, 1597–1605.
- (117) Miyairi, K.; Ohta, Y.; Ieda, M. The compensation law in electric conduction and dielectric relaxation for polyvinyl chloride. J. Phys. D: Appl. Phys. 1988, 21, 1519– 1523.
- (118) Psurek, T.; Soles, C. L.; Page, K. A.; Cicerone, M. T.; Douglas, J. F. Quantifying Changes in the High-Frequency Dynamics of Mixtures by Dielectric Spectroscopy. J. Phys. Chem. B 2008, 112, 15980–15990.
- (119) Chung, J. Y.; Douglas, J. F.; Stafford, C. M. A wrinkling-based method for investigating glassy polymer film relaxation as a function of film thickness and temperature. *J. Chem. Phys.* 2017, 147, 154902.
- (120) Pazmiño Betancourt, B. A.; Hanakata, P. Z.; Starr, F. W.; Douglas, J. F. Quantitative relations between cooperative motion, emergent elasticity, and free volume in model glass-forming polymer materials. *Proc. Natl. Acad. Sci. U. S. A.* 2015, *112*, 2966–2971.
- (121) Bhadauriya, S.; Wang, X.; Pitliya, P.; Zhang, J.; Raghavan, D.; Bockstaller, M. R.; Stafford, C. M.; Douglas, J. F.; Karim, A. Tuning the Relaxation of Nanopatterned Polymer Films with Polymer-Grafted Nanoparticles: Observation of Entropy-Enthalpy Compensation. *Nano. Lett.* **2018**, *18*, 7441–7447.
- (122) Van Krevelen, D. W. Properties of Polymers; Elsevier, New York, 1997.

- (123) Kato, H.; Chen, H.-S.; Inoue, A. Relationship between thermal expansion coefficient and glass transition temperature in metallic glasses. *Scr. Mater.* 2008, 58, 1106–1109.
- (124) Granato, A. V.; Joncich, D. M.; Khonik, V. A. Melting, thermal expansion, and the Lindemann rule for elemental substances. *Appl. Phys. Lett.* **2010**, *97*, 171911.
- (125) Donati, C.; Douglas, J. F.; Kob, W.; Plimpton, S. J.; Poole, P. H.; Glotzer, S. C. Stringlike Cooperative Motion in a Supercooled Liquid. *Phys. Rev. Lett.* 1998, *80*, 2338–2341.
- (126) Starr, F. W.; Douglas, J. F.; Sastry, S. The relationship of dynamical heterogeneity to the Adam-Gibbs and random first-order transition theories of glass formation. J. Chem. Phys. 2013, 138, 12A541.
- (127) Pazmiño Betancourt, B. A.; Douglas, J. F.; Starr, F. W. String model for the dynamics of glass-forming liquids. J. Chem. Phys. 2014, 140, 204509.
- (128) Riggleman, R. A.; Yoshimoto, K.; Douglas, J. F.; de Pablo, J. J. Influence of Confinement on the Fragility of Antiplasticized and Pure Polymer Films. *Phys. Rev. Lett.* 2006, *97*, 045502.
- (129) Hanakata, P. Z.; Douglas, J. F.; Starr, F. W. Interfacial mobility scale determines the scale of collective motion and relaxation rate in polymer films. *Nat. Commun.* 2014, 5, 4163.
- (130) Hanakata, P. Z.; Pazmiño Betancourt, B. A.; Douglas, J. F.; Starr, F. W. A unifying framework to quantify the effects of substrate interactions, stiffness, and roughness on the dynamics of thin supported polymer films. J. Chem. Phys. 2015, 142, 234907.
- (131) Zhang, W.; Starr, F. W.; Douglas, J. F. Collective Motion in the Interfacial and Interior Regions of Supported Polymer Films and Its Relation to Relaxation. J. Phys. Chem. B 2019, 123, 5935–5941.

- (132) Xu, W.-S.; Douglas, J. F.; Freed, K. F. Stringlike Cooperative Motion Explains the Influence of Pressure on Relaxation in a Model Glass-Forming Polymer Melt. ACS Macro Lett. 2016, 5, 1375–1380.
- (133) Xu, W.-S.; Douglas, J. F.; Freed, K. F. Influence of Pressure on Glass Formation in a Simulated Polymer Melt. *Macromolecules* 2017, 50, 2585–2598.
- (134) Cho, H. W.; Sung, B. J. The glass transition and interfacial dynamics of single strand fibers of polymers. Soft Matter 2017, 13, 1190–1199.
- (135) Vargas-Lara, F.; Pazmiño Betancourt, B. A.; Douglas, J. F. Influence of knot complexity on glass-formation in low molecular mass ring polymer melts. J. Chem. Phys. 2019, 150, 101103.
- (136) Zhang, H.; Zhong, C.; Douglas, J. F.; Wang, X.; Cao, Q.; Zhang, D.; Jiang, J.-Z. Role of string-like collective atomic motion on diffusion and structural relaxation in glass forming Cu-Zr alloys. J. Chem. Phys. 2015, 142, 164506.
- (137) Zhang, H.; Douglas, J. F. Similarities of the Collective Interfacial Dynamics of Grain Boundaries and Nanoparticles to Glass-Forming Liquids. Adv. Chem. Phys. 2013, 152, 519–567.
- (138) Vargas-Lara, F.; Pazmiño Betancourt, B. A.; Douglas, J. F. Communication: A comparison between the solution properties of knotted ring and star polymers. J. Chem. Phys. 2018, 149, 161101.
- (139) Pazmiño Betancourt, B. A.; Douglas, J. F.; Starr, F. W. Fragility and cooperative motion in a glass-forming polymer-nanoparticle composite. Soft Matter 2013, 9, 241– 254.
- (140) Starr, F. W.; Douglas, J. F. Modifying Fragility and Collective Motion in Polymer Melts with Nanoparticles. *Phys. Rev. Lett.* **2011**, *106*, 115702.

- (141) Fan, J.; Emamy, H.; Chremos, A.; Douglas, J. F.; Starr, F. W. Dynamic heterogeneity and collective motion in star polymer melts. J. Chem. Phys. 2020, 152, 054904.
- (142) Pedersen, U. R.; Bailey, N. P.; Schrøder, T. B.; Dyre, J. C. Strong Pressure-Energy Correlations in van der Waals Liquids. *Phys. Rev. Lett.* **2008**, *100*, 015701.
- (143) Gnan, N.; Schrøder, T. B.; Pedersen, U. R.; Bailey, N. P.; Dyre, J. C. Pressure-energy correlations in liquids. IV. "Isomorphs" in liquid phase diagrams. J. Chem. Phys. 2009, 131, 234504.
- (144) Casalini, R.; Mohanty, U.; Roland, C. M. Thermodynamic interpretation of the scaling of the dynamics of supercooled liquids. J. Chem. Phys. 2006, 125, 014505.
- (145) Roland, C. M.; Casalini, R. Entropy basis for the thermodynamic scaling of the dynamics of o-terphenyl. J. Phys.: Condens. Matter 2007, 19, 205118.
- (146) Casalini, R.; Roland, C. M. Effect of entropy on the dynamics of supercooled liquids: new results from high pressure data. *Philos. Mag.* 2007, 87, 459–467.
- (147) Veldhorst, A. A.; Dyre, J. C.; Schrøder, T. B. Scaling of the dynamics of flexible Lennard-Jones chains. J. Chem. Phys. 2014, 141, 054904.
- (148) Veldhorst, A. A.; Dyre, J. C.; Schrøder, T. B. Scaling of the dynamics of flexible Lennard-Jones chains: Effects of harmonic bonds. J. Chem. Phys. 2015, 143, 194503.
- (149) Puosi, F.; Chulkin, O.; Bernini, S.; Capaccioli, S.; Leporini, D. Thermodynamic scaling of vibrational dynamics and relaxation. J. Chem. Phys. 2016, 145, 234904.
- (150) López, E. R.; Pensado, A. S.; Comuñas, M. J. P.; Pádua, A. A. H.; Fernández, J.; Harris, K. R. Density scaling of the transport properties of molecular and ionic liquids. J. Chem. Phys. 2011, 134, 144507.
- (151) Ribeiro, M. C. C.; Scopigno, T.; Ruocco, G. Computer simulation study of thermodynamic scaling of dynamics of 2Ca(NO₃)₂ · 3KNO₃. J. Chem. Phys. 2011, 135, 164510.

- (152) Hu, Y.-C.; Shang, B.-S.; Guan, P.-F.; Yang, Y.; Bai, H.-Y.; Wang, W.-H. Thermodynamic scaling of glassy dynamics and dynamic heterogeneities in metallic glass-forming liquid. J. Chem. Phys. 2016, 145, 104503.
- (153) Casalini, R.; Roland, C. M. An equation for the description of volume and temperature dependences of the dynamics of supercooled liquids and polymer melts. J. Non-Cryst. Solids 2007, 353, 3936–3939.
- (154) Casalini, R.; Roland, C. M. Why liquids are fragile. *Phys. Rev. E* 2005, 72, 031503.
- (155) Xu, W.-S.; Freed, K. F. Influence of Cohesive Energy and Chain Stiffness on Polymer Glass Formation. *Macromolecules* 2014, 47, 6990–6997.
- (156) Sheard, F. W. Calculation of the thermal expansion of solids from the third-order elastic constants. *Philos. Mag.* 1958, 8, 1381–1390.
- (157) Chang, C.; Zhao, L.-D. Anharmoncity and low thermal conductivity in thermoelectrics. *Mater. Today Phys.* 2018, 5, 50–57.
- (158) Singh, N. K.; Soni, A. Crystalline anharmonicity and ultralow thermal conductivity in layered Bi₂GeTe₄ for thermoelectric applications. *Appl. Phys. Lett.* **2020**, *117*, 123901.
- (159) Sengupta, S.; Schrøder, T. B.; Sastry, S. Density-temperature scaling of the fragility in a model glass-former. *Eur. Phys. J. E: Soft Matter Biol. Phys.* **2013**, *36*, 141.
- (160) Masiewicz, E.; Grzybowski, A.; Grzybowska, K.; Pawlus, S.; Pionteck, J.; Paluch, M. Adam-Gibbs model in the density scaling regime and its implications for the configurational entropy scaling. *Sci. Rep.* **2012**, *5*, 13998.
- (161) Schweizer, K. S.; Saltzman, E. J. Theory of dynamic barriers, activated hopping, and the glass transition in polymer melts. J. Chem. Phys. 2004, 121, 1984–2000.
- (162) Saltzman, E. J.; Schweizer, K. S. Universal scaling, dynamic fragility, segmental relaxation, and vitrification in polymer melts. J. Chem. Phys. 2004, 121, 2001–2009.

- (163) Chen, K.; Saltzman, E. J.; Schweizer, K. S. Molecular Theories of Segmental Dynamics and Mechanical Response in Deeply Supercooled Polymer Melts and Glasses. Annu. Rev. Condens. Matter Phys. 2010, 1, 277–300.
- (164) Mirigian, S.; Schweizer, K. S. Elastically cooperative activated barrier hopping theory of relaxation in viscous fluids. I. General formulation and application to hard sphere fluids. J. Chem. Phys. 2014, 140, 194506.
- (165) Mirigian, S.; Schweizer, K. S. Elastically cooperative activated barrier hopping theory of relaxation in viscous fluids. II. Thermal liquids. J. Chem. Phys. 2014, 140, 194507.
- (166) Mirigian, S.; Schweizer, K. S. Dynamical Theory of Segmental Relaxation and Emergent Elasticity in Supercooled Polymer Melts. *Macromolecules* 2015, 48, 1901–1913.
- (167) Xie, S.-J.; Schweizer, K. S. Nonuniversal Coupling of Cage Scale Hopping and Collective Elastic Distortion as the Origin of Dynamic Fragility Diversity in Glass- Forming Polymer Liquids. *Macromolecules* **2016**, *49*, 9655–9664.
- (168) Larini, L.; Ottochian, A.; De Michele, C.; Leporini, D. Universal scaling between structural relaxation and vibrational dynamics in glass-forming liquids and polymers. *Nature Phys.* 2008, 4, 42–45.
- (169) Simmons, D. S.; Cicerone, M. T.; Zhong, Q.; Tyagi, M.; Douglas, J. F. Generalized localization model of relaxation in glass-forming liquids. *Soft Matter* **2012**, *8*, 11455– 11461.
- (170) Chremos, A. Design of nearly perfect hyperuniform polymeric materials. J. Chem. Phys. 2020, 153, 054902.
- (171) Götze, W. Complex Dynamics of Glass-Forming Liquids: A Mode-Coupling Theory;
 Oxford University Press, Oxford, 2008.

- (172) Berthier, L.; Tarjus, G. Critical test of the mode-coupling theory of the glass transition.
 Phys. Rev. E 2010, *82*, 031502.
- (173) Heyes, D. M.; Dini, D.; Costigliola, L.; Dyre, J. C. Transport coefficients of the Lennard-Jones fluid close to the freezing line. J. Chem. Phys. 2019, 151, 204502.
- (174) Hoover, W. G.; Ashurst, W. T.; Grover, R. Exact Dynamical Basis for a Fluctuating Cell Model. J. Chem. Phys. 1972, 57, 1259–1262.
- (175) Hoover, W. G.; Hoover, N. E.; Hanson, K. Exact hard-disk free volumes. J. Chem. Phys. 1979, 70, 1837–1844.
- (176) Dyre, J. C. Isomorphs, hidden scale invariance, and quasiuniversality. *Phys. Rev. E* 2013, 88, 042139.
- (177) Dyre, J. C. Hidden Scale Invariance in Condensed Matter. J. Phys. Chem. B 2013, 118, 10007–10024.
- (178) Grzybowski, A.; Koperwas, K.; Kolodziejczyk, K.; Grzybowska, K.; Paluch, M. Spatially Heterogeneous Dynamics in the Density Scaling Regime: Time and Length Scales of Molecular Dynamics near the Glass Transition. J. Phys. Chem. Lett. 2013, 4, 4273–4278.
- (179) Dell, Z. E.; Schweizer, K. S. Microscopic Theory for the Role of Attractive Forces in the Dynamics of Supercooled Liquids. *Phys. Rev. Lett.* **2015**, *115*, 205702.
- (180) Starr, F. W.; Sastry, S.; Douglas, J. F.; Glotzer, S. C. What Do We Learn from the Local Geometry of Glass-Forming Liquids? *Phys. Rev. Lett.* **2002**, *89*, 125501.
- (181) Zhang, H.; Srolovitz, D. J.; Douglas, J. F.; Warren, J. A. Grain Boundaries Exhibit the Dynamics of Glass-Forming Liquids. Proc. Natl. Acad. Sci. U. S. A. 2009, 106, 7735–7740.

- (182) Douglas, J. F.; Pazmino Betancourt, B. A.; Tong, X.; Zhang, H. Localization model description of diffusion and structural relaxation in glass-forming Cu–Zr alloys. J. Stat. Mech.: Theory Exp. 2016, 2016, 054048.
- (183) Pazmiño Betancourt, B. A.; Starr, F. W.; Douglas, J. F. String-like collective motion in the α- and β-relaxation of a coarse-grained polymer melt. J. Chem. Phys. 2018, 148, 104508.
- (184) Mahmud, G.; Zhang, H.; Douglas, J. F. Localization model description of the interfacial dynamics of crystalline Cu and Cu₆₄Zr₃₆ metallic glass films. J. Chem. Phys. 2020, 153, 124508.
- (185) Baxter, R. J. Exactly Solved Models in Statistical Mechanics; Academic Press, New York, 1982.
- (186) Douglas, J. F.; Dudowicz, J.; Freed, K. F. Does equilibrium polymerization describe the dynamic heterogeneity of glass-forming liquids? J. Chem. Phys. 2006, 125, 144907.
- (187) Reiss, H.; Hammerich, A. D. Hard spheres: scaled particle theory and exact relations on the existence and structure of the fluid/solid phase transition. J. Phys. Chem. 1986, 90, 6252–6260.
- (188) Sastry, S.; Truskett, T. M.; Debenedetti, P. G.; Torquato, S.; Stillinger, F. H. Free volume in the hard sphere liquid. *Mol. Phys.* **1998**, *95*, 289–297.
- (189) Sastry, S.; Corti, D. S.; Debenedetti, P. G.; Stillinger, F. H. Statistical geometry of particle packings. I. Algorithm for exact determination of connectivity, volume, and surface areas of void space in monodisperse and polydisperse sphere packings. *Phys. Rev. E* 1997, 56, 5524–5532.

- (190) Sutherland, W. XXXVI. A new periodic property of the elements. The London, Edinburgh, and Dublin Philosophical Magazine and Journal of Science 1890, 30, 318–323.
- (191) Sutherland, W. V. A kinetic theory of solids, with an Experimental Introduction. The London, Edinburgh, and Dublin Philosophical Magazine and Journal of Science 1891, 32, 31–43.
- (192) Sutherland, W. XXIX. A kinetic theory of solids, with an experimental introduction. The London, Edinburgh, and Dublin Philosophical Magazine and Journal of Science 1891, 32, 215–225.
- (193) Sutherland, W. LXIII. A kinetic theory of solids, with an experimental introduction. The London, Edinburgh, and Dublin Philosophical Magazine and Journal of Science 1891, 32, 524–553.
- (194) Xu, W.-S.; Douglas, J. F.; Freed, K. F. Influence of Cohesive Energy on the Thermodynamic Properties of a Model Glass-Forming Polymer Melt. *Macromolecules* 2016, 49, 8341–8354.
- (195) Chremos, A.; Douglas, J. F. Hidden Hyperuniformity in Soft Polymeric Materials. *Phys. Rev. Lett.* 2018, 121, 258002.
- (196) Chremos, A.; Douglas, J. F. Particle localization and hyperuniformity of polymergrafted nanoparticle materials. Ann. Phys. 2017, 529, 1600342.
- (197) Grzybowski, A.; Paluch, M.; Grzybowska, K. Comment on "Density scaling of the diffusion coefficient at various pressures in viscous liquids". *Phys. Rev. E* 2010, *82*, 013501.
- (198) Sengers, J. L. How Fluids Unmix: Discoveries by the School of Van der Waals and Kamerlingh Onnes; Koninklijke Nerlandse Akademie van Wetenschappen, Amsterdam, 2002.

- (199) Mie, G. Zur kinetischen Theorie der einatomigen Körper. Ann. der Phys. 1903, 11, 657–697.
- (200) Anderson, O. L. Derivation of Wachtman's Equation for the Temperature Dependence of Elastic Moduli of Oxide Compounds. *Phys. Rev.* **1966**, *144*, 553–557.
- (201) Hoover, W. G.; Gray, S. G.; Johnson, K. W. Thermodynamic Properties of the Fluid and Solid Phases for Inverse Power Potentials. J. Chem. Phys. 1971, 55, 1128–1136.
- (202) Casalini, R.; Roland, C. M. Determination of the Thermodynamic Scaling Exponent for Relaxation in Liquids from Static Ambient-Pressure Quantities. *Phys. Rev. Lett.* 2014, 113, 085701.
- (203) Guo, J.; Simon, S. L. Thermodynamic scaling of polymer dynamics versus T T_g scaling. J. Chem. Phys. 2011, 135, 074901.
- (204) Gilvarry, J. J. The Lindemann and Grüneisen Laws. Phys. Rev. 1956, 102, 308–316.
- (205) Gilvarry, J. J. Amplitudes of Thermal Vibration at Fusion. Phys. Rev. 1956, 103, 1700–1704.
- (206) Douglas, J. F. A dynamic measure of order in structural glasses. Comp. Mater. Sci. 1995, 4, 292.
- (207) Babb, S. E. Parameters in the Simon Equation Relating Pressure and Melting Temperature. *Rev. Mod. Phys.* 1963, 35, 400–413.
- (208) Egami, T.; Poon, S. J.; Zhang, Z.; Keppens, V. Glass transition in metallic glasses: A microscopic model of topological fluctuations in the bonding network. *Phys. Rev. B* 2007, 76, 024203.
- (209) Andersson, S. P.; Andersson, O. Relaxation Studies of Poly(propylene glycol) under High Pressure. *Macromolecules* 1998, 31, 2999–3006.

- (210) Petit, A. T.; Dulong, P. L. Recherches sur Quelques Points Importants de la Théorie de la Chaleur. Annales de Chimie et de Physique. 1819, 10, 395–413.
- (211) Mcquarrie, D. A. Statistical Mechanics; Harper and Row, New York, 1976.
- (212) Lawson, A. C. Physics of the Lindemann melting rule. *Philos. Mag.* 2009, *89*, 1757–1770.
- (213) Anderson, O. L. Equation for thermal expansivity in planetary interiors. J. Geophys. Research 1967, 72, 3661–3668.
- (214) Taravillo, M.; Garcia Baonza, V.; Núñez, J.; Cáceres, M. Simple equation of state for solids under compression. *Phys. Rev. B* 1996, 54, 7034–7045.
- (215) Fei, Y.; Mao, H.-k.; Hemley, R. J. Thermal expansivity, bulk modulus, and melting curve of H₂O-ice VII to 20 GPa. J. Chem. Phys. **1993**, 99, 5369–5373.
- (216) Anderson, O. L. Equations of State for Solids in Geophysics and Ceramic Science; Oxford University Press, Oxford, 1995.
- (217) Simha, R.; Boyer, R. F. On a General Relation Involving the Glass Temperature and Coefficients of Expansion of Polymers. J. Chem. Phys. 1962, 37, 1003–1007.

Graphical TOC Entry

