Constraints on the abundance of primordial black holes with different mass distributions from lensing of fast radio bursts

Huan Zhou¹, Zhengxiang Li^{2*}, He Gao², Zhiqi Huang^{1†}

¹School of Physics and Astronomy,

Sun Yat-sen University, Zhuhai, 519082, China

²Department of Astronomy, Beijing Normal University, Beijing 100875, China

Abstract

The possibility that primordial black holes (PBHs) form a part of dark matter has been considered for a long time but poorly constrained in the $1 - 100 M_{\odot}$ (or stellar mass range). However, a renewed special interest of PBHs in this mass window was triggered by the discovery at LIGO of the merger events of black-hole binaries. Fast radio bursts (FRBs) are bright radio transients with millisecond duration and high all-sky occurrence rate. Lensing effect of these bursts has been proposed as one of the cleanest probes for constraining the presence of PBHs in the stellar mass window. In this paper, we first investigate constraints on the abundance of PBHs from the latest FRB observations for both the monochromatic mass distribution and three other popular extended mass distributions (EMDs). We find that constraints from currently public FRB observations are relatively weaker than those from existing gravitational wave detections. Furthermore, we forecast constraining power of future FRB observations on the abundance of PBHs with different mass distributions of PBHs and different redshift distributions of FRBs taken into account. Finally, We find that constraints of parameter space on EMDs from $\sim 10^5$ FRBs with $\overline{\Delta t} \leq 1$ ms would be comparable with what can be constrained from gravitational wave events. It is foreseen that upcoming complementary multi-messenger observations will yield considerable constraints on the possibilities of PBHs in this intriguing mass window.

PACS numbers:

^{*} Electric address: zxli918@bnu.edu.cn

[†] Electric address: huangzhq25@mail.sysu.edu.cn

I. INTRODUCTION

The detection of the first gravitational wave (GW) event from binary black hole (BH) merger heralds the arrival of the GW astronomy era [1]. Soon after the first detection, several research groups independently pointed out that these BHs might be primordial, i.e. primordial black holes (PBHs), and the inferred merger rate can be explained by the merger of PBHs [2–4]. PBHs can be formed in the early universe through several mechanisms, including gravitational collapse of primordial density perturbations [5–7] arising from quantum fluctuation [8–11], bubble collisions [12], cosmic string [13, 14], and domain wall [15]. Diversity of formation mechanism means that PBHs might have different evolutionary history with respect to astrophysical black holes that are produced from the demise of massive stars. In principle, the mass of PBHs can range from the Planck mass (10^{-5} g) to the level of the black hole in the center of the galaxy.

Moreover, PBHs have been a field of great astrophysical interest because they are often considered to make up a part of dark matter which accounts for about one fourth of the total energy density of the universe. The scenario that the universe mainly consists of dark matter and dark energy (~ 70%) is well consistent with many cosmological observations. However, we still know little about the constituent of dark matter, especially in small scales. Observational searches for the possibility of PBHs as dark matter candidates have been conducted intensively and continuously over several decades. Numerous methods have been proposed to constrain the abundance of PBHs (usually quoted as the fraction of PBHs in dark matter $f_{\rm PBH} = \Omega_{\rm PBH} / \Omega_{\rm DM}$ in various mass windows (see [16, 17] for a review). These constraints include (in)direct observational effects: gravitational lensing [18–24], dynamical effects on ultrafaint dwarf galaxies [25, 26], non-detections of stochastic GW [4, 27–30], null detection of scalar-induced GW [31], disruption of white dwarfs [32], and the accretion effects on cosmic microwave background [33–37]. Even for PBHs lighter than $\sim 10^{15}~{\rm g}$ that would have already evaporated through the Hawking radiation [38], constraints on them can be achieved by searching for certain features such as the extragalactic and Galactic γ -ray backgrounds [39–41]. In addition to these available probes, some other constraints from the near future observations have been proposed, such as gravitational lensing of GW [42, 43], gamma-ray bursts [44], and 21 cm signals [45, 46].

PBHs within the mass range $1 - 100 \ M_{\odot}$ (stellar mass range) are now of special interest in view of the recent detection of GW from binary black hole merger [1]. As a result, detection of GW bursts from merges of compact object binaries is one of the most promising ways to study the mass distribution of PBHs. Meanwhile, the abundance of PBHs in the mass range $1-100 \ M_{\odot}$ can also be well constrained from gravitational lensing effect of prolific transients with millisecond duration, e.g. fast radio bursts (FRBs).

FRBs are bright radio transients with short duration of few milliseconds. The first discovery of FRB is in 2007 [47] and so far ~ $\mathcal{O}(100)$ public FRBs have been reported¹. Most FRBs are apparently one-off, meanwhile there are also dozens of repeating bursts in the currently available samples. The observed extremely excess dispersion measure (proportional to the number density of free electron along the line of sight of radio emission) of FRBs discovered at the early stage indicates that these transients occur at cosmological distances [47, 48]. According to the detection rate and the field of view of radio telescopes, a high event rate of this kind of mysterious phenomenon ($\sim 10^3$ to $10^4~{\rm per}$ day all sky) has been inferred [48, 49]. For instance, it was estimated that Canadian Hydrogen Intensity Mapping Experiments (CHIME) will detect $\sim 10^4$ FRBs per year, of which $\sim 10^3$ FRBs with redshift information will be probed [50]. Although the radiation mechanism and progenitors of these mysteries are still intensively debated², some unique and useful observational properties of FRBs, including clean temporal shape, small temporal duration, cosmological origin, and high all-sky event rate have been proposed as promising cosmological and astrophysical probes, such as testing fundamental physics [55, 56], constraining cosmological models [57–60], baryon census [61–65], reionization history of Helium [66, 67], millilensed lensed FRBs for probing compact dark matter [68–70], galaxy lensing time delay variations for probing the the motion of the FRB source [71], and time delay distances of strongly lensed FRBs for precisely measuring the expansion rate and curvature of the universe [72, 73].

¹ https://www.wis-tns.org

² The recent detection of a Galactic FRB in association with a soft gamma-ray repeater suggests that magnetar engines can produce at least some (or probably all) FRBs [51–54].

In this paper, following the method proposed in Ref. [68], we concentrate on constraining the abundance of PBHs in the stellar mass range from lensing of FRBs. First, with the monochromatic mass distribution (MMD) and three other extended mass distributions (EMDs), we derive constraints on the the abundance of PBHs from the null search result of the latest FRB observations. Moreover, we investigate constraints on the PBH properties from near future FRB observations by taking the detection ability of already running and upcoming telescopes and possible redshift distribution of FRBs into consideration. Finally, comparisons between constraints on the PBH properties from FRBs observations and the ones obtained from GW detection are presented to explore the possibility of deriving joined constraints on PBHs from upcoming multi-messenger observations.

This paper is organized as follows. We review the theory of FRBs lensing by PBHs with different mass functions in Sec. II. In Sec. III we briefly introduce the latest FRB observations and present the constraints on PBHs from them for both MMD and EMDs. Sec. IV shows constraints from upcoming FRB observations on parameter space of PBHs with different EMD, as well as comparisons between the constraints on PBHs from the merger rate of PBH binaries in view of GW detection with the ones from near future FRB observations. Finally, we conclude and discuss in Sec. V.

II. LENSING OF FRBS

The theory of gravitational lensing is a well-studied phenomenon and is used as an observational tool in astrophysics to probe objects which are too faint to be detected by conventional means. It has been proposed for probing PBHs in the universe for a long time. For a lensing system, Einstein radius is one of the characteristic parameters and, taking the intervening lens as a point mass, it is given by

$$\theta_{\rm E} = 2\sqrt{\frac{GM_{\rm PBH}}{c^2 D}} \approx (3 \times 10^{-6})^{\prime\prime} \left(\frac{M_{\rm PBH}}{M_{\odot}}\right)^{1/2} \left(\frac{D}{\rm Gpc}\right)^{-1/2},\tag{1}$$

where G and c denote the gravitational constant and the speed of light, respectively. In addition, $D = D_{\rm L} D_{\rm S} / D_{\rm LS}$ is effective lensing distance, where $D_{\rm S}$, $D_{\rm L}$ and $D_{\rm LS}$ represent the angular diameter distance to the source, to the lens, and between the source and the lens, respectively. Although the angular resolution for some repeaters with very long baseline array (VLBA) could reach a high level, e.g. $\sim (10^{-2})''$ of VLBA observations for FRB 121102 [74–77], it is just possible to distinguish multiple images of an FRB lensed by intervening objects with mass greater than $10^8 M_{\odot}$. Another characteristic parameter for a lensing system is the time delay between lensed signals and it can be approximately expressed as,

$$\Delta t \approx 1 \text{ ms} \left(\frac{M_{\text{PBH}}}{30M_{\odot}}\right). \tag{2}$$

Therefore, for lensing systems where PBHs with mass in $1 - 100M_{\odot}$ acting as deflectors, the time delay between multiple images is $\sim 0.1 - 1$ ms and is accurately determined by,

$$\Delta t(M_{\rm PBH}, z_{\rm L}, y) = \frac{4GM_{\rm PBH}}{c^3} \left(1 + z_{\rm L}\right) \left[\frac{y}{2}\sqrt{y^2 + 4} + \ln\left(\frac{\sqrt{y^2 + 4} + y}{\sqrt{y^2 + 4} - y}\right)\right],\tag{3}$$

where the normalized impact parameter $y = \beta/\theta_{\rm E}$ is defined as the ratio of the angular impact parameter to the angular Einstein radius, $z_{\rm L}$ is the lens redshift. Δt must be larger than the width (w) of the observed signal to resolve lensed echoes. This requires ylarger than a certain value $y_{\rm min}(M_{\rm PBH}, z_{\rm L}, w)$ according to Eq. 3. The lensing cross section due to a PBH lens is given by an annulus between the maximum and minimum impact parameters,

$$\sigma(M_{\rm PBH}, z_{\rm L}, z_{\rm S}, w) = \frac{4\pi G M_{\rm PBH} D_{\rm L} D_{\rm LS}}{c^2 D_{\rm S}} [y_{\rm max}^2(R_{\rm f}) - y_{\rm min}^2(M_{\rm PBH}, z_{\rm L}, w)], \tag{4}$$

where $R_{\rm f}$ is the flux ratio. It is defined as the absolute value of the ratio of the magnifications μ_+ and μ_- of both images,

$$R_{\rm f} \equiv \left| \frac{\mu_+}{\mu_-} \right| = \frac{y^2 + 2 + y\sqrt{y^2 + 4}}{y^2 + 2 - y\sqrt{y^2 + 4}} > 1.$$
(5)

The maximum value of normalized impact parameter can be found by requiring that the flux ratio of two lensed images is smaller than a critical value $R_{\rm f,max}$,

$$y_{\max}(R_{\rm f,max}) = \sqrt{\frac{1 + R_{\rm f,max}}{R_{\rm f,max}^{0.5}} - 2},$$
 (6)

to ensure that both signals are detectable. Here, following Ref. [68], we take $R_{\rm f,max} = 5$ for cases when we study lensing of the whole sample of all currently public FRBs. For a

single source, the optical depth for lensing due to a single PBH is

$$\tau(M_{\rm PBH}, f_{\rm PBH}, z_{\rm S}, w) = \int_0^{z_{\rm S}} d\chi(z_{\rm L})(1+z_{\rm L})^2 n_{\rm L}(f_{\rm PBH}) \sigma(M_{\rm PBH}, z_{\rm L}, z_{\rm S}, w) = \frac{3}{2} f_{\rm PBH} \Omega_{\rm DM} \int_0^{z_{\rm S}} dz_{\rm L} \frac{H_0^2}{cH(z_{\rm L})} \frac{D_{\rm L} D_{\rm LS}}{D_{\rm S}} (1+z_{\rm L})^2 [y_{\rm max}^2(R_{\rm f}) - y_{\rm min}^2(M_{\rm PBH}, z_{\rm L}, w)],$$
(7)

where $n_{\rm L}$ is the comoving number density of the lens, $H(z_{\rm L})$ is the Hubble parameter at $z_{\rm L}$, H_0 is the Hubble constant, $f_{\rm PBH}$ represents the fraction of PBHs in dark matter, and $\Omega_{\rm DM}$ is the present density parameter of dark matter. In order to find the total lensing optical depth, one has to integrate the optical depth in Eq. 7. At present, the latest observations of FRB consist of ~ 130 well-identified events, which provides a statistically meaningful sample. According to the definition, the expected number of lensed FRBs in currently public observations is approximately equivalent to the sum of the lensing optical depths of all FRBs,

$$N_{\text{lensed FRB}} = \sum_{i=1}^{N_{\text{total}}} \tau_i(M_{\text{PBH}}, f_{\text{PBH}}, z_{S,i}, w_i).$$
(8)

It should be pointed out that the above formalism is only valid for the simple but often used MMD,

$$P(m, M_{\rm PBH}) = \delta(m - M_{\rm PBH}), \tag{9}$$

where $\delta(m - M_{\text{PBH}})$ represents the δ -function at the mass M_{PBH} . In fact, there are some EMDs which have more robust physical motivations. Therefore, it is important and necessary to derive constraints on PBH with some theoretically motivated EMDs, which are closely related to formation mechanisms of PBHs. In this paper, we take three EMDs into consideration, i.e. the extend power-law mass function, the log-normal mass function, and the critical collapse mass function. Concretely, the extend power-law mass function is parametrized as [70, 78],

$$P(m, M_{\min}, M_{\max}, \gamma) = \frac{\mathscr{N}_{\rm pl}}{M^{1-\gamma}} \Theta(M_{\max} - m) \Theta(m - M_{\min}), \qquad (10)$$

where the mass range of the distribution is bordered by the minimum mass, M_{\min} , and the maximum mass, M_{\max} . The exponent of the power law is denoted by γ . The normalization

factor $\mathcal{N}_{\rm pl}$ is,

$$\mathcal{N}_{\rm pl} = \begin{cases} \frac{\gamma}{M_{\rm max}^{\gamma} - M_{\rm min}^{\gamma}}, & \gamma \neq 0, \\ \frac{1}{\ln(M_{\rm max}/M_{\rm min})}, & \gamma = 0, \end{cases}$$
(11)

where the exponent γ is determined by the formation epoch of the PBH, and the natural range of exponent γ is $\gamma \in (-1, 1)$, which corresponds to the equation of state $\omega \in (-1/3, 1)$. Interesting values of the exponent are $\gamma = -0.5$ and $\gamma = 0$, corresponding to formation during radiation and matter dominated, respectively. We take γ as a free parameter with prior $\gamma \leq 0$. This mass function can arise if the PBHs are generated by scale-invariant density fluctuations or from the collapse of cosmic strings. The log-normal mass function is [30, 78, 79]:

$$P(m,\sigma,m_{\rm c}) = \frac{1}{\sqrt{2\pi\sigma}m} \exp\left(-\frac{\ln^2(m/m_{\rm c})}{2\sigma^2}\right),\tag{12}$$

where m_c and σ denote the peak mass of mP(m) and the width of mass spectrum, respectively. This mass function is often a good approximation if the PBHs produced from a smooth symmetric peak in the inflationary power spectrum, and it had been demonstrated numerically in [80] and analytically in [81] for the case where the slow-roll approximation holds. Therefore, it is a representative of a large class of extend mass functions. A critical collapse mass function is [30, 39, 79]:

$$P(m,\alpha, M_{\rm f}) = \frac{\alpha^2}{M_{\rm f}^{1+\alpha} \Gamma(1/\alpha)} m^{\alpha} \exp(-(\frac{m}{M_{\rm f}})^{\alpha}), \qquad (13)$$

where $M_{\rm f}$ is a mass-scale which corresponds to the horizon mass at the collapse epoch, and $\alpha \sim 3$ is a universal exponent which is related to the critical collapse of radiation. In this case, the mass spectrum can extend down to arbitrarily low masses, but there is an exponential upper cut-off at a mass-scale $M_{\rm f}$. We take α as a free parameter ranging from 1.5 to 3 in our analysis. This mass function is supposed to be closely related to PBHs originating from density fluctuations with a δ -function power spectrum.

For the above-mentioned EMDs, the lensing optical depth for a given FRB can be written as,

$$\tau(f_{\rm PBH}, z_{\rm S}, w, \boldsymbol{p}_{\rm mf}) = \int dm \int_0^{z_{\rm S}} d\chi(z_{\rm L}) (1+z_{\rm L})^2 n_{\rm L}(f_{\rm PBH}) \sigma(m, z_{\rm L}, z_{\rm S}, w)$$

$$P(m, \boldsymbol{p}_{\rm mf}),$$
(14)

where $p_{\rm mf}$ represents the set of parameters in the mass function. Obviously, the optical depth for the MMD of PBHs Eq. 7 can be derived by combining Eq. 14 and Eq. 9.

Intuitively, these constraints can be understood by following the equivalent mass formalism introduced in [70, 78]. In this formalism, one finds a single lens mass which represents the full effect of the EMD. This formalism is valid for any EMD and we can use it to recast the limits on the PBHs that had been derived for MMD. We can calculate the equivalent mass for the EMDs by equating the expressions for the integrated optical depth with appropriate changes:

$$\int z_{\rm sm} \tau(M_{\rm PBH}^{\rm eq}, f_{\rm PBH}^{\rm MMD}, z_{\rm sm}, w) N(z_{\rm sm}) = \int z_{\rm se} \tau(f_{\rm PBH}^{\rm EMD}, z_{\rm se}, w, \boldsymbol{p}_{\rm mf}) N(z_{\rm se}), \qquad (15)$$

where the equivalent mass is denoted by $M_{\rm PBH}^{\rm eq}$ when $f_{\rm PBH}^{\rm MMD} = f_{\rm PBH}^{\rm EMD}$ ($f_{\rm PBH}^{\rm MMD}$ and $f_{\rm PBH}^{\rm EMD}$ represent the fraction of PBHs when MMD and EMD are used respectively). The redshifts for the MMD and EMD are denoted by $z_{\rm sm}$ and $z_{\rm se}$, respectively. After deducing the equivalent mass for a given input of EMD, we can then read off the $f_{\rm PBH}$ for that distribution by using Figs. (3,4).

III. CONSTRAINTS FROM THE LATEST FRB OBSERVATIONS

In this section, we first describe the latest FRB data. In addition, we show the constraints on the abundance of PBHs from the latest FRBs observations with both MMD and EMDs taken into account.

A. The latest FRB data

The number of detected FRBs is increasing rapidly at the moment thanks to the successful running of several wide-field radio telescopes, such as the Australian Square Kilometre Array Pathfinder (ASKAP), the CHIME, and the Deep Synoptic Array (DSA). For a detected FRB, one of the most important observational features is the dispersion measure (DM), which is theoretically proportional to the number of free electrons along the travel path of the radio pulse and, in practice, obtained from the measurements of the delayed arrival time of two photons with different frequencies. Even though the

first several bursts were poorly localized [47, 48], their cosmological origin was inferred from their observed DMs. Soon after, their extragalactic origin was confirmed by the localization of the first repeater FRB 121102 to a nearby dwarf galaxy [75, 77]. Therefore, the distance and redshift of a detected FRB can be approximately estimated from its observed DM which is usually decomposed into the following four ingredients,

$$DM = DM_{MW} + DM_{IGM} + \frac{DM_{host} + DM_{src}}{1+z},$$
(16)

where D_{MW} is the contribution from the Milky Way, DM_{host} and DM_{src} are contributions from FRB host galaxy and local environment, respectively. Here, we conservatively adopt the maximum value of $DM_{host} + DM_{src}$ to be 200 pc/cm³, which corresponds to the minimum inference of redshift for all host galaxies. In addition, the intergalactic medium (IGM) contribution DM_{IGM} is closely related to the redshift or distance of the source and the baryon content of the universe. The $DM_{IGM} - z$ relation is given by [61], approximately $DM_{IGM} \sim 855z$ pc/cm³ [82], with the consideration of He ionization history and the fraction f_{IGM} of baryon in the IGM to $f_{IGM} = 0.83$. This relation is statistically favored by the five localized FRBs available at that time [65]. In Fig. 1, we show inferred redshifts of currently public FRBs detected by different radio telescopes. Another important observational feature of FRBs for lensing scales in our following analysis is the short duration. Therefore, we collect the pulse widths of these available FRBs and present them in Fig. 2.

B. Constraints from the latest data

For the latest ~ 130 available FRBs, especially those with multiple peaks, we have carefully checked their morphologies and dynamic spectra following the method presented in Ref. [69], and have not found any candidate with strong evidence of lensing effect. we first derive constraints on the the abundance of PBHs from this null search result of lensed FRBs in the framework of the monochromatic mass function. Each ($M_{\text{PBH}}, f_{\text{PBH}}$) corresponds to an expected number of lensed FRB signals according to Eqs. (7, 8). Since no lensed FRB event has been found in the current data, the curve in the ($M_{\text{PBH}}, f_{\text{PBH}}$) parameter space that predict one detectable lensed FRB, as shown in panel (a) of Fig. 3,

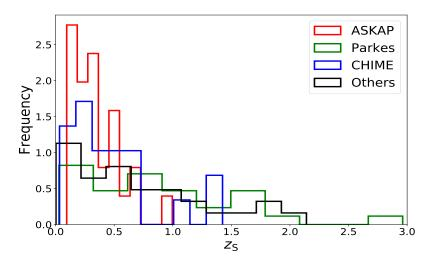


FIG. 1: Distribution of inferred redshifts for ~ 130 currently public FRBs detected by different detectors.

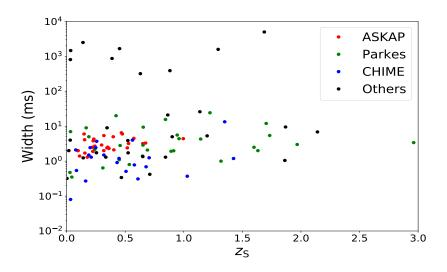


FIG. 2: Two-dimensional distribution of widths and inferred redshifts for the latest ~ 130 FRBs.

is disfavored at 63% confidence level (assuming Poisson events and uniform prior on the summed lensing optical depth). In the $\leq 10^2 M_{\odot}$ low-mass end, $f_{\rm PBH}$ is unconstrained because of the time delay (Δt) resolution limit; For the mass range $10^2 - 10^3 M_{\odot}$, the constraint gradually improves towards larger mass end, where the Δt resolution impact diminishes. In the $\geq 10^3 M_{\odot}$ large-mass end, the constraint on $f_{\rm PBH}$ saturates to ≤ 0.45

(63% confidence level). The overall result is slightly improved compared to the constraint on the compact objects presented in Ref. [69].

Next, we derive constraints on $f_{\rm PBH}$ assuming that masses of PBHs follow the extended power-law distribution, and the results is shown in panel (b) of Fig. 3. Here, we assume $M_{\rm max}$ in the extended power-law mass function to be $M_{\rm max} = 10^3 M_{\odot}$ (or $10^4 M_{\odot}$) and vary the minimum value, $M_{\rm min}$ from $1 M_{\odot}$ to 999 M_{\odot} (or 9999 M_{\odot}). In addition, we set three values for the parameter γ , i.e. 0, -0.5, and -1. Analogously, each ($M_{\rm min}, f_{\rm PBH}$) corresponds to an expected number of lensed FRB signals according to Eqs. (8, 14). Again we show the curves that predict one detectable lensed signal as references. In this model, the constraints from larger mass end is extrapolated to the low-mass end by the assumed power-law form. The $\gamma = 0$ case corresponds to a flatter mass distribution, which leads to a better extrapolation efficiency. Similar to the MMD model, the $M_{\rm max} = 10^3 M_{\odot}$ cases are limited by the Δt resolution limit, and hence $f_{\rm PBH}$ are typically worse constrained than the $M_{\rm max} = 10^4 M_{\odot}$ cases.

For the log-normal mass distribution, the results of the projected constraints on $f_{\rm PBH}$ is shown in the lower left panel of Fig. 3. We set the width of mass spectrum σ to be several typical values: 0.5, 1, 2, and 3. In addition, we assume the value of the peak mass m_c varies from 10 M_{\odot} to $10^4 M_{\odot}$. Similarly, each $(m_c, f_{\rm PBH})$ corresponds to an expected number of lensed FRB signals according to Eqs. (8, 14), and the area in the $(m_c, f_{\rm PBH})$ parameter space above the curve which predicts one detectable lensed signal should be disfavored because no lensed FRB event has been found in the current data. For a fixed $m_c \gtrsim 10^3 M_{\odot}$, a broader mass distribution (larger σ) typically leads a worse constraint on $f_{\rm PBH}$. This is because more Δt -unresolved (low- $M_{\rm PBH}$) lensing cases are allowed in a broader distribution. This argument, however, cannot be applied if $m_c \lesssim 10^3 M_{\odot}$, where a broader mass distribution also brings in more > $10^3 M_{\odot}$ samples that are better constrained than the $M_{\rm PBH} = m_c$ case. We observe numerically that this effect is not competitive enough to beat the previous mentioned effect that extension to lower-mass end worsens the constraint.

For the critical collapse mass distribution, the constraints on f_{PBH} from the latest FRB observations is shown in the lower right panel of Fig. 3. In this scenario, the value of α ,

which is a universal exponent relating to the critical collapse of radiation, is assumed to be 1.5, 2, 2.5, and 3 and the mass-scale $M_{\rm f}$ is assumed to vary from 10 M_{\odot} to 10⁴ M_{\odot} . Similar to the above-mentioned three cases, each $(M_{\rm f}, f_{\rm PBH})$ corresponds to an expected number of lensed FRB signals according to Eqs. (8, 14). Since no lensed signal has been found in the current data, in the $(M_{\rm f}, f_{\rm PBH})$ parameter space, the region above the curve that predicts one detectable lensed signal is disfavored. For large α 's, this mass distributions, and hence the constraints on $f_{\rm PBH}$, are all very close to the MMD case. For a smaller α , the mass distribution is flatter in the small mass range. Similar to the log-normal case, for a flatter mass distribution two effects compete. The outreach to the larger-mass end improves the constraint on $f_{\rm PBH}$, whereas the extension to the lower-mass end worsens the constraint. The numeric result here suggests that, in contrary to the log-normal case, here flattening of distribution slightly improves the constraint.

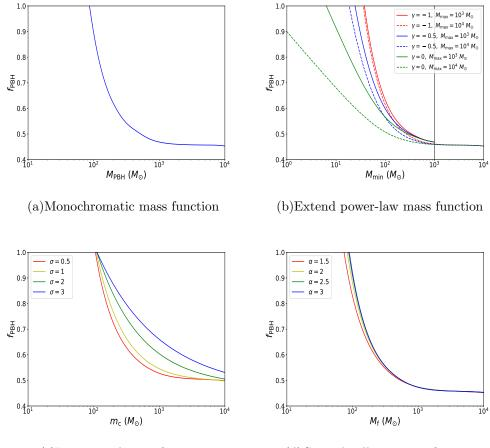
IV. FORECASTS

Although the current constraints from the latest observations are weak due to a small number of FRBs available at this moment, and this work is more like a proof of concept, more stringent limits on PBH properties will be achieved from upcoming observations of this new and promising probe, owing to rapid progress in the FRB observation community.

It is expected that upcoming wide field radio surveys, especially CHIME [83], ASKAP [84], DSA-2000 [85], will detect a large number of FRBs, i.e. $\sim 10^4$ per year. In addition, several other telescopes, like the Five-hundred-meter Aperture Spherical Telescope (FAST) [82], the Upgraded Giant Metrewave Radio Telescope [86], Ooty Wide Field Array [86], UTMOST [87], HIRAX [88], and APERTIF [89] will revolutionize the fields of FRB observations and applications.

If we accumulate a considerable number of FRBs with redshifts satisfying $N(z_{\rm S})$ distribution in the near future, the integrated optical depth of all these bursts $\bar{\tau}(M_{\rm PBH}, f_{\rm PBH}, w)$ is,

$$\bar{\tau}(M_{\rm PBH}, f_{\rm PBH}, w) = \int dz_{\rm S} \tau(M_{\rm PBH}, f_{\rm PBH}, z_{\rm S}, w) N(z_{\rm S}).$$
(17)



(c)Log-normal mass function



FIG. 3: Upper left: Constraints on the upper limits of fraction of dark matter in the form of PBHs with the MMD function from the fact that no lensed signal has been found in ~ 130 FRBs data. Upper right: Same as the upper left panel but for the extend power-law distribution with $\gamma = 0, -0.5, \text{ and } -1$ and a fixed M_{max} . Solid lines represent the constraints of $M_{\text{max}} = 10^3 M_{\odot}$ and dashed lines represent the constraints of $M_{\text{max}} = 10^4 M_{\odot}$. Lower left: Same as the upper left panel but for the log-normal distribution with $\sigma = 0.5, 1, 2, \text{ and } 3$. Lower ritht: Same as the upper left panel but for the critical collapse distribution for $\alpha = 1.5, 2, 2.5, \text{ and } 3$.

Consequently, the expected number of lensed FRBs is,

$$N_{\text{lensed FRB}} = (1 - e^{-\bar{\tau}(M_{\text{PBH}}, f_{\text{PBH}}, w)}) N_{\text{FRB}}.$$
(18)

In our following analysis, we use two realistic redshift distributions N(z) of FRBs to make improved forecasts, i.e. the constant-density redshift distribution (CRD) $N_{\text{CRD}}(z)$ and the star-formation redshift distribution (SRD) $N_{\text{SRD}}(z)$. Specifically, the CRD is expressed as [68, 70, 91],

$$N_{\rm CRD}(z) = \mathcal{N}_{\rm c} \frac{\chi^2(z) e^{-d_{\rm L}^2(z)/[2d_{\rm L}^2(z_{\rm cut})]}}{(1+z)H(z)},\tag{19}$$

where \mathcal{N}_{c} is a normalization factor to ensure that $N_{CRD}(z)$ integrates to unity, $d_{L}(z)$ is the luminosity distance, in this work computed with Planck best-fit Λ CDM model [90], and z_{cut} is a Gaussian cutoff in the FRB redshift distribution due to an instrumental signal-to-noise threshold. The SRD can be written as [68, 70, 92]:

$$N_{\rm SRD} = \mathcal{N}_{\rm s} \frac{\dot{\rho}_{*}(z)\chi^{2}(z)e^{-d_{\rm L}^{2}(z)/[2d_{\rm L}^{2}(z_{\rm cut})]}}{(1+z)H(z)},\tag{20}$$

where \mathcal{N}_{s} is the normalization constant which is determined from $\int dz N_{SRD}(z) = 1$, and

$$\dot{\rho}_*(z) = h \frac{a+bz}{1+(z/s)^d},$$
(21)

where a = 0.017, b = 0.13, s = 3.3, d = 5.3, and h = 0.7.

In this section, we firstly present forecasts of constraints on PBH properties from upcoming FRBs assuming two redshift distributions (CRD and SRD) of them. Moreover, we compare the forecasts with the constraints from GW observations to study the possibility of joint constraints on PBHs from near future multi-messenger observations.

A. Forecast with different mass function

In Fig. 4, we demonstrate the constraints on dark matter fraction in the form of PBHs when the MMD is considered. These results are similar to what were obtained in [68, 70]. The solid lines and dashed lines represent the constraints on $f_{\rm PBH}$ from 10⁴ FRBs with CRD and SRD, respectively. Given that the temporal width of the bursts varies and the presence of sub-bursts, we estimate that the wide range of $\overline{\Delta t}$ will represent a satisfactory projection into the potential constraints that a future survey like CHIME can achieve. Therefore, we assume the average widths of FRBs as follows: $\overline{\Delta t} = 0.1, 0.3, 1, \text{ and } 3 \text{ ms}$. As shown in Fig. 4, a smaller value of $\overline{\Delta t}$ allows one to probe lower lens masses in the $M_{\rm PBH} - f_{\rm PBH}$ plane. By using 10⁴ FRBs, the abundance of PBH $f_{\rm PBH}$ at large mass that can be asymptotically constrained to ~ 0.7% and ~ 0.5% assuming the CRD and the SRD, respectively. In addition, compared to the CRD, constraints from FRBs with redshifts satisfying the SRD are slightly more stringent because SRD generally predicts more high-redshift FRBs.

Next, we derive the projected constraints on $f_{\rm PBH}$ with $N_{\rm FRB} = 10^4$ assuming that mass of PBHs follow three different distributions. Moreover, we also assume two different redshift distributions for FRBs (CRD and SRD) and two representative average widths of them ($\overline{\Delta t} = 0.1$, and 1 ms). Constraints on different parameter spaces are shown in Figs. (5, 6, 7). In addition, all the white regions in the Figs from the forecast with EMDs represent that $f_{\rm PBH}$ is more than 1. In Fig. 5, we assume that the maximum value of the extended power-law mass function $M_{\rm max} = 10^3 M_{\odot}$ and vary the minimum value $M_{\rm min}$ from 1 M_{\odot} to 100 M_{\odot} . The regions where 10% and 1% of dark matter consists of PBHs are denoted in Fig. 5 by the red solid lines. The dependence of the results on the powerlaw slope γ is similar to the real-data case, and $\overline{\Delta t}$ and SRD/CRD of FRBs all affect the results in the same way as in the MMD case.

The forecasting constraints for the log-normal mass function are shown in Fig. 6. We assume that the value of m_c varies from 1 M_{\odot} to 100 M_{\odot} and σ is greater than 0.1. The regions where 10% and 1% of dark matter can consist of PBHs are denoted by the red solid lines. Unlike the real-data case, here we probe a lower mass range. The quantitative competition between the two above-mentioned effects of broadening the mass distribution, and hence the dependence of the f_{PBH} constraint on σ , is more complicated.

For the critical collapse mass function, the constraints with same Δt and redshift distributions of FRBs are shown in Fig. 7. The contour lines where 10% and 1% of dark matter from PBHs are marked by the red solid lines. Similar to the real-data case, the constraint on f_{PBH} is sensitive to M_f , but insensitive to α .

B. Comparisons with GW constraints

Detection of GW bursts from merges of compact object binaries is one of the most promising ways to study the mass distribution of PBHs. Constraints on the PBH scenario from the GWTC-1/GWTC-2 catalog have been widely studied via the Bayesian inference

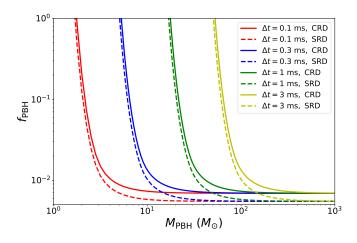


FIG. 4: Constraints on the upper limits of the fraction of dark matter in the form of PBH with the MMD from the fact that no lensed signal has been found in the upcoming 10^4 FRBs with average values of the critical time, $\overline{\Delta t} = 0.1, 0.3, 1$, and 3 ms. The solid lines and dashed lines represent results when the CRD and SRD is considered, respectively.

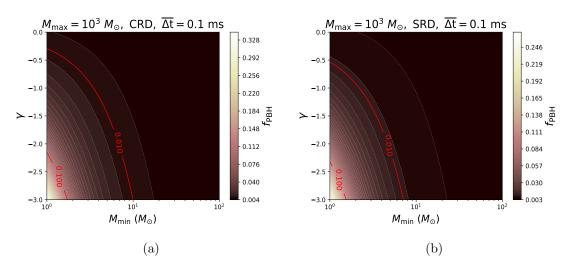
method and in the EMDs framework [29, 30, 93–95]. Meanwhile, as suggested in this paper, the abundance of PBHs in the mass range $1 - 100 M_{\odot}$ also can be well constrained from the gravitational lensing effect of upcoming FRBs. Therefore, it is interesting to compare constraints on the PBH properties from GW detection with the ones obtained from FRBs observations. This comparison will be helpful for exploring the possibility of jointly constraining PBH scenarios from newly-developing multi-messenger observations.

For consistency and illustration, here we apply the commonly used log-normal mass distribution to calculate the merger rate density [96]

$$R_{12}(z, m_1, m_2, \sigma, m_c) = 3.9 \cdot 10^6 \left(\frac{t(z)}{t_0}\right)^{-34/37} f^2 (f^2 + \sigma_{eq}^2)^{-21/74} \times \min \left(\frac{P(m_1, \sigma, m_c)}{m_1} + \frac{P(m_2, \sigma, m_c)}{m_2}\right) \left(\frac{P(m_1, \sigma, m_c)}{m_1} + \frac{P(m_2, \sigma, m_c)}{m_2}\right)$$
(22)

$$\times (m_1 m_2)^{3/37} (m_1 + m_2)^{36/37},$$

where t_0 is the age of the universe, and σ_{eq} is the variance of density perturbations of the rest dark matter on scale of order $\mathscr{O}(10^0 \sim 10^3) M_{\odot}$ at radiation-matter equality. Here fis the total abundance of PBHs in non-relativistic matter, and relates to the fraction of



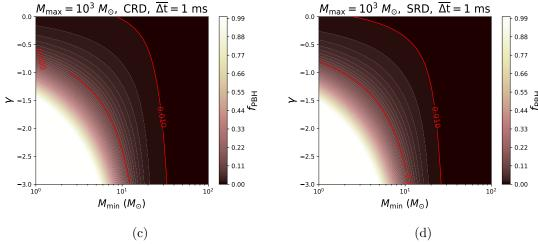
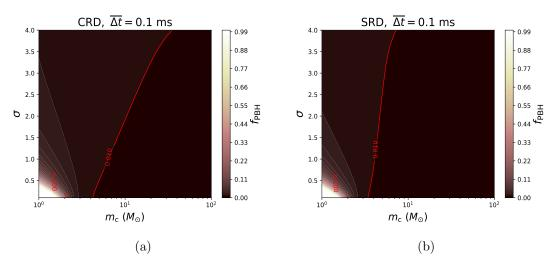


FIG. 5: Constraints on the extend power-law mass function with a fixed maximum mass $M_{\text{max}} = 10^3 M_{\odot}$ from a null search result of lensing echoes in 10⁴ FRBs. In addition, we assume that M_{min} ranges from 1 M_{\odot} to 100 M_{\odot} and γ is from -3 to 0. Upper left: Results correspond to the assumptions that FRBs follow the constant-density redshift distribution and have average value of the critical time $\overline{\Delta t} = 0.1$ ms. Upper right: Same as the upper left panel but for the assumption that FRBs follow the star-formation redshift distribution. Lower left: Same as the upper left panel but for the assumption that FRBs have average value of the critical time $\overline{\Delta t} = 1$ ms. Lower right: Same as the upper left panel but for the assumptions that FRBs follow the star-formation and have average value of the critical time $\overline{\Delta t} = 1$ ms. Lower right: Same as the upper left panel but for the assumptions that FRBs follow the star-formation and have average value of the critical time $\overline{\Delta t} = 1$ ms.



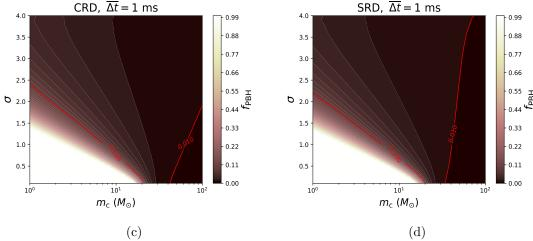


FIG. 6: Same as Fig. 5 for the log-normal mass function with two parameters (σ , m_c). In addition, we assume that m_c ranges from 1 M_{\odot} to 100 M_{\odot} and σ is from 0.1 to 4.0, which are roughly consistent with the estimation derived from GW observations.

PBHs via $f_{\text{PBH}} \equiv \Omega_{\text{PBH}}/\Omega_{\text{CDM}} \approx f/0.85$. Integrating over the component masses in the merger rate density, we can obtain the merger rate as a function with respect to redshift,

$$R(z) = \int R_{12}(z, m_1, m_2, \sigma, m_{rmc}) dm_1 dm_2.$$
(23)

The local merger rate is defined as $R_0 \equiv R(z=0)$. In this paper, the local merger rate of PBHs is assumed as 10, 40, 70, and 100 Gpc⁻³yr⁻¹, respectively, to infer the fraction of dark matter in the form of PBHs. Then this inferred f_{PBH} will be compared with the constraints from FRB observations. As shown in Fig. 8, we assume that, for the log-normal

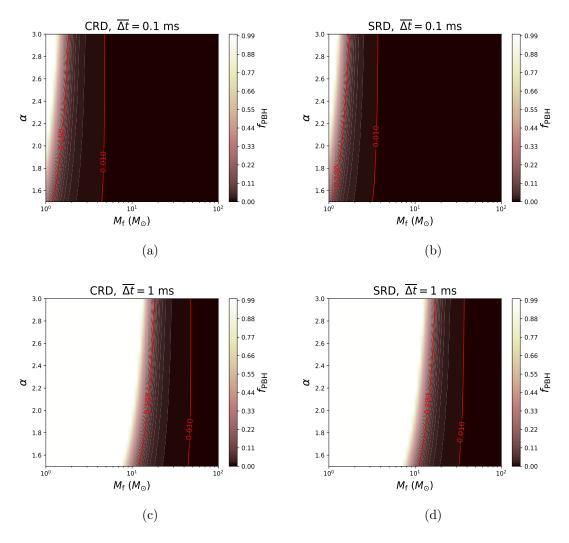


FIG. 7: Same as Fig. 5 but for the critical collapse mass function with two parameters $(\alpha, M_{\rm f})$. In addition, we assume that $M_{\rm f}$ ranges from 1 M_{\odot} to 100 M_{\odot} and α is from 1.5 to 3.

mass distribution in the merger rate Eq. 23, m_c is in the range of 10-30 M_{\odot} and σ ranges from 0.1 to 2. These priors are roughly consistent with the parameter space constrained from the latest GW data. It is suggested that, for the assumption $R_0 = 10 \text{ Gpc}^{-3}\text{yr}^{-1}$, f_{PBH} is estimated to be < 0.1%, whereas for the assumption $R_0 = 100 \text{ Gpc}^{-3}\text{yr}^{-1}$, f_{PBH} is estimated to be < 0.3%. However, as shown in Fig. 6, the upper limits of f_{PBH} is approximately constrained to be 0.5% (0.7%) from null search result of lensing copies in 10^4 FRBs when the SRD (CRD) and $\overline{\Delta t} = 0.1$ ms is assumed. Obviously, constraints on the upper limit of f_{PBH} from the null search result of $N_{\text{FRB}} = 10^4$ FRBs is slightly weaker than the one estimated from GW observations. That is, the constrained regions in the log-normal mass distribution parameter space from observations of these two kind messengers are hardly to overlap. Therefore, in this paper we make a further assumption of a null search of lensing phenomenon in 10⁵ FRBs with value of the critical time $\overline{\Delta t} = 0.1$, and 1 ms with two above-mentioned redshift distributions. As shown in Fig. 9, the contour lines representing 0.3% and 0.2% of dark matter in the form of PBHs are denoted by the red solid lines. It is found that, there are considerable areas in the parameter space with the upper limits of f_{PBH} less than 0.1% when $\overline{\Delta t} = 0.1$ ms is assumed. In contrast, for the assumption $\overline{\Delta t} = 1$ ms, areas in the parameter space with the upper limits of f_{PBH} less than 0.1% disappear. However, most of the upper limits of f_{PBH} in the parameter spaces are less than 0.3%. Generally speaking, in the parameter space, there are considerable overlap between the constraints from GW observations and a null search of lensing candidate in 10⁵ FRBs. This overlap makes it possible to get joint constraints on the properties of stellar mass PBHs from the upcoming multi-messenger observations.

V. CONCLUSIONS AND DISCUSSIONS

The recent detection of GW from binary black hole merger have caused great interests in stellar mass PBHs. Consequently, detection of GW has been deemed as one of the most promising ways to examine the nature of PBHs. Meanwhile, in the electromagnetic domain, gravitational lensing effect of prolific transients with millisecond duration, e.g. FRBs, has been proposed as one of the cleanest probes for exploring properties of PBHs in the mass range $1-100 M_{\odot}$. In this paper, we first derive constraints on the abundance of PBH from the latest FRB observations and obtain that, for $M_{\rm PBH} \gtrsim 10^2 M_{\odot}$ an upper bound of $f_{\rm PBH}$ can be achieved. The 1σ bound saturates to ~ 0.5 in the largemass ($\gtrsim 10^3 M_{\odot}$) end. This current constraint is weak but also of great significance in providing complementary information from observations of the newly discovered transient. Moreover, we investigate the dependence of results on the mass functions of PBH by taking three extended mass distributions, which are related to well-defined theoretical motivations, into consideration. It appears that, in general, the latest FRB observations

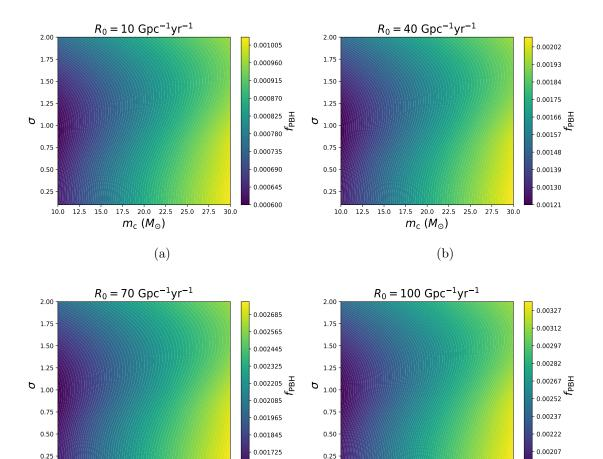


FIG. 8: Constraints on the fraction of dark matter in PBHs with the log-normal mass distribution from the latest GW observations. The priors that m_c ranges from 10 M_{\odot} to 30 M_{\odot} , and σ is from 0.1 to 2 are considered. Panels (a, b, c, d) represent results when the merger rate of PBHs is assumed as 10, 40, 70, and 100 Gpc⁻³yr⁻¹, respectively.

10.0

0.00192

12.5 15.0 17.5 20.0 22.5 25.0 27.5 30.0

(d)

 $m_{\rm c}$ (M_{\odot})

0.001605

12.5 15.0 17.5 20.0 22.5 25.0 27.5 30.0

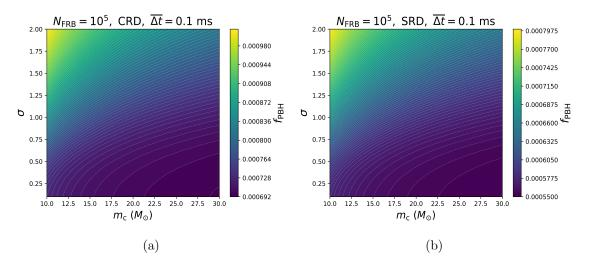
(c)

 $m_{\rm c}$ (M_{\odot})

10.0

yield to consistent constraints on the upper limit of f_{PBH} for different mass distribution scenarios.

In addition to the constraints from currently available FRBs, we forecast the constraining power of upcoming FRB observations on the properties of PBHs by taking possible impact factors, such as the mass distribution function and the redshift distribution of FRBs, into account. First, we conservatively assume a sample of 10^4 FRBs, which is prob-



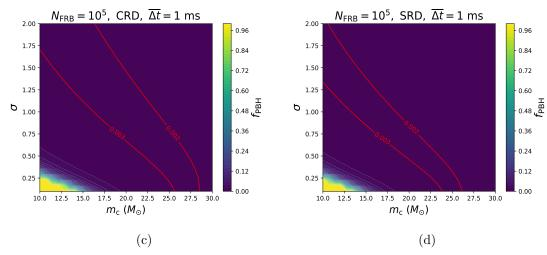


FIG. 9: Same as Fig. 6 but for constraints based on the assumption that no lensed signal has been found in 10⁵ FRBs. In addition, we assume that m_c ranges from 10 M_{\odot} to 30 M_{\odot} and σ is from 0.1 to 2.0, which are consistent with the parameter space in Fig. 8

ably to be detected by the upcoming wide-field radio arrays (like DSA-2000) in one year. We find that, for most cases, the upper limit of f_{PBH} at large mass can be asymptotically constrained to ~ 0.7% from the null search of lensing event in 10⁴ FRBs. Meanwhile, we also estimate the abundance of PBHs from GW observations. Our results indicate that, compared with upcoming 10⁴ FRBs, current GW observations can present much more stringent constraints on the abundance of PBH. Therefore, we further investigate forecasting implications from 10⁵ FRBs which might be accumulated in several years and find that, in the framework of the log-normal mass distribution, the upper limit of f_{PBH} can be asymptotically constrained to ~ 0.1%. This constraint is close to the one estimated from GW observations. As a result, in the parameter space of the mass distribution, there would be significant overlap between areas constrained from FRB observations and the ones from GW detection. This merit is of great importance for the possibility of deriving joint constraints on the abundance and mass distribution of PBHs from the combination of forthcoming complementary multi-messenger observations. It is foreseen that these joint constraints will be very helpful for exploring the nature of PBHs in the stellar mass range, or even their formation mechanisms relating to the evolution theories of the early universe.

VI. ACKNOWLEDGEMENTS

We would like to thank Zu-Cheng Chen and You Wu for their helpful discussions about estimation for mass distribution of PBHs from GW observations. This work was supported by the National Natural Science Foundation of China under Grants Nos. 11920101003, 11722324, 11603003, 11633001, 12073088, and U1831122, , Guangdong Major Project of Basic and Applied Basic Research (Grant No. 2019B030302001), the Strategic Priority Research Program of the Chinese Academy of Sciences, Grant No. XDB23040100, and the Interdiscipline Research Funds of Beijing Normal University.

- B. P. Abbott et al. (LIGO Scientific and Virgo Collaborations), Observation of Gravitational Waves from a Binary Black Hole Merger, Phys. Rev. Lett. 116, 061102 (2016).
- [2] S. Bird et al. Did LIGO Detect Dark Matter? Phys. Rev. Lett. 116, 201301 (2016).
- [3] M. Sasaki, T. Suyama, T. Tanaka, and S. Yokoyama, Primordial Black Hole Scenario for the Gravitational-Wave Event GW150914, Phys. Rev. Lett. 117 061101 (2016).
- [4] S. Clesse S, and J. Garca-Bellido, Detecting the gravitational wave background from primordial black hole dark matter, Phys. Dark Univ. 15, 142 (2017).

- [5] S. W. Hawking, Gravitationally collapsed objects of very low mass, Mon. Not. R. Astron. Soc. 152, 75 (1971).
- [6] B. J. Carr, and S. W. Hawking, Black holes in the early universe, Mon. Not. R. Astron. Soc. 168, 399 (1974).
- [7] B. J. Carr, The primordial black hole mass spectrum, Astrophys. J. 201, 1 (1975).
- [8] S. Clesse, and J. García-Bellido, Massive primordial black holes from Hybrid inflation as dark matter and the seeds of Galaxies, Phys. Rev. D 92, 023524 (2015).
- [9] C.-J. Fu, P.-X. Wu, and H.-W. Yu, Primordial Black Holes from Inflation with Nonminimal Derivative Coupling, Phys. Rev. D 100, 063532 (2019).
- [10] C. Chen, and Y.-F. Cai, Primordial black holes from sound speed resonance in the inflatoncurvaton mixed scenario, J. Cosmol. Astropart. Phys. 10 (2019) 068.
- [11] H. Motohashi, S. Mukohyama and M. Oliosi, Constant Roll and Primordial Black Holes, J. Cosmol. Astropart. Phys. 03 (2020) 002.
- [12] S. W. Hawking, I. G. Moss, and J. M. Stewart, Bubble Collisions in the Very Early Universe, Phys. Rev. D26 2681 (1982).
- [13] S. W. Hawking, Black Holes From Cosmic Strings, Phys. Lett. B231 237 (1989).
- [14] C. J. Hogan, Massive Black Holes generated by Cosmic Strings, Phys. Lett. B143 87 (1984).
- [15] R. R. Caldwell, A. Chamblin, and G. W. Gibbons, Pair creation of black holes by domain walls, Phys. Rev. D53 7103 (1996).
- [16] M. Sasaki, T. Suyama, T. Tanaka1, and S. Yokoyama, Primordial black holes—perspectives in gravitational wave astronomy, Classical and Quantum Gravity 35, 063001 (2018).
- [17] A. M. Green, and B. J. Kavanagh, Primordial Black Holes as a dark matter candidate, arXiv:2007.10722.
- [18] H. Niikura et al, Microlensing constraints on primordial black holes with the Subaru/HSC Andromeda observation, Nat. Astron. 3, 524 (2019).
- [19] K. Griest, A. M. Cieplak, and M. J. Lehner, New Limits on Primordial Black Hole Dark Matter from an Analysis of Kepler Source Microlensing Data, Phys. Rev. Lett. 111, 181302 (2013).
- [20] H. Niikura, M. Takada, S. Yokoyama, T. Sumi, and S. Masaki, Constraints on Earth-mass

primordial black holes from OGLE 5-year microlensing events, Phys. Rev. D99, 083503 (2019).

- [21] P. Tisserand et al, (EROS-2). Limits on the Macho Content of the Galactic Halo from the EROS-2 Survey of the Magellanic Clouds, Astron. Astrophys. 469, 387 (2007).
- [22] C. Alcock et al. (MACHO Collaboration), MACHO project limits on black hole dark matter in the 1-30 solar mass range, Astrophys. J. 550, L169 (2001).
- [23] M. Zumalacarregui, and U. Seljak, Limits on Stellar-Mass Compact Objects as Dark Matter from Gravitational Lensing of Type Ia Supernovae, Phys. Rev. Lett. 121, 141101 (2018).
- [24] E. Mediavilla, J. Jimenez-Vicente, J. A. Munoz, H. VivesArias, and J. Calderon-Infante, Limits on the mass and abundance of primordial black holes from quasar gravitational microlensing, Astrophys. J. 836, L18 (2017).
- [25] T. D. Brandt, Constraints on MACHO Dark Matter from Compact Stellar Systems in Ultra-Faint Dwarf Galaxies, Astrophys. J. 824, L31 (2016).
- [26] S. M. Koushiappas, and A. Loeb, Dynamics of Dwarf Galaxies Disfavor Stellar-Mass Black Holes as Dark Matter, Phys. Rev. Lett. 119, 041102 (2017).
- [27] S. Wang, Y.-F. Wang, Q.-G. Huang, and T. G. F. Li, Constraints on the Primordial Black Hole Abundance from the First Advanced LIGO Observation Run Using the Stochastic Gravitational-Wave Background, Phys. Rev. Lett. 120, 191102 (2018).
- [28] Z.-C. Chen, and Q.-G. Huang, Distinguishing Primordial Black Holes from Astrophysical Black Holes by Einstein Telescope and Cosmic Explorer, J. Cosmol. Astropart. Phys. 08 (2020) 039.
- [29] V. De Luca, G. Franciolini, P. Pani, and A. Riotto, Primordial black holes confront LIGO/Virgo data: current situation, J. Cosmol. Astropart. Phys. 06 (2020) 044.
- [30] H. Gert, R. Martti, V. Ville, and V. Hardi, Two populations of LIGO-Virgo black holes, arXiv:2012.02786.
- [31] Z.-C. Chen, C. Yuan, and Q.-G. Huang, Pulsar Timing Array Constraints on Primordial Black Holes with NANOGrav 11-Year Dataset, Phys. Rev. Lett. 124, 251101 (2020).
- [32] P. W. Graham, S. Rajendran, and J. Varela, Dark Matter Triggers of Supernovae, Phys. Rev. D92, 063007 (2015).

- [33] Y. Ali-Haimoud, and M. Kamionkowski, Cosmic microwave background limits on accreting primordial black holes, Phys. Rev. D95, 043534 (2017).
- [34] D. Aloni, K. Blum, and R. Flauger, CMB constraints on primordial black hole dark matter, J. Cosmol. Astropart. Phys. 1705 (2017) 017.
- [35] L. Chen, Q.-G. Huang, and K. Wang, Constraint on the abundance of primordial black holes in dark matter from Planck data, J. Cosmol. Astropart. Phys. 1612 (2016) 044.
- [36] V. Poulin, P. D. Serpico, F. Calore, S. Clesse, and K. Kohri, CMB bounds on disk-accreting massive Primordial Black Holes, Phys. Rev. D96, 083524 (2017).
- [37] J. Luis Bernal, N. Bellomo, A. Raccanelli, and L. Verde, Cosmological implications of primordial black holes, J. Cosmol. Astropart. Phys. 10 (2017) 052.
- [38] B. J. Carr, K. Kohri, Y. Sendouda, and J. Yokoyama, New cosmological constraints on primordial black holes, Phys. Rev. D81, 104019 (2010).
- [39] B. J. Carr, K. Kohri, Y. Sendouda, and J. Yokoyama, Constraints on primordial black holes from Galactic gamma-ray background, Phys. Rev. D 94, 044029 (2016).
- [40] R. Laha, Primordial black holes as dark matter candidate are severely constrained by the Galactic Center 511 keV γ-ray line, Phys. Rev. Lett. 123.251101 (2019).
- [41] W. DeRocco, and P. W. Graham, Constraining Primordial black holes abundance with the Galactic Center 511 keV line, Phys. Rev. Lett. 123.251102 (2019).
- [42] K. Liao, S.-X. Tian, and X.-H. Ding, Probing compact dark matter with gravitational wave fringes detected by the Einstein Telescope, Mon. Not. R. Astron. Soc. 495, 2002 (2020).
- [43] J. M. Diego, Constraining the abundance of primordial black holes with gravitational lensing of gravitational waves at LIGO frequencies, Phys. Rev. D 101, 123512 (2020).
- [44] L. Ji, E. D. Kovetz, and M. Kamionkowski, Strong lensing of gamma ray bursts as a probe of compact dark matter, Phys. Rev. D 98, 123523 (2018).
- [45] A. Hektor, G. Hutsi, L. Marzola, M. Raidal, V. Vaskonen, and H. Veermae, Constraining primordial black holes with the EDGES 21-cm absorption signal, Phys. Rev. D 98, 023503 (2018).
- [46] S. Clark, B. Dutta, Y. Gao, Y.-Z. Ma, and L. E. Strigari, 21 cm limits on decaying dark matter and primordial black holes, Phys. Rev. D 98, 043006 (2018).

- [47] D. R. Lorimer, M. Bailes, M. A. McLaughlin, D. J. Narkevic, and F. Crawford, A bright millisecond radio burst of extragalactic origin, Science, 318, 777 (2007).
- [48] D. Thornton et al., A population of fast radio bursts at cosmological distances, Science, 341, 53 (2013).
- [49] D. J. Champion et al., Five new fast radio bursts from the HTRU high-latitude survey at Parkes: first evidence for two-component bursts, Mon. Not. R. Astron. Soc. 460, L30 (2016).
- [50] L. Connor et al, Constraints on the FRB rate at 700–900 MHz, Mon. Not. R. Astron. Soc. 460, 1054 (2016).
- [51] B. Zhang, The physical mechanisms of fast radio bursts, Nature, 587, 45 (2020).
- [52] CHIME/FRB Collaboration, A bright millisecond-duration radio burst from a Galactic magnetar, Nature, 587, 54 (2020).
- [53] C. D. Bochenek, V. Ravi, K. V. Belov, et al., A fast radio burst associated with a Galactic magnetar, Nature, 587, 59 (2020).
- [54] L. Lin, C. Zhang, P. Wang, et al., No pulsed radio emission during a bursting phase of a Galactic magnetar, Nature, 587, 63 (2020).
- [55] J.-J. Wei, H. Gao, X.-F. Wu, and P. Mwszaros, Testing Einstein's Equivalence Principle with Fast Radio Bursts, Phys. Rev. Lett. 115, 261101 (2015).
- [56] X.-F. Wu, S.-B. Zhang, H. Gao, J.-J. Wei, Y.-C. Zou, W.-H. Lei, B. Zhang, Z.-G. Dai, and P. Meszaros, Constraints on the photon mass with fast radio bursts, Astrophys. J. 822, L15 (2016).
- [57] B. Zhou, X. Li, T. Wang, Y.-Z. Fan, and D.-M. Wei, Fast radio bursts as a cosmic probe?, Phys. Rev. D 89, 107303 (2014).
- [58] H. Gao, Z. Li, and B. Zhang, Fast radio burst/gamma-ray burst cosmography, Astrophys. J. 788, 189 (2014).
- [59] A. Walters, A. Weltman, B. M. Gaensler, Y.-Z. Ma, and A. Witzemann, Future cosmological constraints from fast radio bursts, Astrophys. J. 856, 65 (2018).
- [60] Z.-W. Zhao, Z.-X. Li, J.-Z. Qi, et al., Cosmological Parameter Estimation for Dynamical Dark Energy Models with Future Fast Radio Burst Observations, Astrophys. J. 903, 83

(2020).

- [61] W. Deng, and B. Zhang, Cosmological implications of fast radio burst/gamma-ray burst associations, Astrophys. J. Lett. 783, L35 (2014).
- [62] J. B. Munoz, and A. Loeb, Finding the missing baryons with fast radio bursts and Sunyaev-Zeldovich maps, Phys. Rev. D 98, 103518 (2018).
- [63] J.-P. Macquartet al., A census of baryons in the Universe from localized fast radio bursts, Nature, 581, 391 (2020).
- [64] Z.-X. Li, H. Gao, J.-J. Wei, Y.-P. Yang, B. Zhang, and Z.-H. Zhu, Cosmology-independent estimate of the fraction of baryon mass in the IGM from fast radio burst observations, Astrophys. J. 876, 146 (2019).
- [65] Z.-X. Li, H. Gao, J.-J. Wei, Y.-P. Yang, B. Zhang, and Z.-H. Zhu, Cosmology-insensitive estimate of IGM baryon mass fraction from five localized fast radio bursts, Mon. Not. R. Astron. Soc. 496, 28 (2020).
- [66] E. V. Linder, Detecting helium reionization with fast radio bursts, Phys. Rev. D. 101, 103019 (2020).
- [67] M. Bhattacharya, P. Kumar, and E. V. Linder, Fast radio burst dispersion measure distribution as a probe of helium reionization, arXiv:2010.14530.
- [68] J. B. Munoz, E. D. Kovetz, L. Dai, and M. Kamionkowski, Lensing of Fast Radio Bursts as Probe of Compact Dark Matter, Phys. Rev. Lett. 117, 091301 (2106).
- [69] K. Liao, S.-B. Zhang, Z.-X. Li, and H. Gao, Constraints on compact dark matter with fast radio burst observations, Astrophys. J. Lett. 896, L11 (2020).
- [70] R. Laha, Lensing of fast radio bursts: Future constraints on primordial black hole density with an extended mass function and a new probe of exotic compact fermion and boson stars, Phys. Rev. D 102, 023016 (2020).
- [71] L. Dai, and W.-B. Lu, Probing motion of fast radio burst sources by timing strongly lensed repeaters, Astrophys. J. 847, 1 (2017).
- [72] Z.-X. Li, H. Gao, X.-H. Ding, G.-J. Wang, and B. Zhang, Strongly lensed repeating fast radio bursts as precision probes of the universe, Nat. Commun. 9, 3833 (2018).
- [73] O. Wucknitz, L. G. Spitler, and U. -L. Pen, Cosmology with gravitationally lensed repeating

Fast Radio Bursts, Astronomy & Astrophysics, 645, A44

- [74] L. G. Spitler, P. Scholz, J. W. T. Hessels, et al. A repeating fast radio burst, Nature, 531, 202 (2016).
- [75] S. Chatterjee, C. J. Law, R. S. Wharton, et al. A direct localization of a fast radio burst and its host, Nature, 54, 58 (2017).
- [76] S. P. Tendulkar, C. G. Bassa, J. M. Cordes, et al. The Host Galaxy and Redshift of the Repeating Fast Radio Burst FRB 121102, ApJL, 834, L7 (2017).
- [77] B. Marcote, Z. Paragi, J. W. T. Hessels, et al. The Repeating Fast Radio Burst FRB 121102 as Seen on Milliarcsecond Angular Scales, ApJL, 834, L8 (2017).
- [78] N. Bellomo, J. L. Bernal, A. Raccanelli, and L. Verde, Primordial black holes as dark matter: converting constraints from monochromatic to extended mass distribution, J. Cosmol. Astropart. Phys. 01 (2018) 004.
- [79] B. Carr, M. Raidal, T. Tenkanen, V. Vaskonen, and H. Veermäe, Primordial black hole constraints for extended mass functions, Phys. Rev. D 96, 023514 (2017).
- [80] A. M. Green, Microlensing and dynamical constraints on primordial black hole dark matter with an extended mass function, Phys. Rev. D 94, 063530 (2016).
- [81] K. Kannike, L. Marzola, M. Raidal, and H. Veermäe, Single field double inflation and primodial black holes, J. Cosmol. Astropart. Phys. 09 (2017) 020.
- [82] B. Zhang, Fast Radio Burst energetics and detectability from high redshifts, Astrophys. J. Lett. 867. L21 (2018).
- [83] The CHIME/FRB Collaboration et al. The CHIME Fast Radio Burst Project: System Overview, ApJ 863 48 (2018).
- [84] S. Bhandari, et al. A southern sky search for repeating fast radio bursts using the Australian SKA Pathfinder, Mon. Not. R. Astron. Soc. 486, 70 (2019).
- [85] G. Hallinan, et al. Astro2020 APC White Paper: The DSA-2000 A Radio Survey Camera, arXiv:1907.07648
- [86] S. Bhattacharyya, Prospects of detecting fast radio bursts using Indian radio telescopes, J. Astrophys. Astron. 39, 47 (2018).
- [87] M. Bailes et al., The UTMOST: A hybrid digital signal processor transforms the Molonglo

observatory synthesis telescope, Pub. Astron. Soc. Aust. 34, e045 (2017).

- [88] A. Weltman, A. Walters, and A. Witzemann, Prospects for probing fundamental physics with the radio sky, in Proceedings, 52nd Rencontres de Moriond on Gravitation (Moriond Gravitation 2017): La Thuile, Italy (2017), pp. 133–138, https://inspirehep.net/literature/1671212.
- [89] Y. Maan and J. van Leeuwen, Real-time searches for fast transients with Apertif and LOFAR, arXiv:1709.06104.
- [90] N. Aghanim, Y. Akrami, M. Ashdown et al., Planck 2018 results. VI. Cosmological parameters, A&A 641, A6 (2020).
- [91] N. Oppermann, L. Connor, and U.-L. Pen, The Euclidean distribution of fast radio bursts, Mon. Not. R. Astron. Soc. 461, 984 (2016).
- [92] M. Caleb, C. Flynn, M. Bailes, E. D. Barr, R. W. Hunstead, E. F. Keane, V. Ravi, and W. van Straten, Are the distributions of fast radio burst properties consistent with a cosmological population?, Mon. Not. R. Astron. Soc. 458, 708 (2016).
- [93] Z.-C. Chen, F. Huang, and Q.-G. Huang, Stochastic Gravitational wave background from binary black holes and binary neutron stars and implications for LISA, Astrophys. J. 871, 97 (2019).
- [94] Y. Wu, The merger history of primordial-black-hole binaries, Phys. Rev. D 101, 083008 (2020).
- [95] K. W. K. Wong, G. Franciolini, V. De Luca, V. Baibhav, E. Berti, P. Pani, and A. Riotto, Constraining the primordial black hole scenario with Bayesian inference and machine learning: the GWTC-2 gravitational wave catalog, Phys. Rev. D 103, 023026 (2021).
- [96] Z.-C. Chen, and Q.-G. Huang, Merger Rate Distribution of Primordial Black Hole Binaries, Astrophys. J. 864, 61 (2018).