Remedy of some cosmological tensions via effective phantom-like behavior of interacting vacuum energy

Suresh Kumar^{1, 2, 3, *}

¹Department of Mathematics, Indira Gandhi University, Meerpur, Haryana-122502, India ²Department of Mathematics, National Institute of Technology, Kurukshetra, Haryana-136119, India

³Department of Mathematics, BITS Pilani, Pilani Campus, Rajasthan-333031, India

Since physics of the dark sector components of the Universe is not yet well-understood, the phenomenological studies of non-minimal interaction in the dark sector could possibly pave the way to theoretical and experimental progress in this direction. Therefore, in this work, we intend to explore some features and consequences of a phenomenological interaction in the dark sector. We use the Planck 2018, BAO, JLA, KiDS and HST data to investigate two extensions of the base Λ CDM model, viz., (i) we allow the interaction among vacuum energy and dark matter, namely the IACDM model, wherein the interaction strength is proportional to the vacuum energy density and expansion rate of the Universe, and (ii) the IACDM scenario with free effective neutrino mass and number, namely the ν IACDM model. We also present comparative analyses of the interaction models with the companion models, namely, ΛCDM , $\nu \Lambda CDM$, w CDM and $\nu w CDM$. In both the interaction models, we find non-zero coupling in the dark sector up to 99% CL with energy transfer from dark matter to vacuum energy, and observe a phantom-like behavior of the effective dark energy without actual "phantom crossing". The well-known tensions on the cosmological parameters \hat{H}_0 and σ_8 , prevailing within the Λ CDM cosmology, are relaxed significantly in these models wherein the ν IACDM model shows consistency with the standard effective neutrino mass and number. Both the interaction models find a better fit to the combined data compared to the companion models under consideration.

I. INTRODUCTION

The standard model of the modern cosmology, namely the ΛCDM (cosmological constant Λ + cold dark matter) model, exhibits an excellent agreement with variety of observational data such as the cosmic microwave background (CMB) observations from Planck [1], baryonic acoustic oscillations (BAO) [2], Supernovae type Ia (SNe) [3] are to mention a few. Despite the great success of the Λ CDM model in representing the accelerated expansion and large scale structure (LSS) of the Universe in line with the observations, there are some potential and compelling problems with this model which motivate the investigation of its extension or alternative cosmological models. For, a profound problem is the well-known "cosmological constant fine tuning problem", which refers to the fact that most quantum field theories predict a huge cosmological constant with energy density $\rho_{\Lambda} \sim 10^{71}$ GeV^4 from the energy of the quantum vacuum at present, which is about 118 orders of magnitude larger than the cosmological upper bounds yielding $\rho_{\Lambda} \sim 10^{-47} \text{GeV}^4$, leading to an extreme fine-tuning problem. Among the problems in representing the small scale structures in the Universe encountered by the Λ CDM model, there exists the "missing satellite problem" which refers to the discrepancy between the predicted number of subhalos in N-body simulations and the observed number of subhalos. It is further complicated by the "Too Big To Fail" problem because the ΛCDM predicted satellites are too massive and dense compared to the observed ones (see [4, 5] for recent reviews and references therein).

Further, recent measurements of the present Hubble constant H_0 are in serious disagreement with the ones inferred from the Planck CMB experiments within the Λ CDM cosmology. To be more precise, the Hubble

Space Telescope (HST) observations of the Large Magellanic Cloud Cepheids yield the measurement (R19): $H_0 = 74.03 \pm 1.42$ km s⁻¹ Mpc⁻¹ which finds 4.4σ level tension with Planck CMB Λ CDM value: $H_0 = 67.4 \pm 0.5$ km s^{-1} Mpc⁻¹, raising the discrepancy beyond a plausible level of chance [6]. The measurements from other approaches also prefer higher values of H_0 showing tensions between 4σ to 5.8σ when compared to the H_0 value derived from Planck CMB Λ CDM [7]. Thus, H_0 tension seems a compelling and potential tension in the ΛCDM cosmology. Here, it deserves mention that the calibration using methods not involving Cepheid stars (as in R19) find tension with the R19 results. In particular, with the calibration using the Tip of the Red Giant Branch (TRGB) [8], the tension is $\sim 2\sigma$ and this inconsistency can be traced back to a tension in the distances to common SNe hosts [9]. In [9], it has also been shown that a 0.14 shift in magnitude in the SNe absolute calibration, M_B , can easily solve the H_0 tension without requiring any additional physics. This result is in agreement with the results of [10], where SNe are calibrated using BAO and cosmic chronometers, and that of [11] where the systematics in the dust extinction model used in Cepheid calibration are explored.

The measurements of the r.m.s. fluctuation of density perturbation at $8h^{-1}$ Mpc scale, characterized by σ_8 or the parameter $S_8 = \sigma_8 \sqrt{\Omega_m/0.3}$, from the cosmic shear surveys also show inconsistency at a significant level with the one given by Planck CMB data within the Λ CDM cosmology. For instance, the recent cosmic shear analysis of the fourth data release of the Kilo-Degree Survey (KiDS-1000) has reported the value $S_8 = 0.759^{+0.024}_{-0.021}$, which is in 3σ tension with the prediction of the Planck CMB Λ CDM cosmology. For more details, we refer the reader to [12], and references therein, where one can infer that S_8 does not fully capture the degeneracy direction in all the analyses. In fact, there are varying degrees of S_8 tension from different surveys whereas a combined

^{*} suresh.math@igu.ac.in

analysis from KiDS and GAMA galaxy clustering leaves no tension on S_8 [13]. So the S_8 tension may not be a well defined compared to the H_0 tension possibly due to the large systematics in the measurements from the cosmic shear surveys. Also, in the Dark Energy Survey (DES) Year 3 Results [14], they did not find any tension with Planck significantly undermining the validity of the S_8 tension. Nonetheless, various cosmic surveys predict lower values of S_8 compared to the Planck CMB prediction.

In the ACDM model, dark matter (DM) and dark energy (DE) are assumed to behave as separate fluids without any interactions beyond the gravitational ones. However, DM and DE are the major energy ingredients in the energy budget of the Universe, and a non-minimal interaction among these two sources of energy could be a natural possibility. There are numerous studies in the literature where the interaction between DM and DE is studied in different contexts [15-140]. It is argued that the above mentioned H_0 and S_8 tensions could possibly due to systematics in the data or some physics beyond the standard Λ CDM model [141, 142]. Considering the possibility of new physics, it is shown in the literature that the tensions on H_0 and S_8 can be alleviated by allowing the interaction among vacuum energy and DM wherein the interaction strength is proportional to the vacuum energy density and expansion rate of the Universe (see [104, 127, 132, 136, 139] for some recent studies, and references therein). In the present study, we reassess this model, and in addition, we investigate constraints on the effective neutrino mass and neutrino number within this interacting vacuum energy scenario with the observational data (see Section III) wherein the motivation for studying effective neutrino mass and neutrino number is deferred to the next section. All the models considered in this study are investigated recently in [132]. The sole and main objective of the present study is to explore and highlight some interesting physics and features of the interaction in the dark sector of the Universe via the phenomenological model of interaction between vacuum energy and DM while providing improved observational constraints on the models compared to [132]. The mathematical details of the models are described in Section II. Observational constraints and discussions are presented in Section III while the results are compared with some previous studies in Section IV. Finally, findings of this study are summarized in Section V.

II. MODELS OF INTERACTION IN THE DARK SECTOR

The expansion rate of the Universe is given by Hubble parameter $H = \dot{a}/a$, where *a* is scale factor and an overdot denote cosmic time derivative. We assume a spatially-flat Friedmann-Robertson-Walker Universe filled with photons, neutrinos, baryons, cold DM and DE. In such a Universe, the evolution of Hubble parameter is given by the Friedmann equation:

$$3H^{2} = 8\pi G(\rho_{\gamma} + \rho_{\nu} + \rho_{b} + \rho_{dm} + \rho_{de}), \qquad (1)$$

where ρ_{γ} , ρ_{ν} , $\rho_{\rm b}$, $\rho_{\rm dm}$, and $\rho_{\rm de}$ are the energy densities of photons, neutrinos, baryons, cold DM and DE, respectively. We allow the interaction between DM and DE via a coupling function Q given by

$$\dot{\rho}_{\rm dm} + 3H\rho_{\rm dm} = Q = -\dot{\rho}_{\rm de} - 3H\rho_{\rm de}(1+w_{\rm de}).$$
 (2)

Following our previous work [127], we assume that the coupling term is proportional to the Hubble parameter and DE density, that is, $Q \propto H \rho_{\rm de}$. Thus, we use the following form of Q:

$$Q = \xi H \rho_{\rm de},\tag{3}$$

where ξ is the coupling parameter that characterizes the coupling strength between DM and DE. Solving (2) and (3), the energy densities of DM and DE are obtained as

$$\rho_{\rm dm} = \rho_{\rm dm0} a^{-3} + \frac{\xi \rho_{\rm de0}}{3w_{\rm de} + \xi} \Big[a^{-3} - a^{-3(1+w_{\rm de})-\xi} \Big], \quad (4)$$

$$\rho_{\rm de} = \rho_{\rm de0} a^{-3(1+w_{\rm de})-\xi}.$$
 (5)

We see that $\xi = 0$ (no interaction) yields the standard evolution of DM and DE, as expected. Further, we notice that $\xi < 0$ implies energy transfer from DM to DE while $\xi > 0$ implies the opposite. In this work, we consider the vacuum energy characterized by the equation of state (EoS) parameter: $w_{de} = -1$. Then the effective EoS parameters of DM and DE read as follows [29]:

$$w_{\rm dm}^{\rm eff} = -\frac{\xi\rho_{\rm de}}{3\rho_{\rm dm}} , \qquad (6)$$

$$w_{\rm de}^{\rm eff} = -1 + \frac{\xi}{3} \,.$$
 (7)

The present Universe may well be dominated by a phantom-like behavior of DE. Such a behavior can be explained by invoking a phantom field. However, a phantom field suffers from some undesirable problems such as the instabilities and violation of the null energy condition. So, it could be interesting to realize an effective phantomlike behavior without introducing a phantom field. Note that effective phantom-like behavior of DE means that the effective DE energy density is positive and increases with time, wherein the effective EoS parameter of DE stays less than -1. A phantom-like behavior of DE, without invoking any phantom fields, is studied in the normal branch of the DGP cosmological solution in [143–147]. Phantom behavior via cosmological creation of particles is studied in [148]. From eq.(7), we notice that the condition for effective phantom behavior of DE is $\xi < 0$. Thus, it is readily possible to realize phantom-like behavior in the framework of interacting vacuum energy model.

As described in [149], the neutrino flavour oscillation experiments allow normal mass hierarchy with the minimal mass $\sum m_{\nu} = 0.06$ eV. On the other hand, many neutrino mass models are consistent with current observations, and one does not find strong preference over the others with compelling theoretical reasons. So considering the fact that the $\sum m_{\nu}$ is non-zero, extension of the base model with free $\sum m_{\nu}$ is naturally a well-motivated extension of the base model. Next, many extensions of the Standard Model of particle physics allow the existence of new light particles while it is usual to parametrize the dark radiation density in the early Universe by $N_{\rm eff}$, viz., well after electron-positron annihilation the total relativistic energy density in neutrinos and any other dark radiation reads

$$\rho_{\nu} = N_{\text{eff}} \frac{7}{8} \left(\frac{4}{11}\right)^{4/3} \rho_{\gamma}.$$
(8)

The standard model of particle physics predicts, $N_{\rm eff} = 3.046$, and it corresponds to two massless and one massive neutrino. Note that an additional increment of 1 in $N_{\rm eff}$ could well correspond to a fully thermalized sterile neutrino which decoupled at $T \leq 100$ MeV. So hereafter we will refer $\sum m_{\nu}$ and $N_{\rm eff}$ to as effective neutrino mass and number, respectively. In this work, we intend to investigate the effects of the interaction in the dark sector on $\sum m_{\nu}$ and $N_{\rm eff}$. In summary, we investigate the following two models in this work.

IACDM Model: We consider a model where the interaction between vacuum energy and DM is mediated by the coupling term as mentioned in (3), and we assume three active neutrinos as in the case of standard model. The base parameters set for this model is

$$P = \{\omega_{\rm b}, \, \omega_{\rm dm}, \, \theta_s, \, A_s, \, n_s, \, \tau_{\rm reio}, \, \xi\}.$$

Here the first six parameters are the baseline parameters of the standard Λ CDM model [1].

 ν IACDM Model: We consider the IACDM Model with the effective neutrinos and mass number of relativistic species as a free parameter, i.e, as free parameters, that is, IACDM+ $N_{\text{eff}} + \sum m_{\nu}$. The base parameters set for this mode is therefore

$$P = \{\omega_{\rm b}, \, \omega_{\rm dm}, \, \theta_s, \, A_s, \, n_s, \, \tau_{\rm reio}, \, \xi, \, N_{\rm eff}, \, \sum m_{\nu} \}$$

We adopt the evolution of linear perturbations as described in [127].

III. OBSERVATIONAL CONSTRAINTS AND DISCUSSIONS

We analyze the IACDM and ν IACDM models in contrast with their respective counterparts ACDM and $\nu \Lambda \text{CDM}$. We also present the analyses of wCDM and $\nu w CDM$ models in contrast with the IACDM and ν IACDM models. In our analyses, we use the following data sets. (i) Planck: Planck-2018 [1] CMB temperature and polarization data comprising of the lowl temperature and polarization likelihoods at l < 29, temperature (TT) at $l \geq 30$, polarization (EE) power spectra, and cross correlation of temperature and polarization (TE), also including the Planck-2018 CMB lensing power spectrum likelihood [150], (ii) BAO: the latest BAO measurements from SDSS collaboration compiled in Table 3 in [151] (iii) JLA: the compilation of Joint Light-curve Analysis (JLA) supernova Ia data [152] (iv) KiDS: the measurements of the weak gravitational lensing shear power spectrum from the Kilo Degree Survey

[153], and (iv) R19: the new local value of Hubble constant $H_0 = 74.03 \pm 1.42$ km s⁻¹ Mpc⁻¹ [6] from HST. First, we analyze the IACDM and ν IACDM models with Planck+R19 data in order to explore the features of interaction in the dark sector. In the recent previous studies [127, 132, 136], the H_0 value from Planck data alone is reported high enough to be compatible with local H_0 measurements. So here we combine Planck and R19 to improve the error bars inline with the recent studies. Likewise, as reported in [127], the H_0 value from KiDS data alone is high enough to be compatible with local H_0 measurements, and thus there is no tension with the combined Planck+KiDS+R19 data. Also, the constraints on interaction model from Planck+KiDS+HST data are already reported in [127]. In the present study, we further add the BAO+JLA data to break any possible degeneracy among the parameters and improve the errors bars. Thus, here we assess the IACDM and ν IACDM models by considering two data combinations: Planck+R19 and Planck+BAO+JLA+KiDS+R19. We present these analyses in a comprehensive way while doing a comparative analysis of the six models under consideration: IACDM, ν IACDM, ACDM, ν ACDM, wCDM and ν wCDM.

We use the publicly available Boltzmann code CLASS [154] with the parameter inference code Monte python+MultiNest [155–157] to obtain correlated Monte Carlo Markov Chain (MCMC) samples. We analyze the MCMC smaples using the python package GetDist. In all analyses performed here, we use uniform priors on the model parameters: $\omega_b \in [0.018, 0.024], \omega_{\rm cdm} \in [0.10, 0.14], 100 \,\theta_s \in [1.03, 1.05], \ln(10^{10}A_s) \in [3.0, 3.18], n_s \in [0.9, 1.1], \tau_{\rm reio} \in [0.04, 0.125], \xi \in [-1, 1], w_{\rm de} \in [-3, 1], N_{\rm eff} \in [1, 5], and \sum m_{\nu} \in [0, 1].$

Table I summarizes the 68% and 95% CL constraints on the free and some derived parameters of the IACDM and ν IACDM models in contrast with the parameters of the ΛCDM , $\nu \Lambda CDM$, w CDM and $\nu w CDM$ models, using the Planck+R19 and Planck+BAO+JLA+KiDS+R19 We see tight constraints on the parameters data. of all the six models from the combined data set: Planck+BAO+JLA+KiDS+R19. Also, we observe tight constraints on the parameters of IACDM, ACDM and wCDM models compared to the ν IACDM, ν ACDM and $\nu w {\rm CDM}$ models, as expected, due to the presence of two additional free parameters $\sum m_{\nu}$ and $N_{\rm eff}$ in the later three models. In the following, we analyze our results to highlight and discuss some key features of the dark sector interaction.

Effective phantom-like of (i) behavior IACDM and ν IACDM models, -0.41^{+0.30}_{-0.33} (-0.27^{+0.16}_{-0.17}) and ξ = In the DE: we find $\xi =$ $-0.50^{+0.44}_{-0.47}$ ($-0.24^{+0.20}_{-0.21}$), respectively, both at 99% CL from the Planck+R19(Planck+BAO+JLA+KiDS+R19) data. Thus, in both these models, the coupling parameter is non-zero and negative, implying the interaction between DM and vacuum energy at 99% CL wherein the energy transfer takes place from DM to vacuum energy. Further, we find $w_{de}^{eff} = -1.13^{+0.10}_{-0.11} \left(-1.09^{+0.05}_{-0.06}\right)$ and $w_{de}^{eff} = -1.17^{+0.15}_{-0.16} \left(-1.08^{+0.07}_{-0.07}\right)$, both at 99% CL from the Planck+R19(Planck+BAO+JLA+KiDS+R19) data, for the IACDM and ν IACDM models, respectively. Thus, an effective phantom-like behavior of DE prevails

TABLE I. Constraints (68% and 95% CLs) on the free and some derived parameters of the IACDM, ν IACDM, Λ CDM, ν ACDM, wCDM and ν wCDM models from Planck+R19 and Planck+BAO+JLA+KiDS+R19 data. The parameter H_0 is measured in the units of km s⁻¹ Mpc⁻¹, and $\sum m_{\nu}$ in eV (95% CL).

I KIII 5 IV	$\sin s$ inpotential $\sum m_{\nu}$ in eV (95% CL).				
	Planck	x+R19	Planck+BAO+JLA+KiDS+R19		
Parameter	IACDM	ν IACDM	IACDM	ν IACDM	
	ΛCDM	$ u \Lambda \text{CDM} $	ΛCDM	$ u \Lambda \text{CDM}$	
	wCDM	$\nu w CDM$	wCDM	$\nu w \text{CDM}$	
$10^2 \omega_{\rm b}$	$2.234_{-0.013-0.025}^{+0.013+0.026}$	$2.220_{-0.024-0.044}^{+0.024+0.048}$	$2.239^{+0.013+0.025}_{-0.013-0.024}$	$2.242^{+0.016+0.032}_{-0.016-0.031}$	
	$2.253_{-0.013-0.026}^{+0.013+0.025}$	$2.276_{-0.017-0.035}^{+0.017+0.033}$	$2.268^{+0.012+0.024}_{-0.012-0.023}$	$2.277_{-0.012-0.024}^{+0.012+0.024}$	
	$2.242_{-0.013-0.025}^{+0.013+0.025}$	$2.222_{-0.021-0.042}^{+0.021+0.042}$	$2.244_{-0.012-0.024}^{+0.012+0.023}$	$2.247^{+0.017+0.033}_{-0.017-0.033}$	
$\omega_{ m cdm}$	$0.1208\substack{+0.0012+0.0024\\-0.0012-0.0024}$	$0.1191\substack{+0.0024+0.0049\\-0.0024-0.0047}$	$0.1204^{+0.0011+0.0021}_{-0.0011-0.0021}$	$0.1209\substack{+0.0018+0.0033\\-0.0018-0.0036}$	
	$0.1184_{-0.0011-0.0021}^{+0.0011+0.0021}$	$0.1223^{+0.0023+0.0046}_{-0.0023-0.0045}$	$0.1167^{+0.0008+0.0025}_{-0.0008-0.0024}$	$0.1218^{+0.0018+0.0030}_{-0.0015-0.0032}$	
	$0.1197^{+0.0011+0.0022}_{-0.0011-0.0023}$	$0.1177_{-0.0024-0.0046}^{+0.0024+0.0047}$	$0.1196^{+0.0010+0.0020}_{-0.0010-0.0019}$	$0.1203^{+0.0019+0.0038}_{-0.0019-0.0038}$	
$100\theta_s$	$1.04184^{+0.00029+0.00058}_{-0.00029-0.00058}$	$1.04211_{-0.00045-0.00089}^{+0.00045+0.00089}$	$1.04186^{+0.00028+0.00055}_{-0.00028-0.00053}$	$1.04179^{+0.00037+0.00073}_{-0.00037-0.00072}$	
	$1.04208^{+0.00029+0.00059}_{-0.00029-0.00056}$	$1.04148\substack{+0.00041+0.00080\\-0.00041-0.00080}$	$1.04226^{+0.00028+0.00057}_{-0.00028-0.00056}$	$1.04150^{+0.00035+0.00069}_{-0.00035-0.00066}$	
	$1.04192_{-0.00029-0.00059}^{+0.00029+0.00055}$	$1.04227^{+0.00046+0.00095}_{-0.00046-0.00088}$	$1.04191^{+0.00028+0.00055}_{-0.00028-0.00056}$	$1.04182_{-0.00040-0.00078}^{+0.00040+0.00081}$	
$\ln 10^{10} A_s$	$3.058^{+0.013+0.030}_{-0.015-0.028}$	$3.051^{+0.016+0.034}_{-0.017-0.031}$	$3.055^{+0.013+0.027}_{-0.015-0.026}$	$3.056^{+0.014+0.030}_{-0.016-0.029}$	
	$3.054_{-0.014-0.027}^{+0.014+0.028}$	$3.065^{+0.016+0.034}_{-0.016-0.030}$	$3.057^{+0.013+0.030}_{-0.016-0.028}$	$3.061^{+0.014+0.030}_{-0.015-0.028}$	
	$3.045^{+0.012+0.025}_{-0.014-0.024}$	$3.037^{+0.014+0.030}_{-0.017-0.028}$	$3.044^{+0.012+0.024}_{-0.013-0.023}$	$3.048^{+0.013+0.030}_{-0.016-0.028}$	
n_s	$0.9630^{+0.0035+0.0069}_{-0.0035-0.0072}$	$0.9568^{+0.0092+0.0190}_{-0.0092-0.0170}$	$0.9642^{+0.0033+0.0063}_{-0.0033-0.0064}$	$0.9659^{+0.0058+0.0120}_{-0.0058-0.0110}$	
	$0.9689^{+0.0032+0.0062}_{-0.0032-0.0064}$	$0.9796^{+0.0063+0.0130}_{-0.0063-0.0130}$	$0.9723^{+0.0029+0.0056}_{-0.0029-0.0058}$	$0.9792^{+0.0039+0.0079}_{-0.0039-0.0076}$	
	$0.9662^{+0.0032+0.0064}_{-0.0032-0.0061}$	$0.9576^{+0.0080+0.0150}_{-0.0080-0.0160}$	$0.9660^{+0.0030+0.0057}_{-0.0030-0.0059}$	$0.9778^{+0.0058+0.0110}_{-0.0058-0.0110}$	
$\tau_{\rm reio}$	$0.0599^{+0.0071+0.0160}_{-0.0083-0.0150}$	$0.0586^{+0.0072+0.0160}_{-0.0081-0.0150}$	$0.0586^{+0.0067+0.0140}_{-0.0077-0.0140}$	$0.0583^{+0.0068+0.0150}_{-0.0078-0.0140}$	
	$0.0604^{+0.0070+0.0150}_{-0.0069-0.0140}$	$0.0611\substack{+0.0071+0.0160\\-0.0081-0.0150}$	$0.0636^{+0.0069+0.0160}_{-0.0083-0.0140}$	$0.595^{+0.0068+0.0150}_{-0.0079-0.0140}$	
	$0.0545^{+0.0062+0.0140}_{-0.0073-0.0130}$	$0.0537^{+0.0059+0.0130}_{-0.0075-0.0120}$	$0.0540^{+0.0065+0.0130}_{-0.0065-0.0120}$	$0.0552_{-0.0080-0.0140}^{+0.0063+0.0150}$	
ξ	$-0.41^{+0.12+0.22}_{-0.12-0.24}$	$-0.50^{+0.20+0.33}_{-0.17-0.38}$	$-0.27^{+0.06+0.12}_{-0.06-0.13}$	$-0.24_{-0.08-0.17}^{+0.08+0.16}$	
	0	0	0	0	
	0	0	0	0	
$w_{\rm de}^{\rm eff}$	$-1.14^{+0.04+0.07}_{-0.04-0.08}$	$-1.17^{+0.07+0.11}_{-0.06-0.13}$	$-1.09^{+0.02+0.04}_{-0.02-0.04}$	$-1.08^{+0.03+0.06}_{-0.03-0.06}$	
	-1	-1	-1	-1	
	$-1.22^{+0.05+0.09}_{-0.05-0.09}$	$-1.30\substack{+0.10+0.17\\-0.07-0.19}$	$-1.11\substack{+0.03+0.05\\-0.03-0.05}$	$-1.12_{-0.05-0.10}^{+0.05+0.09}$	
$N_{\rm eff}$	3.046	$2.90_{-0.17-0.33}^{+0.17+0.35}$	3.046	$3.07^{+0.11+0.20}_{-0.11-0.21}$	
	3.046	$3.30^{+0.13+0.27}_{-0.13-0.26}$	3.046	$3.28^{+0.08+0.15}_{-0.08-0.16}$	
	3.046	$2.87_{-0.15-0.30}^{+0.15+0.31}$	3.046	$3.08^{+0.12+0.21}_{-0.12-0.23}$	
$\sum m_{\nu}$	0.06	< 0.15	0.06	< 0.13	
	0.06	< 0.08	0.06	< 0.11	
	0.06	< 0.35	0.06	< 0.25	
$\Omega_{\rm m}$	$0.272^{+0.010+0.020}_{-0.010-0.020}$	$0.267^{+0.011+0.023}_{-0.011-0.022}$	$0.283\substack{+0.005+0.010\\-0.005-0.010}$	$0.284_{-0.006-0.011}^{+0.006+0.011}$	
	$0.305\substack{+0.007+0.013\\-0.007-0.013}$	$0.295\substack{+0.007+0.015\\-0.008-0.014}$	$0.294\substack{+0.004+0.008\\-0.004-0.008}$	$0.295\substack{+0.004+0.008\\-0.004-0.008}$	
	$0.259^{+0.010+0.021}_{-0.010-0.020}$	$0.257^{+0.010+0.022}_{-0.011-0.020}$	$0.283^{+0.005+0.009}_{-0.005-0.009}$	$0.285^{+0.006+0.012}_{-0.006-0.012}$	
H_0	$72.8^{+1.4+2.8}_{-1.4-2.7}$	$72.9^{+1.4+2.8}_{-1.4-2.7}$	$71.2^{+0.6+1.1}_{-0.6-1.1}$	$71.1_{-0.6-1.1}^{+0.6+1.2}$	
	$68.2^{+0.5+1.0}_{-0.5-1.0}$	$70.3^{+1.0+2.0}_{-1.0-2.0}$	$69.0^{+0.3+0.6}_{-0.3-0.6}$	$70.1_{-0.5-0.9}^{+0.5+0.9}$	
	$74.3^{+1.4+2.8}_{-1.4-2.8}$	$74.2^{+1.4+2.6}_{-1.4-2.7}$	$71.0^{+0.6+1.1}_{-0.6-1.1}$	$71.1_{-0.6-1.2}^{+0.6+1.2}$	
S_8	$0.657^{+0.048+0.089}_{-0.048-0.092}$	$0.624_{-0.068-0.130}^{+0.068+0.130}$	$0.712^{+0.021+0.041}_{-0.021-0.041}$	$0.726^{+0.033+0.061}_{-0.033-0.065}$	
	$0.816^{+0.012+0.024}_{-0.012-0.024}$	$0.821\substack{+0.012+0.025\\-0.012-0.024}$	$0.797^{+0.009+0.018}_{-0.009-0.018}$	$0.818\substack{+0.010+0.021\\-0.010-0.020}$	
	$0.809\substack{+0.012+0.023\\-0.012-0.023}$	$0.800\substack{+0.016+0.030\\-0.014-0.030}$	$0.817\substack{+0.010+0.020\\-0.010-0.019}$	$0.813\substack{+0.014+0.025\\-0.012-0.027}$	
	1				

in the two models of interaction without "phantom crossing" at 99% CL. It should be noted that this

effective phantom-like behavior of DE is accompanied by effective positive pressure of DM (see eq.(6)) at 99%

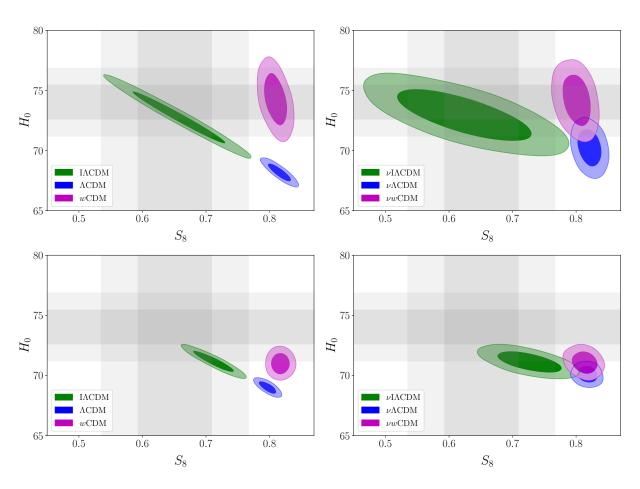


FIG. 1. 2D posteriors for S_8 and H_0 from Planck+R19 (upper panels) and Planck+BAO+JLA+KiDS+R19 data (lower panels) illustrating how the interacting dark sector can remedy cosmological tensions compared to the other models under consideration. We overlay 2σ bands for the measurements $H_0 = 74.03 \pm 1.42$ km s⁻¹Mpc⁻¹ [6] and $S_8 = 0.651 \pm 0.058$ [153].

CL for the IACDM and ν IACDM models. Also, in our analyses, we obtain phantom behavior of DE in the wCDM and ν wCDM models at 99% CL from the Planck+R19 and Planck+BAO+JLA+KiDS+R19 data.

(ii) Relaxing the H_0 and S_8 tensions: In Fig. 1, 2D posteriors for S_8 and H_0 are shown for all the models under consideration where we overlay 2σ bands for the measurements $H_0 = 74.03 \pm 1.42 \text{ km s}^{-1} \text{Mpc}^{-1}$ [6] and $S_8~=~0.651~\pm~0.058~[153].$ One may see that the H_0 and S_8 tensions are relaxed considerably in the IACDM and $\nu I\Lambda CDM$ models constrained with Planck+R19 and Planck+BAO+JLA+KiDS+R19 data. Here, it is interesting to note that the coupling parameter ξ finds strong correlations with H_0 and S_8 , which may be observed from Fig. 1, and more explicitly from the plot of correlation matrices in Fig. 2. The strong negative correlation of ξ with H_0 implies that lower values of ξ correspond to higher values of H_0 . It follows from a natural physical interpretation of the interaction between DM and vacuum energy. For, $\xi < 0$ implies that energy of DM is transferred to vacuum energy, and thereby causes a phantom like effect of DE. This in turn causes faster expansion of the late Universe, and hence the higher values of H_0 compared to the Λ CDM model. On the other hand, the H_0 tension in the ACDM model is relaxed neither with Planck+R19 data nor with Planck+BAO+JLA+KiDS+R19 data

but H_0 gets bit larger values in ν IACDM model due to the larger values of $N_{\rm eff}$. The H_0 tension is relaxed in both wCDM and ν wCDM models with Planck+R19 as well as Planck+BAO+JLA+KiDS+R19 data because of the phantom behavior of DE in these models. We notice that the S_8 tension is not relaxed in any of the four companion models: ACDM, ν ACDM, wCDM and ν wCDM under consideration.

(iii) A possible solution to the small scale problems: From Table I, we notice that the matter density parameter $\Omega_{\rm m}$ and S_8 get lower values in IACDM and ν IACDM models as compared to ACDM, ν ACDM, wCDM and ν wCDM models. In Fig. 3, we notice less power on all the linear scales in the matter power spectrum of IACDM model when compared to the ACDM. A plausible physical explanation could be that effective phantom like behavior of DE in the interaction models leads to faster expansion of the late Universe, which dilutes the matter and decrease the structure formation on linear and non-linear scales. These observations indicate that allowing the interaction among the dark sector components could pave the way for resolving the small scale problems associated with the Λ CDM model. However, in order to assess the effects of DM-DE coupling on non-linear scales, one needs to perform N-body simulations of the interaction scenario. For instance, the results of a series of high-resolution hydrodynamical N-

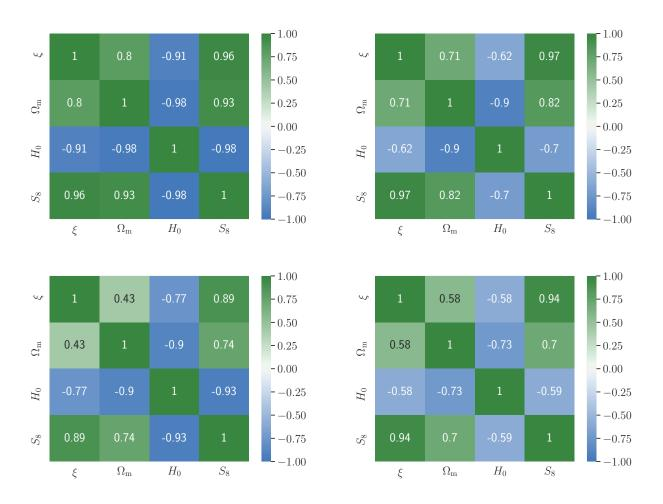


FIG. 2. Upper-left and upper-right panels respectively show the correlation matrices of some selected parameters of IACDM and ν IACDM models from Planck+R19 data while the lower panles show the corresponding correlation matrices from Planck+BAO+JLA+KiDS+R19 data.

body simulations of DM-DE coupling scenario are presented in [28, 99], wherein the authors carried out a basic analysis of the formation of non-linear structures, and found that a larger coupling strength leads to a lower average halo concentration. Further, they deduced that the halo density profiles get shallower in the inner part of massive halos with increasing value of the coupling, and the halo concentrations at z = 0 are significantly reduced with respect to Λ CDM, proportionally to the value of the coupling. They concluded that such effects alleviate the tensions between observations and the Λ CDM model on small scales, implying that the coupled DE models could be viable alternatives to the standard Λ CDM model.

(iv) Consistency with the standard neutrinos and mass number: From Table I, we notice that the constraints on $\sum m_{\nu}$ and N_{eff} in the interaction models are consistent with the standard model predictions. This observation is interesting in the sense that higher values H_0 usually correspond to higher values of N_{eff} because of the positive correlation between these two parameters [116, 118], leading to larger values of H_0 . But in the ν IACDM model, we find no correlation between H_0 and N_{eff} . Thus, the ν IACDM model yields higher values of H_0 and smaller values S_8 while being consistent with the standard model predictions of the neutrinos and mass number. We notice that νw CDM model is also

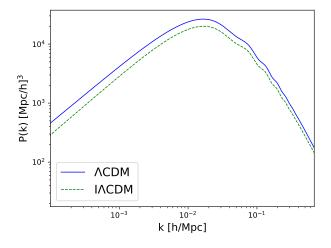


FIG. 3. Matter power spectra of the IACDM and ACDM models with the best-fit mean values of the parameters displayed in Table I.

consistent with the standard model predictions of the neutrinos and mass number but this model does not relax the S_8 tension.

(v) Better fit to the data: The Bayes' factor $B_{\mathcal{M}_a,\mathcal{M}_b}$ of two competing models \mathcal{M}_a and \mathcal{M}_b is given by [158, 159]

$$B_{\mathcal{M}_a,\mathcal{M}_b} = \frac{\mathcal{E}_{\mathcal{M}_a}}{\mathcal{E}_{\mathcal{M}_b}},\tag{9}$$

where $\mathcal{E}_{\mathcal{M}_a}$ and $\mathcal{E}_{\mathcal{M}_b}$ are respectively the Bayesian evidences of the models \mathcal{M}_a and \mathcal{M}_b . It is interpreted as per the Jeffery's scale in four different cases depending on the value of $|\ln B_{\mathcal{M}_a,\mathcal{M}_b}|$, viz., values lying in the ranges [0,1), [1,3), [3,5) and $[5,\infty)$ imply the strength of the evidence to be weak, positive, strong and the strongest, respectively. From our analyses, we find

 $\ln B_{\Lambda \text{CDM,I}\Lambda\text{CDM}} = -3.58, \ \ln B_{\Lambda \text{CDM,w}\text{CDM}} = -8.11, \\ \ln B_{\nu \Lambda \text{CDM,}\nu\text{I}\Lambda\text{CDM}} = -2.95, \ \ln B_{\nu \Lambda \text{CDM,}\nu\text{w}\text{CDM}} = -7.82,$

with Planck+R19 data, and

 $\ln B_{\Lambda \text{CDM},\text{I}\Lambda\text{CDM}} = -8.49, \ \ln B_{\Lambda \text{CDM},\text{w}\text{CDM}} = -6.51, \\ \ln B_{\nu\Lambda\text{CDM},\nu\text{I}\Lambda\text{CDM}} = -2.65, \ \ln B_{\nu\Lambda\text{CDM},\nu\text{w}\text{CDM}} = -1.01,$

with Planck+BAO+JLA+KiDS+R19 data. We observe that the IACDM, ν IACDM, wCDM and νw CDM models find better fit to the Planck+R19 data when compared to their respective counterparts ACDM and ν ACDM wherein we observe strong evidence in each case as per the Jeffery's scale. One may notice that the ACDM model does not accommodate/accept the R19 prior in the fit, and hence shows a big tension with the H_0 values given by R19 prior. The interaction models find better fit to the Planck+BAO+JLA+KiDS+R19 data compared to the other models under consideration.

It deserves mention that the data combinations considered in this study include the H_0 prior, while in some recent studies in the literature, e.g. [160, 161], it is argued that the use of the H_0 prior may not be appropriate in obtaining the unbiased constraints on the model parameters. So we check our results by dropping the H_0 prior. Indeed the results with Planck+R19 should not be used for the final conclusions due to the strong degeneracy of ξ with H_0 . These are given here just to revisit the results in the literature with this combination. So our main and new results in this study are with the combined data: Planck+BAO+JLA+KiDS+R19. After dropping the H_0 prior from this combination, we do not find significant changes in the interaction model parameters. For instance, at 99% CL, we find $\xi = -0.22^{+0.17}_{-0.18}$ and $H_0 = 70.6 \pm 1.6 \text{ km s}^{-1}\text{Mpc}^{-1}$ in the IACDM model, and $\xi = -0.20^{+0.20}_{-0.22}$ and $H_0 = 70.6 \pm 1.6 \text{ km s}^{-1}\text{Mpc}^{-1}$ in the ν IACDM model.

IV. COMPARISON WITH PREVIOUS STUDIES

This study is of course an update of our previous work [127] wherein we reported constraints on IACDM model compared to the ACDM model using Planck 2015, HST and KiDS data. The constraints on the six models under consideration here are recently reported in [132] with the Planck, Planck+BAO and Planck+R19 data. So our results are directly comparable with the results reported in [132]. Indeed, here we have revisited the results of [132] with Planck+R19 data while we have reported much improved constraints on the parameters with Planck+BAO+JLA+KiDS+R19 data compared to the Planck, BAO and R19 data constraints reported in [132], in all the models. We have the following new results/developments in the present study.

(i) We have explicitly shown and quantified the phantom-like behavior of effective DE in the interaction models without actual "phantom crossing". We have found non-zero coupling parameter at 99% CL with Planck+R19 data, as also reported in [132]. Here, we have further found that this result remains true with the combined Planck+BAO+JLA+KiDS+R19 data with improved constraints.

(ii) Relaxation of only H_0 tension is reported in the interaction models in [132]. On the other hand, we have reported that both H_0 and S_8 tensions are relaxed with the phantom-like behavior of effective DE in the interaction models wherein we have displayed explicit correlation matrices of the parameters, and explained how the two tensions are relieved simultaneously in the interaction models with the phantom-like behavior of effective DE. It is interesting to note that the H_0 and S_8 tensions are relaxed significantly in the interaction models with the combined Planck+BAO+JLA+KiDS+R19 data as well and improved constraints.

(iii) We have noticed less power on all the linear scales in the matter power spectrum of I Λ CDM model when compared to the Λ CDM. These observations are interesting and indicate that allowing the interaction among the dark sector components could pave the way for resolving the small scale problems associated with the Λ CDM model. However, this should be considered a hand-waving result from this study because it requires a detailed investigation with specific methods in order to properly assess the effects of DM-DE coupling on nonlinear scales, which is beyond the scope of this paper.

(iv) Here, ν IACDM model shows consistency with the standard effective neutrino mass and number with Planck+R19 data, also reported in [132]. We have further found that this result remains true with the combined Planck+BAO+JLA+KiDS+R19 data with improved constraints.

(v) We have calculated the Bayesian evidence for statistical fit of each model explicitly using the MultiNest code, and found that the interaction models find better fit to the Planck+BAO+JLA+KiDS+R19 data compared to the other models under consideration. In [132], Bayesian evidence of the fit is not reported. Also, to our knowledge, the Bayesian evidence of the statistical fit of the vacuum energy interaction models is not reported in other studies using the MultiNest code.

We have compared the results of the interaction models with the other companion models under consideration. Overall, the new features and improved constraints on the interaction models in this study could be interesting and worthwhile for future studies in this direction.

V. FINAL REMARKS

We have used the Planck 2018, BAO, JLA, KiDS and HST data to investigate two extensions of the

base Λ CDM model, viz., I Λ CDM and ν I Λ CDM models, wherein the non-minimal interaction strength between vacuum energy and CDM is proportional to the vacuum energy density and expansion rate of the Universe. We have compared the results of these models with the companion ACDM, ν ACDM, wCDM and νw CDM models in order to show some features and consequences of the phenomenological interaction in the dark sector by considering two combinations of data sets, namely, Planck+R19 and Planck+BAO+JLA+KiDS+R19. In both the interaction models, we have found non-zero coupling in the dark sector up to 99% CL with energy transfer from dark matter to vacuum energy, and observed a phantom-like behavior of the effective DE without actual "phantom crossing". The well-known tensions on the cosmological parameters H_0 and σ_8 , prevailing within the Λ CDM cosmology, are relaxed significantly in these models wherein the ν IACDM model shows consistency with the standard effective neutrino mass and number. The νw CDM model is also found to be consistent with the standard model predictions of the neutrinos and mass number but this model does not relax the S_8 tension. We have observed phantom-like behavior of DE and the relaxation of H_0 tension in the wCDM and ν wCDM models. We have noticed that interaction in the dark sector could possibly pave the way to resolving the small scale problems associated with the Λ CDM model. Both the interaction models find a better fit to the combined data when compared to the companion ΛCDM , $\nu \Lambda CDM$, w CDM and $\nu w CDM$ models. Overall, in the context of the cosmological tensions and fit to the observational data, we have found that the interaction models do a better job than the companion models under consideration. However, the choice of the coupling term in these interaction models is purely phenomenological for which a natural guidance from the fundamental physics does not exist, and therefore it could be worthwhile to investigate the dark sector interaction using some model-independent approach such as the Gaussian process (e.g. [162, 163] and references therein).

Such a model-independent approach could also be useful to measure H_0 . For instance, in a recent study [164], a model-independent estimate of H_0 is obtained using the Gaussian process with SN+CC+BAO+H0LiCOW data, viz., $H_0 = 73.78 \pm 0.84$ km s⁻¹ Mpc⁻¹, which is consistent with $H_0 = 74.03 \pm 1.42$ km s⁻¹ Mpc⁻¹, the measurement from HST [6]. However, without H0LiCOW data (known to be consistent with R19), the obtained H_0 values are in small tension with R19. Finally, it is worth mentioning that the interaction among dark sector components of the Universe could have very interesting and far reaching consequences in the contemporary particle physics and cosmology. Since physics of the dark sector components is not yet well-understood, the phenomenological studies of interaction in the dark sector, like the ones carried out in the present work, can reveal interesting and worthwhile features and consequences of the interaction in the dark sector, which in turn could possibly pave the way to theoretical and experimental progress in this direction. In the next decade or so, the cosmology community is gearing up for solution to various problems associated with the Λ CDM model such as the Hubble constant tension and others [165–168]. With the future CMB experiments such as CMB-S4, and the cosmic surveys such as Euclid and LSST, one may expect the H_0 estimate within an uncertainty of $\sim 0.15\%$. Indeed, a coordinated effort is required by the community in the coming decade to test the Λ CDM model and other exotic cosmologies wherein the next-generation experiments are likely to usher in a new era of cosmology.

Acknowledgments

The author thanks to the referee for valuable comments and suggestions which helped to improve the clarity and quality of some results in this study. The author thanks to Rafael C. Nunes and Özgür Akarsu for fruitful discussions on this work, and acknowledges the support from SERB-DST project No. EMR/2016/000258.

- Planck Collaboration: N. Aghanim *et al.*, Planck 2018 results. VI. Cosmological parameters, A&A, **641**, A6 (2020). arXiv:1807.06209
- [2] H. Lampeitl *et al.*, First-year Sloan Digital Sky Survey-II (SDSS-II) supernova results: consistency and constraints with other intermediate-redshift datasets, Mon. Not. R. Astron. Soc. **401**, 2331 (2010). arXiv:0910.2193
- [3] A.G. Riess *et al.*, A Redetermination of the Hubble Constant with the Hubble Space Telescope from a Differential Distance Ladder, Astrophys. J. **699**, 539 (2009). arXiv:0905.0695
- [4] A.D. Popolo and M. Le Delliou, Small scale problems of the ΛCDM model: a short review, Galaxies 5, 17 (2017). arXiv:1606.07790
- [5] J.S. Bullock, M. Boylan-Kolchin, Small-Scale Challenges to the ΛCDM Paradigm, ARA&A 55, 343 (2017). arXiv:1707.04256
- [6] A.G. Riess, S. Casertano, W. Yuan, L.M. Macri, and D. Scolnic, Large Magellanic Cloud Cepheid Standards Provide a 1% Foundation for the Determination of the Hubble Constant and Stronger Evidence for Physics Beyond LambdaCDM, Astrophys. J. 876, 85 (2019). arXiv:1903.07603

- [7] L. Verde, T. Treu, and A.G. Riess, Tensions between the Early and the Late Universe, Nature Astron. 3, 891 (2019). arXiv:1907.10625
- [8] W.L. Freedman *et al.*, The Carnegie-Chicago Hubble Program. VIII. An Independent Determination of the Hubble Constant Based on the Tip of the Red Giant Branch, Astrophys. J. 882, 34 (2019). 1907.05922
- [9] G. Efstathiou, A Lockdown Perspective on the Hubble Tension (with comments from the SH0ES team), arXiv:2007.10716
- [10] F. Renzi and A. Silvestri, A look at the Hubble speed from first principles, arXiv:2011.10559
- [11] E. Mortsell, A. Goobar, J. Johansson and S. Dhawan, The Hubble Tension Bites the Dust: Sensitivity of the Hubble Constant Determination to Cepheid Color Calibration, arXiv:2105.11461
- [12] M. Asgari *et al.*, KiDS-1000 Cosmology: Cosmic shear constraints and comparison between two point statistics, A&A, **645**, A104 (2021). arXiv:2007.15633
- [13] E.V. Uitert et. al, KiDS+GAMA: Cosmology constraints from a joint analysis of cosmic shear, galaxygalaxy lensing and angular clustering, Mon. Not. R. Astron. Soc., 476, 4662 (2018). arXiv:1706.05004

- [14] T.M.C. Abbott *et. al*, Dark Energy Survey Year 3 Results: Cosmological Constraints from Galaxy Clustering and Weak Lensing, arXiv:2105.13549
- [15] L. Amendola, Coupled Quintessence, Phys. Rev. D 62, 043511 (2000). arXiv:astro-ph/9908023
- [16] A.P. Billyard and A.A. Coley, Interactions in Scalar Field Cosmology, Phys. Rev. D 61,083503 (2000). arXiv:astro-ph/9908224
- [17] W. Zimdahl, D. Pavon and L.P. Chimento, Interacting Quintessence, Phys. Lett. B 521, 133 (2001). arXiv:astro-ph/0105479
- [18] G.R. Farrar and P.J.E. Peebles, Interacting dark matter and dark energy, Astrophys. J. 604, 1 (2004). arXiv:astro-ph/0307316
- [19] V. Pettorino, C. Baccigalupi and G. Mangano, Extended quintessence with an exponential coupling, J. Cosmol. Astropart. Phys. 0501, 014 (2005). arXiv:astroph/0412334
- [20] J.D. Barrow and T. Clifton, Cosmologies with energy exchange, Phys. Rev. D 73, 103520 (2006). arXiv:grqc/0604063
- [21] R. Mainini and S. Bonometto, Mass functions in coupled Dark Energy models, Phys. Rev. D 74, 043504 (2006). arXiv:astro-ph/0605621
- [22] R. Mainini and S. Bonometto, Limits on coupling between dark components, J. Cosmol. Astropart. Phys. 0706, 020 (2007). arXiv:astro-ph/0703303
- [23] R. Bean, E.E. Flanagan and M. Trodden, Adiabatic instability in coupled dark energy-dark matter models, Phys. Rev. D 78, 023009 (2008). arXiv:0709.1128
- [24] J.-H. He and B. Wang, Effects of the interaction between dark energy and dark matter on cosmological parameters, J. Cosmol. Astropart. Phys. 0806, 010 (2008). arXiv:0801.4233
- [25] V. Pettorino and C. Baccigalupi, Coupled and Extended Quintessence: theoretical differences and structure formation, Phys. Rev. D 77, 103003 (2008). arXiv:0802.1086
- [26] J. Valiviita, E. Majerotto and R. Maartens, Instability in interacting dark energy and dark matter fluids, J. Cosmol. Astropart. Phys. 0807, 020 (2008). arXiv:0804.0232
- [27] L. Vergani, L.P.L. Colombo, G. La Vacca and S.A. Bonometto, Dark Matter - Dark Energy coupling biasing parameter estimates from CMB data, Astrophys. J. 697, 1946 (2009). arXiv:0804.0285
- [28] M. Baldi, V. Pettorino, G. Robbers and V. Springel, Hydrodynamical N-body simulations of coupled dark energy cosmologies, Mon. Not. Roy. Astron. Soc. 403, 1684 (2010). arXiv:0812.3901
- [29] M.B. Gavela, D. Hernandez, L. Lopez Honorez, O. Mena and S. Rigolin, Dark coupling, J. Cosmol. Astropart. Phys. 0907, 034 (2009). arXiv:0901.1611
- [30] G. La Vacca, J.R. Kristiansen, L.P.L. Colombo, R. Mainini and S.A. Bonometto, Do WMAP data favor neutrino mass and a coupling between Cold Dark Matter and Dark Energy?, J. Cosmol. Astropart. Phys. 0904, 007 (2009). arXiv:0902.2711
- [31] G. Caldera-Cabral, R. Maartens and B. M. Schaefer, The Growth of Structure in Interacting Dark Energy Models, J. Cosmol. Astropart. Phys. 0907, 027 (2009). arXiv:0905.0492
- [32] E. Majerotto, J. Valiviita and R. Maartens, Adiabatic initial conditions for perturbations in interacting dark energy models, Mon. Not. Roy. Astron. Soc. 402, 2344 (2010). arXiv:0907.4981
- [33] E. Abdalla, L.R. Abramo and J.C.C. de Souza, Signature of the interaction between dark energy and dark matter in observations, Phys. Rev. D 82, 023508 (2010).

arXiv:0910.5236

- [34] F. Saracco, M. Pietroni, N. Tetradis, V. Pettorino and G. Robbers, Non-linear Matter Spectra in Coupled Quintessence, Phys. Rev. D 82, 023528 (2010). arXiv:0911.5396
- [35] N. Wintergerst and V. Pettorino, Clarifying spherical collapse in coupled dark energy cosmologies, Phys. Rev. D 82, 103516 (2010). arXiv:1005.1278
- [36] L.L. Honorez, B.A. Reid, O. Mena, L. Verde and R. Jimenez, Coupled dark matter-dark energy in light of near Universe observations, J. Cosmol. Astropart. Phys. 1009, 029 (2010). arXiv:1006.0877
- [37] M. Baldi and V. Pettorino, High-z massive clusters as a test for dynamical coupled dark energy, Mon. Not. Roy. Astron. Soc. 412, L1 (2011). arXiv:1006.3761
- [38] M. Baldi and M. Viel, The Impact of Coupled Dark Energy Cosmologies on the High-Redshift Intergalactic Medium, Mon. Not. Roy. Astron. Soc. 409, L89 (2010). arXiv:1007.3736
- [39] M. Baldi, Clarifying the Effects of Interacting Dark Energy on Linear and nonlinear Structure Formation Processes, Mon. Not. Roy. Astron. Soc. 414, 116 (2011). arXiv:1012.0002
- [40] M. Baldi, J. Lee and A.V. Maccio, The Effect of Coupled Dark Energy on the Alignment between Dark Matter and Galaxy Distributions in Clusters, Astrophys. J. 732, 112 (2011). arXiv:1101.5761
- [41] M. Baldi, Early massive clusters and the bouncing coupled dark energy, Mon. Not. Roy. Astron. Soc. 420, 430 (2012). arXiv:1107.5049
- [42] M. Baldi, The CoDECS project: a publicly available suite of cosmological N-body simulations for interacting dark energy models, Mon. Not. Roy. Astron. Soc. 422, 1028 (2012). arXiv:1109.5695
- [43] T. Clemson, K. Koyama, G.-B. Zhao, R. Maartens and J. Valiviita, Interacting Dark Energy constraints and degeneracies, Phys. Rev. D 85, 043007 (2012). arXiv:1109.6234
- [44] J. Lee and M. Baldi, Can Coupled Dark Energy Speed Up the Bullet Cluster?, Astrophys. J. 747, 45 (2012). arXiv:1110.0015
- [45] F. Marulli, M. Baldi and L. Moscardini, Clustering and redshift-space distortions in interacting dark energy cosmologies, Mon. Not. Roy. Astron. Soc. 420, 2377 (2012). arXiv:1110.3045
- [46] L. Amendola, V. Pettorino, C. Quercellini and A. Vollmer, Testing coupled dark energy with nextgeneration large-scale observations, Phys. Rev. D 85, 103008 (2012). arXiv:1111.1404
- [47] M. Baldi and P. Salucci, Constraints on interacting dark energy models from galaxy Rotation Curves, J. Cosmol. Astropart. Phys. **1202**, 014 (2012). arXiv:1111.3953
- [48] E. Beynon, M. Baldi, D.J. Bacon, K. Koyama and C. Sabiu, Weak lensing predictions for coupled dark energy cosmologies at non-linear scales, Mon. Not. Roy. Astron. Soc. 422, 3546 (2012). arXiv:1111.6974
- [49] W. Cui, M. Baldi and S. Borgani, The halo mass function in interacting Dark Energy models, Mon. Not. Roy. Astron. Soc. 424, 993 (2012). arXiv:1201.3568
- [50] S.A. Bonometto, G. Sassi and G. La Vacca, Dark energy from dark radiation in strongly coupled cosmologies with no fine tuning, J. Cosmol. Astropart. Phys. **1208**, 015 (2012). arXiv:1206.2281
- [51] V. Pettorino, L. Amendola, C. Baccigalupi and C. Quercellini, Constraints on coupled dark energy using CMB data from WMAP and SPT, Phys. Rev. D 86, 103507 (2012). arXiv:1207.3293
- [52] S. Pan, S. Bhattacharya and S. Chakraborty, An analytic model for interacting dark energy and its obser-

vational constraints, Mon. Not. Roy. Astron. Soc. **452**, 3038 (2015). arXiv:1210.0396

- [53] C. Giocoli, F. Marulli, M. Baldi, L. Moscardini and R.B. Metcalf, Characterizing dark interactions with the halo mass accretion history and structural properties, Mon. Not. Roy. Astron. Soc. 434, 2982 (2013). arXiv:1301.3151
- [54] V. Salvatelli, A. Marchini, L. Lopez-Honorez and O. Mena, New constraints on Coupled Dark Energy from the Planck satellite experiment, Phys. Rev. D 88, 023531 (2013). arXiv:1304.7119
- [55] C. Carbone, M. Baldi, V. Pettorino and C. Baccigalupi, Maps of CMB lensing deflection from N-body simulations in Coupled Dark Energy Cosmologies, J. Cosmol. Astropart. Phys. **1309**, 004 (2013). arXiv:1305.0829
- [56] A. Piloyan, V. Marra, M. Baldi and L. Amendola, Supernova constraints on Multi-coupled Dark Energy, J. Cosmol. Astropart. Phys. **1307**, 042 (2013). arXiv:1305.3106
- [57] V. Pettorino, Testing modified gravity with Planck: the case of coupled dark energy, Phys. Rev. D 88, 063519 (2013). arXiv:1305.7457
- [58] A. Pourtsidou, C. Skordis and E.J. Copeland, Models of dark matter coupled to dark energy, Phys. Rev. D 88, 083505 (2013). arXiv:1307.0458
- [59] F. Pace, L. Moscardini, R. Crittenden, M. Bartelmann and V. Pettorino, A comparison of structure formation in minimally and non-minimally coupled quintessence models, Mon. Not. Roy. Astron. Soc. 437, 547 (2014). arXiv:1307.7026
- [60] S. A. Bonometto and R. Mainini, Fluctuations in strongly coupled cosmologies, J. Cosmol. Astropart. Phys. 1403, 038 (2014). arXiv:1311.6374
- [61] W. Yang and L. Xu, Cosmological constraints on interacting dark energy with redshift-space distortion after Planck data, Phys. Rev. D 89, 083517 (2014). arXiv:1401.1286
- [62] A. Piloyan, V. Marra, M. Baldi and L. Amendola, Linear Perturbation constraints on Multi-coupled Dark Energy, J. Cosmol. Astropart. Phys. **1402**, 045 (2014). arXiv:1401.2656
- [63] W. Yang and L. Xu, Testing coupled dark energy with large scale structure observation, J. Cosmol. Astropart. Phys. 1408, 034 (2014). arXiv:1401.5177
- [64] R.C. Nunes and E.M. Barboza, Dark matter-dark energy interaction for a time-dependent equation of state, Gen. Rel. Grav. 46, 1820 (2014). arXiv:1404.1620
- [65] V. Faraoni, J.B. Dent and E.N. Saridakis, Covariantizing the interaction between dark energy and dark matter, Phys. Rev. D 90, 063510 (2014). arXiv:1405.7288
- [66] L. Amendola, T. Barreiro and N.J. Nunes, Multifield coupled quintessence, Phys. Rev. D 90, 083508 (2014). arXiv:1407.2156
- [67] E.G.M. Ferreira, J. Quintin, A.A. Costa, E. Abdalla and B. Wang, Evidence for interacting dark energy from BOSS, Phys. Rev. D 95, 043520 (2017). arXiv:1412.2777
- [68] C. Skordis, A. Pourtsidou and E.J. Copeland, Parametrized post-Friedmannian framework for interacting dark energy theories, Phys. Rev. D 91, 083537 (2015). arXiv:1502.07297
- [69] A.V. Maccio, R. Mainini, C. Penzo and S.A. Bonometto, Strongly coupled dark energy cosmologies: preserving ACDM success and easing low-scale problems - II. Cosmological simulations, Mon. Not. Roy. Astron. Soc. 453, 1371 (2015). arXiv:1503.07867
- [70] S.A. Bonometto, R. Mainini and A.V. Maccio, Strongly coupled dark energy cosmologies: preserving ACDM success and easing low scale problems - I. Linear theory revisited, Mon. Not. Roy. Astron. Soc. 453, 1002

(2015). arXiv:1503.07875

- [71] C. Penzo, A. V. Maccio, M. Baldi, L. Casarini, J. Onorbe and A.A. Dutton, Effects of Coupled Dark Energy on the Milky Way and its Satellites, Mon. Not. Roy. Astron. Soc. 461, 2490 (2016). arXiv:1504.07243
- [72] N. Tamanini, Phenomenological models of dark energy interacting with dark matter, Phys. Rev. D 92, 043524 (2015). arXiv:1504.07397
- [73] F. Fontanot, M. Baldi, V. Springel and D. Bianchi, Semi-analytic galaxy formation in coupled dark energy cosmologies, Mon. Not. Roy. Astron. Soc. 452, 978 (2015). arXiv:1505.02770
- [74] Y.-H. Li, J.-F. Zhang and X. Zhang, Testing models of vacuum energy interacting with cold dark matter, Phys. Rev. D 93, 023002 (2016). arXiv:1506.06349
- [75] G. Pollina, M. Baldi, F. Marulli and L. Moscardini, Cosmic voids in coupled dark energy cosmologies: the impact of halo bias, Mon. Not. Roy. Astron. Soc. 455, 3075 (2016). arXiv:1506.08831
- [76] S. Casas, L. Amendola, M. Baldi, V. Pettorino and A. Vollmer, Fitting and forecasting coupled dark energy in the non-linear regime, J. Cosmol. Astropart. Phys. 1601, 045 (2016). arXiv:1508.07208
- [77] I. Odderskov, M. Baldi and L. Amendola, The effect of interacting dark energy on local measurements of the Hubble constant, J. Cosmol. Astropart. Phys. 1605, 035 (2016). arXiv:1510.04314
- [78] R. Murgia, S. Gariazzo and N. Fornengo, Constraints on the Coupling between Dark Energy and Dark Matter from CMB data, J. Cosmol. Astropart. Phys. 1604, 014 (2016). arXiv:1602.01765
- [79] B. Wang, E. Abdalla, F. Atrio-Barandela and D. Pavon, Dark Matter and Dark Energy Interactions: Theoretical Challenges, Cosmological Implications and Observational Signatures, Rept. Prog. Phys. 79, 096901 (2016). arXiv:1603.08299
- [80] R.C. Nunes, S. Pan and E.N. Saridakis, New constraints on interacting dark energy from cosmic chronometers, Phys. Rev. D 94, 023508 (2016). arXiv:1605.01712
- [81] W. Yang, H. Li, Y. Wu and J. Lu, Cosmological constraints on coupled dark energy, J. Cosmol. Astropart. Phys. 1610, 007 (2016). arXiv:1608.07039
- [82] S. Pan and G.S. Sharov, A model with interaction of dark components and recent observational data, Mon. Not. Roy. Astron. Soc. 472, 4736 (2017). arXiv:1609.02287
- [83] G.S. Sharov, S. Bhattacharya, S. Pan, R.C. Nunes and S. Chakraborty, A new interacting two fluid model and its consequences, Mon. Not. Roy. Astron. Soc. 466, 3497 (2017). arXiv:1701.00780
- [84] D. Benisty and E.I. Guendelman, Interacting Diffusive Unified Dark Energy and Dark Matter from Scalar Fields, Eur. Phys. J. C 77, 396 (2017). arXiv:1701.08667
- [85] S. A. Bonometto, M. Mezzetti and R. Mainini, Strongly Coupled Dark Energy with Warm dark matter vs. LCDM, J. Cosmol. Astropart. Phys. **1710**, 011 (2017). arXiv:1703.05139
- [86] R. An, C. Feng and B. Wang, Constraints on the dark matter and dark energy interactions from weak lensing bispectrum tomography, J. Cosmol. Astropart. Phys. 1710, 049 (2017). arXiv:1706.02845
- [87] V. Miranda, M. Carrillo Gonzalez, E. Krause and M. Trodden, Finding structure in the dark: coupled dark energy, weak lensing, and the mildly nonlinear regime, Phys. Rev. D 97, 063511 (2018). arXiv:1707.05694
- [88] L. Santos, W. Zhao, E.G.M. Ferreira and J. Quintin, Constraining interacting dark energy with CMB and BAO future surveys, Phys. Rev. D 96, 103529 (2017). arXiv:1707.06827

- [89] J. Mifsud and C. Van De Bruck, Probing the imprints of generalized interacting dark energy on the growth of perturbations, J. Cosmol. Astropart. Phys. **1711**, 001 (2017). arXiv:1707.07667
- [90] S. Kumar and R. C. Nunes, Observational constraints on dark matter–dark energy scattering cross section, Eur. Phys. J. C 77, 734 (2017). arXiv:1709.02384
- [91] J.-J. Guo, J.-F. Zhang, Y.-H. Li, D.-Z. He and X. Zhang, Probing the sign-changeable interaction between dark energy and dark matter with current observations, Sci. China Phys. Mech. Astron. **61**, 030011 (2018). arXiv:1710.03068
- [92] S. Pan, A. Mukherjee and N. Banerjee, Astronomical bounds on a cosmological model allowing a general interaction in the dark sector, Mon. Not. Roy. Astron. Soc. 477, 1189 (2018). arXiv:1710.03725
- [93] M.S. Linton, A. Pourtsidou, R. Crittenden and R. Maartens, Variable sound speed in interacting dark energy models, J. Cosmol. Astropart. Phys. 1804, 043 (2018). arXiv:1711.05196
- [94] R. An, C. Feng and B. Wang, Relieving the Tension between Weak Lensing and Cosmic Microwave Background with Interacting Dark Matter and Dark Energy Models, J. Cosmol. Astropart. Phys. 1802, 038 (2018). arXiv:1711.06799
- [95] O. Akarsu, N. Katirci, S. Kumar, R.C. Nunes, and M. Sami, Cosmological implications of scale-independent energy-momentum squared gravity: Pseudo nonminimal interactions in dark matter and relativistic relics, Phys. Rev. D 98, 063522 (2018). arXiv:1807.01588
- [96] D. Benisty and E.I. Guendelman, Unified dark energy and dark matter from dynamical spacetime, Phys. Rev. D 98, 023506 (2018). arXiv:1802.07981
- [97] A.A. Costa, R.C.G. Landim, B. Wang and E. Abdalla, Interacting Dark Energy: Possible Explanation for 21cm Absorption at Cosmic Dawn, Eur. Phys. J. C 78, 746 (2018). arXiv:1803.06944
- [98] Y. Wang and G.-B. Zhao, Constraining the dark matter-vacuum energy interaction using the EDGES 21cm absorption signal, Astrophys. J. 869, 26 (2018). arXiv:1805.11210
- [99] M. Hashim, C. Giocoli, M. Baldi, D. Bertacca and R. Maartens, Cosmic Degeneracies III: N-body Simulations of Interacting Dark Energy with Non-Gaussian Initial Conditions, Mon. Not. Roy. Astron. Soc. 481, 2933 (2018). arXiv:1806.02356
- [100] R. von Marttens, L. Casarini, D.F. Mota and W. Zimdahl, Cosmological constraints on parametrized interacting dark energy, Phys. Dark Univ. 23, 100248 (2019). arXiv:1807.11380
- [101] S.A. Bonometto, R. Mainini and M. Mezzetti, Strongly Coupled Dark Energy Cosmologies yielding large mass Primordial Black Holes, Mon. Not. Roy. Astron. Soc. 486, 2321 (2019). arXiv:1807.11841
- [102] W. Yang, N. Banerjee, A. Paliathanasis and S. Pan, Reconstructing the dark matter and dark energy interaction scenarios from observations, Phys. Dark Univ. 26, 100383 (2019). arXiv:1812.06854
- [103] A.A. Costa *et al.*, J-PAS: forecasts on interacting dark energy from baryon acoustic oscillations and redshiftspace distortions, Mon. Not. Roy. Astron. Soc. **488**, 78 (2019). arXiv:1901.02540
- [104] M. Martinelli, N. B. Hogg, S. Peirone, M. Bruni and D. Wands, Constraints on the interacting vacuum–geodesic CDM scenario, Mon. Not. Roy. Astron. Soc. 488, 3423 (2019). arXiv:1902.10694
- [105] C. Li, X. Ren, M. Khurshudyan and Y.-F. Cai, Implications of the possible 21-cm line excess at cosmic dawn on dynamics of interacting dark energy, Phys. Lett. B

801, 135141 (2020). arXiv:1904.02458

- [106] W. Yang, S. Vagnozzi, E. Di Valentino, R.C. Nunes, S. Pan and D.F. Mota, Listening to the sound of dark sector interactions with gravitational wave standard sirens, J. Cosmol. Astropart. Phys. **1907**, 037 (2019). arXiv:1905.08286
- [107] R.R.A. Bachega, A.A. Costa, E. Abdalla and K.S.F. Fornazier, Forecasting the Interaction in Dark Matter-Dark Energy Models with Standard Sirens From the Einstein Telescope, J. Cosmol. Astropart. Phys. 2005, 021 (2020). arXiv:1906.08909
- [108] H.-L. Li, D.-Z. He, J.-F. Zhang and X. Zhang, Quantifying the impacts of future gravitational-wave data on constraining interacting dark energy, J. Cosmol. Astropart. Phys. 2006, 038 (2020). arXiv:1908.03098
- [109] U. Mukhopadhyay, A. Paul and D. Majumdar, Probing Pseudo Nambu Goldstone Boson Dark Energy Models with Dark Matter – Dark Energy Interaction, Eur. Phys. J. C 80, 904 (2020). arXiv:1909.03925
- [110] S. Carneiro, H.A. Borges, R. von Marttens, J.S. Alcaniz and W. Zimdahl, Unphysical properties in a class of interacting dark energy models, Eur. Phys. J. C 80, 1110 (2017). arXiv:1909.10336
- [111] R. Kase and S. Tsujikawa, Scalar-Field Dark Energy Nonminimally and Kinetically Coupled to Dark Matter, Phys. Rev. D 101, 063511 (2020). arXiv:1910.02699
- [112] X.-W. Liu, C. Heneka and L. Amendola, Constraining coupled quintessence with the 21cm signal, J. Cosmol. Astropart. Phys. 2005, 038 (2020). arXiv:1910.02763
- [113] R. Kase and S. Tsujikawa, Weak cosmic growth in coupled dark energy with a Lagrangian formulation, Phys. Lett. B 804, 135400 (2020). arXiv:1911.02179
- [114] F.N. Chamings, A. Avgoustidis, E.J. Copeland, A.M. Green and A. Pourtsidou, Understanding the suppression of structure formation from dark matter-dark energy momentum coupling, Phys. Rev. D 101, 043531 (2020). arXiv:1912.09858
- [115] V. Salvatelli, N. Said, M. Bruni, A. Melchiorri and D. Wands, Indications of a late-time interaction in the dark sector, Phys. Rev. Lett. **113**, 181301 (2014). arXiv:1406.7297
- [116] S. Kumar and R.C. Nunes, Probing the interaction between dark matter and dark energy in the presence of massive neutrinos, Phys. Rev. D 94, 123511 (2016). arXiv:1608.02454
- [117] D.-M. Xia and S. Wang, Constraining interacting dark energy models with latest cosmological observations, Mon. Not. Roy. Astron. Soc. 463, 952 (2016). arXiv:1608.04545
- [118] S. Kumar and R.C. Nunes, Echo of interactions in the dark sector, Phys. Rev. D 96, 103511 (2017). arXiv:1702.02143
- [119] R.-Y. Guo, Y.-H. Li, J.-F. Zhang, and X. Zhang, Weighing neutrinos in the scenario of vacuum energy interacting with cold dark matter: application of the parameterized post-Friedmann approach, J. Cosmol. Astropart. Phys. **1705**, 040 (2017). arXiv:1702.04189
- [120] E. Di Valentino, A. Melchiorri and O. Mena, Can interacting dark energy solve the H0 tension?, Phys. Rev. D 96, 043503 (2017). arXiv:1704.08342
- [121] W. Yang, S. Pan and D.F. Mota, Novel approach toward the large-scale stable interacting dark-energy models and their astronomical bounds, Phys. Rev. D 96, 123508 (2017). arXiv:1709.00006
- [122] L. Feng, J.-F. Zhang and X. Zhang, Search for sterile neutrinos in a universe of vacuum energy interacting with cold dark matter, Phys. Dark Univ. 23, 100261 (2019). arXiv:1712.03148
- [123] W. Yang, S. Pan, L. Xu and D.F. Mota, Effects of

anisotropic stress in interacting dark matter – dark energy scenarios, Mon. Not. Roy. Astron. Soc. **482**, 1858 (2019). arXiv:1804.08455

- [124] W. Yang, S. Pan, R. Herrera and S. Chakraborty, Largescale (in) stability analysis of an exactly solved coupled dark-energy model, Phys. Rev. D 98, 043517 (2018). arXiv:1808.01669
- [125] W. Yang, A. Mukherjee, E. Di Valentino and S. Pan, Interacting dark energy with time varying equation of state and the H0 tension, Phys. Rev. D 98, 123527 (2018). arXiv:1809.06883
- [126] H.-L. Li, L. Feng, J.-F. Zhang and X. Zhang, Models of vacuum energy interacting with cold dark matter: Constraints and comparison, Sci. China Phys. Mech. Astron. 62, 120411 (2019). arXiv:1812.00319
- [127] S. Kumar, R.C. Nunes and S.K. Yadav, Dark sector interaction: a remedy of the tensions between CMB and LSS data, Eur. Phys. J. C 79, 576 (2019). arXiv:1903.04865
- [128] S. Pan, W. Yang, C. Singha and E.N. Saridakis, Observational constraints on sign-changeable interaction models and alleviation of the H0 tension, Phys. Rev. D 100, 083539 (2019). arXiv:1903.10969
- [129] W. Yang, O. Mena, S. Pan and E. Di Valentino, Dark sectors with dynamical coupling, Phys. Rev. D 100, 083509 (2019). arXiv:1906.11697
- [130] S. Pan, W. Yang, E. Di Valentino, E.N. Saridakis and S. Chakraborty, Interacting scenarios with dynamical dark energy: Observational constraints and alleviation of the H0 tension, Phys. Rev. D 100, 103520 (2019). arXiv:1907.07540
- [131] M. Benetti, W. Miranda, H.A. Borges, C. Pigozzo, S. Carneiro and J.S. Alcaniz, Looking for interactions in the cosmological dark sector, J. Cosmol. Astropart. Phys. **1912**, 023 (2019). arXiv:1908.07213
- [132] W. Yang, S. Pan, R.C. Nunes and D.F. Mota, Dark calling Dark: Interaction in the dark sector in presence of neutrino properties after Planck CMB final release, J. Cosmol. Astropart. Phys. **2004**, 008 (2020). arXiv:1910.08821
- [133] E. Di Valentino, A. Melchiorri, O. Mena and S. Vagnozzi, Nonminimal dark sector physics and cosmological tensions, Phys. Rev. D 101, 063502 (2020). arXiv:1910.09853
- [134] A. Gomez-Valent, V. Pettorino and L. Amendola, Update on Coupled Dark Energy and the H0 tension, Phys. Rev. D 101, 123513 (2020). arXiv:2004.00610
- [135] M. Aljaf, D. Gregoris and M. Khurshudyan, Constraints on interacting dark energy models through cosmic chronometers and Gaussian process, Eur. Phys. J. C 81, 544 (2021). arXiv:2005.01891
- [136] E. Di Valentino, A. Melchiorri, O. Mena, and S. Vagnozzi, Interacting dark energy in the early 2020s: a promising solution to the H_0 and cosmic shear tensions, Phys. Dark Univ. **30**, 100666 (2020). arXiv:1908.04281
- [137] W. Yang, E. Di Valentino, O. Mena, S. Pan, and R.C. Nunes, All-inclusive interacting dark sector cosmologies, Phys. Rev. D 101, 083509 (2020). arXiv:2001.10852
- [138] M. Lucca and D.C. Hooper, Shedding light on Dark Matter-Dark Energy interactions, Phys. Rev. D, 102, 123502 (2020). arXiv:2002.06127
- [139] H.-L. Li, J.-F. Zhang, and X. Zhang, Constraints on neutrino mass in the scenario of vacuum energy interacting with cold dark matter after Planck 2018, Commun. Theor. Phys. 72, 125401 (2020). arXiv:2005.12041
- [140] L.-F. Wang, D.-Z. He, J.-F. Zhang, and X. Zhang, Constraints on interacting dark energy model from lensed quasars: Relieving the H_0 tension from 5.3σ to 1.7σ , arXiv:2102.09331

- [141] T.D. Kitching, L. Verde, A.F. Heavens, and R. Jimenez, Discrepancies between CFHTLenS cosmic shear and Planck: new physics or systematic effects?, Mon. Not. Roy. Astron. Soc. 459, 971 (2016). arXiv:1602.02960
- [142] Z. Sakr, S. Ilić, A. Blanchard, J. Bittar, and W. Farah, Cluster counts: Calibration issue or new physics?, Astron. Astrophys. **620**, A78 (2018). arXiv:1803.11170
- [143] V. Sahni and Y. Shtanov, Braneworld models of dark energy, J. Cosmol. Astropart. Phys. 0311, 014 (2003). arXiv:astro-ph/0202346
- [144] A. Lue and G.D. Starkman, How a brane cosmological constant can trick us into thinking that w < -1, J. Phys. Rev. D **70**, 101501 (2004). arXiv:astro-ph/0408246
- [145] L.P. Chimento, R.L., R. Maartens, and I. Quiros, Crossing the phantom divide without phantom matter, J. Cosmol. Astropart. Phys. 0609, 004 (2006). arXiv:astroph/0605450
- [146] R. Lazkoz, R. Maartens, and E. Majerotto, Observational constraints on phantom-like braneworld cosmologies, Phys. Rev. D 74, 083510 (2006). arXiv:astroph/0605701
- [147] M. Bouhmadi-Lopez and A. Ferrera, Crossing the cosmological constant line in a dilatonic brane-world model with and without curvature corrections, J. Cosmol. Astropart. Phys. 0810, 011 (2008). arXiv:0807.4678
- [148] R.C. Nunes and D. Pavon, Phantom behavior via cosmological creation of particles, Phys. Rev. D 91, 063526 (2015). arXiv:1503.04113
- [149] P.A.R. Ade *et al.* [Planck Collaboration], Planck 2015 results. XIII. Cosmological parameters, A&A **594**, A13 (2016). arXiv:1502.01589
- [150] N. Aghanim *et al.* [Planck Collaboration], Planck 2018 results. VIII. Gravitational lensing, A&A **641**, A8 (2020). arXiv:1807.06210
- [151] S. Alam *et al.*, The Completed SDSS-IV extended Baryon Oscillation Spectroscopic Survey: Cosmological Implications from two Decades of Spectroscopic Surveys at the Apache Point observatory, Phys. Rev. D 103, 083533 (2021). arXiv:2007.08991
- [152] M. Betoule *et al.*, Improved cosmological constraints from a joint analysis of the SDSS-II and SNLS supernova samples, A&A 568, A22 (2014). arXiv:1401.4064
- [153] F. Köhlinger *et al.*, KiDS-450: The tomographic weak lensing power spectrum and constraints on cosmological parameters, Mon. Not. Roy. Astron. Soc. **471**, 4412 (2017). arXiv:1706.02892
- [154] D. Blas, J. Lesgourgues, T. Tram, The Cosmic Linear Anisotropy Solving System (CLASS). Part II: Approximation schemes, J. Cosmol. Astropart. Phys. **1107**, 034 (2011). arXiv:1104.2933
- [155] B. Audren *et al.*, Conservative constraints on early cosmology with Monte Python, J. Cosmol. Astropart. Phys. **1302**, 001 (2013). arXiv:1210.7183
- [156] F. Feroz, M.P. Hobson, M. Bridges, MultiNest: an efficient and robust Bayesian inference tool for cosmology and particle physics, Mon. Not. Roy. Astron. Soc. 398, 1601 (2009). arXiv:0809.3437
- [157] J. Buchner et al., X-ray spectral modelling of the AGN obscuring region in the CDFS: Bayesian model selection and catalogue, A&A 564, A125 (2014). arXiv:1402.0004
- [158] R.E. Kass, A.E. Raftery, Bayes Factors, J. Am. Statist. Assoc. 90, 773 (1995).
- [159] O. Akarsu, S. Kumar, S. Sharma, and L. Tedesco, Constraints on Bianchi type-I spacetime extension of the standard ACDM model, Phys. Rev. D, 100, 023532 (2019). arXiv:1905.06949
- [160] D. Camarena and V. Marra, On the use of the local prior on the absolute magnitude of Type Ia supernovae in cosmological inference, Mon. Not. Roy. Astron. Soc.

504, 5164 (2021). arXiv:2101.08641

- [161] G. Efstathiou, To H_0 or not to H_0 ?, Mon. Not. Roy. Astron. Soc. **505**, 3866 (2021). arXiv:2103.08723
- [162] R. von Marttens, J.E. Gonzalez, J. Alcaniz, V. Marra, L. Casarini, A model-independent reconstruction of dark sector interactions, arXiv:arXiv:2011.10846
- [163] A. Bonilla, S. Kumar, R.C. Nunes and S. Pan, Reconstruction of the dark sectors' interaction: A modelindependent inference and forecast from GW standard sirens, arXiv:2102.06149
- [164] A. Bonilla, S. Kumar and R.C. Nunes, Measurements of H_0 and reconstruction of the dark energy properties from a model-independent joint analysis, Eur. Phys. J.

C 81, 127 (2021). arXiv:2011.07140

- [165] E. Di Valentino *et al.*, Cosmology Intertwined I: Perspectives for the Next Decade, Astropart. Phys. **131**, 102606 (2021). arXiv:2008.11283
- [166] E. Di Valentino *et al.*, Cosmology Intertwined II: The Hubble Constant Tension, Astropart. Phys. **131**, 102605 (2021). arXiv:2008.11284
- [167] E. Di Valentino *et al.*, Cosmology Intertwined III: $f\sigma_8$ and S_8 , Astropart. Phys. **131**, 102604 (2021). arXiv:2008.11285.
- [168] E. Di Valentino *et al.*, Cosmology Intertwined IV: The Age of the Universe and its Curvature, Astropart. Phys. 131, 102607 (2021). arXiv:2008.11286.