Synthesis of new high-entropy alloy-type Nb₃ (Al, Sn, Ge, Ga, Si) superconductors

Aichi Yamashita¹, Tatsuma D. Matsuda¹, Yoshikazu Mizuguchi^{1, *}

1. Department of Physics, Tokyo Metropolitan University, 1-1, Minami-osawa, Hachioji, 192-0397.

*Corresponding author: Yoshikazu Mizuguchi.

E-mail: mizugu@tmu.ac.jp

Abstract

Studies on high-entropy alloy (HEA) superconductors have recently been increasing, particularly in the fields of materials science and condensed matter physics. To contribute to research on new HEA-type superconductors, in our study we synthesized polycrystalline samples of A15-type superconductors of Nb₃Al_{0.2}Sn_{0.2}Ge_{0.2}Ga_{0.2}Si_{0.2} (#1) and Nb₃Al_{0.3}Sn_{0.3}Ge_{0.2}Ga_{0.1}Si_{0.1} (#2) with an HEA-type site by arc melting. Elemental and structural analyses revealed that the compositions of the obtained samples satisfied the HEA state criteria. Superconducting transitions were observed at 9.0 and 11.0 K for #1 and #2, respectively, in the temperature dependence of magnetization and electrical resistivity. Specific heat measurements revealed that the Sommerfeld coefficient, Debye temperature, and $\Delta C/\gamma T_c$ for the obtained samples were close to those reported for conventional Nb₃Sn family superconductors.

Keywords: high-entropy alloy; new superconductor; A15-type superconductor

Highlights

•New high-entropy alloy (HEA)-type Nb₃M superconductors (M: Al, Sn, Ge, Ga, Si) were synthesized.

•A superconducting transition was observed for Nb₃Al_{0.3}Sn_{0.3}Ge_{0.2}Ga_{0.1}Si_{0.1} at 11.0 K.

• The HEA state at the M site of Nb₃M resulted in a lower T_c .

1. Introduction

High-entropy alloys (HEAs) are typically defined as alloys containing at least five elements with concentrations between 5 and 35 at. % [1, 2], resulting in high configurational mixing entropy (ΔS_{mix}), defined as $\Delta S_{mix} = -R\Sigma_i c_i \ln c_i$, where c_i and R are the compositional ratio and the gas constants, respectively [2]. HEAs have recently attracted much attention in the fields of materials science and engineering because of their tunable properties as structural materials, such as excellent mechanical performance under extreme conditions [1, 2]. As HEA superconductors, simple alloys with bcc, α -Mn, CsCl, and hcp crystal structures have mainly been studied so far [3–14]. Among these, Ta_{0.34}Nb_{0.33}Hf_{0.08}Zr_{0.14}Ti_{0.11} with a superconducting transition temperature (T_c) of 7.3 K, exhibits robustness in the superconductors can be applied under extreme conditions and the study of HEA superconductors can be accelerated.

Thus far, we have extended the concept of HEA to compounds [15–22], wherein one of the crystallographic sites is high-entropy alloyed. Recently, we reported layered superconductors with HEA-type crystallographic sites: HEA-type cuprate *RE*123 (RE: rare earth elements) and $REO_{0.5}F_{0.5}BiS_2$ with a HEA-type rare earth (RE) site [15–17]. In a RE123-type cuprate, no degradation of T_c was confirmed by increasing ΔS_{mix} [15]. In addition, the emergence of bulk superconductivity has been observed in HEA-type $REO_{0.5}F_{0.5}BiS_2$ [16, 17]. Notably, crystal structural analysis revealed suppression of the local structural disorder, which corresponds to the improvement of the bulk nature of superconductivity in this system, with an increase in ΔS_{mix} [17]. Based on these findings, the HEA effects in layered superconductors seem to work positively or at least less negatively. To investigate the effect of HEA on non-layered compounds, we also investigated NaCl-type metal chalcogenide

superconductors with high ΔS_{mix} [20–22]. For instance, an HEA-type AgInSnPbBiTe₅ superconductor with $T_c = 2.6$ K was reported. In contrast to layered systems, NaCl-type HEA tellurides exhibited lower T_c than low-entropy tellurides [21]. These results suggest that the effects of HEAs on the superconducting properties of compounds depend on their crystal structure and dimensionality.

To further investigate the effects of HEAs on superconducting properties, we focused on A15type Nb₃M (M: A1, Sn, Ge, Ga, Si) compounds, which have a relatively high T_c (above 18 K) and upper critical fields ($H_{c2}(0)$) of approximately 30 T [23–33]. They are well known as practical materials for superconducting magnets higher than 10 T [33]. In this paper, we report on the syntheses and properties of new HEA-type Nb₃M superconductors, wherein the composition at the M site satisfies the compositional criterion of the HEA and achieves ΔS_{mix} above 1.5R.

2. Experimental details

Polycrystalline samples of Nb₃Al_{0.2}Sn_{0.2}Ge_{0.2}Ga_{0.2}Si_{0.2} (#1) and Nb₃Al_{0.3}Sn_{0.3}Ge_{0.2}Ga_{0.1}Si_{0.1} (#2) were synthesized by arc melting in an Ar atmosphere. Pure metal powders of Nb (99.9%), Al (99.9%), Sn (99.9%), Ge (99.99%), and Si (99.999%) were mixed with the above-mentioned composition and pelletized. Metal pellets and pure Ga (99.9999%) grains were used as starting materials for the arc melting process. Arc melting was repeated after turning the sample three times to ensure homogenization of the sample. The obtained samples were characterized using energydispersive X-ray fluorescence (XRF) analysis on a JSX-1000S instrument (JEOL). The phase purity and crystal structure were examined through X-ray diffraction (XRD) with Cu-Kα radiation on a Miniflex-600 (RIGAKU) equipped with a high-resolution semiconductor detector D/tex-Ultra. The obtained XRD patterns were refined using the Rietveld method and RIETAN-FP [34]. A schematic image of the refined crystal structure was produced using VESTA [35]. To investigate the superconducting properties of the samples, magnetization was measured using a superconducting quantum interference device (SQUID) on a magnetic property measurement System-3 (MPMS-3, Quantum Design). The temperature dependence of magnetization was measured after zero-field cooling (ZFC) and field cooling (FC). The magnetic field dependence of magnetization was measured from -7 to 7 T at 2.0 and 4.2 K. Temperature dependence of electrical resistivity under magnetic fields up to 9 T was measured using a physical property measurement system (PPMS, Quantum Design) via a conventional four-probe method. The temperature dependence of specific heat was measured by a PPMS using a relaxation method under various fields of 0, 2, 6, and 9 T.

3. Results and discussion

The powder XRD of Nb3Al0.2Sn0.2Ge0.2Ga0.2Si0.2 (#1) patterns and Nb₃Al_{0.3}Sn_{0.3}Ge_{0.2}Ga_{0.1}Si_{0.1} (#2) are shown in Figure 1. The XRD peaks of the major phase can be indexed using the cubic Cr₃Si-type ($Pm\bar{3}m$) model. The lattice constant was estimated using Rietveld refinement and is plotted in Table 1. A schematic image of the refined crystal structure of sample #2 is shown in the inset of Figure 1. Impurity phases of Nb₅Si₃ were detected at 8.5% and 4.5% for samples #1 and #2, respectively. Nb₅Si₃ is non-superconducting at T > 1 K. The compositions of #1 and #2 were estimated to be $Nb_{3.182}(Al_{0.131}Sn_{0.172}Ge_{0.213}Ga_{0.175}Si_{0.128})$ and Nb3 242 $(Al_{0.170}Sn_{0.228}Ge_{0.220}Ga_{0.069}Si_{0.071})$ by XRF measurements. The calculated ΔS_{mix} for M site was 1.59R and 1.50R for #1 and #2, respectively. Note that, we assumed the total molar ratio of M (M = Al, Sn, Ge, Ga, Si) site is 1.0.

Figures 2(a) and 2(b) show the temperature dependences of magnetization for #1 and #2 that were measured after ZFC and FC at a magnetic field of 10 Oe. Large diamagnetic signals corresponding to the appearance of superconductivity are observed below 9.0 and 11.0 K for #1 and #2, respectively. The estimated shielding volume fraction from the ZFC values at 2.0 K exceeded 100% shielding. A typical *M*-*H* loop was observed for samples #1 and #2 at 2.0 K. The ΔM at each magnetic field, which is related to the critical current density (J_c), for #2 is slightly larger than that for #1.

Figure 3(a) shows the temperature dependence of the electrical resistivity (ρ) for #1 and #2. The temperature dependences of ρ for #1 and #2 exhibited metallic behaviors with a very small residual resistivity ratio ($RRR = \rho_{300K}/\rho_{13K}$) of approximately 1.2 for both samples, which is often observed in conventional HEA superconductors [3–5, 20–22]. Compared to the superconducting transition of sample #1, sample #2 exhibited a broader transition. The transition width (ΔT_c) of #1 and #2 is estimated as 0.14 and 0.75 K, respectively.

Figures 3(b) and 3(c) show the temperature dependence of resistivity under various magnetic fields (H = 0, 1, 2, 3, 5, 7, and 9 T) near the superconducting transition. The resistivity began to decrease at 9.0 and 11.0 K, which corresponds to the onset temperature (T_c^{onset}), and it reached zero at 8.8 and 9.2 K (T_c^{zero}) for #1 and #2 under 0 T. T_c decreased with an increase in magnetic field. Figure 3(d) shows the magnetic field-temperature phase diagrams for #1 and #2. To obtain the upper critical field H_{c2} (T = 0 K), the resistive midpoints (T_c^{ρ}) are plotted in Figure 3 (d). The H_{c2} is estimated as 10.4 and 13.3 T for #1 and #2, using the Werthamer-Helfand-Hohenberg (WHH) model of H_{c2} (T = 0 K) = $-0.69 T_c^* (dH_{c2}/dT)_{T=T_c}$ [36], which is used for superconductors in a dirty limit. To confirm the bulk nature of the observed superconductivity, the specific heat was measured for samples #1 and #2. The temperature dependence of the specific heat under various magnetic fields (H = 0, 2, 3, 6, and 9T) is summarized in Figures 4(a) and 4(b). A clear jump was observed below 11 K under 0 T, and the transition temperature shifted to a lower temperature with an increase in the magnetic field. Although a small jump still exists at 9 T in sample #2, which is the highest limit of the magnetic field of our PPMS, we used the data above the jump temperature under 9 T to estimate the Sommerfeld coefficient (γ) and the coefficient for the lattice specific heat contribution (β). The estimated γ and β were 18.9 and 0.16 for #1, and 19.3 mJ/mol K² and 0.19 mJ/mol K² for #2, respectively. The Debye temperature (θ_D) was estimated to be 365 K for #1 and 348 K for #2, which is close to those reported for the conventional (pure) Nb₃M system [30–32]. Figure 4(b) shows the electronic contributions of the specific heat (C_{el}) , which was calculated by subtracting the phonon contributions from the total specific heat. The clear jump in C_{el}/T and the decrease in C_{el}/T at low temperatures suggest that both samples are bulk superconductors. Interestingly, the superconducting transition observed from Cel was relatively broad compared to pure Nb₃M systems [23, 24, 27]. A broad transition was also observed in an HEA-type Co_{0.2}Ni_{0.1}Cu_{0.1}Rh_{0.3}Ir_{0.3}Zr₂ superconductor [19]. Therefore, the commonality in the broad specific heat jump at T_c may indicate the possibility of a universal phenomenon for HEA-type superconductors. The nature of the broad transition may imply a semi-continuous evolution of the superconducting gap caused by the HEA effects. To reveal the origin of this phenomenon, further information from the specific heat analyses by functional parameter fitting or experiments, which can directly observe the superconducting gap structure, such as scanning tunneling microscopy (STM), is required. Although the origin of the broad transition is unclear, the present data are sufficient to confirm the emergence of bulk superconductivity in these samples. Compared to the broader specific heat transition of #2, #1 exhibited a sharper transition. This is consistent with the sharp transition of resistivity and magnetization in sample #1 compared to those of #2. From the temperature dependences of C_{el}/T , $\Delta C_{sc}/\gamma T_c$ was estimated as 1.64 for #1 and 1.67 for #2. Because the $\Delta C_{sc}/\gamma T_c$ values are slightly greater than $\Delta C_{sc}/\gamma T_c = 1.43$, which is expected from conventional weak-coupling pairing [37], the present samples would be strong-coupling superconductors similar to the pure Nb₃M samples.

Here, we discuss the effect of HEA on the superconducting states of the obtained samples. The present T_{c} s are approximately half for those of the pure Nb₃M samples [30–32, 38]. The large decade of the T_{c} s for the present samples can be related to the introduction of the short-range disorder of atomic ordering due to the HEA effect. There are two scenarios for the decrease in T_{c} caused by the disorder. The first scenario is the decrease in the electronic density of state [38–41] and the second is the increase in Coulomb interaction due to electron localization [38, 42]. Considering the smaller γ values of the present sample than those for pure Nb₃M (Table 1), the reduction in the electronic density of state can explain the obtained results. In addition, considering the highly disordered (alloyed) situation for the present samples, we consider that the second scenario is also reasonable. In the second scenario, it is known that T_{c} decreases with increasing Coulomb interaction due to electron localization in a sample with an electrical resistivity of 40 µ Ω cm or higher [28, 36], that is, a sample having a large amount of disorder due to defects, impurities, or alloying. This is consistent with the resistivity values of approximately 150 µ Ω cm for samples #1 and #2. For previously reported conventional alloying superconductors such as HEA superconductors [3–6], the decrease in T_c is not remarkable because of the disorder due to the long coherence length. In contrast, when the superconductors have a short coherence length such as Nb₃M, disorder, which potentially causes nanoscale phase separation and/or the formation of nanoscale domains, the superconducting pairing may be affected and hence result in a decrease in T_c .

4. Conclusions

Herein, we have reported the synthesis and superconducting properties of new HEA-type superconductors, Nb₃Al_{0.2}Sn_{0.2}Ge_{0.2}Ga_{0.2}Si_{0.2} and Nb₃Al_{0.3}Sn_{0.3}Ge_{0.2}Ga_{0.1}Si_{0.1}. Polycrystalline samples were prepared using pure metals via arc melting. The composition of the obtained samples satisfied the definition of HEA. Superconducting transitions were observed at 9.0 and 11.0 K for #1 and #2, respectively, through magnetization, electrical resistivity, and specific heat measurements. From the resistivity measurement under magnetic fields, the upper critical fields $H_{c2}(0)$ were estimated as 10.4 and 13.3 T. The bulk nature of superconductivity was confirmed from the specific heat jump at T_c . Although the estimated Sommerfeld coefficient was slightly lower than that for pure Nb₃M, the Debye temperature and $\Delta C/\gamma T_c$ were close to those reported for pure Nb₃M. Even though the observed T_c was almost half of that for pure Nb₃M, the discovery of superconductivity in HEA-type Nb₃M provides an additional pathway for exploring novel HEA-type superconductors and investigations on the relationship between the HEA effect and superconductivity in highly disordered compounds.

Declaration of competing interests

The authors declare that they have no known competing financial interests or personal relationships that could have appeared to influence the work reported in this paper.

Acknowledgments

The authors thank M. Yamashita, M. Katsuno, Y. Goto, and O. Miura for their assistance. This work was partly supported by JSPS-KAKENHI (Grant Nos. 18KK0076) and Tokyo Metropolitan Government Advanced Research (H31-1).

References

- [1] J. W. Yeh, S. K. Chen, S. J. Lin, J. Y. Gan, T. S. Chin, T. T. Shun, et al., Nanostructured High-Entropy Alloys with Multiple Principal Elements: Novel Alloy Design Concepts and Outcomes, Adv. Eng. Mater., 6 (2004) 299-303.
- [2] M. H. Tsai and J. W. Yeh, High-Entropy Alloys: A Critical Review, Mater. Res. Lett. 2, (2014) 107.
- [3] P. Koželj, S. Vrtnik, A. Jelen, S. Jazbec, Z. Jagličić, S. Maiti, et al., Discovery of a Superconducting High-Entropy Alloy, Phys. Rev. Lett. 113, (2014) 107001.
- [4] J. Guo, H. Wang, F. von Rohr, Z. Wang, S. Cai, Y. Zhou, et al., Robust zero resistance in a superconducting high-entropy alloy at pressures up to 190 GPa, Proc. Natl. Acad. Sci. USA, 114, (2017) 13144.
- [5] F. O. von Rohr and R. J. Cava, Isoelectronic substitutions and aluminium alloying in the Ta-Nb-Hf-Zr-Ti high-entropy alloy superconductor, Phys. Rev. Mater., 2, (2018) 034801.
- [6] K. Y. Wu, S. K. Chen, and J. M. Wu, Superconducting in equal molar NbTaTiZr-based high-entropy alloys, Nat. Sci. J., **10**, (2018) 110.
- [7] S. Liling and R. J. Cava, High-entropy alloy superconductors: Status, opportunities, and challenges, Phys. Rev. Mater., 3, (2019) 090301.
- [8] S. Vrtnik, P. Koželj, A. Meden, S. Maiti, W. Steurer, M. Feuerbacher, J. Dolinšek, Superconductivity in thermally annealed Ta-Nb-Hf-Zr-Ti high-entropy alloys, J. Alloys Compd. 695, (2017) 3530-3540.
- [9] S. Marik, K. Motla, M. Varghese, K. P. Sajilesh, D. Singh, Y. Breard, et al., Superconductivity in a new hexagonal high-entropy alloy, Phys. Rev. Mater., 3, (2019) 060602.

- [10] N. Ishizu and J. Kitagawa, New high-entropy alloy superconductor Hf₂₁Nb₂₅Ti₁₅V₁₅Zr₂₄, Results in Phys., **13**, (2019) 102275.
- [11] Y. Yuan, Wu Y, Luo H, Wang Z, Liang X, Yang Z, Wang H, Liu X and Lu Z, Superconducting Ti₁₅Zr₁₅Nb₃₅Ta₃₅ High-Entropy Alloy with Intermediate Electron-Phonon Coupling, Front. Mater., 5, (2018) 72.
- [12] K. Stolze, F. A. Cevallos, T. Kong, and R. J. Cava, High-entropy alloy superconductors on an α-Mn lattice, J. Mater. Chem. C, 6, (2018) 10441.
- [13] K. Stolze, J. Tao, F. O. von Rohr, T. Kong, and R. J. Cava, High-entropy alloy superconductors on an α-Mn lattice, Chem. Mater. **30**, (2018) 906.
- [14] J. Kitagawa, S. Hamamoto and N. Ishizu, Cutting Edge of High-Entropy Alloy Superconductors from the Perspective of Materials Research, Metals, 10, (2020) 1078.
- [15] Y. Shukunami, A. Yamashita, Y. Goto, Y. Mizuguchi, Synthesis of RE123 high-T_c superconductors with a high-entropy-alloy-type RE site, Physica C, 572, (2020) 1353623.
- [16] R. Sogabe, Y. Goto, Y. Mizuguchi, Superconductivity in REO0.5F0.5BiS2 with high-entropyalloy-type blocking layers, Appl. Phys. Express, 11, (2018) 053102.
- [17] R. Sogabe, Y. Goto, T. Abe, C. Moriyoshi, Y. Kuroiwa, A. Miura, K. Tadanaga, Y. Mizuguchi, Improvement of superconducting properties by high mixing entropy at blocking layers in BiS₂based superconductor REO_{0.5}F_{0.5}BiS₂, Solid State Commun., **295**, (2019) 43.
- [18] Md. R. Kasem, A. Yamashita, Y. Goto, T. D. Matsuda, Y. Mizuguchi, Synthesis of high-entropyalloy-type superconductors (Fe,Co,Ni,Rh,Ir)Zr₂ with tunable transition temperature, arXiv:2011.05590.
- [19] Y. Mizuguchi, Md. R. Kasem, T. D. Matsuda, Superconductivity in CuAl₂-type Co_{0.2}Ni_{0.1}Cu_{0.1}Rh_{0.3}Ir_{0.3}Zr₂ with a high-entropy-alloy transition metal site, arXiv:2009.07548.
- [20] Y. Mizuguchi, Superconductivity in High-Entropy-Alloy Telluride AgInSnPbBiTe₅, J. Phys. Soc. Jpn., 88, (2019) 124708.
- [21] Md. R. Kasem, K. Hoshi, R. Jha, M. Katsuno, A. Yamashita, Y. Goto, T. D. Matsuda, Y. Aoki, Y.

Mizuguchi, Superconducting properties of high-entropy-alloy tellurides M-Te (M: Ag, In, Cd, Sn, Sb, Pb, Bi) with a NaCl-type structure, Appl. Phys. Express, **13**, (2020) 033001.

- [22] A. Yamashita, R. Jha, Y. Goto, T. D. Matsuda, Yuji Aoki and Y. Mizuguchi, An efficient way of increasing the total entropy of mixing in high-entropy-alloy compounds: a case of NaCl-type (Ag,In,Pb,Bi)Te_{1-x}Se_x (x = 0.0, 0.25, 0.5) superconductors, Dalton Trans., 49, (2020) 9118-9122.
- [23] M. N. Khlopkin, The specific heat of Nb₃Sn in magnetic fields up to 19 T, Zh. Eksp. Teor. Fiz.,90, (1986) 286-293.
- [24] G. R. Stewart, Bart Olinger, and L. R. Newkirk, Specific heat of A-15 Nb₃Si produced by explosive compression, Solid State Commun., **39** (1981) 5-9.
- [25] Bart Olinger and L. R. Newkirk, Bulk A15, high T_c Nb₃Si synthesized by shock compression, Solid State Commun., **37** (1981) 613-617.
- [26] A. Junod, J. L. Jorda1 and J. Muller, Specific Heat of Nb₃Al Analyzed in the Eliashberg Formalism, Jpn. J. Appl. Phys., 26, (1987) 911.
- [27] A. Junod, J. L. Jorda, M. Pelizzone, and J. Muller, Specific heat and magnetic susceptibility of nearly stoichiometric and homogeneous Nb₃Al, Phys. Rev. B, 29, (1984) 1189-1198.
- [28] A. Godeke, A review of the properties of Nb₃Sn and their variation with A15 composition, morphology and strain state, Supercond. Sci. Technol., 19, (2006) 68-80.
- [29] A. Junod, T. Jarlborg, and J. Muller, Heat-capacity analysis of a large number of A15-type compounds, Phys. Rev. B, 27, (1983) 1568.
- [30] H. B. Radousky, T. Jarlborg, G. S. Knapp, and A. J. Freeman, Assessment of theoretical determinations of the electron-phonon coupling parameter λ in metals and intermetallic compounds, Phys. Rev. B, **26**, (1982) 1208.
- [31] G. R. Stewart, Superconductivity in the A15 structure, Physica C: Superconductivity and its Applications, **514**, (2015) 28-35.
- [32] S. Foner, E. J. McNiff Jr., Upper critical fields of cubic and tetragonal single crystal and

polycrystalline Nb3Sn in DC fields to 30 tesla, Solid State Commun., 39, (1981) 959-964.

- [33] J. J. Neumeier, W. J. Nellis, M. B. Maple, M. S. Torikachvili, K. N. Yang, J. M. Ferreira, et al., Metastable A15 phase Nb₃Si synthesized by high dynamic pressure, International Journal of High Pressure Research, 1, (1989) 267-289.
- [34] Izumi, F. & Momma, K. Three-dimensional visualization in powder diffraction. Solid State Phenom. 130, (2007) 15-20.
- [35] Momma, K. & Izumi, F., VESTA: a three-dimensional visualization system for electronic and structural analysis. J. Appl. Crystallogr., 41, (2008) 653-658.
- [36] N. R. Werthamer, E. Helfand, P. C. Hohemberg, Temperature and Purity Dependence of the Superconducting Critical Field, H_{c2}. III. Electron Spin and Spin-Orbit Effects, Phys. Rev., 147, (1966) 295.
- [37] J. Bardeen, L. Cooper, J. R. Schrieffer, Theory of Superconductivity, Phys. Rev., **108**, (1957) 1175-1204.
- [38] H. Ihara, K. Togano, "Superconducting material" [Translated from Japanese.], University of Tokyo Press, (1987), pp.129-144, 19.
- [39] P. W. Anderson, K. A. Muttalib, and T. V. Ramakrishnan, Theory of the "universal" degradation of T_c in high-temperature superconductors, Phys. Rev., 28, (1957) 117-120.
- [40] B. M. Klein, L. L. Boyer, D. A. Papaconstantopoulos, and L. F. Mattheiss, Self-consistent augmented-plane-wave electronic-structure calculations for the A15 compounds V₃X and Nb₃X, X=Al, Ga, Si, Ge, and Sn, Phys. Rev., 18, (1978) 6411-6438.
- [41] W. Weber, Electronic structure of tetragonal Nb₃Sn, Phys. Rev., 25, (1982) 2270-2284.
- [42] L. F. Mattheiss, and W. Weber, Electronic structure of cubic V₃Si and Nb₃Sn, Phys. Rev., 25, (1982) 2248-2269.

Sample	$\Delta S_{ m mix}/R$	a (Å)	γ (mJ/mol K ²)	<i>Т</i> с (К)	H _{c2(0)} (T)	<i>Θ</i> _D (K)	Δ <i>C</i> /γ*Tc	Ref.
Nb3(Al0.2Sn0.2Ge0.2Ga0.2Si0.2)	1.59	5.183	18.9	9.0	10.4	364.8	1.64	This work
Nb3(Al0.3Sn0.3Ge0.2Ga0.1Si0.1)	1.50	5.192	19.3	11.0	13.3	347.7	1.67	This work
Nb3Al	-	5.180	34.9~45.0	18.0	33.0	296	1.59~2.78	26,27,30, 31,38
Nb3Sn	-	5.289	35~52.4	18.0	29.0	208~290	1.30~1.7	30,31,38
Nb3Ge	-	5.125	30.3	21.8~23.9	38.0	302	1.64	30,31,38
Nb3Ga	-	5.171	46	19.8~20.2	34.1~35	280	1.7~1.74	31,33,38
Nb3Si	-	5.09	24~66.4	17.4~18.0	14.1~15.5	310~352	1.7	24,31,33, 38

Table 1. Parameters for these present samples and selected A15s with Tc above 17 K. Chemical

composition, configurational mixing entropy ($\Delta S_{mix}/R$), lattice constant (*a*), electronic specific heat coefficient (γ), transition temperature (T_c), upper critical fields ($H_{c2(0)}$), Debye temperature (Θ_D), and electron-phonon interaction ($\Delta C/\gamma^*T_c$) of A15-type superconductors.

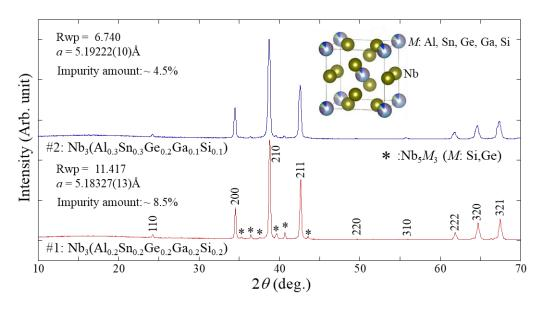


Fig. 1 X-ray diffraction (XRD) patterns for the obtained samples #1 and #2. Inset shows a schematic image of A15-type Nb₃M (M = Al, Sn, Ge, Ga, Si).

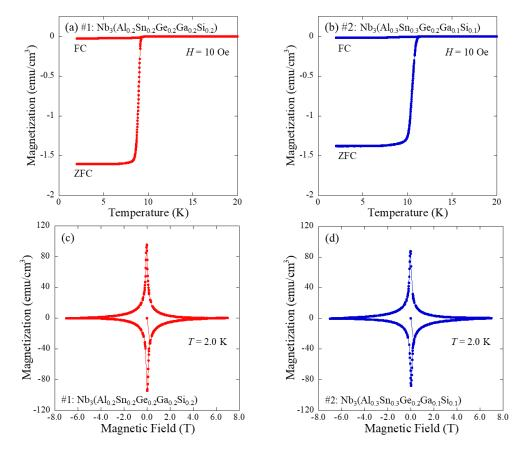


Fig. 2 Temperature dependences of magnetization for samples #1 and #2 (a, b) and *M*-*H*- loop at 2.0 K (c, d).

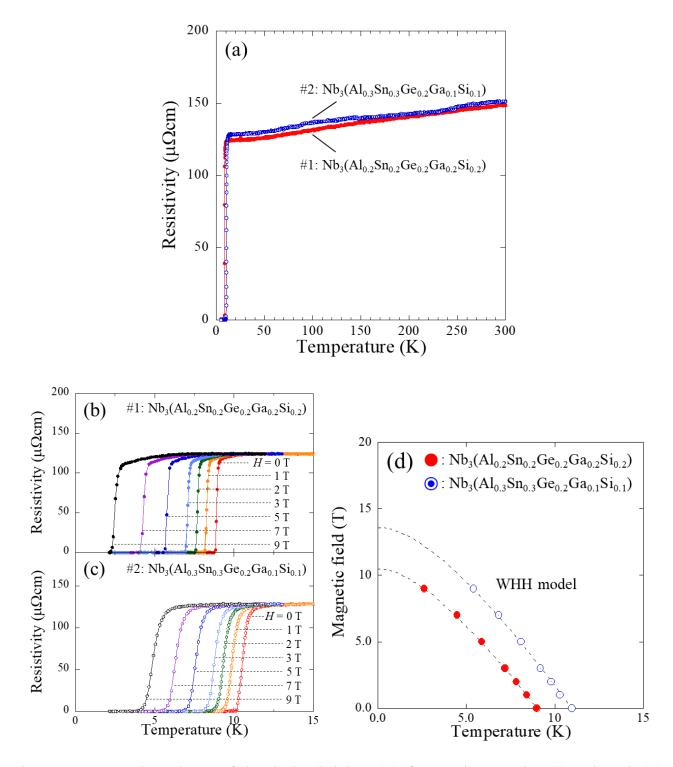


Fig. 3 Temperature dependences of electrical resistivity $[\rho(T)]$ for samples #1 and #2 (a). Enlarged $\rho(T)$ to 0 K for samples #1 and #2 under the magnetic fields of 0-9 T (b, c). Temperature dependence of H_{c2} for #1 and #2 where T_c was estimated as the temperature at the resistive midpoint (T_c^{ρ}) (d). The dashed lines are the Werthamer-Helfand-Hohenberg (WHH) fitting results.

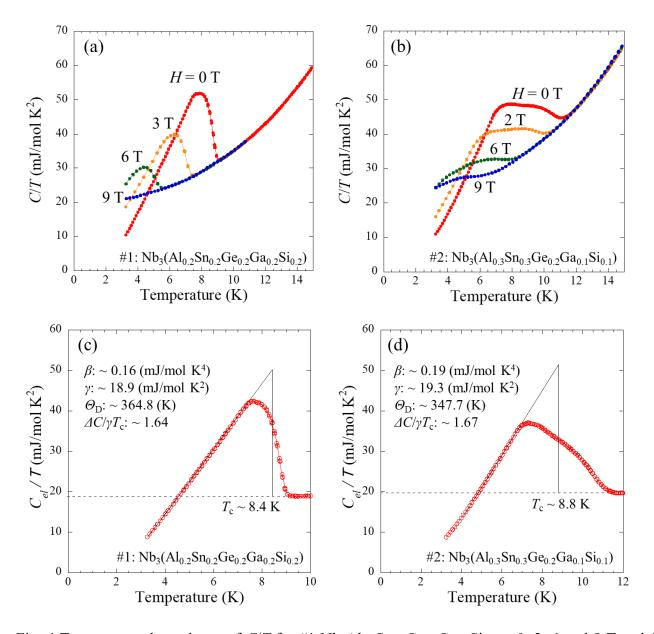


Fig. 4 Temperature dependence of C/T for #1 Nb₂Al_{0.2}Sn_{0.2}Ge_{0.2}Ga_{0.2}Si_{0.2} at 0, 3, 6 and 9 T and #2 Nb₃Al_{0.3}Sn_{0.3}Ge_{0.2}Ga_{0.1}Si_{0.1} at 0, 2, 6 and 9 T (a, b). Temperature dependence of electronic specific heat C_{el}/T for #1 and #2 at 0 T (c, d).