Axion-matter coupling in multiferroics

Henrik S. Røising,^{1,*} Benjo Fraser,¹ Sinéad M. Griffin,^{2,3} Sumanta Bandyopadhyay,¹ Aditi Mahabir,⁴ Sang-Wook Cheong,⁵ and Alexander V. Balatsky^{1,6,†}

¹Nordita, KTH Royal Institute of Technology and Stockholm University,

Hannes Alfvéns väg 12, SE-106 91 Stockholm, Sweden

²Materials Sciences Division, Lawrence Berkeley National Laboratory, Berkeley, California 94720, USA

³Molecular Foundry, Lawrence Berkeley National Laboratory, Berkeley, CA 94720, USA

⁴Department of Physics, University of Connecticut, Storrs, Connecticut 06269, USA

⁵Rutgers Center for Emergent Materials and Department of Physics and Astronomy,

Rutgers University, Piscataway, New Jersey 08854, USA

⁶Department of Physics, University of Connecticut, Storrs, CT 06269, USA

(Dated: February 20, 2022)

Multiferroics (MFs) are materials with two or more ferroic orders, like spontaneous ferroelectric and ferromagnetic polarizations. Such materials can exhibit a magnetoelectric effect whereby magnetic and ferroelectric polarizations couple linearly, reminiscent of, but not identical to the electromagnetic $E \cdot B$ axion coupling. Here we point out a possible mechanism in which an external dark matter axion field couples linearly to ferroic orders in these materials without external applied fields. We find the magnetic response to be linear in the axion-electron coupling. At temperatures close to the ferromagnetic transition fluctuations can lead to an enhancement of the axion-induced magnetic response. Relevant material candidates such as the Lu-Sc hexaferrite family are discussed.

I. INTRODUCTION

Dark matter (DM) is believed to comprise over three quarters of the universe's mass-density, yet so far it eludes detection in spite of the intensive search using numerous detection schemes [1]. One possible explanation is that the DM particles are too light to strongly scatter off nuclei and electron-based detection schemes currently proposed, motivating the need for new ideas to explore the sub-GeV range of DM masses. In this regard, the $\mathcal{O}(\text{meV})$ axion, a pseudoscalar boson introduced to solve the strong charge-parity problem in quantum chromodynamics [2–5], offers a particularly well-motivated DM candidate [6–10].

A new avenue to DM detection is offered by quantum materials [11] in which the energy scales of the excitations coincide with the requirements for lower-mass DM detection. Moreover, quantum materials possess entangled collective degrees of freedom that allow for an enhanced coupling to axions. Traditionally, the majority of axion detection proposals have focused on exploiting the axion-photon coupling in cavities or plasma haloscopes using strong external fields [12–22]. More recently, axion physics has been increasingly discussed in the condensed matter context [23–26] primarily in analogy to axion electrodynamics in topological insulators [27–31], but also in terms of particle axion detection via resonant coupling to quasiparticles [32, 33]. In most of the existing proposals, the detection scheme uses DM particle absorption to induce single particle excitations in the sensor material, e.g., the particle-hole excitations in a small gap material.

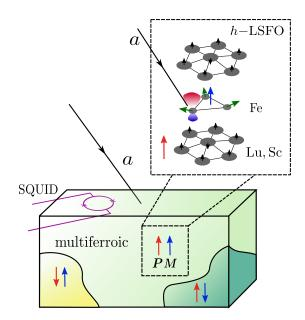


FIG. 1. An incident axion a couples to multiferroic orders via the electron spin and momentum below the Curie temperature. Close to the onset of ferromagnetism, softness in the magnetization makes the system susceptible to the axion coupling. The magnetic material response is imagined sensed by a sensitive magnetometer such as a superconducting quantum interference device (SQUID). The inset shows a sketch of the A_2 phase of multiferroic $Lu_{1-x}Sc_xFeO_3$ (h-LSFO) [34].

An alternative approach is to detect DM by their coupling to collective modes of the quantum material. With the rapid progression of the field of axion electrodynamics, we anticipate more such proposals for axion sensing schemes will be explored.

Here we explore multiferroics (MFs) as a platform for

^{*} henrik.roising@su.se

[†] balatsky@hotmail.com

DM detection using materials with parallel ferroic orders $P \parallel M$ as an "impedance matched" medium to interact with axion DM. Here, P(M) is the electric (magnetic) polarization vector. Multiferroics with $P \parallel M$ act as the "condensate" axion field seen by an arriving external axion. The external axion field linearly couples to the polarization fields and both changes net magnetization and excites the collective modes of the MF. The mechanism for DM detection proposed here is qualitatively different from existing schemes in the sense that the axion DM affects the magnetization—a macroscopic observable—by modifying the parameters that control the macroscopic state. As such, the proposed method of detection is similar to the transition-edge sensors, except that our sensor (the multiferroic sample) remains in a macroscopically ordered state before and after interaction with DM.

To place the current discussion in a broader context: One finds two main developing threads for axion DM sensors. One approach is relying on the sensor device being placed in external electric (E), magnetic (B) or both fields simultaneously, whereby one breaks time reversal (\mathcal{T}) and parity (\mathcal{P}) to induce coupling to the axion field. Another approach is to use systems that take advantage of spontaneous symmetry breaking (no external fields applied). In the phase with broken \mathcal{P} and \mathcal{T} symmetry coupling of the axion DM field to matter fields occurs naturally. The coupling induces collective excitations that are subsequently read out by appropriate sensing means. Here we propose a new realization of the latter platform where \mathcal{P} and \mathcal{T} breaking (though with \mathcal{PT} being a symmetry operation), and hence axion electrodynamics, occurs naturally.

Our axion-matter sensing proposal is sketched in Fig. 1. Our central scheme is that in MFs with parallel ferroic orders in zero external fields one has a medium that linearly couples to an axion field a through an $a\mathbf{P} \cdot \mathbf{M}$ term in the Hamiltonian. This term allows for a novel axion DM detection scheme: Impinging axions will hybridize and directly couple with ferroic orders in MFs without requiring an intermediate photon coupling. This coupling between the axion field and matter fields (with $P \parallel M$) is a bulk effect. The electrons in the MF produce a \mathcal{P} and \mathcal{T} breaking term that can be expressed in terms of P and M but which microscopically results in the bulk expectation value of the axion-electron coupling as described in Sec. III A. The macroscopically ordered state provides a set of sensors where each "atomic" unit interacts with the same axion field, and their contributions add coherently—the signal scales with a macroscopic number of atoms. Phrased differently, we obtain Avogadro scaling due to the $P \parallel M$ coherent state of the material. The proposed scheme thus offers a quantum advantage at the macroscopic level. This "Avogadro advantage" is a unique feature of macroscopically coherent quantum matter where each unit cell, or each part of the coherent condensate, adds to increased detection sensitivity. We see this advantage operational for the numerous detection schemes relying on the macroscopically coherent states ranging from ferromagnets to superfluid/superconducting condensates and MFs. To discuss multiferroics as a proposed platform in this context we will use the acronym MERMAID (multiferroic matter axion detector).

We also present a known material possessing our required coupling to give materials-specific estimates of our MERMAID scheme. We focus on the recently discovered hexagonal LuFeO₃ thin films and the Lu_{1-x}Sc_xFeO₃ crystal family, which have a ferromagnetic ground state for $x \approx 0.4$ below $T_{C_M} \approx 160$ K [34, 35]. Sample candidates may be synthesized and characterized using THz magneto-optical spectroscopy to determine the nature of the collective excitations, including electromagnons, and the resulting $P \parallel M$ coupling strength.

This paper is organized as follows. We provide background on axions in Sec. II. An effective theory of the axion-matter coupling in multiferroics is presented in Sec. III. In Sec. III A we discuss the effective axion-electron coupling in multiferroics, and we pursue an effective Ginzburg—Landau theory to describe the dynamical response in Sec. III B. Critical slowing down and the axion-induced magnetic response are discussed in Sec. III C and III D, respectively. In Sec. III E we discuss the advantages of Avogadro scaling in multiferroics. In Sec. IV we discuss material candidates and estimates from *ab initio* density functional theory calculations for a specific compound. We provide conclusions and an outlook in Sec. V.

II. BACKGROUND: AXIONS

The axion is an hypothesized pseudoscalar boson originally proposed to solve the strong charge-parity problem via the Peccei–Quinn mechanism in quantum chromodynamics (QCD) [2–4, 36]. It was realized that the axion could be a viable DM candidate, which has significantly fuelled interest in it [6–9]. The axion couples to electromagnetism (in units where $c = \hbar = 1$) via

$$\mathcal{L}_a = \frac{1}{2} (\partial_\mu a)(\partial^\mu a) - \frac{1}{2} m_a^2 a^2, \tag{1}$$

$$\mathcal{L}_{\gamma\gamma a} = -\frac{\theta}{4} F_{\mu\nu} \tilde{F}^{\mu\nu} = \theta \mathbf{E} \cdot \mathbf{B}, \tag{2}$$

$$\theta \equiv ag_{\gamma\gamma a},\tag{3}$$

where $F^{\mu\nu}$ is the electromagnetic tensor with $\tilde{F}^{\mu\nu} = \frac{1}{2} \varepsilon^{\mu\nu\alpha\beta} F_{\alpha\beta}$ its dual ($\varepsilon^{\mu\nu\alpha\beta}$ is the Levi–Civita symbol), and where a (m_a) is the axion field (mass), and $g_{\gamma\gamma a}$ is a dimensionful coupling strength.

Although axion-like particles with a Lagrangian like Eqs. (1) and (2) within a vast mass range could account for a partial DM abundance, QCD axions have the particular coupling strength $g_{\gamma\gamma a} = C_a \frac{m_a}{\text{GeV}^2}$, where C_a is a model dependent number that ranges between -0.39 and 0.15 for various theories [37]. Despite an in principle still vast $(m_a, g_{\gamma\gamma a})$ parameter space, the axion mass is restricted by $m_a \lesssim 0.1$ eV from astrophysical bounds [14]

and by $m_a \gtrsim 10^{-12}$ eV from cosmological bounds [6–8]. Moreover, the coupling strength is roughly limited to $|g_{\gamma\gamma a}| < 10^{-10} \text{ GeV}^{-1}$ by helioscope experiments [14]. Interest in the mass range around meVs has been fuelled by extensive lattice QCD computations [38] and searches at the XENON experiment [39].

Moreover the axion couples to Dirac fermions via [40]

$$\mathcal{L}_{af} = -g_{af} \frac{\partial_{\mu} a}{2m_f} \bar{\psi} \gamma^5 \gamma^{\mu} \psi, \tag{4}$$

where ψ is the Dirac spinor and g_{af} is a dimensionless coupling strength. The coupling to electrons is limited by $|g_{ae}| < 3 \times 10^{-11}$ from solar neutrino experiments [41, 42]. The relevant low-energy Hamiltonian resulting from Eq. (4) is derived in Appendix A. We note that this Hamiltonian contains an effective term of the form $\theta P \cdot M$, which is present even in the absence of external fields (A = 0), see Eq. (A4).

Since the axion is expected to be light, we can treat a as a classical field with a long de Broglie wavelength compared to the typical experimental probe length scale to give an estimate of θ in Eq. (3) for QCD axions. We assume that the the axion field is oscillating with a frequency set by its mass, $a=a_0\exp(im_at)$. Assuming that the axion makes up the local DM density [14, 43, 44], $\rho_{\rm DM}\approx 300~{\rm MeVcm^{-3}},$ the amplitude a_0 is fixed by $\rho_{\rm DM}=\frac{1}{2}m_a^2|a_0|^2,$ yielding e.g., $|\theta|\approx|a_0g_{\gamma\gamma a}|\sim 10^{-22}.$

III. EFFECTIVE THEORY

In this section we develop a framework to study the magnetic response in MFs mediated by an axion-fermion coupling. In Sec. III A we discuss how an effective matter analogue of the axion $E \cdot B$ coupling emerges in MF systems, with details of the derivation listed in Appendices A, B, and C.

A. Multiferroics and effective matter coupling

With a matter analogue of Eq. (2) in mind, multiferroics are materials in which spontaneous electric and magnetic polarizations can develop [34, 45–49]. In solidstate crystals, ferroelectricity is normally driven by lonepair, geometric, charge ordering, or spin-driven mechanisms [47], which result in a macroscopic breaking of inversion symmetry. As a result of spontaneous symmetry breaking in the MF bulk of both time reversal and inversion symmetry, there exist internal electric and magnetic fields (even in the absence of external fields) resulting from these symmetry-broken order parameters. Based on symmetry considerations one should expect an effective $\chi\theta P\cdot M$ coupling to be present in the MF phase, despite this term being commonly overlooked in the high-energy literature.

Microscopically, an effective $P \cdot M$ axion term can be derived from the coupling to electrons, as per Eq. (4), in the MF ground state. For details we refer to Appendices A and B. The key result is that the axion-electron coupling at low energy contains the term

$$\delta E_{ae} \approx -i\hbar g_{ae} \frac{\partial_t a}{2m_e^2 c} \langle \Psi | \boldsymbol{\sigma} \cdot \boldsymbol{\nabla} | \Psi \rangle, \qquad (5)$$

where $|\Psi\rangle$ is the MF ground state. In the MF phase Eq. (5) is dictated by the distortions of electronic orbits (densities) such that one obtains a spontaneous magnetic and electric dipole moment throughout the whole sample. In a (rare) subclass of MFs these moments are parallel, as discussed in Sec. IV. Despite the m_a/m_e suppression, coming from the $\mu = 0$ contribution to Eq. (4), we argue in Sec. IIIE that the energy of Eq. (5) can add coherently over a macroscopic volume limited by the MF domain size, which can result in an appreciable effect. To be clear, the interaction in Eq. (5), evaluated on electronic states, yields a bulk contribution that is evaluated by model calculations (Sec. IIIE) and ab initio means (Sec. IV). In Appendix A we discuss the relation to other couplings that are considered in existing detection schemes [26, 50, 51].

B. Ginzburg-Landau theory

Using an isotropic sample bulk model, we proceed with an effective description of the longitudinal dynamics of the internal MF degrees of freedom. This approach is valid close to the transition temperature where the free energy can be expanded in powers of the respective order parameters. In terms of the free energy density \mathcal{F} , $F[M, P] = \int d^3r \ \mathcal{F}[M, P]$, in the absence of external electric and magnetic fields, we have (in SI units)

$$\mathcal{F}[\boldsymbol{M}, \boldsymbol{P}] = \mu_0 \mathcal{F}_M[\boldsymbol{M}] + \frac{1}{\varepsilon_0} \mathcal{F}_P[\boldsymbol{P}] - \sqrt{\frac{\mu_0}{\varepsilon_0}} (\alpha_{ij} M^i P^j + \chi \theta \boldsymbol{P} \cdot \boldsymbol{M}),$$

$$\mathcal{F}_M[\boldsymbol{M}] = \alpha_M |\partial_t \boldsymbol{M}|^2 - \beta_M |\nabla \cdot \boldsymbol{M}|^2 - \gamma_M (T - T_{C_M}) |\boldsymbol{M}|^2 - \lambda_M |\boldsymbol{M}|^4 + \dots,$$

$$\mathcal{F}_P[\boldsymbol{P}] = \alpha_P |\partial_t \boldsymbol{P}|^2 - \beta_P |\nabla \cdot \boldsymbol{P}|^2 - \gamma_P (T - T_{C_P}) |\boldsymbol{P}|^2 - \lambda_P |\boldsymbol{P}|^4 + \dots,$$
(6)

where ε_0 (μ_0) is the vacuum permittivity (permeability), and where α 's, β 's, γ 's, and λ 's are phenomenological co-

efficients, α_{ij} is the material dependent ME tensor, and χ is a material dependent susceptibility. The transition temperature T_{C_M} (T_{C_P}) denotes the magnetic (electric) Curie temperature above which the ferromagnetic (ferroelectric) order melts. In analogy to the \mathcal{PT} -odd axion field, where \mathcal{P} (\mathcal{T}) is the inversion (time reversal) symmetry operator, the ME tensor is \mathcal{PT} -odd if the system (crystal) otherwise respects inversion and time reversal symmetry. The magnitude of the elements α_{ij} are limited by thermodynamic stability of the theory [52].

We consider the case $T \approx T_{C_M} \ll T_{C_P}$ (as applicable to the majority of MF materials). This makes \boldsymbol{P} act as a "hard" and \boldsymbol{M} as a "soft" field; for the latter fluctuations are greater. Hence we take the electric polarization to be close to its minimum energy value, and consider fluctuations, $\gamma_P(T-T_{C_P})|\boldsymbol{P}|^2 + \lambda_P|\boldsymbol{P}|^4 \to \frac{1}{2}m_P^2|\delta\boldsymbol{P}|^2$, where $\delta\boldsymbol{P}$ are the ferroelectric fluctuations, $\boldsymbol{P} = \boldsymbol{P}_0 + \delta\boldsymbol{P}$, and where m_P is the effective mass. Below we relabel $\delta\boldsymbol{P} \to \boldsymbol{P}$ and bear in mind that \boldsymbol{P} is a fluctuation field. When associating \mathcal{F} in Eq. (6) with a Lagrangian density it yields the classical equations of motion for \boldsymbol{M} and \boldsymbol{P} :

$$\alpha_M \partial_t^2 \mathbf{M} - \beta_M \nabla^2 \mathbf{M} + \gamma_M (T - T_{C_M}) \mathbf{M}$$

$$+ \frac{c}{2} (\underline{\alpha} + \chi \theta) (\mathbf{P} + \mathbf{P}_0) + 2\lambda_M |\mathbf{M}|^2 \mathbf{M} = 0, \quad (7)$$

$$\alpha_P \partial_t^2 \mathbf{P} - \beta_P \nabla^2 \mathbf{P} + \frac{1}{2} m_P^2 \mathbf{P} + \frac{1}{2c} (\underline{\alpha} + \chi \theta) \mathbf{M} = 0, \quad (8)$$

where c is the speed of light and $\underline{\alpha}$ is the ME tensor with elements α_{ij} . Turning off both $\underline{\alpha}$ and θ reduces Eqs. (7) and (8) to two uncoupled Klein–Gordon equations when

ignoring the cubic (Gross–Pitaevskii) term, which is justified when $T > T_{C_M}$.

We emphasize that the above effective theory for the magnetic order is a classical and minimal description of the longitudinal magnon dynamics. In situations where the transverse modes are involved, dynamics from the Landau–Lifshitz–Gilbert equation is expected to play a role [53]. Finally, we note that in a crystal the Ginzburg–Landau theory away from low filling should respect symmetries of the crystal point group and partition the solution into irreducible representations. This layer of complexity is omitted in the isotropic bulk theory considered here and would constitute a natural extension of the theory.

C. Critical slowing down

On general grounds we expect to have two regimes of the coupling following the above equations. The axion field provides a periodic perturbation set by the time scale $\tau_a \sim 1/\omega_a$, while the characteristic time of magnetization is set by the mass term $\tau \sim |T - T_{C_M}|^{-1/2}$, and more generally, the magnetization dynamics experiences a critical slowing down near T_{C_M} :

$$\tau \sim |T - T_{C_M}|^{-\nu z},\tag{9}$$

for some dynamical critical exponent $z\nu \sim 1$ determined

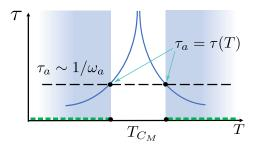


FIG. 2. Sketch of critical slowing down for the magnetization dynamics time scale τ (blue curve). The horizontal dashed line indicates the steady axion dynamics time scale τ_a . Temperature tuning can be used to match the magnetic time scale with the axion time scale. The adiabatic regime away from the critical point, where axion dynamics is slow compared to magnetization time scale $\tau < \tau_a$, is shown with a green dashed lines on the temperature axis.

by the nature of the transition [54–56]. The (i) adiabatic regime of the axion-magnetization dynamics occurs at $\tau_a > \tau$. In this case the effective axion field seen by magnetization has a similar effect to a steady external field, and the response accumulates in time. In the opposite case of (ii) antiadiabatic evolution, $\tau_a < \tau$, the magnetization "sees" a rapidly oscillating $\theta(t)$ term that effectively averages to zero. The most direct and strongest effects of the axion field will be seen in the temperature regime where the axion field dynamics is slow compared to the magnetization time, i.e., regime (i). This requirement places a constraint on how close one can approach criticality, as illustrated in Fig. 2.

To give a numerical estimate of this constraint we assume that $\tau = \tau_0 (1-T/T_c)^{-\nu z}$ for $T < T_c$, where τ_0 is material dependent. The crossover between the adiabatic and the antiadiabatic regime occurs at $T/T_c = 1-(\tau_0\omega_a)^{1/(\nu z)}$, given that $\tau_0\omega_a < 1$. For $m_a = 1$ meV this would require $\tau_0 \lesssim 0.5$ ps. Experiments conducted on ultrathin Fe films and multiferroic MnWO₄ have found τ_0 in the range of $\tau_0 \sim 1$ ns [57, 58], which if applied to our context would limit the crossover to occur for light axions $m_a \lesssim 1~\mu\text{eV}$. For instance, for $m_a = 0.1~\mu\text{eV}$ and $\nu z = 1$ we find $T/T_c \approx 0.85$. For these estimates, which are merely indicative, one would thus want to maintain the system close to the temperature $T = 0.85~T_c$. In subsequent work we plan to undertake a more systematic analysis of relaxation times.

D. Magnetic response

The coupled dynamical equations (7) and (8) can be treated with linear response theory with $\theta = \theta_0 \exp(i\omega_a t)$ acting as a weak time-dependent driving force. Here we consider the result of such a treatment in one spatial dimension with $\alpha_{ij} = \alpha \delta_{ij}$ assumed for simplicity, with the details listed in Appendix D. In short: We find that the axion acts as a periodic driving term to the dynamic ma-

terial magnetization. The basic experimental signature of the axion would thus be an oscillatory magnetization of frequency ω_a on top of the static (ferromagnetic) background.

When $T < T_{C_M} \ll T_{C_P}$ and the magnetization is soft compared to the electric polarization, the classical magnetic response resembles that of a driven harmonic oscillator. In frequency space the magnetization has a linear response function of the form

$$\left| \frac{\delta M}{\theta_0} \right| = \frac{1}{\sqrt{\left(\omega_a^2 - \omega_M^2\right)^2 + \eta_M^2 \omega_a^2}} \frac{\chi}{2\alpha_M} \left| \frac{\alpha M_0}{2m_P^2} - cP_0 \right|,$$
(10)

with $M = M_0 + \delta M$, $P \approx P_0$, where M_0 and P_0 are the static polarizations, and δM are magnetic fluctuations. ω_M is the magnetic (magnon) frequency, and η_M is a damping coefficient of a term $\eta_M \partial_t M$ added to simulate energy dissipation in the system. Addressing how low η_M can be pushed and whether it is a limiting factor experimentally is outside the scope of this paper. However, for spin waves to be resolved we require $\eta_M \lesssim 0.01J$, where $J \sim \mathcal{O}(1 \text{ meV})$ is the typical spin-exchange interaction.

The expression Eq. (10) sheds light on the key factors in the response. First, there is the overall coefficient, i.e. the factor inside the absolute value. This shows that there are two contributions to the driving: the parallel magnetoelectric effect α , and the static electric polarization P_0 . Since the P_0 term can reasonably be expected to dominate in many cases [59], the ferroelectricity will be a controlling factor in the driving.

Secondly, Eq. (10) has the characteristic frequency dependence of a driven oscillator. Considering the response as a function of axion frequency, there are three regimes, each of which can be clearly seen in Fig. 3:

- 1. $\omega_a \gg \omega_M$: The antiadiabatic regime discussed above. The response dies off quickly as the axion frequency becomes much larger than the magnon frequency, so this limit is not optimal.
- 2. $\omega_a \simeq \omega_M$: In this regime the response is controlled by the magnon resonance. The response will go as the size of the peak, which will be controlled by the damping coefficient η_M .
- 3. $\omega_a \ll \omega_M$: The adiabatic regime. The axion oscillates much more slowly than the magnetic response of the material, therefore it can be approximated as a static external field. Setting $\omega_a = 0$ in Eq. (10), the left hand side behaves as ω_M^{-2} . The response will increase as the temperature approaches the critical magnetic temperature because ω_M becomes small there.

As discussed in III C, avoiding the first regime introduces a limitation on what range of axion frequencies can be spanned for a given material and temperature (approximately $\omega_a \lesssim 0.1$ eV). The axion is expected to be a long-wavelength field, and so the relevant

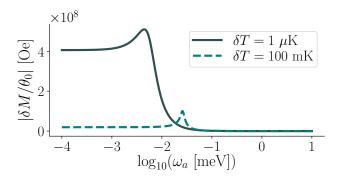


FIG. 3. The magnetic linear response for axions coupling to ferroic orders, for two values of $\delta T = T_{C_M} - T$. Dynamical frequency response from Eq. (10) assuming that $\alpha_M^{-1} = (1 \text{ meV})^2$ and $\eta_M = 5 \ \mu\text{eV}$. Here we used the parameters $\chi = 1$, $m_P = 4.5 \times 10^{-2}, \ \alpha_0 = 10^{-3}, \ b = 0.4, \ \gamma_M = 10^{-5} \ \text{K}^{-1}, \ \lambda_M = 9.25 \ \text{kOe}^{-2}, \ P_0 = 0.7 \ \mu\text{C/cm}^2, \ \text{and} \ T_{C_M} = 160 \ \text{K}, \ \text{as}$ roughly motivated by the compound h-LSFO, see the main text and Sec. IV.

magnon frequency is evaluated at the Brillouin zone centre, $\omega_M = \omega_M(\Gamma)$ [60, 61].

In the second regime, damping will be a critical factor. The third regime is the one most likely to be accessible in experiment, and the one on which the authors would like to concentrate. It has an attractive feature: The temperature can be used as a tuning dial to adjust both the range of accessible axion frequencies and the size of the response.

In Fig. 3 the frequency response Eq. (10) is shown for parameters motivated by h-LSFO. Both the static response enhancement near criticality and the resonance variation with temperature are clearly visible.

Focusing on the static regime, we would like to study the behaviour of the magnetic response near the critical temperature. As already mentioned, the static response is controlled by ω_M^{-2} , which we must therefore write in terms of the Ginzburg–Landau parameters in Eqs. (7) and (8). To proceed we need the full non-linear solution for the magnetization as presented in Appendix E—here we summarize the key points. The static magnetization satisfies the cubic equation

$$\gamma_M(T - T_{C_M})M_0 + 2\lambda_M M_0^3 + \frac{c}{2}(\alpha + \chi \theta)P_0$$

$$= \frac{1}{2m_P^2}(\alpha + \chi \theta)^2 M_0 \qquad . \tag{11}$$

The solution can generically be expanded to linear order in θ as

$$M_0(\theta) = M_0(0) + f(T)\chi\theta + \mathcal{O}(\theta^2), \tag{12}$$

where f(T), which is just the static limit of the linear magnetic response, depends on λ_M , m_P , α , P_0 , and γ_M .

There is one extra subtlety: owing to restored time reversal symmetry in the paramagnetic phase, $\alpha=0$ for $T>T_{C_M}$ [62, 63], and so α itself has a temperature dependence near criticality. We model this using

 $\alpha(T) = \alpha_0 (1 - T/T_{C_M})^b$ for some positive exponent b. This extra scaling makes the $T \to T_{C_M}$ limit somewhat subtle, but we find that $f(T) \sim (T_{C_M} - T)^{-2b/3}$. Therefore the magnetic response grows in principal without bound as the critical temperature is approached. In practice, disorder will pose a challenge for temperature tuning, which motivates consideration of a broader range of magnetoelectric materials for dark matter detection.

E. Avogadro scaling

In "quantum sensing" devices one exploits quantum properties such as entanglement to enhance and measure some physical property [64–67]. In the case we consider the ground state of the sensor is a coherent MF state with a wave function given by $|\Psi\rangle = \prod_{\ell} |P_{\ell}| |\hat{x}, M_{\ell}| |\hat{x}\rangle$ in each unit cell ℓ (more precisely, each operational unit of the coherent state). The coherent state of the sensor occurs as a result of spontaneous symmetry breaking of both parity and time reversal symmetry without external electric or magnetic fields. This fact alone might provide an added advantage in designing robust DM sensing schemes.

Within a macroscopic coherent state scheme each unit cell is functioning as a sensor for DM detection, e.g., as illustrated above. Macroscopic coherence implies the synchronized response of the material. Each unit cell may have a very low sensitivity due to small coupling and size mismatch between the DM field and the unit-cell fields. In a macroscopically coherent quantum state, however, the unit-cell sensors add coherently and provide an Avogadro scaling enhancement of the signal-to-noise ratio, at least in principle.

In the case of MFs as a putative sensor the magnetic dipole moments, i.e., electron spins, are aligned with the electric dipole moment. The ground state of the MF is described by a coherent product state with a finite magnetic moment and polarization in each unit cell. The scalar contributions of Eq. (5) add constructively over a macroscopic volume ideally limited by the length scale min $\{\lambda_a, L_{\text{domain}}\}\$, where L_{domain} is the linear ferroic domain size and λ_a is the axion de Broglie wavelength. Since this wavelength is on the order of meters or more [68], we anticipate that coupling to a macroscopic $P \parallel M$ domain can still be ensured on appreciable sensor length scales in clean systems. The coherent nature of the response is sketched in Fig. 4. As an order-of-magnitude estimate (see Appendix B) we expect effective coupling to the axion to be

$$\chi \theta_{ae} \sim 7.7 \times 10^{-11} g_{ae},$$
(13)

so that the total deposited energy becomes

$$\delta E_{ae}^{\rm tot} = L_{\rm domain}^3 \ \chi \theta_{ae} \sqrt{\frac{\mu_0}{\varepsilon_0}} \ \boldsymbol{P} \cdot \boldsymbol{M}, \tag{14}$$

where we have assumed that the axion makes up the

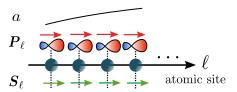


FIG. 4. Atomic sites in a multiferroic where the electron spins S_{ℓ} are aligned with the electric dipole moments P_{ℓ} . The de Broglie wavelength of the axion a extends to the scale of meters [68]. The coherent (scalar) addition of couplings over atomic sites, given in Eq. (5), ideally results in Avogadro scaling of the effective axion coupling.

local DM density.

Importantly, though the axion-induced magnetization will be on the order of $\delta M \sim \mathcal{O}(1 \text{ aT})$ (in vacuum) due to the small coupling of Eq. (13), the generated magnetic flux scales with the area covered by the magnetometer, $\Phi_{ae} \sim L_{\text{domain}}^2 \delta M$, which can be enhanced experimentally. In practice, the size of the ferroic domains is likely dictated by Kibble–Zurek scaling as we elaborate on in the next Section.

In Appendix F we provide estimates of the signal-tonoise ratio for SQUID magnetometers, indicating that the Avogadro scaling makes a successful measurement of the response under ideal conditions conceivable. Yet, the tiny magnitude of the proposed effect makes it likely that background noise (e.g., thermal or quantum) will overwhelm the signal, and that material growth optimization and signal processing tools will be necessary ingredients if the axion-induced magnetization is to be successfully measured. Finally, we note that in reality decoherence and loss from various sources, such as acoustic phonons and (magnetic) impurities, may make a naive Avogadro scaling difficult to achieve.

IV. MATERIAL CANDIDATES

Since the discovery of multiferroicity in antiferromagnetic BiFeO₃ [69], the list of established MFs continues to grow and garner interest for their potential in next-generation microelectronic. However, ferromagnetic order in these materials, which is much soughtafter, is rare. Established ferromagnetic cases include CoCr₂O₄ [70], DyFeO₃ [71], GdFeO₃ [72], Mn₂GeO₄ [73– 76], and more recently hexagonally grown $Lu_{1-x}Sc_xFeO_3$ (h-LSFO) with $x \approx 0.4$ [34, 35]. Among these, the subset with $P \parallel M$ is practically limited to the latter four, though the polarizations are not spontaneous in DyFeO₃. In Sec. IV A we focus on h-LSFO by providing an overview of its properties and ab initio density functional theory calculations. Then, in Sec. IVB, we move on to discuss a broader range of other related material platforms, including nonspontaneously symmetry breaking cases.

A. Lu-Sc hexaferrite

The high-temperature paraelectric phase of the hexagonal ferrite h-LSFO adopts the $P6_3/mmc$ space group, which has inversion symmetry. At the ferroelectric Curie temperature of $T_{C_P} \approx 1200$ K, a spontaneous polarization emerges that breaks inversion symmetry. This symmetry-breaking structural distortion is caused by the condensing of a K_3 phonon mode manifesting in a trimerization of the Fe-O polyhedra, and a polar Γ_2^- phonon mode causing a rigid shift in the Lu ions. The resulting broken-inversion-symmetry crystal structure adopts the $P6_3cm$ space group, as shown in Fig. 5 (a), in which the arrows indicate atomic displacement in the ferroelectric phase [34, 77, 78].

In contrast with conventional ferroelectrics, the hexagonal manganites and ferrites form topological defects (vortices) at their ferroelectric phase transition owing to the emergent U(1) symmetry of the structural trimerization at the onset of the ferroelectric phase transition [79, 80]. This U(1) symmetry further breaks into a Z_6 ground state corresponding to the three trimerization directions of both the "up" and "down" polarization directions, the latter of which can be directly imaged using piezoresponse force microscopy [81]. Interestingly for our case, the domain sizes are determined by the Kibble–Zurek description of nonequilibrium dynamics during a driven phase transition: In this case the typical standard domain size of 10 μ m can be controlled by the quench rate through the ferroelectric phase transition [80, 82].

The spin structure of the trimerized Fe³⁺ ions allows for a net magnetization in the c direction (in the so-called A_2 configuration) due to spin canting as illustrated with purple and blue arrows in Fig. 5(c). Ferromagnetic order develops below $T_{C_M} \approx 160$ K, with much larger domains of typical size 100 μ m [34].

To give materials-specific estimates of the expected axion coupling to the matter P and M we use ab initio calculations based on density functional theory (DFT) in the case of hexagonal LuFeO₃. The calculation details are given in Appendix G. Here we summarize the key parameters used in the estimates of the strength of the effective matter coupling, namely the expectation value of the parallel polarization P and net ferromagnetism M.

We first confirmed that the A_2 magnetic ordering adopted by the $P6_3cm$ polar structure is a frustrated 120° antiferromagnetic ordering with a slight out-of-plane canting. The calculated out-of-plane spontaneous magnetization was found to be $0.02~\mu_B/\mathrm{Fe}$, consistent with previous theoretical and experimental reports [78, 83, 84]. We find this value is relatively insensitive to choice of U_{eff} in our DFT+U calculations for modest values of U_{eff} . However, we note that an alternative magnetic order with A_1 symmetry is essentially degenerate with the A_2 magnetic order with a calculated energy of $0.06~\mathrm{meV/f.u.}$ lower in energy than A_2 , which is also consistent with other experiments [60, 85]. Such a small energy barrier

between these two magnetic orders and the contradictory experimental measurements point to highly tunable magnetic orders that can be sensitive to synthesis conditions and strain, for example. We briefly note that this opens a possibility for increasing the observed out-of-plane net spontaneous magnetization through strain, chemical substitution, or doping.

Next we calculated the magnitude of the spontaneous polarization of the $P6_3cm$ structure using the Berry phase approach. Debate over the definition of macroscopic polarization in bulk periodic systems by summation over local electric dipoles included whether it was truly a bulk effect, or a result of surface termination details, and how to resolve the multivaluedness of the polarization resulting from unit cell choices [86, 87]. These issues were resolved with the introduction of the modern theory of polarization, which defined the bulk polarization from the Berry phase of the constituent wave functions, naturally prescribing the gauge freedom arising from the Berry phase [88, 89]. To resolve this latter point in calculations, we generate a set of interpolated structures between the paraelectric $P6_3/mmc$ and the ferroelectric $P6_3cm$ to give a smooth interpolation of the Berry phase calculated electronic polarization. Our final calculated polarization was 10.5 μ C/cm² in the out-ofplane direction.

B. Other candidates and nonspontaneous symmetry breaking

As a second promising material platform we mention the olivine compound $\mathrm{Mn_2GeO_4}$ [73, 76]. In this material the ferroic orders originate from spiral spin-order, resulting from transverse conical chains that yield a net magnetization and electric polarization pointing along the \boldsymbol{c} direction. Moreover, magnetic order here sets in at 47 K. Lowering the temperature leads to two additional first-order transitions, and below $T_{C_P} \approx 5.5$ K both $\boldsymbol{M} \parallel \boldsymbol{P} \parallel \boldsymbol{c}$ are spontaneously generated. At low temperature the magnitude of the spontaneous electric and magnetic polarizations along \boldsymbol{c} are about 6 $\mu\mathrm{C/m^2}$ and $7 \times 10^{-3} \ \mu_B/\mathrm{Mn}$, respectively [73]. Ferroelectric domains on the scale of 500 $\mu\mathrm{m}$ have been observed in this compound [90].

Another possibility is to relax the assumption of spontaneous polarizations and consider material candidates where the magnetic A_2 state is induced by an external magnetic field, though we note that such cases lie beyond the scope of the theory in Eq. (6). The realization of a field-induced A_2 phase was proposed for the hexagonal manganites $h\text{-}R\text{MnO}_3$ with R=Ho, Er, Tm, Yb [91]. For instance, $h\text{-}E\text{rMnO}_3$ is believed to realize a field-induced ferromagnetic phase for a broad range of external magnetic fields. Furthermore, this may allow the reach of favourably large polarizations, of several μ_B/Er and $\mu\text{C}/\text{cm}^2$. However, the details of the magnetic phase diagram are complicated and still debated [92, 93].

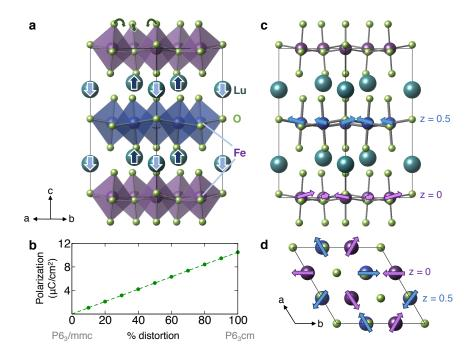


FIG. 5. (a) h-LuFeO₃ adopting the polar $P6_3$ cm space group with the two primary structural changes causing polarization marked—a trimerization and tilting of the Fe-O polyhedra, and a corrugation of the Lu ions—resulting in inversion symmetry breaking. (b) Calculated change in total polarization of h-LuFeO₃ along a path connecting the paraelectric $P6_3/mmc$ structure to the ferroelectric $P6_3$ cm phase. (c), (d) Magnetic order with A_2 symmetry showing a net out-of-plane magnetization in (c), and compensated frustrated triangular antiferromagnetism in (d).

Antiferromagnetic materials naively appear unsuited for sensing the axion-matter coupling [of Eq. (5)] since the axion would couple with alternating sign to the antialigned spins and average out. However, ME field cooling techniques have demonstrated controlled switching of the antiferromagnetic state in Cr₂O₃ heterostructures and made single ME domains possible in principle [94, 95]. Hence, even antiferromagnetic magnetoelectrics may be surveyed for axion detection [96].

Finally, we mention the possibility of considering heterostructures with alternating layers of ferromagnetically and ferroelectrically ordered constituents, which also could enhance the space of relevant materials platforms.

V. CONCLUSION AND OUTLOOK

In this paper we have considered coupling between axion dark matter and macroscopic orders in multiferroics. The proposed scheme fits into the growing set of proposals to use quantum materials where the (broken) symmetry of the ground state enables the coupling between the axion and matter fields. Key advantages of the proposed MERMAID platform for DM detection include (i) reliance on the spontaneously broken symmetry state rather than external fields, and (ii) Avogadro scaling that allows long-range crystalline order in nature to build a coherent stack of sensors instead of experimenters.

Using materials-specific quantities, we estimated the axion-electron coupling in multiferroic materials with parallel magnetic and electric polarizations. The effective axion coupling in these materials is expected to be of the form $P \cdot M$, similar to a linear magnetoelectric effect. We argued that the coupling is enhanced/resonant as the longitudinal magnon frequency matches the axion frequency. While we use an established MF material for these estimates, further studies should explore how to enhance the linear polarizations, and hence the coupling to axions, in real materials. Moreover, while here we focus on the case of spontaneously broken symmetries to induce electric- and magnetic-dipoles without using any external magnetic or electric fields, one can enhance the magnetization and polarization in the material with applied fields.

Temperature may in principle be used as a tuning knob to scan axion frequencies and to boost the response near critically. The sensing is based on extreme sensitivity of the multiferroic magnetic response near the ferromagnetic transition to the parameter changes induced by the axion field. In this respect the idea is similar to the transition-edge sensor.

We discussed Avogadro scaling as a result of the coherent response in materials with macroscopic quantum order. The quantum coherence of all unit cells means that the amplitude for scattering at each cell in the coherent state effectively enhances the signal-to-noise ratio. In the case of multiferroics this coherence emerges as a

result of a macroscopic ferromagnetic and ferroelectric state.

High sensitivity magnetometers such as SQUIDs combined with discoveries of $P \parallel M$ multiferroics, such as the ferrites $\text{Lu}_{1-x}\text{Sc}_x\text{FeO}_3$ and the olivine compound Mn_2GeO_4 , may provide a realization of the axion-matter coupling. In future work we would like to expand the sensitivity analysis and address the expected limitations in greater detail. As identification of suited condensed matter systems for axion and dark matter detection is in its infancy, exploitation of multiferroics for this purpose has the potential of opening a new avenue of research. There is also a possibility of considering dark matter detection schemes via the axion-matter coupling in a wider class of magnetoelectric materials than in the fairly limited class considered here.

ACKNOWLEDGMENTS

We thank Frank Wilczek, Alexander John Millar, Matthew Lawson, Yonathan Kahn, Ilya Sochnikov, Stefano Bonetti, Jan Conrad, Alfredo Ferella, Andrew Geraci, Johan Hellsvik, Rohit Prasankumar, Konstantin Beyer, Felix Flicker, and Nicola Spaldin for useful discussions.

The work was supported by the research environment grant "Detecting Axion Dark Matter In The Sky And In The Lab (AxionDM)" funded by the Swedish Research Council (VR) under Dnr 2019-02337. H.S.R., B.F., S.B., A.M., and A.V.B. were also supported by the University of Connecticut, the European Research Council under the European Unions Seventh Framework ERS-2018-SYG 810451 HERO and VILLUM FONDEN via the Centre of Excellence for Dirac Materials (Grant No. 11744). S.M.G. was supported by the Quantum Information Science Enabled Discovery (QuantISED) for High Energy Physics (KA2401032). This work used the Extreme Science and Engineering Discovery Environment (XSEDE), which is supported by National Science Foundation Grant No. ACI-1548562. Work at the Molecular Foundry was supported by the Office of Science, Office of Basic Energy Sciences, of the U.S. Department of Energy under Contract No. DE-AC02-05CH11231. S.-W.C. was supported by the DOE under Grant No. DOE: DE-FG02-07ER46382.

- J. L. Feng, Dark Matter Candidates from Particle Physics and Methods of Detection, Annu. Rev. Astron. Astrophys. 48, 495 (2010).
- [2] R. D. Peccei and H. R. Quinn, CP Conservation in the Presence of Pseudoparticles, Phys. Rev. Lett. 38, 1440 (1977).
- [3] S. Weinberg, A New Light Boson?, Phys. Rev. Lett. 40, 223 (1978).
- [4] F. Wilczek, Problem of Strong P and T Invariance in the Presence of Instantons, Phys. Rev. Lett. 40, 279 (1978).
- [5] J. E. Kim and G. Carosi, Axions and the strong CP problem, Rev. Mod. Phys. 82, 557 (2010).
- [6] J. Preskill, M. B. Wise, and F. Wilczek, Cosmology of the invisible axion, Physics Letters B 120, 127 (1983).
- [7] L. Abbott and P. Sikivie, A cosmological bound on the invisible axion, Physics Letters B 120, 133 (1983).
- [8] M. Dine and W. Fischler, The not-so-harmless axion, Physics Letters B 120, 137 (1983).
- [9] L. D. Duffy and K. van Bibber, Axions as dark matter particles, New J. Phys. 11, 105008 (2009).
- [10] A. Ringwald, Exploring the role of axions and other WISPs in the dark universe, Physics of the Dark Universe 1, 116 (2012), next Decade in Dark Matter and Dark Energy.
- [11] We adopt the convention of referring to materials which essential properties are inherently described by quantum mechanics, such as strongly correlated electron systems, as quantum materials.
- [12] P. Sikivie, Experimental Tests of the "Invisible" Axion, Phys. Rev. Lett. 51, 1415 (1983).
- [13] I. G. Irastorza and J. Redondo, New experimental approaches in the search for axion-like particles, Prog.

- Part. Nucl. Phys. 102, 89 (2018).
- [14] M. Tanabashi et al. (Particle Data Group), Review of particle physics, Phys. Rev. D 98, 030001 (2018).
- [15] M. Lawson, A. J. Millar, M. Pancaldi, E. Vitagliano, and F. Wilczek, Tunable Axion Plasma Haloscopes, Phys. Rev. Lett. 123, 141802 (2019).
- [16] D. Alesini, D. Babusci, D. D. Gioacchino, C. Gatti, G. Lamanna, and C. Ligi, The KLASH Proposal, arXiv:1707.06010 [hep-ph] (2017).
- [17] P. Sikivie, Invisible Axion Search Methods, arXiv:2003.02206 [hep-ph] (2020).
- [18] G. Rybka, Direct detection searches for axion dark matter, Physics of the Dark Universe 4, 14 (2014).
- [19] B. M. Brubaker, L. Zhong, Y. V. Gurevich, S. B. Cahn, S. K. Lamoreaux, M. Simanovskaia, J. R. Root, S. M. Lewis, S. Al Kenany, K. M. Backes, I. Urdinaran, N. M. Rapidis, T. M. Shokair, K. A. van Bibber, D. A. Palken, M. Malnou, W. F. Kindel, M. A. Anil, K. W. Lehnert, and G. Carosi, First Results from a Microwave Cavity Axion Search at 24 μeV, Phys. Rev. Lett. 118, 061302 (2017).
- [20] D. Budker, P. W. Graham, M. Ledbetter, S. Rajendran, and A. O. Sushkov, Proposal for a Cosmic Axion Spin Precession Experiment (CASPEr), Phys. Rev. X 4, 021030 (2014).
- [21] A. Caldwell, G. Dvali, B. Majorovits, A. Millar, G. Raffelt, J. Redondo, O. Reimann, F. Simon, and F. Steffen (MADMAX Working Group), Dielectric Haloscopes: A New Way to Detect Axion Dark Matter, Phys. Rev. Lett. 118, 091801 (2017).
- [22] M. Goryachev, B. T. McAllister, and M. E. Tobar, Axion detection with negatively coupled cavity arrays, Phys. Lett. A 382, 2199 (2018), special Issue in memory

- of Professor V.B. Braginsky.
- [23] D. M. Nenno, C. A. C. Garcia, J. Gooth, C. Felser, and P. Narang, Axion physics in condensed-matter systems, Nat. Rev. Phys. 2, 682 (2020).
- [24] A. V. Gramolin, D. Aybas, D. Johnson, J. Adam, and A. O. Sushkov, Search for axion-like dark matter with ferromagnets, Nat. Phys. 17, 79 (2021).
- [25] N. C. Frey, M. K. Horton, J. M. Munro, S. M. Griffin, K. A. Persson, and V. B. Shenoy, High-throughput search for magnetic and topological order in transition metal oxides, Science Advances 6 (2020).
- [26] A. Mitridate, T. Trickle, Z. Zhang, and K. M. Zurek, Detectability of axion dark matter with phonon polaritons and magnons, Phys. Rev. D 102, 095005 (2020).
- [27] A. M. Essin, J. E. Moore, and D. Vanderbilt, Magnetoelectric Polarizability and Axion Electrodynamics in Crystalline Insulators, Phys. Rev. Lett. 102, 146805 (2009).
- [28] R. Li, J. Wang, X.-L. Qi, and S.-C. Zhang, Dynamical axion field in topological magnetic insulators, Nat. Phys. 6, 284 (2010).
- [29] J. Wang, B. Lian, and S.-C. Zhang, Dynamical axion field in a magnetic topological insulator superlattice, Phys. Rev. B 93, 045115 (2016).
- [30] K. Taguchi, T. Imaeda, T. Hajiri, T. Shiraishi, Y. Tanaka, N. Kitajima, and T. Naka, Electromagnetic effects induced by a time-dependent axion field, Phys. Rev. B 97, 214409 (2018).
- [31] N. P. Armitage and L. Wu, On the matter of topological insulators as magnetoelectrics, SciPost Phys. 6, 46 (2019).
- [32] D. J. E. Marsh, K. C. Fong, E. W. Lentz, L. Šmejkal, and M. N. Ali, Proposal to Detect Dark Matter using Axionic Topological Antiferromagnets, Phys. Rev. Lett. 123, 121601 (2019).
- [33] J. Schütte-Engel, D. J. E. Marsh, A. J. Millar, A. Sekine, F. Chadha-Day, S. Hoof, M. Ali, K.-C. Fong, E. Hardy, and L. Šmejkal, Axion Quasiparticles for Axion Dark Matter Detection, arXiv:2102.05366 [hep-ph] (2021).
- [34] K. Du, B. Gao, Y. Wang, X. Xu, J. Kim, R. Hu, F.-T. Huang, and S.-W. Cheong, Vortex ferroelectric domains, large-loop weak ferromagnetic domains, and their decoupling in hexagonal (Lu, Sc)FeO3, npj Quantum Mater. 3, 33 (2018).
- [35] L. Lin, H. M. Zhang, M. F. Liu, S. Shen, S. Zhou, D. Li, X. Wang, Z. B. Yan, Z. D. Zhang, J. Zhao, S. Dong, and J.-M. Liu, Hexagonal phase stabilization and magnetic orders of multiferroic Lu_{1-x}Sc_xFeO₃, Phys. Rev. B 93, 075146 (2016).
- [36] F. Wilczek, Two applications of axion electrodynamics, Phys. Rev. Lett. 58, 1799 (1987).
- [37] G. G. di Cortona, E. Hardy, J. P. Vega, and G. Villadoro, The qcd axion, precisely, J. High Energy Phys. 2016, 34.
- [38] S. Borsanyi, Z. Fodor, J. Guenther, K. H. Kampert, S. D. Katz, T. Kawanai, T. G. Kovacs, S. W. Mages, A. Pasztor, F. Pittler, J. Redondo, A. Ringwald, and K. K. Szabo, Calculation of the axion mass based on high-temperature lattice quantum chromodynamics, Nature 539, 69 (2016).
- [39] C. Gao, J. Liu, L.-T. Wang, X.-P. Wang, W. Xue, and Y.-M. Zhong, Reexamining the Solar Axion Explanation for the XENON1T Excess, Phys. Rev. Lett. 125, 131806

- (2020).
- [40] A non-derivative fermion coupling $i \, a \, \bar{\psi} \gamma^5 \psi$ is often discussed in the literature. However by a suitable chiral rotation of the fermion field we can take (4) to be the tree level interaction, without loss of generality.
- [41] P. Gondolo and G. G. Raffelt, Solar neutrino limit on axions and keV-mass bosons, Phys. Rev. D 79, 107301 (2009).
- [42] K. Barth, A. Belov, B. Beltran, H. Bräuninger, J. Carmona, J. Collar, T. Dafni, M. Davenport, L. D. Lella, C. Eleftheriadis, J. Englhauser, G. Fanourakis, E. Ferrer-Ribas, H. Fischer, J. Franz, P. Friedrich, J. Galán, J. García, T. Geralis, I. Giomataris, Gninenko, H. Gómez, M. Hasinoff, F. Heinsius, D. Hoffmann, I. Irastorza, J. Jacoby, K. Jakovčić, D. Kang, K. Königsmann, R. Kotthaus, K. Kousouris, M. Krčmar, M. Kuster, B. Lakić, A. Liolios, A. Ljubičić, G. Lutz, G. Luzón, D. Miller, T. Papaevangelou, M. Pivovaroff, G. Raffelt, J. Redondo, H. Riege, A. Rodríguez, J. Ruz, I. Savvidis, Y. Semertzidis, L. Stewart, K. V. Bibber, J. Vieira, J. Villar, J. Vogel, L. Walckiers, and K. Zioutas, CAST constraints on the axion-electron coupling, J. Cosmol. Astropart. Phys. **2013** (05), 010.
- [43] A. J. Millar, G. G. Raffelt, J. Redondo, and F. D. Steffen, Dielectric haloscopes to search for axion dark matter: theoretical foundations, J. Cosmol. Astropart. Phys. 2017 (01), 061.
- [44] R. Catena and P. Ullio, A novel determination of the local dark matter density, J. Cosmol. Astropart. Phys. 2010 (08), 004.
- [45] K. Wang, J.-M. Liu, and Z. Ren, Multiferroicity: the coupling between magnetic and polarization orders, Adv. Phys. 58, 321 (2009).
- [46] Y. Tokura, S. Seki, and N. Nagaosa, Multiferroics of spin origin, Rep. Prog. Phys. 77, 076501 (2014).
- [47] M. Fiebig, T. Lottermoser, D. Meier, and M. Trassin, The evolution of multiferroics, Nat. Rev. Mater. 1, 16046 (2016).
- [48] N. A. Spaldin and R. Ramesh, Advances in magnetoelectric multiferroics, Nat. Mater. 18, 203 (2019).
- [49] C. Lu, M. Wu, L. Lin, and J.-M. Liu, Single-phase multiferroics: new materials, phenomena, and physics, National Science Review 6, 653 (2019).
- [50] P. Sikivie, Axion Dark Matter Detection Using Atomic Transitions, Phys. Rev. Lett. 113, 201301 (2014).
- [51] C. T. Hill, Axion induced oscillating electric dipole moment of the electron, Phys. Rev. D 93, 025007 (2016).
- [52] N. A. Spaldin, M. Fiebig, and M. Mostovoy, The toroidal moment in condensed-matter physics and its relation to the magnetoelectric effect, J. Phys. Condens. Matter 20, 434203 (2008).
- [53] H. Leutwyler, Nonrelativistic effective Lagrangians, Phys. Rev. D 49, 3033 (1994).
- [54] C. Holm and W. Janke, Critical exponents of the classical three-dimensional Heisenberg model: A single-cluster Monte Carlo study, Phys. Rev. B 48, 936 (1993).
- [55] P. C. Hohenberg and B. I. Halperin, Theory of dynamic critical phenomena, Rev. Mod. Phys. 49, 435 (1977).
- [56] J. Cardy, Scaling and Renormalization in Statistical Physics, Cambridge Lecture Notes in Physics (Cambridge University Press, 1996).
- [57] M. J. Dunlavy and D. Venus, Critical slowing down in the two-dimensional Ising model measured using fer-

- romagnetic ultrathin films, Phys. Rev. B **71**, 144406 (2005).
- [58] D. Niermann, C. P. Grams, P. Becker, L. Bohatý, H. Schenck, and J. Hemberger, Critical Slowing Down near the Multiferroic Phase Transition in MnWO₄, Phys. Rev. Lett. 114, 037204 (2015).
- [59] In the case of h-LSFO $cP_0 \approx 26$ kOe, so the ferroelectric contribution dominates the right-hand side of Eq. (10).
- [60] J. C. Leiner, T. Kim, K. Park, J. Oh, T. G. Perring, H. C. Walker, X. Xu, Y. Wang, S.-W. Cheong, and J.-G. Park, Magnetic excitations in the bulk multiferroic two-dimensional triangular lattice antiferromagnet (Lu, Sc)FeO₃, Phys. Rev. B 98, 134412 (2018).
- [61] Y. Song, B. Xu, and C.-W. Nan, Lattice and spin dynamics in multiferroic BiFeO3 and RMnO3, National Science Review 6, 642 (2019).
- [62] C. A. F. Vaz, Y. Segal, J. Hoffman, R. D. Grober, F. J. Walker, and C. H. Ahn, Temperature dependence of the magnetoelectric effect in Pb(Zr0.2Ti0.8)O3/La0.8Sr0.2MnO3 multiferroic heterostructures, Appl. Phys. Lett. 97, 042506 (2010).
- [63] M. Mostovoy, A. Scaramucci, N. A. Spaldin, and K. T. Delaney, Temperature-Dependent Magnetoelectric Effect from First Principles, Phys. Rev. Lett. 105, 087202 (2010).
- [64] C. L. Degen, F. Reinhard, and P. Cappellaro, Quantum sensing, Rev. Mod. Phys. 89, 035002 (2017).
- [65] Q. Zhuang, Z. Zhang, and J. H. Shapiro, Distributed quantum sensing using continuous-variable multipartite entanglement, Phys. Rev. A 97, 032329 (2018).
- [66] Y. Xia, W. Li, W. Clark, D. Hart, Q. Zhuang, and Z. Zhang, Demonstration of a Reconfigurable Entangled Radio-Frequency Photonic Sensor Network, Phys. Rev. Lett. 124, 150502 (2020).
- [67] L. B. Ho, Y. Matsuzaki, M. Matsuzaki, and Y. Kondo, Nuclear Magnetic Resonance Model of an Entangled Sensor under Noise, J. Phys. Soc. Jpn. 89, 054001 (2020).
- [68] I. G. Irastorza and J. A. García, Direct detection of dark matter axions with directional sensitivity, J. Cosmol. Astropart. Phys. 2012 (10), 022.
- [69] J. Wang, J. B. Neaton, H. Zheng, V. Nagarajan, S. B. Ogale, B. Liu, D. Viehland, V. Vaithyanathan, D. G. Schlom, U. V. Waghmare, N. A. Spaldin, K. M. Rabe, M. Wuttig, and R. Ramesh, Epitaxial BiFeO3 Multiferroic Thin Film Heterostructures, Science 299, 1719 (2003).
- [70] Y. Yamasaki, S. Miyasaka, Y. Kaneko, J.-P. He, T. Arima, and Y. Tokura, Magnetic Reversal of the Ferroelectric Polarization in a Multiferroic Spinel Oxide, Phys. Rev. Lett. 96, 207204 (2006).
- [71] Y. Tokunaga, S. Iguchi, T. Arima, and Y. Tokura, Magnetic-Field-Induced Ferroelectric State in DyFeO₃, Phys. Rev. Lett. 101, 097205 (2008).
- [72] Y. Tokunaga, N. Furukawa, H. Sakai, Y. Taguchi, T.-h. Arima, and Y. Tokura, Composite domain walls in a multiferroic perovskite ferrite, Nat. Mater. 8, 558 (2009).
- [73] J. S. White, T. Honda, K. Kimura, T. Kimura, C. Niedermayer, O. Zaharko, A. Poole, B. Roessli, and M. Kenzelmann, Coupling of Magnetic and Ferroelectric Hysteresis by a Multicomponent Magnetic Structure in Mn₂GeO₄, Phys. Rev. Lett. 108, 077204 (2012).
- [74] J. S. White, T. Honda, R. Sibille, N. Gauthier,

- V. Dmitriev, T. Strässle, C. Niedermayer, T. Kimura, and M. Kenzelmann, Stress-induced magnetic domain selection reveals a conical ground state for the multiferroic phase of Mn₂GeO₄, Phys. Rev. B **94**, 024439 (2016).
- [75] T. Honda, J. S. White, A. B. Harris, L. C. Chapon, A. Fennell, B. Roessli, O. Zaharko, Y. Murakami, M. Kenzelmann, and T. Kimura, Coupled multiferroic domain switching in the canted conical spin spiral system Mn₂GeO₄, Nat. Commun. 8, 15457 (2017).
- [76] J. K. H. Fischer, H. Ueda, and T. Kimura, Domain switching and exchange bias control by electric field in the multiferroic conical magnet Mn₂GeO₄, Phys. Rev. B 102, 054412 (2020).
- [77] T. Choi, Y. Horibe, H. T. Yi, Y. J. Choi, W. Wu, and S. W. Cheong, Insulating interlocked ferroelectric and structural antiphase domain walls in multiferroic YMnO₃, Nat. Mater. 9, 253 (2010).
- [78] H. Das, A. L. Wysocki, Y. Geng, W. Wu, and C. J. Fennie, Bulk magnetoelectricity in the hexagonal manganites and ferrites, Nat. Commun. 5, 2998 (2014).
- [79] S. Artyukhin, K. T. Delaney, N. A. Spaldin, and M. Mostovoy, Landau theory of topological defects in multiferroic hexagonal manganites, Nat. Mater. 13, 42 (2014).
- [80] S. M. Griffin, M. Lilienblum, K. T. Delaney, Y. Kumagai, M. Fiebig, and N. A. Spaldin, Scaling Behavior and Beyond Equilibrium in the Hexagonal Manganites, Phys. Rev. X 2, 041022 (2012).
- [81] S. C. Chae, N. Lee, Y. Horibe, M. Tanimura, S. Mori, B. Gao, S. Carr, and S.-W. Cheong, Direct observation of the proliferation of ferroelectric loop domains and vortex-antivortex pairs, Phys. Rev. Lett. 108, 167603 (2012).
- [82] Q. N. Meier, M. Lilienblum, S. M. Griffin, K. Conder, E. Pomjakushina, Z. Yan, E. Bourret, D. Meier, F. Lichtenberg, E. K. H. Salje, N. A. Spaldin, M. Fiebig, and A. Cano, Global Formation of Topological Defects in the Multiferroic Hexagonal Manganites, Phys. Rev. X 7, 041014 (2017).
- [83] J. A. Moyer, R. Misra, J. A. Mundy, C. M. Brooks, J. T. Heron, D. A. Muller, D. G. Schlom, and P. Schiffer, Intrinsic magnetic properties of hexagonal LuFeO₃ and the effects of nonstoichiometry, Apl Materials 2, 012106 (2014).
- [84] S. M. Disseler, J. A. Borchers, C. M. Brooks, J. A. Mundy, J. A. Moyer, D. A. Hillsberry, E. L. Thies, D. A. Tenne, J. Heron, M. E. Holtz, J. D. Clarkson, G. M. Stiehl, P. Schiffer, D. A. Muller, D. G. Schlom, and W. D. Ratcliff, Magnetic Structure and Ordering of Multiferroic Hexagonal LuFeO₃, Phys. Rev. Lett. 114, 217602 (2015).
- [85] F. Liu, C. Xu, S. Shen, N. Li, H. Guo, X. Lü, H. Xiang, L. Bellaiche, J. Zhao, L. Yin, W. Yang, W. Wang, and J. Shen, Pressure-induced large enhancement of Néel temperature and electric polarization in the hexagonal multiferroic Lu_{0.5}Sc_{0.5}FeO₃, Phys. Rev. B 100, 214408 (2019).
- [86] R. M. Martin, Comment on calculations of electric polarization in crystals, Phys. Rev. B 9, 1998 (1974).
- [87] N. A. Spaldin, A beginner's guide to the modern theory of polarization, J. Solid State Chem. 195, 2 (2012), polar Inorganic Materials: Design Strategies and Functional Properties.

- [88] R. Resta, Theory of the electric polarization in crystals, Ferroelectrics 136, 51 (1992).
- [89] R. D. King-Smith and D. Vanderbilt, Theory of polarization of crystalline solids, Phys. Rev. B 47, 1651 (1993).
- [90] N. Leo, V. Carolus, J. S. White, M. Kenzelmann, M. Hudl, P. Tolédano, T. Honda, T. Kimura, S. A. Ivanov, M. Weil, T. Lottermoser, D. Meier, and M. Fiebig, Magnetoelectric inversion of domain patterns, Nature 560, 466 (2018).
- [91] M. Fiebig, T. Lottermoser, and R. V. Pisarev, Spinrotation phenomena and magnetic phase diagrams of hexagonal RMnO₃, Journal of Applied Physics 93, 8194 (2003).
- [92] D. Meier, H. Ryll, K. Kiefer, B. Klemke, J.-U. Hoffmann, R. Ramesh, and M. Fiebig, Mutual induction of magnetic 3d and 4f order in multiferroic hexagonal ErMnO₃, Phys. Rev. B 86, 184415 (2012).
- [93] Y. J. Liu, J. F. Wang, X. F. Sun, J.-S. Zhou, Z. C. Xia, Z. W. Ouyang, M. Yang, C. B. Liu, R. Chen, J.-G. Cheng, Y. Kohama, M. Tokunaga, and K. Kindo, High-field phase diagram and phase transitions in hexagonal manganite ErMnO₃, Phys. Rev. B 97, 214419 (2018).
- [94] P. Borisov, A. Hochstrat, X. Chen, W. Kleemann, and C. Binek, Magnetoelectric Switching of Exchange Bias, Phys. Rev. Lett. 94, 117203 (2005).
- [95] X. He, Y. Wang, N. Wu, A. N. Caruso, E. Vescovo, K. D. Belashchenko, P. A. Dowben, and C. Binek, Robust isothermal electric control of exchange bias at room

- temperature, Nat. Mater. 9, 579 (2010).
- [96] A. I. Kakhidze and I. V. Kolokolov, Antiferromagnetic axion detector, Zh. Eksp. Teor. Fiz. 99, 1077 (1991).
- [97] J.-H. Storm, D. Drung, M. Burghoff, and R. Körber, A modular, extendible and field-tolerant multichannel vector magnetometer based on current sensor SQUIDs, Supercond. Sci. Technol. 29, 094001 (2016).
- [98] M. Buchner, K. Höfler, B. Henne, V. Ney, and A. Ney, Tutorial: Basic principles, limits of detection, and pitfalls of highly sensitive SQUID magnetometry for nanomagnetism and spintronics, J. Appl. Phys. 124, 161101 (2018).
- [99] I. Sochnikov, D. Davino, and B. Kalisky, dc SQUID Design with Femtotesla Sensitivity for Quantum-Ready Readouts, Phys. Rev. Applied 14, 014020 (2020).
- [100] H. Beidenkopf, P. Roushan, J. Seo, L. Gorman, I. Drozdov, Y. S. Hor, R. J. Cava, and A. Yazdani, Spatial fluctuations of helical Dirac fermions on the surface of topological insulators, Nat. Phys. 7, 939 (2011).
- [101] J. P. Perdew, A. Ruzsinszky, G. I. Csonka, O. A. Vydrov, G. E. Scuseria, L. A. Constantin, X. Zhou, and K. Burke, Restoring the density-gradient expansion for exchange in solids and surfaces, Phys. Rev. Lett. 100, 136406 (2008).
- [102] E. Magome, C. Moriyoshi, Y. Kuroiwa, A. Masuno, and H. Inoue, Noncentrosymmetric structure of LuFeO₃ in metastable state, Jpn. J. Appl. Phys. 49, 09ME06 (2010).

Appendix A: The axion-fermion coupling

The axion couples to fermions via (with $c = \hbar = 1$) [41, 42, 50]

$$\mathcal{L} = \bar{\psi} \left(i \gamma^{\mu} D_{\mu} - m_f \right) \psi - g_{af} \frac{\partial_{\mu} a}{2m_f} \bar{\psi} \gamma^5 \gamma^{\mu} \psi, \tag{A1}$$

where $D_{\mu} = \partial_{\mu} - iqA_{\mu}$ is the covariant derivative, g_{af} is a dimensionless coupling strength, and q and m_f are the fermion charge and mass, respectively. Moreover, γ^{μ} are Dirac matrices in a particle-hole spinor basis $\psi = (\psi_f, \psi_{\bar{f}})$. The Lagrangian of Eq. (A1) yields the equations of motion

$$[E + q\varphi - m_f + g\nabla a \cdot \sigma] \psi_f = [-g\partial_t a + \sigma \cdot (p - qA)] \psi_{\bar{f}}, \tag{A2}$$

$$[E + q\varphi + m_f + q\nabla a \cdot \boldsymbol{\sigma}] \psi_{\bar{f}} = [-q\partial_t a + \boldsymbol{\sigma} \cdot (\boldsymbol{p} - q\boldsymbol{A})] \psi_f, \tag{A3}$$

where $g \equiv g_{af}/(2m_f)$, $A = (\varphi, \mathbf{A})$, and $i\partial_0\psi_f = E\psi_f$, and $\boldsymbol{\sigma}$ is a vector of Pauli matrices. In the nonrelativistic limit, with $E \approx m_f$, and $q\varphi \ll m_f$, these equations give the effective low-energy Hamiltonian (cf. Ref. [50])

$$H_{af} = \frac{1}{2m_f} \left[\boldsymbol{\sigma} \cdot (\boldsymbol{p} - q\boldsymbol{A}) \right]^2 - \frac{g_{af}}{2m_f} \left[\boldsymbol{\nabla} a \cdot \boldsymbol{\sigma} + \frac{\partial_t a}{m_f} \boldsymbol{\sigma} \cdot (\boldsymbol{p} - q\boldsymbol{A}) \right] + \mathcal{O}(g_{af}^2, \partial^2 a), \tag{A4}$$

where the left out terms are either higher order in g_{af} or in derivatives of a or in both. The $\partial_t a$ term is expected to be suppressed by $m_a/(2m_f)$ (which is $\lesssim 10^{-7}$ for electrons)—nevertheless this is the term, which we choose to focus on. The so-called "axion wind" coupling $\sim \nabla a$ term may be relevant some other settings [26, 50, 51].

Appendix B: Axion-electron coupling in multiferroics

Here we consider the $\partial_t a$ term of the coupling in Eq. (A4):

$$H_{ae} = -ia_0 \tilde{g} \ \mathbf{p}_j \cdot \mathbf{\sigma}_j,$$

$$\tilde{g} \equiv g_{ae} \frac{m_a}{2m^2 c},$$
 (B1)

where the factor of m_a appears when assuming an axion field $a = a_0 \exp(im_a t)$, which is valid since the de Broglie wavelength is on the order of meters [68]. As explained in Sec. II the magnitude of a_0 is fixed by assuming that the axion make up the local DM density [14, 43, 44], $\rho_{\rm DM} = \frac{1}{2} m_a^2 |a_0|^2 \approx 300 \ {\rm MeV cm}^{-3}$.

To quantify the size of the effect induced by Eq. (B1) one should ideally calculate

$$\delta E_{ae} = -ia_0 \tilde{g} \langle \Psi | \boldsymbol{\sigma} \cdot \boldsymbol{\nabla} | \Psi \rangle, \tag{B2}$$

where $|\Psi\rangle$ is the many-body electronic ground state [i.e., $\Psi = \mathcal{A}\Psi(\mathbf{r}_1, s_1; \mathbf{r}_2, s_2; \dots; \mathbf{r}_N, s_N)$, \mathcal{A} being the antisymmetrizing operator] with spin-orbit coupling included, which is a nontrivial problem. For the material estimates in Sec. IV and Appendix $G |\Psi\rangle$ is determined with spin-orbit coupling included self-consistently using density functional theory. Here we take a simplified approach to give an order-of-magnitude estimate for the nonrelativistic outer electron orbitals. For the expectation value of Eq. (B1) one can generally insert a resolution of the identity such that

$$\delta E_{ae} = -ia_0 \tilde{g} \left[\langle \Psi | \boldsymbol{p} | \Psi \rangle \cdot \langle \Psi | \boldsymbol{\sigma} | \Psi \rangle + \sum_{n \neq \Psi} \langle \Psi | \boldsymbol{p} | n \rangle \cdot \langle n | \boldsymbol{\sigma} | \Psi \rangle \right].$$
 (B3)

In the subsequent steps we ignore the off-diagonal terms in Eq. (B3). For an insulating state the excited states are separated by the gap and their contributions to Eq. (B3) are expected to be small. A realistic estimate taking them into account will have to be done using *ab initio* methods and will be a subject of subsequent work. We thus approximate

$$\delta E_{ae} \approx -ia_0 \tilde{g} \langle \Psi | \boldsymbol{p} | \Psi \rangle \cdot \langle \Psi | \boldsymbol{\sigma} | \Psi \rangle. \tag{B4}$$

To have a ferroelectric polarization, i.e., to account for the misalignment of charge centres, one needs a linear combination of an even and odd orbital parity component, labelled by subscript \pm :

$$|\Psi\rangle = a|\Psi_{+}\rangle + b|\Psi_{-}\rangle, \tag{B5}$$

as illustrated in Fig. 6, resulting in

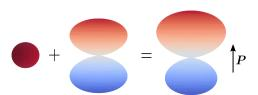


FIG. 6. Illustration of the ferroelectric polarization P generated by a mixed orbital state, consisting of Ψ_+ (s-wave) and Ψ_- (p_z -wave), with color representing charge density.

$$\langle \Psi | \boldsymbol{p} | \Psi \rangle = -2i\hbar \operatorname{Re} \{ a^* b \} \langle \Psi_+ | \boldsymbol{\nabla} | \Psi_- \rangle. \tag{B6}$$

The electric polarization takes the form $\mathbf{P} = \rho_e \int d\mathbf{r} \ \mathbf{r} |\Psi(\mathbf{r})|^2 = \rho_e \langle \Psi | \mathbf{r} | \Psi \rangle$, where ρ_e is the charge density. This noticeably vanishes for any pure orbital state. However, for the mixed orbital state of Eq. (B5) we get

$$\mathbf{P} = 2\rho_e \operatorname{Re}\{a^*b\} \langle \Psi_+ | \mathbf{r} | \Psi_- \rangle \propto \frac{e}{a_B} \langle \Psi | \mathbf{p} | \Psi \rangle,$$
(B7)

if the (atomic) spatial variations take place over the scale of the Bohr radius, a_B . Hence Eq. (B7) shows that essentially

$$\boldsymbol{P} \simeq \frac{2e}{a_B} \operatorname{Re} \{a^* b\} \langle \Psi_+ | \boldsymbol{\nabla} | \Psi_- \rangle.$$
 (B8)

The spin expectation value defines a magnetic moment in the ferromagnetic phase, $\langle \Psi | \boldsymbol{\sigma} | \Psi \rangle = -\frac{2}{g_s \mu_B} \boldsymbol{\mu}$, where g_s is the effective electron g-factor, μ_B is the Bohr magneton, and $\boldsymbol{\mu}$ is the total magnetic moment of the unit cell. The microscopic contributions are summed over individual spins in the unit cell (giving $\boldsymbol{\mu}$). In the ferromagnetic state we get

$$\delta E_{ae} \approx a_0 \tilde{g} \frac{2\hbar}{g_s \alpha e^2} \mathbf{P} \cdot \boldsymbol{\mu} = a_0 \tilde{g} \frac{2\hbar}{g_s \alpha e^2} V_{\text{uc}} \mathbf{P} \cdot \boldsymbol{M}, \tag{B9}$$

where α is the fine structure constant and the subscript "uc" refers to the unit cell. This demonstrates how a macroscopic $P \cdot M$ coupling results from the axion-fermion coupling in a multiferroic. The above contributions add up coherently over a macroscopic number of unit cells, as dictated by the ferroic domain size. When comparing to the definition of $\chi \theta_{ae}$ in Eq. (6), we arrive at the effective dimensionless coupling:

$$\chi \theta_{ae} \equiv g_{ae} \frac{a_0 m_a \hbar}{m_e^2 c^2 g_s \alpha e^2} \sqrt{\frac{\varepsilon_0}{\mu_0}} \sim 7.7 \times 10^{-11} g_{ae}, \tag{B10}$$

$$\delta E_{ae}^{\rm tot} \approx L_{\rm domain}^3 \ \chi \theta_{ae} \sqrt{\frac{\mu_0}{\varepsilon_0}} \ \boldsymbol{P} \cdot \boldsymbol{M}.$$
 (B11)

Though the effective coupling is small, the total energy scales with volume and hence takes advantage of the coherent state of the material. For representative parameters $g_{ae} = 10^{-13}$, $M_0 = 10$ Oe, $P_0 = 0.7 \,\mu\text{C/cm}^2$, and $L_{\text{domain}} = 1 \,\text{mm}$ the deposited energy from the axion is $\delta E_{ae} = 0.1 \,\text{neV}$.

Appendix C: Relativistic corrections

The first relativistic correction to the Hamiltonian of Eq. (5) in natural units is

$$H_{\rm rel} = -\frac{i}{4} \frac{g_{ae}}{m_e^2} (\partial_t a) \frac{\nabla^2}{m_e^2} (\boldsymbol{\sigma} \cdot \boldsymbol{\nabla}). \tag{C1}$$

The scale of this correction with respect to the leading term we consider, Eq. (B1), is on the order of

$$\langle H_{\rm rel}/H_{ae}\rangle \sim \frac{Z^2 e^2}{a_B m_e c^2} \sim 10^{-1},$$
 (C2)

which holds for the deepest electronic states of Lu (Z = 71), and with a_B being the Bohr radius, and H_{ae} given by Eq. (B1). Hence we conclude that for materials of interest the next-to-leading order term in the relativistic expansion of the axion-electron coupling is subdominant.

Appendix D: Details of the dynamics

We consider spatially homogeneous solutions of the longitudinal modes of Eqs. (7) and (8), and ignore the time dependence of \mathbf{P} :

$$\mathbf{P}(t, \mathbf{x}) = P \,\hat{e},$$

$$\mathbf{M}(t, \mathbf{x}) = M(t) \,\hat{e},$$
(D1)

with \hat{e} being a unit vector dictating the direction of the spontaneous magnetization/polarization. The dynamics is governed by the coupled equations

$$\alpha_{M}\ddot{M} + \gamma_{M}(T - T_{C_{M}})M + 2\lambda_{M}M^{3} + \frac{c}{2}(\alpha + \chi\theta)P = 0,$$

$$\gamma_{P}(T - T_{C_{P}})P + 2\lambda_{P}P^{3} + \frac{1}{2c}(\alpha + \chi\theta)M = 0.$$
(D2)

Denote by M_0 and P_0 the values of the static polarizations in the absence of the axion field. These solve equations (D2) with the time derivative and θ set to zero. Now linearizing Eqs. (D2) around this static solution, $M = M_0 + \delta M$, $P = P_0 + \delta P$ produces

$$\alpha_M \delta \ddot{M} + m_M^2 \delta M + \frac{c}{2} [(\alpha + \chi \theta) \delta P + P_0 \chi \theta] = 0,$$
 (D3)

$$m_P^2 \delta P + \frac{1}{2c} [(\alpha + \chi \theta) \delta M + M_0 \chi \theta] = 0, \tag{D4}$$

where we defined the (dimensionless) effective masses about equilibrium:

$$m_M^2 \equiv \gamma_M (T - T_{C_M}) + 6\lambda_M M_0^2, \tag{D5}$$

$$m_P^2 \equiv \gamma_P (T - T_{C_P}) + 6\lambda_P P_0^2. \tag{D6}$$

Now we solve for δP , and also neglect terms $\propto \delta P \theta$, $\delta M \theta$ as second order quantities. Thus we arrive at an equation in the form of a standard driven harmonic oscillator

$$\delta \ddot{M} + \eta_M \delta \dot{M} + \omega_M^2 \delta M = \frac{1}{2\alpha_M} \left(\frac{\alpha M_0}{2m_P^2} - cP_0 \right) \chi \theta, \tag{D7}$$

$$\omega_M^2 \equiv \frac{1}{\alpha_M} \left[m_M^2 - \frac{\alpha^2}{4m_P^2} \right]. \tag{D8}$$

We have inserted by hand a phenomenological damping term $\sim \eta_M$ into Eq. (D7), which does not follow from the preceding equations but is expected on physical grounds, to model dissipation in the system. The driving term is proportional to the axion field. This is expected to oscillate, $\theta = \theta_0 \exp(i\omega_a t)$, with the frequency associated to its rest mass energy $\omega_a = (c^2/\hbar)m_a$. We may therefore write down the linear response of the magnetization, as a function of the frequency:

$$\left| \frac{\delta M}{\theta_0} \right| = \frac{1}{\sqrt{\left(\omega_a^2 - \omega_M^2\right)^2 + \eta_M^2 \omega_a^2}} \frac{\chi}{2\alpha_M} \left| \frac{\alpha M_0}{2m_P^2} - cP_0 \right|. \tag{D9}$$

The first term on the right hand side is the standard factor displaying the resonance between the magnetic response and the axion field when $\omega_a = \omega_M$. A key question is how close we can tune the properties of our system to maximize the response function of Eq. (D9).

Appendix E: Static solution

The full expressions for the first terms in the series expansion of $M_0(\theta)$ as appearing in Eq. (12) are given by

$$\begin{split} M_{0}(\theta) &= M_{0}(0) + \chi\theta f + \mathcal{O}(\theta^{2}), \\ M_{0}(0) &= \frac{3^{2/3}\alpha^{2}\lambda_{M} + \sqrt[3]{3}m_{P}^{2}\left(\left(l - 9\alpha c\lambda_{M}^{2}P_{0}\right)^{2/3} + 2\sqrt[3]{3}\gamma_{M}\lambda_{M}(T_{C_{M}} - T)\right)}{6\lambda_{M}m_{P}^{2}\left(l - 9\alpha c\lambda_{M}^{2}P_{0}\right)^{1/3}}, \\ f &= \left[\frac{\alpha l\left(9c^{2}P_{0}^{2}m_{P}^{6}\lambda_{M} - \left(\alpha^{2} + 2m_{P}^{2}\gamma_{M}\left(T_{C_{M}} - T\right)\right)^{2}\right)}{\lambda_{M}\left(27\alpha^{2}c^{2}P_{0}^{2}m_{P}^{6}\lambda_{M} - \left(\alpha^{2} + 2m_{P}^{2}\gamma_{M}\left(T_{C_{M}} - T\right)\right)^{3}\right)} - \frac{2\sqrt[3]{3}\left(\frac{\alpha^{2}}{2m_{P}^{2}} + \gamma_{M}\left(T_{C_{M}} - T\right)\right)\left(\frac{\alpha l\left(9c^{2}P_{0}^{2}m_{P}^{6}\lambda_{M} - \left(\alpha^{2} + 2m_{P}^{2}\gamma_{M}\left(T_{C_{M}} - T\right)\right)^{2}\right) - 3cP_{0}\lambda_{M}^{2}\right)}{\left(l - 9\alpha cP_{0}\lambda_{M}^{2}\right)^{2/3}} + \frac{2\sqrt[3]{3}\alpha\sqrt[3]{l - 9\alpha cP_{0}\lambda_{M}^{2}}}{m_{P}^{2}} - 3cP_{0}\lambda_{M}\right] / \left[23^{2/3}\left(l - 9\alpha cP_{0}\lambda_{M}^{2}\right)^{2/3}\right], \end{split}$$

$$(E1)$$

$$l &= \frac{1}{m_{P}^{3}}\left[81\alpha^{2}c^{2}P_{0}^{2}m_{M}^{6}\lambda_{M}^{4} - 3\lambda_{M}^{3}\left(\alpha^{2} + 2m_{P}^{2}\gamma_{M}\left(T_{C_{M}} - T\right)\right)^{3}\right]^{1/2}.$$

Appendix F: Signal-to-noise ratio

To give an estimate of the signal-to-noise ratio for the schematic setup of Fig. 1, we here compare the magnitude of the axion induced magnetic field to presently achievable sensitivity levels for white noise in SQUIDs.

From the response of Eq. (10), we obtain a (vacuum) magnetic response of magnitude $\delta M \approx 0.35$ aT ($\delta M \approx 0.31$ aT) at $\omega_a = \omega_M$ ($\omega_a \ll \omega_M$), i.e., on (off) resonance, at $T - T_{C_M} = 1~\mu\text{K}$ and using the parameters of Fig. 3, which are motivated by the compound h-LSFO. We reiterate, however, that at resonance the response is controlled by the loss rate $\delta M \propto 1/\eta_M$, which experimentally may well be the limiting factor.

A key aspect of our proposal is that our signal will add *coherently* over the surface area of the sample, limited only by the maximum ferromagnetic domain size available. Given a linear domain size of 1 mm, we estimate the total magnetic flux measured over the whole area of the surface (1 mm²). This gives on the order of $10^{-8}\Phi_0$, where $\Phi_0 \equiv (hc)/2e$ is the fundamental flux quantum.

On the other hand, presently available SQUID technologies [24, 97–99] can reach white noise sensitivities as low as $12 \text{ n}\Phi_0/\sqrt{\text{Hz}}$ (though 1/f noise, of which origin is not fully understood, usually limits the sensitivity at frequencies $f \lesssim 1 \text{ kHz}$). Therefore we find that in order to reach a signal-to-noise ratio of $S/N \sim 1$, we require a bandwidth of $\sim 1 \text{ Hz}$, and so a total measurement integration time of $\sim 1 \text{ s}$.

Both loss and the bandwidth dependence of S/N likely are more restrictive in practice [20]. Finally, we note that impurities may be another relevant and leading threat against the success of the scheme proposed here. Similar issues may, however, be even more pressing in doped topological insulators, which tend to suffer from residual bulk conductance and charge puddles [100].

Appendix G: Density functional theory calculation details

Our density functional theory (DFT) calculations were performed with the Vienna *ab initio* simulation package (VASP) with projector augmented waves and the PBE exchange-correlation functional. We treated Lu (5s, 5p, 6s), Fe (3d, 4s, 4p), O (2s, 2p) electrons as valence. We used a plane wave energy cutoff of 600 eV and a Γ -centered k-point grid of $6 \times 6 \times 2$. Since semilocal density functionals suffer from the well-documented self-interaction error, we use DFT+U to effectively treat the Fe-d orbitals. In this case, we define an effective $U_{\rm eff} \equiv U - J$ and select a value of $U_{\rm eff} = 4$ eV for the Fe-d orbitals, consistent with previous studies on h-LuFeO₃ [78].

We used the PBEsol functional for structural optimizations, which is specifically tailored for accurate forces in solids [101]. Structural optimizations of the unit cell shape and size in addition to the internal coordinates were performed until the Hellman–Feynman forces were less than $0.01~{\rm eV/\AA}$ with the resulting lattice parameters given in the Table I. The spontaneous polarization was calculated using the Berry-phase approach with interpolated structures between the nonpolar and polar hexagonal structures used to obtain consistent branch cuts for the calculated polarization. Spin-orbit coupling was included self-consistently for all calculations.

TABLE I. Lattice parameters for the high-symmetry $P6_3/mmc$ and low-symmetry $P6_3cm$ phases of LuFeO₃ calculated using PBEsol. The last row are the measured lattice parameters from experiment taken from Magome *et al.* [102].

Space Group	a (Å)	c (Å)
$P6_3/mmc$	3.438 (Th.)	11.592 (Th.)
$P6_3cm$	5.941 (Th.)	11.523 (Th.)
	5.965 (Exp.)	11.702 (Exp.)