Lévy on-off intermittency

Adrian van Kan,* Alexandros Alexakis,[†] and Marc-Etienne Brachet[‡]

Laboratoire de Physique de l'Ecole normale supérieure, ENS, Université PSL,

CNRS, Sorbonne Université, Université de Paris, F-75005 Paris, France

(Dated: December 6, 2021)

We present a new form of intermittency, Lévy on-off intermittency, which arises from multiplicative α -stable white noise close to an instability threshold. We study this problem in the linear and nonlinear regimes, both theoretically and numerically, for the case of a pitchfork bifurcation with fluctuating growth rate. We compute the stationary distribution analytically and numerically from the associated fractional Fokker-Planck equation in the Stratonovich interpretation. We characterize the system in the parameter space (α, β) of the noise, with stability parameter $\alpha \in (0, 2)$ and skewness parameter $\beta \in [-1, 1]$. Five regimes are identified in this parameter space, in addition to the well-studied Gaussian case $\alpha = 2$. Three regimes are located at $1 < \alpha < 2$, where the noise has finite mean but infinite variance. They are differentiated by β and all display a critical transition at the deterministic instability threshold, with on-off intermittency close to onset. Critical exponents are computed from the stationary distribution. Each regime is characterized by a specific form of the density and specific critical exponents, which differ starkly from the Gaussian case. A finite or infinite number of integer-order moments may converge, depending on parameters. Two more regimes are found at $0 < \alpha \leq 1$. There, the mean of the noise diverges, and no critical transition occurs. In one case the origin is always unstable, independently of the distance μ from the deterministic threshold. In the other case, the origin is conversely always stable, independently of μ . We thus demonstrate that an instability subject to non-equilibrium, power-law-distributed fluctuations can display substantially different properties than for Gaussian thermal fluctuations, in terms of statistics and critical behavior.

I. INTRODUTION

On-off intermittency is a common phenomenon in nonequilibrium physical systems, which is characterized by an aperiodic switching between a large-amplitude "on" state and a small-amplitude "off" state. It was originally studied theoretically in the context of lowdimensional deterministic chaos and nonlinear maps [1–4] and has since then been observed in numerous experimental setups ranging from electronic devices [5], spinwave instabilities [6], liquid crystals [7, 8] and plasmas [9] to multistable laser fibers [10], sediment transport [11], human balancing motion [12, 13] and blinking quantum dots in semiconductor nanocrystals [14, 15]. On-off intermittency has also been observed in numerical simulations of turbulence in thin layers [16, 17] and magnetohydroydnamic dynamo flows [18–20].

From a theoretical perspective, on-off intermittency arises in the presence of multiplicative noise close to an instability threshold. Therefore it is natural to study it using appropriate stochastic models, such as

$$\frac{dX}{dt} = (f(t) + \mu)X - \gamma X^3, \tag{1}$$

i.e. a supercritical pitchfork bifurcation [21] with a fluctuating growth rate, where μ is the deterministic growth rate, and f(t) is usually zero-mean, Gaussian,

white noise, $\langle f(t) \rangle = 0$, $\langle f(t)f(t') \rangle = 2\delta(t-t')$, in terms of the ensemble average $\langle \cdot \rangle$. In this study, we adopt the Stratonovich interpretation [22] of eqn. (1), unless stated otherwise. We may take X to be non-negative, since sign changes are incompatible with the exact solution of (1) given in [23] and in appendix A. For Gaussian noise, the exact stationary probability density function (PDF) is known to be $p(x) = Nx^{-1+\mu}e^{-\frac{\gamma}{2}x^2}$ with normalisation N, for $\mu > 0$ [24]. For $\mu \leq 0$, the distribution approaches $\delta(x)$ at late times, with the cumulative distribution function (CDF) (the integral of the PDF up to x) converging to 1 for all x > 0. In that case, all moments of the stationary density vanish. For $\mu > 0$ the moments of X scale as $\langle X^n \rangle \propto \mu^{c_n}$ with the critical exponents $c_n = 1$ for all n > 0, see [23]. The c_n for Gaussian noise are different from their deterministic "mean field" values, which are $c_n = n/2$. This is an instance of anomalous scaling, a phenomenon which has received much attention in various areas of physics, in particular in the context of continuous phase transitions at equilibrium and critical phenomena [25, 26], as well as in turbulence [27, 28].

Here, we introduce $L\acute{evy}$ on-off intermittency as the case where f(t) is given by Lévy white noise, whose PDF is an α -stable distribution featuring power-law tails associated with extreme events in terms of noise amplitude [29, 30]. The Gaussian distribution (which is a special case of α -stable distributions) is of fundamental importance due to its stability: by the central limit theorem [31], it constitutes an attractor in the space of PDFs with finite variance. Similarly, by the generalized central limit theorem [32, 33], non-Gaussian α -stable dis-

^{*} adrian.van.kan@phys.ens.fr

[†] alexakis@phys.ens.fr

[‡] marc.brachet@gmail.com

tributions constitute an attractor in the space of PDFs whose variance does not exist. Non-Gaussian fluctuations, which may often be modeled as α -stable, are found in incompletely thermalized systems or, in general, in systems driven away from thermal equilibrium: non-equilibrated heat reservoirs can be considered as a source of non-Gaussian noise [29, 34].

If X(t) solves equation (1) with f(t) being Lévy white noise, then $Y = \log X(t)$ is said to perform a Lévy *flight* in a particular anharmonic potential. Lévy flights were first introduced by Mandelbrot in [35] and have since found numerous applications, such as anomalous diffusion, for instance in different fluid flows, [36–39], the statistics of 2-D fluid turbulence [40], plasma turbulence [41], finance [42], climatology [43, 44], animal foraging [45, 46], human mobility [47] (although a debate about the applicability in the latter two cases is ongoing [48, 49]), COVID-19 spreading [50], human balancing motion [51] and more [52, 53]. We stress that, while Lévy flights are characterized by rare, large jumps that may be called intermittent, the phenomenon of on-off intermittency is distinct from Lévy flights, in that it specifically arises from multiplicative noise near an instability threshold. Fluctuations obeying heavy-tailed distributions have also been observed for neuron activity patterns in the human brain [54]. Moreover, Lévy walks, a class of random processes similar to Lévy flights with increments following a heavy-tailed PDF, but with each step taking finite time [55, 56], have been proposed as a model of blinking quantum dots in semiconductor nanocrystals [57, 58]. We highlight that blinking quantum dots and human balancing motion are two examples which exhibit both Lévy statistics and on-off intermittency. Furthermore, very recently, in an idealized model of three-dimensional perturbations in two-dimensional flows, described in the companion paper to this study, [59], it was found that the perturbation amplitude obeyed equation (1) with an approximately white noise whose PDF had power-law tails due to the power-law structure of the velocity fields involved. The findings of the companion paper originally motivated the present study and suggested a rationale for numerically observed jump-like growth signals of threedimensional perturbations in rapidly rotating turbulence [60].

A significant body of theoretical literature is devoted to Lévy flights in potentials, driven by additive Lévy noise, [61–68], as well as to stochastic processes driven by multiplicative Lévy noise [69–73]. For additive noise, it has been shown that Lévy flights in a quartic or steeper potential possess finite mean and variance, for all parameters of the Lévy noise [63]. Many classical problems which are well studied for Gaussian noise have been revisited using Lévy noise, such as the escape from a potential well [74–78], noise-induced transitions and stochastic resonance [79–83], oscillators under the influence of noise [62, 84, 85], the Verhulst model [86], the Lévy rachet [87] and Josephson junctions subject to Lévy noise [88–93]. However, despite this impressive body of work, while the impact of colored noise [23, 94–98] and higher dimensions [99] on on-off intermittency have received attention, the theory of on-off intermittency due to multiplicative Lévy noise close to an instability threshold has not been studied systematically before, to the best of our knowledge.

Here, we show theoretically and numerically that for Lévy white noise, the phenomenology of equation (1) can differ starkly from the case of Gaussian white noise. In some cases, the origin never changes stability – there is no critical point. When there is a critical point, the critical behavior and the properties of on-off intermittency near onset depend non-trivially on the parameters of the Lévy noise. It is shown that in stationary state a finite or infinite number of integer-order moments may exist, depending on the parameters of the noise.

The remainder of this paper is structured as follows. In section II, we present the theoretical background of this study. In section III, we analyse the linear ($\gamma = 0$) regime. In section IV, we present analytical results on the nonlinear ($\gamma > 0$) statistically stationary state and verify our results against numerical solutions of the stationary fractional Fokker-Planck and Langevin equations. Finally in section V, we discuss our results and conclude.

II. THEORETICAL BACKGROUND

Here, we introduce aspects of the theory of stable PDFs and describe how they are related to Lévy flights.

A. Properties of α -stable probability densities

For parameters $\alpha \in (0,2], \beta \in [-1,1]$, the α -stable PDF for a random variable Y is denoted by $\wp_{\alpha,\beta}(y)$ and defined by its characteristic function (i.e. Fourier transform),

$$\varphi_{\alpha,\beta}(k) = \exp\left\{-|k|^{\alpha}[1-i\beta\operatorname{sgn}(k)\Phi(k)]\right\},$$
 (2)

with

$$\Phi(k) = \begin{cases} \tan\left(\frac{\pi\alpha}{2}\right) & \alpha \neq 1\\ -\frac{2}{\pi}\log(|k|) & \alpha = 1 \end{cases}, \quad (3)$$

see [33]. A standard method for simulating stable random variables is given in [100]. Note that (2) is not the most general form possible: there may be a scale parameter in the exponential, which we set equal to one. One refers to α as the stability parameter. For $\alpha = 2$, where β is irrelevant since $\Phi = 0$, one recovers the Gaussian distribution. In the following, we consider $\alpha < 2$. The parameter β , known as the skewness parameter, measures the asymmetry of of the distribution, where $\beta = 0$ corresponds to a symmetric PDF, while $|\beta| = 1$ is referred to as maximally skewed. When $\beta \neq 0$, the most probable value of y, given by the maximum of $\wp_{\alpha,\beta}(y)$, differs from the average value of y, which is equal to zero here when it exists. We highlight the symmetry relation

$$\wp_{\alpha,\beta}(y) = \wp_{\alpha,-\beta}(-y),\tag{4}$$

which follows directly from the definition. Importantly, there are two different possible asymptotic behaviors that a stable distribution can display. When $|\beta| < 1$, there are two long ("heavy") power-law tails, at $y \to \pm \infty$,

$$\wp_{\alpha,\beta}(|y| \to \infty) \propto \{1 + \beta \operatorname{sign}(y)\}|y|^{-1-\alpha}.$$
 (5)

The presence of power-law tails implies that the stable PDF has a finite mean (equal to zero), but a diverging variance for $1 < \alpha < 2$, while both mean and variance diverge for $\alpha \leq 1$. For $\beta = \pm 1$, the asymptotics given in (5) break down on one side. In this case, there is a short exponential tail on the side where the power law breaks down and only a single long power-law tail remains. For $1 \leq \alpha < 2, \ \wp_{\alpha,\beta=\pm 1}(y)$ is supported on \mathbb{R} . By contrast, for $\alpha < 1$ and $\beta = \pm 1$, the probability density is onesided, with the exponential tail vanishing at the origin, such that $\wp_{\alpha,\beta=1}(y) = 0$ at $y \leq 0$ and $\wp_{\alpha,\beta=-1}(y) = 0$ at $y \ge 0$, which is consistent with the symmetry (4). Both for $1 < \alpha < 2$, $\beta = -1$ as $y \to +\infty$, and for $\alpha < 1$, $\beta = 1$ as $y \to 0^+$, the leading-order asymptotic form of the short tail of the stable PDF can be obtained by Laplace's method and is given by

$$\wp_{\alpha,\beta}(y) \sim c_0 y^{\frac{1-\alpha/2}{\alpha-1}} \exp\left(-c_1 y^{\frac{\alpha}{\alpha-1}}\right),\tag{6}$$

where c_0 , c_1 are positive, α -dependent constants, cf. theorem 4.7.1 in [33]. Note that this reduces to a Gaussian when $\alpha = 2$. By the symmetry of eq. (4), the same result holds, with y replaced by -y, for $1 < \alpha < 2$, $\beta = +1$ as $y \to -\infty$ and at $\alpha < 1$, $\beta = -1$ as $y \to 0^-$. The different behaviors are illustrated for three cases in figure 1. Unfortunately, useful explicit expressions for the stable PDF only exist in a small number of special cases.

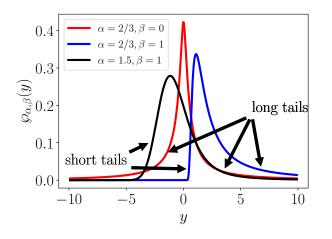


FIG. 1. Illustration of long power-law tails and short exponential tails in the stable distributions discussed in the text.

B. Lévy flights and the space-fractional Fokker-Planck equation

Consider the Langevin equation (1) with f(t) being white "Lévy" noise. More precisely, for a given time step dt, we let $f(t)dt = dt^{1/\alpha}F(t)$, where F(t) obeys the alpha-stable PDF $\wp_{\alpha,\beta}(F)$, defined by (2), and is drawn independently for any time t, [39]. Since the Langevin equation (1) involves a multiplicative noise term, one needs to decide on an interpretation thereof. As has been discussed in the literature, [70, 73], like in the Gaussian case, the two standard interpretations are the Stratonovich [22] interpretation, which preserves the rules of standard calculus, and the non-anticipating Itô [101] interpretation. According to the choice of interpretation, the probability density will be governed by a different form of the (space-)fractional Fokker-Planck equation (FFPE), so called since it involves fractional derivatives in the state variable. First consider the Stratonovich interpretation, such that $Y = \log(X)$ obeys the following equation with additive noise,

$$\frac{dY}{dt} = \mu - \gamma e^{2Y} + f(t), \tag{7}$$

which says that Y(t) performs a Lévy flight in the potential $V(Y) = -\mu Y + \frac{\gamma}{2}e^{2Y}$. The density associated with Y(t), denoted by $p_y(y,t)$, then obeys the FFPE

$$\partial_t p_y(y,t) = -\partial_y \left[\left(\mu - \gamma e^{2y} \right) p_y(y,t) \right] + \mathcal{D}_y^{\alpha,\beta} p_y(y,t), \quad (8)$$

[102], where the fractional derivative operator

$$\mathcal{D}_{y}^{\alpha,\beta}g(y) = -\frac{(1+\beta)D_{+}^{\alpha}g(y) + (1-\beta)D_{-}^{\alpha}g(y)}{2\cos\left(\frac{\alpha\pi}{2}\right)},\quad(9)$$

for an arbitrary function g(y), is known as the Riesz-Feller fractional derivative of order α and skewness β [103]. It can be expressed in terms of the left and right Riemann-Liouville fractional derivatives, which for $1 < \alpha < 2$ are given by [64, 104],

$$(D^{\alpha}_{+}g)(y) = \frac{1}{\Gamma(2-\alpha)} \frac{d^2}{dy^2} \int_{-\infty}^{y} \frac{g(z)dz}{(y-z)^{\alpha-1}}$$
(10)

and

$$(D^{\alpha}_{-}g)(y) = \frac{1}{\Gamma(2-\alpha)} \frac{d^2}{dy^2} \int_y^{\infty} \frac{g(z)dz}{(z-y)^{\alpha-1}}.$$
 (11)

For $0 < \alpha < 1$, the definitions are similar [104],

$$(D^{\alpha}_{+}g)(y) = +\frac{1}{\Gamma(1-\alpha)}\frac{d}{dy}\int_{-\infty}^{y}\frac{g(z)dz}{(y-z)^{\alpha}},\qquad(12)$$

and

$$(D^{\alpha}_{-}g)(y) = -\frac{1}{\Gamma(1-\alpha)}\frac{d}{dy}\int_{y}^{\infty}\frac{g(z)dz}{(z-y)^{\alpha}}.$$
 (13)

For $\alpha = 2$, one has $\mathcal{D}_{y}^{\alpha,\beta} = \partial_{y}^{2}$. The Riemann-Liouville fractional derivatives have a simple Fourier transform, $\mathcal{F}[D_{\pm}^{\alpha}f](k) = (\pm ik)^{\alpha}\mathcal{F}[f](k)$, see chapter 7 of [104], which is often invoked. However, our analysis will be performed mostly in physical space. Once the solution to equation (8) is known, then the probability density $p_{x}(x,t)$ associated with the original variable X(t) is given by

$$p_x(x,t) = \frac{1}{x} p_y(\log(x), t).$$
 (14)

If, instead of the Stratonovich interpretation, one adopts the Itô interpretation, then the FFPE is given by

$$\partial_t p_x(x,t) = -\partial_x \left[(\mu x - \gamma x^3) p_x(x,t) \right] + \mathcal{D}_x^{\alpha,\beta}(x^\alpha p_x(x,t)),$$
(15)

as derived in [102].

We continue in the Stratonovich interpretation. In the absence of nonlinearity, when $\gamma = 0$, one can solve in Fourier space for a delta-peaked initial condition, e.g. X(0) = 1, which leads to the fundamental solution given in [103],

$$p_x(x,t) = \frac{\wp_{\alpha,\beta}\left(\frac{\log(x) - \mu t}{t^{1/\alpha}}\right)}{t^{1/\alpha}x} \tag{16}$$

where $\wp_{\alpha,\beta}(\cdot)$ is the α -stable PDF whose Fourier transform is given in eq. (2). The corresponding cumulative probability distribution (CDF) is

$$P(x < \chi) = \mathcal{P}_{\alpha,\beta}\left(\frac{\log(\chi) - \mu t}{t^{1/\alpha}}\right), \qquad (17)$$

in terms of the α -stable CDF $\mathcal{P}_{\alpha,\beta}(z) = \int_{-\infty}^{z} \wp_{\alpha,\beta}(z')dz'$. Clearly, equation (16) holds for the Gaussian case of $\alpha = 2$, the familiar log-normal distribution. By analogy with the latter, for $0 < \alpha < 2$ the PDF in eq. (16) is known as the log-stable PDF and the associated process as the *log-stable process*. For $0 < t < \infty$, the moments of the log-stable PDF are only finite for $\beta = -1$. This is because it is the only case where the α -stable PDF does not have a heavy tail of the form (5) at $+\infty$. When a heavy tail is present ($\beta > -1$), then averaging over $e^{ny} = x^n$ for any n > 0 does not give a finite result. For this reason the associated stochastic process with $\beta = -1$ is also known as the *finite-moment log-stable process*. It is well known, in particular in finance, see [105] (there, only $1 < \alpha < 2$ is considered).

III. LINEAR THEORY

Here we study the late-time limit of solution (16) corresponding to eq. (1) with $\gamma = 0$, starting from a localized initial condition at x > 0, to determine the stability of the origin x = 0. This will be helpful later for interpreting the nonlinear ($\gamma > 0$) results.

A. The Gaussian case

First, for illustration, consider the Gaussian case $\alpha = 2$ in (16), which gives the log-normal PDF for X

$$p_x(x,t) = \frac{1}{x\sqrt{2\pi t}} \exp\left(\frac{-(\log(x) - \mu t)^2}{2t}\right).$$
 (18)

The probability $P(x < \chi)$ to find the system at $x < \chi$ after time t is given by the CDF in eq. (17), which here equals

$$P(x < \chi) = \frac{1}{2} \left[1 + \operatorname{erf}\left(\frac{\log(\chi) - \mu t}{\sqrt{2t}}\right) \right], \quad (19)$$

where $\operatorname{erf}(x)$ is the error function. Considering the limit of late times $t \to \infty$ for fixed χ , using that $\operatorname{erf}(x \to \pm \infty) = \pm 1$, one deduces that $P(x < \chi) \to 1$ if $\mu < 0$, while $P(x < \chi) \to 0$ if $\mu > 0$. This indicates that at $\mu = 0$ the origin x = 0 goes from asymptotically stable to unstable.

Alternatively, one might attempt to determine the stability of the origin by studying the moments of X as a function of time. For $\alpha = 2$, the FFPE in (8) reduces to the the ordinary Fokker-Planck equation

$$\partial_t p_y(y,t) = -\mu \partial_y p_y(y,t) + \partial_y^2 p_y(y,t).$$
(20)

Multiplying by $\exp(ny) = x^n$ and integrating over y, one arrives, upon integrating by parts, at the relation

$$\partial_t \langle X^n \rangle = \left(\mu n + n^2\right) \langle X^n \rangle, \qquad (21)$$

which implies that

$$\langle X^n(t)\rangle = X_0^n e^{\lambda_n(\mu)t},\tag{22}$$

for an initial condition $X(0) = X_0$, with the growth rate $\lambda_n(\mu) = (n\mu + n^2)$. Importantly, the value of μ where the growth rate of $\langle X^n \rangle$ vanishes, denoted $\mu_c(n)$, depends on n and is given by $\mu_c(n) = -n$. We have shown based on the CDF that the system is stable for $\mu < 0$. However, equation (22) indicates that for n large enough, $\langle X^n \rangle$ grows exponentially in time even for $\mu < 0$. This is due to rare transient excursions to large y, which give a non-negligible contribution since e^{ny} is large. Thus, the moments are not the correct indicator for stability in the system (1) with $\gamma = 0$ and one needs to be careful when concluding stability based on them. However, as discussed in [106], the limit of $\mu_c(n)$ as $n \to 0$ does indicate the correct threshold, namely $\mu = 0$. This is because that limit is related to the growth of $\langle \log(X(t)) \rangle$, which weighs large-X contributions less strongly.

B. The general α -stable case: moments

In the general α -stable case the solution is the logstable distribution given in (16). When $\beta > -1$, moments $\langle X^n \rangle$ diverge for any n > 0, as described above. Thus no stability criterion can be derived based on the moments.

For the special case $\beta = -1$, the moments $\langle X^n \rangle$ exist and can be calculated. While the moments have been given in the literature before in the Itô interpretation, see [105], we give a novel (to our knowledge) derivation in the Stratonovich interpretation. For $\beta = -1$ the FFPE reads

$$\mathcal{D}_{y}^{\alpha,\beta=-1}f(y) = -\sec(\alpha\pi/2)D_{-}^{\alpha}f(y), \qquad (23)$$

with D^{α}_{-} given by (10). Following the steps made in the Gaussian case, we multiply (8) by e^{ny} and integrate over y. Fractional integration by parts obeys

$$\int_{-\infty}^{\infty} f(y)(D_+^{\alpha}g)(y)dy = \int_{-\infty}^{\infty} (D_-^{\alpha}f)(y)g(y)dy, \quad (24)$$

for sufficiently well-behaved functions f and g such that the fractional derivatives and integrals exist, [104]. Here, this requires $\beta = -1$. Furthermore, note that

$$D^{\alpha}_{+}(e^{ny}) = n^{\alpha}e^{ny}, \qquad (25)$$

which for $0 < \alpha < 1$ and $1 < \alpha < 2$ follows directly from the definition of D^{α}_{+} in eqs. (10), (12) upon changing integration variables to u = y - z. One obtains

$$\partial_t \langle X^n \rangle = [n\mu - \sec(\pi\alpha/2)n^\alpha] \langle X^n \rangle,$$
 (26)

such that

$$\langle (X(t))^n \rangle = X_0^n e^{\lambda_n^S t}, \qquad (27)$$

with

$$\lambda_n^S = \left[n\mu - \sec(\alpha\pi/2)n^\alpha\right].$$
 (28)

Hence, the value of μ where the growth rate vanishes depends on n,

$$\mu_c(n) = \sec(\alpha \pi/2) n^{\alpha - 1}.$$
(29)

For $\alpha = 2$, this reduces to the Gaussian result. For completeness, we note that the growth rate in the Itô interpretation given in [105] is similar (see their eq. (8)),

$$\lambda_n^I = \lambda_n^S + n \sec(\alpha \pi/2). \tag{30}$$

We have verified equation (27) for both $\alpha > 1$ and $\alpha < 1$ by computing the moments of the exact solution (16) numerically (not shown). However, the moments which we just computed for $\beta = -1$ are ill-suited for studying the linear stability problem. This is because, as in the Gaussian case, the moments are dominated by rare large-amplitude events. However, taking the limit $n \to 0$ in $\mu_c(n)$ following [106], where large amplitudes are weighted less strongly, one predicts the threshold to be at $\mu = 0$ for $\alpha > 1$ and at $\mu = \infty$ for $\alpha < 1$. In the following section, we consider the CDF of the log-stable process to deduce the asymptotic stability of the origin and show in particular that the $n \to 0$ predictions are correct.

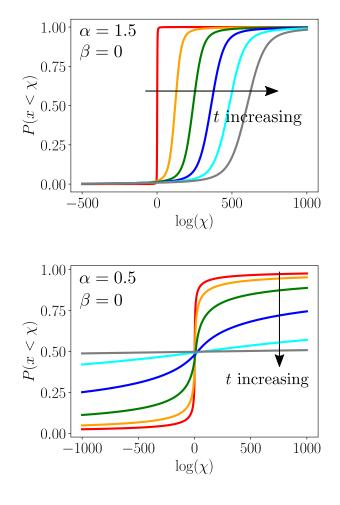


FIG. 2. CDF of log-stable law (16) for $\beta = 0$, $\alpha = 1.5$ (top panel) and $\alpha = 0.5$ (bottom panel) with $\mu = 1$ and time t increasing in the order red, orange, green, blue, cyan, grey. Clearly, the CDF shifts to the right as time increases in the top panel indicating that probability is leaking to $+\infty$, but takes the constant value 0.5 in the bottom panel, indicating that the probability leaking to both $+\infty$ and $-\infty$.

C. The general α -stable case: the CDF

Consider the log-stable CDF given in eq. (17). Figure 2 shows the time evolution of the CDF for $\beta = 0$ and $\alpha = 1.5$ (top panel), $\alpha = 0.5$ (bottom panel), both for $\mu = 1$. One observes that for $\alpha > 1$, probability shifts to the right due to the drift, indicating leakage to positive infinity. Conversely, for $\alpha < 1$, the CDF approaches a constant value, strictly larger than zero and strictly smaller than one, indicating that probability is leaking to both positive and negative infinity.

More precisely, for $1 < \alpha < 2$ and $\beta < 1$, $\mu > 0$ one may use eqns. (5) and (17) to show that at late times $(t \to \infty)$, for any given χ , the probability for $x < \chi$, is given by

$$P(x < \chi) \propto \frac{(1-\beta)t}{|\mu t - \log(\chi)|^{\alpha}} \propto (1-\beta)t^{1-\alpha}.$$
 (31)

Thus $P(x < \chi)$ decreases as time progresses, in agreement with our conclusion based the top panel of figure 2. A similar argument for $\mu < 0$ and the same range of α shows that in this case $P(x > \chi)$ decreases in time.

For $\beta = 1$ and the same range of α , taking the same limit, for $\mu > 0$, $t \to \infty$ and χ fixed, one finds using (6) and (17) that

$$P(x < \chi) \propto t^{\frac{1-\alpha}{2\alpha}} e^{-c_1 \mu^{\frac{\alpha}{\alpha-1}}t}, \qquad (32)$$

which also decays, this time exponentially fast, as t increases. Similarly for $\mu < 0$ and the same range of α , one can show that $P(x > \chi)$ decreases in time. In short, we find that for any α in the range $1 < \alpha < 2$, the probability leaks to $\log(x) \rightarrow \operatorname{sign}(\mu)\infty$ as $t \rightarrow \infty$ for the linear $(\gamma = 0)$ problem.

If $0 < \alpha < 1$, then for any μ and fixed χ as $t \to \infty$, the argument of the CDF in (17), $(\log(\chi) - \mu t)t^{-1/\alpha} \to 0$, such that

$$P(x < \chi) \to \mathcal{P}_{\alpha,\beta}(0), \tag{33}$$

where the right-hand side is the α -stable CDF evaluated at zero, which is a μ -independent constant. For $\beta = 0$, the constant is 0.5 by symmetry, as illustrated in figure 2, but in general, it will depend on β in a continuous way. In particular, for $\beta = 1$, $\mathcal{P}_{\alpha,\beta=1}(0) = 0$, since the stable PDF is only supported at positive values in this case. On the other hand, for $\beta = -1$, the constant is $\mathcal{P}_{\alpha,\beta=-1}(0) = 1$, since the PDF is only supported at negative values. In short, we find that for any α in the range $0 < \alpha < 1$ the probability leaks to both $\log(x) \to -\infty$ and $\log(x) \to +\infty$, with the exceptions of $\beta = \pm 1$, where probability leaks to $\log(x) \to \beta\infty$.

In the marginal case $\alpha = 1$, the fact that $(\log(\chi) - \mu t)/t \rightarrow -\mu$ for any fixed χ implies

$$P(x < \chi) \to \mathcal{P}_{\alpha=1,\beta}(-\mu), \tag{34}$$

where the right-hand side is the α -stable CDF evaluated at $-\mu$, which is a positive constant for any finite μ and any $\beta \in [-1, 1]$. Hence, at $\alpha = 1$, probability leaks to both $\log(x) \to -\infty$ and $\log(x) \to \infty$ for all μ . Only the fraction of the weight escaping in each direction depends on μ .

We note that all of the results obtained above from the exact linear ($\gamma = 0$) solution can be understood in terms of a competition between the drift μt and the widening of the PDF, which goes as $t^{1/\alpha}$. For $\alpha > 1$, the drift is dominant over the widening and probability leaks to $\log(x) \rightarrow \operatorname{sign}(\mu)\infty$. On the other hand, for $0 < \alpha \leq 1$, the drift no longer dominates and probability spreads out to both $\log(x) \rightarrow \pm \infty$, except for one-sided noise.

$\alpha \beta$	-1	(-1, 1)	1
(1, 2]	$\operatorname{sign}(\mu)\infty$	$\operatorname{sign}(\mu)\infty$	$\operatorname{sign}(\mu)\infty$
1	$+\infty\&-\infty$	$+\infty\&-\infty$	$+\infty\&-\infty$
(0, 1)	$-\infty$	$+\infty\&-\infty$	$+\infty$

TABLE I. Summary of the late-time behavior of the (linear) log-stable process (16). For a given combination of α and β , it is indicated where the weight of the probability will leak to in terms of the variable $Y = \log(X)$.

In summary, translating the results back to the original variable x, we have shown that in the log-stable process, for $1 < \alpha < 2$, for any $\beta \in [-1, 1]$, all the probability leaks to $x \to +\infty$ for $\mu > 0$, while for $\mu < 0$ all the probability accumulates at the origin x = 0. On the other hand, for $0 < \alpha < 1$, the probability leaks both $x \to 0$ and to $x \to \infty$ independently of μ , except for one-sided noise at $\beta = \pm 1$. There, all the probability leaks to x = 0 for $\beta = -1$ and to $x \to \infty$ for $\beta = 1$. At $\alpha = 1$, the probability leaks to both x = 0 and $x = \infty$, independently of β and μ . Table I summarizes the late-time behavior of the linear solution.

Finally, we point out that in the only case where the moments exist, at $\beta = -1$, they do not straightforwardly indicate asymptotic stability. For $1 < \alpha < 2$, and $\mu < 0$, the origin is stable. Yet, moments of sufficiently high order will grow. For $0 < \alpha \leq 1$, the origin is stable independently of μ , but there also, high-order moments grow. However, taking the moment order $n \to 0$ predicts the correct thresholds $\mu = 0$ for $\alpha > 1$ and $\mu = \infty$ (no instability at any finite μ) for $\alpha < 1$.

IV. NONLINEAR THEORY

In this section, we study the effect of the nonlinear term in equation (1) with $\gamma > 0$ in the development of the instability. The nonlinearity will prevent the leakage of probability to $x \to \infty$ that was observed for many cases in the linear regime, thus leading to a stationary distribution that we try to estimate here.

For illustration, typical solutions of the nonlinear Langevin equation (1) are shown in figure 3. The realizations are generated efficiently by integrating eq. (1)using its exact solution given in appendix A. Three different cases are shown: in panel a) $\alpha = 1.5, \beta = 0$, in panel b) $\alpha = 0.5, \beta = 1$, in panel c) $\alpha = 0.5, \beta = -1$. For each case, two typical time series are shown, one for positive μ and one for negative μ at fixed $\gamma = 1$. In panel a), at negative μ , X decays to zero. At positive μ , there is on-off intermittency: X fluctuates over many orders of magnitude, but does not decay. There is a qualitative change of behavior between $\mu > 0$ and $\mu < 0$. Typical trajectories at $\beta \neq 0, 1 < \alpha < 2$ resemble those in panel a). In panel b), the origin is unstable for both positive and and negative μ . In panel c) the origin is stable for both positive and negative μ .

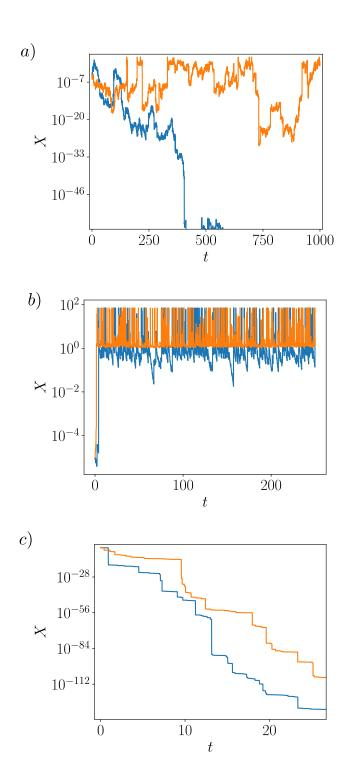


FIG. 3. Semi-logarithmic plots of time series X(t) (see eq. (1)). Panel a): $\alpha = 1.5$, $\beta = 0$, $\gamma = 1$. Orange (top): $\mu = 0.2 - X(t)$ varies over 20 orders of magnitude, displaying on-off intermittency. Blue (bottom): $\mu = -0.2 - X$ decays to zero. A critical transition occurs between the two, at $\mu = 0$. Panel b): $\alpha = 0.5$, $\beta = 1$, $\gamma = 1$. Orange (top): $\mu = 1$. Blue (bottom): $\mu = -1$. The origin is unstable for all μ . Panel c): same as panel b) but with $\beta = -1$. Here, the origin is stable for all μ .

A. Exact relation for the second moment

One important property of equation (1) is that if $\langle f(t) \rangle$ exists (i.e. for $1 < \alpha \leq 2$), then for X > 0 it implies that

$$\frac{d}{dt}\langle \log(X)\rangle = \mu - \gamma \langle X^2 \rangle + \langle f(t)\rangle.$$
(35)

Assuming $\langle f(t) \rangle = 0$, then for $\gamma > 0, \mu < 0$ the righthand side is negative, resulting in

$$\langle \log(X) \rangle \le \mu t,$$
 (36)

which tends to $-\infty$ as $t \to \infty$. However, if $\mu > 0$, then a stationary state is reached for which $d\langle \log(X) \rangle/dt = 0$ and the second moment satisfies

$$\langle X^2 \rangle = \mu / \gamma. \tag{37}$$

By contrast with the linear regime, for which it was shown above that moments are not a reliable indicator of stability, moments in the nonlinear regime are pertinent to the stability of the origin. This is due to the fact that the nonlinearity in equation (1) impedes excursions to large amplitudes, which are the reason why high moments may grow exponentially in the linear case ($\gamma = 0$), even when the origin is stable. Equation (37) thus already indicates that for $1 < \alpha \leq 2$ the system is unstable when $\mu > 0$ in agreement with the predictions of section III C. Note, however, that stability or instability cannot be concluded from (37) for $0 < \alpha \leq 1$, since eq. (37) is not valid there.

From equation (35) and the above discussion following from it, it follows that $\mu + \langle f(t) \rangle = \mu$ controls the growth/decay of moments in the nonlinear regime, if $\langle f(t) \rangle$ exists. This is true even if f(t) is asymmetric.

B. Asymptotics of the PDF at large *x*

In this section, we study the fractional Fokker-Planck equation under the assumption of stationarity to derive the asymptotics of the stationary density for $x \to \infty$. Here, we need to consider $\beta > -1$ and $\beta = -1$ separately.

1. The case $\beta > -1$

Let $\beta > -1$, and consider the FFPE in the Stratonovich interpretation, i.e. equation (8). For $y \to \infty$, we neglect $D_{\alpha}^{-} \ll D_{\alpha}^{+}$ and $\mu \ll \gamma \exp(2y)$ to find the following equation for the stationary distribution associated with the process $Y = \log(X)$, denoted by $p_{y,st}(y)$,

$$\gamma e^{2y} p_{y,st}(y) \approx \frac{(1+\beta)\frac{d}{dy} \int_{-\infty}^{y} \frac{p_{y,st}(z)}{(y-z)^{\alpha-1}} dz}{2\cos(\pi\alpha/2)\Gamma(2-\alpha)}.$$
 (38)

Asymptotically, the integral is dominated by $z \ll y$. Hence $(y-z)^{\alpha-1} \approx y^{\alpha-1}$. The remaining integral can be approximated as $\int_{-\infty}^{y} p_{y,st}(z) dz \approx \int_{-\infty}^{\infty} p_{y,st}(z) dz = 1$. The resulting equation implies the following asymptotic behavior for the stationary density at large y,

$$p_{y,st}(y) \sim \frac{C(1+\beta)}{\gamma} y^{-\alpha} \exp(-2y).$$
(39)

The prefactor is given by

$$C = \sin(\pi \alpha/2) \Gamma(\alpha) / \pi, \tag{40}$$

which has been simplified using Euler's reflection formula $\Gamma(\alpha)\Gamma(1-\alpha) = \pi/\sin(\pi\alpha)$. In terms of the stationary distribution $p_{x,st}(x)$ associated with the original process X, this gives

$$p_{x,st}(x) \sim \frac{C(1+\beta)}{\gamma} \log(x)^{-\alpha} x^{-3},$$
 (41)

for $x \to \infty$. While the above derivation is valid for $1 < \alpha < 2$, one may repeat the same steps for $0 < \alpha < 1$ with the corresponding fractional derivative from eqns. (12), and finds the same result. For $\alpha > 1$, there is both a finite mean and a finite variance. For $\alpha < 1$, the variance in infinite, but the mean is finite. We note that the derivation given here is inspired by a similar argument from [64].

Further, if one chooses the Itô interpretation, then one may derive the large-x asymptotics in a similar way. One begins by considering the stationary solutions of the associated Itô FFPE for $p_x(x,t)$, i.e. equation (15). Then one takes the limit $x \to \infty$, assuming $D^{\alpha}_{+} \gg D^{\alpha}_{-}$, and using $\mu x \ll \gamma x^3$ to find

$$\gamma x^{3} p_{x,st}(x) \approx \frac{(1+\beta) \frac{d}{dx} \int_{-\infty}^{x} \frac{z^{\alpha} p_{x,st}(z) dz}{(x-z)^{\alpha-1}}}{2 \cos(\pi \alpha/2) \Gamma(2-\alpha)}.$$
 (42)

Now, $\int_{-\infty}^{x} \frac{z^{\alpha} p_{x,st}(z) dz}{(x-z)^{\alpha-1}} \approx \frac{1}{x^{\alpha-1}} \int_{-\infty}^{\infty} z^{\alpha} p_{x,st}(z) dz$ by a similar reasoning as for the Stratonovich case. The remaining integral cannot be performed explicitly, but it is an *x*-independent constant. Hence, one finds the asymptotic proportionality

$$p_{x,st}^{\text{Itô}}(x) \propto (1+\beta)x^{-3-\alpha}, \qquad (43)$$

for large x. This result is remarkable, since the power law matches exactly the one found for additive noise in a quartic potential, [64]. In particular, the third moment is finite in the Itô interpretation for $1 < \alpha < 2$ (where it diverges in the Stratonovich case), and the variance is finite for $0 < \alpha < 1$ (where it diverges in the Stratonovich case). The observation that the asymptotic form of the tails of the stationary PDF are altered by a statedependent Lévy noise amplitude in the Stratonovich interpretation, but not in the Itô interpretation, has been made in previous studies with different functional forms of multiplicative noise [69, 70]. For the remainder of this paper, we will adopt the Stratonovich interpretation.

2. The case $\beta = -1$

The asymptotics in (41) and (43) break down for $\beta =$ -1, which is the nonlinear version of the finite-moment log-stable process. For Gaussian noise, $\alpha = 2$, the stationary PDF in y is known to be $p_{y,st}(y) = Ne^{\mu y}e^{-\frac{\gamma}{2}e^{2y}}$, which decays faster than e^{ny} at large y for any n > 0. For 1 < α < 2 and β = -1, the stable PDF has a short tail $+\infty$, decaying faster than a Gaussian (since $\alpha/(\alpha-1) > 2$ in eqn. (6)). This implies that the stationary PDF under such Lévy noise will decay faster than in the Gaussian case. Hence, the moments of x for any order n > 0 exist there also. In terms of $p_{u,st}(y)$, one expects a double-exponential function as in the Gaussian case. However, unfortunately, we cannot derive these large-x asymptotics explicitly as we did for $\beta > -1$, since the Riemann-Liouville derivative of such functions is not known in simple terms. Rather, we will rely on numerical solutions to confirm that the PDF of y indeed decays faster than exponentially at $y \to +\infty$. At $0 < \alpha < 1$, $\beta = -1$, since the origin is stable for all μ in the linear regime, it will continue to be stable in the nonlinear regime (the nonlinearity in equation (1) is strictly negative). Thus the stationary PDF is $\delta(x)$ in this case, i.e. the CDF converges to 1 for all x > 0 in the long-time limit.

C. Asymptotics of the PDF at $x \to 0$

We now investigate the asymptotic behavior of the stationary density for $x \to 0$. Here we need to distinguish between the cases $\beta = 1$ and $\beta < 1$.

1. The case $\beta = 1$

Consider $\beta = 1$ and $\mu > 0$. The FFPE (8) in steady state, taking $y \to -\infty$ and neglecting $\gamma e^{2y} \ll \mu$, reads

$$0 = -\mu \partial_y p_{y,st}(y) - \frac{1}{\cos(\alpha \pi/2)} (D_+^{\alpha} f)(y).$$
 (44)

Making an exponential ansatz $p_{y,st}(y) \propto e^{Ay}$ and using the fractional derivative of the exponential given in equation (25) leads to

$$0 = -\mu A e^{Ay} - \frac{1}{\cos(\alpha \pi/2)} \mu A^{\alpha} e^{Ay}, \qquad (45)$$

implying

$$A \equiv A_{\alpha}(\mu) = \left(-\mu \cos(\alpha \pi/2)\right)^{1/(\alpha-1)} \tag{46}$$

In terms of the original variable x, this corresponds to

$$p_{x,st}(x) \propto x^{-1+A_{\alpha}(\mu)},\tag{47}$$

which for $\alpha > 1$ is integrable when $\mu > 0$. The term *integrable* is used here to mean that the integral of a given

function over its domain converges. When $\alpha > 1$ and $\mu \leq 0$, on the other hand, the solution is non-integrable, which is associated with the absence of a steady-state solution in the space x > 0. In that case, the stationary density is given by $\delta(x)$, with the CDF converging to 1 for all x in the long-time limit. For $\alpha < 1$ and $-\infty < \infty$ $\mu < 0$, the same result (47) holds with A > 0, such that the solution is integrable. For $\alpha < 1, \mu > 0$, the solution again ceases to be integrable. From the Langevin equation (7) one deduces that this is due to the fact that in this case $\dot{Y} > 0$ for $Y < \frac{1}{2} \ln (\mu/\gamma)$, since the noise is strictly positive, and thus the probability to be at $Y \leq$ $\frac{1}{2}\ln(\mu/\gamma)$ vanishes at late times. The stationary PDF is thus only supported at values of y above the deterministic saturation point $\frac{1}{2}\ln(\mu/\gamma)$ and vanishes for all smaller y. Hence, the exponential ansatz is inappropriate and breaks down. This indicates that for $\alpha < 1, \mu > 0$, we cannot neglect the nonlinear term in equation (1), since it is the only one that decreases Y.

The above discussion confirms the intuition based on the linear solution (including an arrest of the leakage of probability to $+\infty$ by the nonlinear term in eq. (1)). For $\beta = 1, \alpha > 1$ a critical transition occurs at $\mu = 0$, from all weight of the stationary PDF being at x = 0 (origin stable) to non-zero weight at x > 0 (origin unstable). On the other hand, for $0 < \alpha < 1, \beta = 1$, the origin is always unstable.

2. The case $\beta < 1$

Let $\beta < 1$ and $\mu > 0$. We follow once again the arguments of [64], starting from eq. (8). Consider $y \to -\infty$, such that $\mu \gg \gamma e^{2y}$, and neglect $D^{\alpha}_{+} \ll D^{\alpha}_{-}$ to find

$$-\mu p_{y,st}(y) = \frac{(1-\beta)\frac{d}{dy}\int_{y}^{\infty} \frac{p_{y,st}(z)dz}{(z-y)^{\alpha-1}}}{2\cos(\pi\alpha/2)\Gamma(2-\alpha)}.$$
 (48)

Using normalisation of the PDF, as for the large-x limit at $\beta > -1$, we find that the stationary PDF is asymptotically given by

$$p_{y,st}(y) \sim \frac{(1-\beta)C}{\mu} (-y)^{-\alpha},$$
 (49)

for $y \to -\infty$, where C is given by (40). In terms of the original variable, this corresponds to

$$p_{x,st}(x) \sim \frac{C(1-\beta)}{\mu} x^{-1} (\log(1/x))^{-\alpha}$$
 (50)

for $x \to 0$. While the above derivation is for $1 < \alpha < 2$, the case $0 < \alpha < 1$ leads to the same result. Clearly, this solution breaks down at negative μ , since the predicted PDF ceases to be positive. In this case, the stationary distribution is $\delta(x)$. For $\alpha < 1$, the fact that the solution (49) is not integrable at $y = -\infty$ implies that there is no stationary state at x > 0. Instead, the stationary density in that case is $\delta(x)$, for all μ . For $1 < \alpha < 2$

and $\mu > 0$, on the other hand, (49) gives a consistent, integrable stationary PDF.

β	$p_{x,st}(x \to 0)$	$p_{x,st}(x \to \infty)$
-1	$C(\mu x)^{-1}\log^{-\alpha}(1/x)$	exponential decay
(-1,1)	$C(\mu x)^{-1}\log^{-\alpha}(1/x)$	$C\gamma^{-1}x^{-3}\log^{-\alpha}(x)$
1	$\propto x^{-1+A_{\alpha}(\mu)}$	$C\gamma^{-1}x^{-3}\log^{-\alpha}(x)$

TABLE II. Summary of the different asymptotic behaviors of $p_{x,st}(x)$ obtained in the previous sections for $\alpha < 2$. The domain of validity of the formulas is discussed in the text. The constants C and $A_{\alpha}(\mu)$ are given in eqns. (40), (46).

Table II summarizes the different asymptotic behaviors obtained above. The closest resemblance with the $\alpha = 2$ case is seen in the large-x exponential decay at $\beta = -1$ (which is Gaussian for $\alpha = 2$), and the smallx μ -dependent power-law at $\beta = 1$ (where $A_2(\mu) = \mu$). The asymptotics in the remaining cases are qualitatively different from the Gaussian case. A criterion for a system to be on-off intermittent is whether the stationary density $p_{x,st}(x)$ diverges at x = 0. In previous studies of on-off intermittency with various types of noise, there is generally a critical value $\mu_c > 0$ above which the intermittent behavior disappears [95, 96]. The asymptotic results presented above imply that for $1 < \alpha \leq 2$, onoff intermittency will cease when $-1 + A_{\alpha}(\mu) = 0$ at $\beta = 1$, since the singularity at x = 0 disappears at this point. However, at $\beta < 1$, the $x^{-1} \log^{-\alpha}(1/x)$ behavior at small x remains present for all $\mu > 0$. This implies that there is no value of μ where on-off intermittency ceases to be present in that case, by contrast with all previously known cases of on-off intermittency.

Summarising, a transition occurs at $\mu = 0$ for $1 < \alpha < 2$, from a stable origin at $\mu < 0$ to an unstable origin at $\mu > 0$. This is as predicted in the linear theory. When $\alpha < 1$, $\beta < 1$, the origin is stable for all μ , and for $\alpha < 1$, $\beta = 1$, the origin is always unstable. These results are also consistent with the linear theory, taking into account saturation by the nonlinearity.

D. PDFs and Moments

Here we attempt to deduce the moments based on the asymptotic behavior of the PDFs discussed in the previous sections complemented by numerical solutions of the stationary FFPE, using a heuristic approach. The numerical solutions are computed using the finite-difference formulation described in appendix B.

1. The case $1 < \alpha < 2, \beta = 1$

We begin by showing the results from the numerical solution of the FFPE. Figure 4 indicates an agreement with the theoretical results of the previous section, for

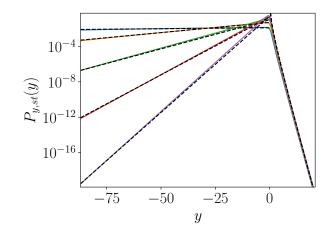


FIG. 4. Semi-log plot of numerically obtained stationary PDF for $\alpha = 1.5$, $\beta = 1.0$, varying $\mu = 0.1, 0.33, 0.55, 0.78, 1.0$, at $\gamma = 1$ fixed. The dashed line on the right is the theoretical prediction (41) for the the cut-off by non-linearity. The dashed lines on the left show shows the prediction $p_{y,st}(y) \propto \exp(A(\mu)y)$ from (47).

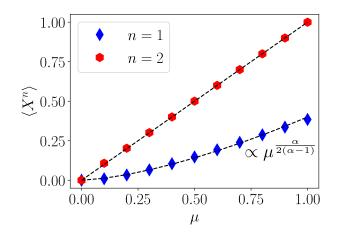


FIG. 5. First and second moment of X for $\alpha = 1.5$, $\beta = 1$ versus μ at $\gamma = 1$. The first moment scales as predicted in (55), shown by the curved dashd line, and the second moment is linear, in agreement with (37).

 $x \ll 1$ (i.e. $y \to -\infty$) and $x \gg 1$ (i.e. $y \to \infty$). In order to calculate the scaling with μ of the different moments we can model the PDF as

$$p_{x,st}(x) \approx \frac{1}{N} \begin{cases} x^{-1+A_{\alpha}(\mu)} & : x < x_* \\ Bx^{-3} \log^{-\alpha}(x) & : x \ge x_* \end{cases}$$
(51)

where x^* and N are model parameters, $A_{\alpha}(\mu)$ is as given in equation (46) and $B = x_*^{2+A_{\alpha}(\mu)} \log^{\alpha}(x_*)$ for continuity. To determine the two unknowns N and x_* , we impose normalisation of the PDF and the second moment identity (37). At small μ , the dominant part of the weight is at negative y, i.e. at small x, as visible in figure 4. This implies

$$N \sim \frac{x_*^{A_\alpha(\mu)}}{A_\alpha(\mu)},\tag{52}$$

as $\mu \to 0^+.$ In addition,

$$\langle X^2 \rangle = \frac{\left(\frac{1}{2 + A_\alpha(\mu)} + \frac{1}{\alpha - 1} \log^{1 - \alpha}(x_*)\right) x_*^{2 + A_\alpha(\mu)}}{N}$$
(53)

and moments of order higher than two diverge. By equation (37) we have $\langle X^2 \rangle = \mu/\gamma$. For $0 < \mu \ll 1$, this implies,

$$x_* \approx \sqrt{2\mu/(A_\alpha(\mu)\gamma)},$$
 (54)

such that

$$\langle X \rangle \approx A_{\alpha}(\mu) x_* \propto \mu^{\frac{\alpha}{2(\alpha-1)}},$$
 (55)

where $A_{\alpha}(\mu)$ was inserted from equation (46). Figure 5 shows that this agrees with the numerical solution of the stationary FFPE for the examplary case $\alpha = 1.5$, $\beta = 1$. We note that (55) can simply be extended to $\langle X^n \rangle \propto \mu^{c_n}$ with $0 < n \leq 2$, with $c_n = \frac{2-n(2-\alpha)}{2(\alpha-1)}$ which varies continuously with n. In particular $c_n \approx \frac{1}{\alpha-1}$ for small $n, c_1 = \frac{\alpha}{2(\alpha-1)}$ and, by construction, $c_2 = 1$.

2. The case $1 < \alpha < 2, \beta = -1$

Figure 6 shows the numerically obtained PDF. It matches the theoretically predicted asymptotics in the $y \to \pm \infty$ limits. In addition, an intermediate, shallower range is observed at intermediate negative y before the predicted asymptotic behavior at $y \to -\infty$ is realized. Figure 6 suggests that this intermediate range is a power law. A close inspection shows that it is only approximately a power law since it has a finite curvature in the log-log diagram. Notwithstanding this caveat, we propose a simplistic model approximately describing the numerical result

$$p_{y,st}(y) \approx \begin{cases} 0 & : y \ge 0\\ D(-y)^{-\lambda} & : 0 > y \ge y_* \\ 2C/\mu \ (-y)^{-\alpha} & : y_* > y \end{cases}$$
(56)

where $C = \Gamma(\pi) \sin(\pi \alpha/2)/\pi$. The portion of the PDF at y > 0 makes a negligible contribution to its normalisation and any moments of X, due to the fasterthan-exponential decay at y > 0. The value of λ can only be determined numerically, with relatively large errorbars. Thus fixing λ numerically (e.g. $\lambda \approx 0.6$ for $\alpha = 1.5, \beta = -1$ in figure 6), there are two unknowns D and y_* which we determine by imposing normalisation of the PDF and the second moment identity (37).

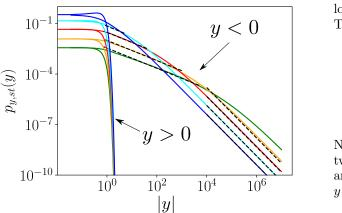


FIG. 6. Log-log plot of the numerically obtained stationary PDF $p_{y,st}(y)$ versus |y| for $\alpha = 1.5$, $\beta = -1$. Five different values of μ are shown (0.01, 0.025, 0.085, 0.3, 1.0) for $\gamma = 1$. The tail at $y \to -\infty$ fits the prediction (49) (dashed lines on the right). Before that limiting scaling is observed at $y \to -\infty$, an intermediate, flatter power-law range occurs at y < 0, whose exponent is independent of μ , but whose amplitude decreases and whose range increases as μ decreases. At large positive y, there is a faster-than-exponential decay as predicted (compare with figure 8 at y > 0).

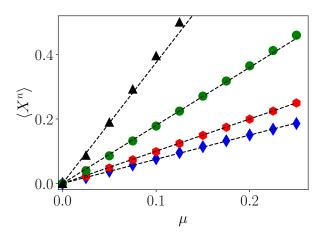


FIG. 7. Moments for $\alpha = 1.5$, $\beta = -1$ versus μ at $\gamma = 1$ from the numerically computed steady-state PDF. Symbols represent n = 1 (diamond), n = 2 (hexagon), n = 3 (circles), n = 4 (triangles). The dashed lines show linear scaling.

Formally,

$$1 = \frac{D}{1-\lambda} (-y_*)^{1-\lambda} + \frac{2C}{\mu(\alpha-1)} (-y_*)^{1-\alpha}, \tag{57}$$

$$\frac{\mu}{\gamma} = D \int_{y_*}^0 (-y)^{-\lambda} e^{2y} dy + \frac{2C}{\mu} \int_{-\infty}^{y_*} (-y)^{-\alpha} e^{2y} dy.$$
(58)

Figure 6 suggests that $y_* \to -\infty$ as $\mu \to 0^+$. In eq. (58), this implies that the second integral, from $-\infty$ to y_* , is

exponentially suppressed for small μ . For large $|y_*|$, the lower limit of the first integral may be replaced by $-\infty$. This leads to

$$D \approx \frac{2^{1-\lambda}}{\gamma \Gamma(1-\lambda)} \mu, \tag{59}$$

$$y_* \approx -\left(\frac{2C}{(\alpha-1)}\right)^{1/(\alpha-1)} \mu^{-1/(\alpha-1)}.$$
 (60)

Note that, as expected, $y_* \to -\infty$ as $\mu \to 0^+$. The two results (59), (60) imply that the moments of X of arbitrary order n > 0 scale linearly, since large negative y are exponentially suppressed:

$$\langle X^n \rangle = \langle e^{ny} \rangle \approx D \int_{-\infty}^0 (-y)^{-\lambda} e^{ny} dy$$

 $\propto \mu$ (61)

Note that the critical exponent in the final result is independent of the value of λ . The result of eq. (61) is confirmed in figure 7, where the integer moments up to order four, determined from the numerical solution of the stationary FFPE, are all shown to scale linearly with μ .

3. The case $1 < \alpha < 2$, $|\beta| < 1$

Figure 8 shows that the PDF, which matches the predicted asymptotics at $y \to \pm \infty$, strongly resembles the case of $\beta = -1$ in that in addition to the asymptotic power-law range, an intermediate, approximately powerlaw range is seen at negative y. Again, close inspection shows that the intermediate range shows small deviations from a power law. However, the most marked difference from the case $\beta = -1$ is that the decay for $|\beta| < 1$ is only exponential in y at positive y, not faster than exponential as for $\beta = -1$. In particular, the asymptotics at positive y imply a slow, power-law convergence of the second moment since $p_{st}(y)e^{2y} \propto y^{-\alpha}$ at $y \gg 1$. Bearing this in mind, we nonetheless employ the same approximate form for the PDF as for $\beta = -1$,

$$p_{y,st}(y) \approx \begin{cases} 0 & : y \ge 0\\ E(-y)^{-\nu} & : 0 > y \ge y_{**} \\ (1-\beta)C/\mu|y|^{-\alpha} & : y < y_{**} \end{cases}$$
(62)

where once more $C = \Gamma(\alpha) \sin(\alpha \pi/2)/\pi$. We may again determine ν numerically, albeit with significant uncertainty. In figure 8, where $\alpha = 1.5$, $\beta = 0$, we observe $\nu \approx 0.25$. As for $\beta = -1$, the portion of the PDF at y > 0 makes a subdominant contribution to the normalisation and the moments of order n < 2. To determine E, ν , we need two conditions.

By contrast with the case $\beta = -1$, we impose continuity at y_{**} instead of (37), normalisation of the PDF.

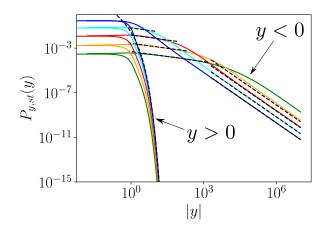


FIG. 8. Log-log plot of the numerically obtained stationary PDF $p_{y,st}(y)$ versus |y| for $\alpha = 1.5$, $\beta = 0$. Five different values of μ are shown (0.01, 0.025, 0.085, 0.3, 1.0) for $\gamma = 1$. The tail at $y \to -\infty$ fits the prediction of (49) shown in dashed straight lines on the right. At intermediate y < 0, a flatter power-law range is seen, with exponent independent ν of μ ($\nu \approx 0.25$ here), but with amplitude decreasing and width increasing as μ decreases. The tail at $y \gg 1$ matches the prediction (41), shown by the curved dashed line.

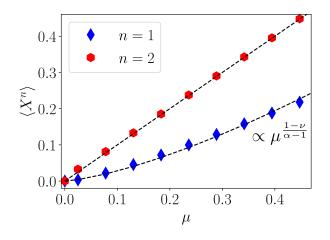


FIG. 9. First and second moment of X for $\alpha = 1.5$, $\beta = 0$ versus μ at $\gamma = 1$. The scaling of the first moment is compatible with the prediction of (67), shown by the curved dashed line, with $\nu \approx 0.25$ from figure 8. The second moment is linear in μ , satisfying the identity (37).

Formally,

$$E(-y_{**})^{-\nu} = \frac{(1-\beta)C}{\mu} (-y_{**})^{-\alpha}, \tag{63}$$

$$1 = \frac{E}{1-\nu} (-y_{**})^{1-\nu} + \frac{(1-\rho)C}{\mu(\alpha-1)} (-y_{**})^{1-\alpha}.$$
(64)

Solving these two equations gives

$$y_{**} = \left\{ \left[\frac{1}{1-\nu} + \frac{1}{\alpha-1} \right] (1-\beta)C\mu \right\}^{-1/(\alpha-1)}$$
(65)

$$E = y_{**}^{\nu-\alpha} \frac{(1-\beta)C}{\mu} = \frac{\{(1-\beta)C\}^{\frac{2\alpha-\nu-1}{\alpha-1}}}{\left[\frac{1}{1-\nu} + \frac{1}{\alpha-1}\right]^{\frac{1}{\alpha-1}}} \mu^{\frac{1-\nu}{\alpha-1}}.$$
 (66)

This implies that the first moment exhibits the anomalous scaling

$$\langle X \rangle = \langle e^y \rangle \approx E \int_{-\infty}^0 e^y (-y)^{-\nu} dy \propto \mu^{\frac{1-\nu}{\alpha-1}}.$$
 (67)

Note that, by contrast with the case $\beta = -1$, the critical exponent in (67) depends on the exponent ν of the intermediate power-law range at negative y, which we have not determined theoretically as a function of α, β , but only measured numerically. The critical scaling of the first moment predicted in eq. (67) is shown to be consistent with the numerically obtained moments in figure 9 for the case $\alpha = 1.5$, $\beta = 0$. The prediction (67) for the critical exponent at n = 1 was also verified for different values of α at $\beta = 0$ (not shown).

4. The case $0 < \alpha < 1, \beta = 1$

In this case the origin is unstable for all μ , and a nontrivial stationary state exists due to the nonlinearity in equation (1). The point-vortex model presented in the companion paper [59], where $\alpha = 2/3$, $\beta = 1$, falls into this parameter range. The asymptotic theoretical results suggest that for $\mu < 0$, the PDF can be modeled as

$$p_{y,st}(y) = \begin{cases} Be^{A_{\alpha}(\mu)y} & : y < y_* \\ \frac{2C}{\gamma}e^{-2y}y^{-\alpha} & : y \ge y_* \end{cases},$$
(68)

where $C = \sin(\alpha \pi/2)\Gamma(\alpha)/\pi$, $A_{\alpha}(\mu)$ given by (46), and the two unknowns *B* and y_* are in principle determined by continuity at y_* and normalisation. We note that the second moment does not exist because $y^{-\alpha}$ is not integrable at infinity for $\alpha < 1$. Moments of order higher than two also diverge. However, $\langle X^n \rangle$ does exist for all 0 < n < 2.

For illustration, we consider the special case $\alpha = 1/2$, $\gamma = 1$ and take the limit $\mu \to 0^-$, where $A_{\alpha}(\mu) \to \infty$. Clearly then $p_{y,st}(y) \to 0$ at y < 0. Further, since

$$2C \int_0^\infty e^{-2y} y^{-1/2} dy = 1, \tag{69}$$

taking $y_* \approx 0$ as $\mu \to 0^-$ gives a consistently normalized model of the PDF. For this special case, $\alpha = 1/2$, $\gamma = 1$, the *n*-th moment of the PDF for 0 < n < 2 may be computed to be

$$\langle X^n \rangle = 2C \int_0^\infty e^{(n-2)y} y^{-\alpha} dy = \sqrt{\frac{2}{2-n}},$$
 (70)

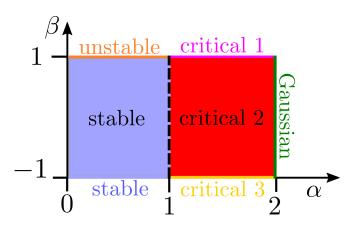


FIG. 10. The parameter space of (1) with white Lévy noise, $\alpha \in (0,2], \beta \in [-1,1]$. A critical transition occurs at $\mu = 0$ for $1 < \alpha < 2$, and for the Gaussian case $\alpha = 2$. For $0 < \alpha \leq 1$, the origin is either always stable or always unstable, independently of μ .

for μ small and negative. Note that the result is independent of μ . For n = 1, equation (70) was found to be satisfied to within a few percent relative error by averaging over sample trajectories (not shown) using the method in appendix A.

V. CONCLUSIONS

We have studied the stochastic process obeying the Langevin equation (1) with Lévy white noise. The theory of on-off intermittency was generalized, from the known case of Gaussian noise, to Lévy noise by studying the FFPE (8) analytically and numerically. First the linear $(\gamma = 0)$ solution was analysed, which showed leakage of the probability to $x = 0, x = \infty$ or both, depending on the noise parameters α and β . Then we computed the nonlinear ($\gamma > 0$) stationary solutions of the stationary FFPE, for which the leakage of probability to large x is arrested by the nonlinearity in equation (1). We showed that for $1 < \alpha \leq 2$ the origin is stable at $\mu < 0$ and unstable at $\mu > 0$. For $0 < \alpha < 1$, the origin is always stable, or always unstable, for any μ , due to the divergent mean of the noise. In addition to the Gaussian case $\alpha = 2$, where the stationary PDF for $\mu > 0$ is given by $p_{x,st}(x) = Nx^{-1+\mu}e^{-\frac{\gamma}{2}x^2}$ and all critical exponents are equal to 1, we identify a total of five qualitatively distinct regimes in the parameter space $\alpha \in (0, 2], \beta \in [-1, 1],$ illustrated in figure 10,

(i) "Critical 1" with $1 < \alpha < 2$, $\beta = 1$. For $\mu > 0$ and small x, the PDF is $p_{x,st}(x) \propto x^{-1+A_{\alpha}(\mu)}$, with $A_{\alpha}(\mu) \propto \mu^{\frac{1}{\alpha-1}}$. This matches the Gaussian small-x result for $\alpha = 2$. At $x \gg 1$, the PDF is $p_{x,st}(x) \propto x^{-3}(\log(x))^{-\alpha}$, i.e. $\langle X^n \rangle < \infty$ for $n \leq 2$ but $\langle X^n \rangle = \infty$ for n > 2. As $\mu \to 0^+$, one has $\langle X^n \rangle \propto \mu^{c_n}$, with $c_1 = \frac{\alpha}{2(\alpha-1)}$ and $c_2 = 1$.

- (ii) "Critical 2" with $1 < \alpha < 2$, $|\beta| < 1$. The PDF is $p_{x,st}(x) \propto \mu^{-1}x^{-1}(\log(1/x))^{-\alpha}$ at small x > 0. This is in stark contrast with the Gaussian result; the logarithmic term here is crucial for integrability at x = 0. At $x \gg 1$, the PDF is $p_{x,st}(x) = Cx^{-3}(\log(x))^{-\alpha}$ as in case (i), s.t. only moments of order $n \leq 2$ are finite. At x < 1, but not too small, there is an intermediate range where approximately $p_{x,st}(x) \propto x^{-1}(\log(x))^{-\nu}$, where the exponent ν was determined numerically. It remains an open problem to compute it theoretically as a function of α, β . For small $\mu > 0$, we found $\langle X^n \rangle \propto \mu^{c_n}$, with $c_1 \approx \frac{1-\nu}{\alpha-1}$ and $c_2 = 1$.
- (iii) "Critical 3" with $1 < \alpha < 2, \beta = -1$. At small x and $\mu > 0$, the PDF is $p_{x,st}(x) \propto \mu^{-1}x^{-1}(\log(1/x))^{-\alpha}$ as for case (ii). For large x, the PDF $p_{x,st}(x)$ decays faster than any power of x. At x < 1, but not too small, there is an intermediate range similar to that in (ii) where approximately $p_{x,st}(x) \propto x^{-1}(\log(x))^{-\lambda}$, with a different exponent λ which was determined numerically. It remains an open problem to compute λ theoretically as a function of α, β . However, the critical exponents are independent of λ : for small $\mu > 0$, one finds $\langle X^n \rangle \propto \mu^{c_n}$, with $c_n = 1$ for all n > 0.
- (iv) "Unstable" with $0 < \alpha < 1$, $\beta = 1$. Since the noise is strictly positive and has infinite mean, the origin x = 0 is always unstable, independently of μ . At small x and for all $\mu < 0$, the PDF is $p_{x,st}(x) \propto x^{-1+A_{\alpha}(\mu)}$. For $\mu > 0$, the PDF vanishes at $x < \sqrt{\mu/\gamma}$. For $\mu < 0$ small, in the special case $\alpha = 1/2$, $\gamma = 1$, the *n*-th moment is shown to be $\langle X^n \rangle = \sqrt{2/(2-n)}$ for 0 < n < 2. For $n \ge 2$, all moments $\langle X^n \rangle$ diverge.
- (v) "Stable" with $0 < \alpha < 1$, $\beta < 1$ or $\alpha = 1$ for any β . The origin is always stable in this case, the stationary PDF is $\delta(x)$ for all μ as long as $\gamma > 0$.

In summary, we have shown that instabilities under the influence of multiplicative heavy-tailed noise, modeled as Lévy white noise, can display anomalous critical exponents differing from those for Gaussian noise, where $c_n = 1$ for all n. Anomalous critical exponents different from the Gaussian results have been found previously, for instance for instabilities subject to colored noise [98]. Here, we add the scenario of Lévy white noise, which leads to several new possibilities of anomalous scaling, as discussed above.

Our work serves as a first step in the study of instabilities in the presence of multiplicative Lévy noise. There are many directions that can be further pursued. First of all the values of the power-law exponents λ, ν in eqs. (62), (56) remain unknown leading to only a non-rigorous estimate of the scaling exponents of the different moments with μ . Furthermore, the behavior of the system under truncated Lévy noise [42, 63, 64, 107, 108], combined Lévy-Gaussian noise [109], a finite-velocity Lévy walk [110], different nonlinearities [111], higher dimensions [99, 112, 113] and its time statistics [4–10, 23, 114] would also be interesting to understand. Finally, since Lévy statistics are found in many physical systems, we permit ourselves speculate that the anomalous critical exponents predicted here for instabilities in the presence of power-law noise may be observable experimentally.

We stress that Lévy noise is a theoretical idealization. From an experimental point of view, one can always compute all the moments of a random signal, firstly since it will be of finite duration T, and secondly because on physical grounds, infinite fluctuation amplitudes are unrealistic, such that a large cut-off is required. In a hypothetical experimental observation of Lévy on-off intermittency, one could repeatedly increase the duration Tof the runs and measure the moments from the finite samples of increasing length. As the observation time is increased, the moments which are finite for ideal Lévy noise will converge as T increases. Those moments that diverge for ideal Lévy noise will keep growing as T increases. The effect of the noise truncation is to render all moments of the noise increments finite. This implies that the non-generalized central limit theorem applies, implying a convergence to Gaussian statistics at late times. However, it is well known that for large cut-off values, this convergence is "ultra-slow" [42, 107]. Hence, our predictions for ideal Lévy noise can be expected to be correct at intermediate observation times, large enough for the tails of the distribution to have been sampled, but short enough to avoid the eventual convergence to Gaussian statistics.

VI. ACKNOWLEDGEMENTS

The authors thank three anonymous referees for their helpful remarks. The authors also acknowledge helpful discussions with Francois Pétrélis and Stephan Fauve, and thank Olivier Bénichou for bringing the example of blinking quantum dots to their attention. This work was granted access to the HPC resources of MesoPSL financed by the Region Ile de France and the project Equip@Meso (reference ANR-10-EQPX-29-01) of the programme Investissements d'Avenir supervised by the Agence Nationale pour la Recherche and the HPC resources of GENCI-TGCC & GENCI-CINES (Project No. A0080511423, A0090506421). This work has also been supported by the Agence nationale de la recherche (ANR DYSTURB project No. ANR-17-CE30-0004). AvK acknowledges support by Studienstiftung des deutschen Volkes.

Appendix A: Solution of the Langevin equation

Equation (1) is of the form of a Bernoulli differential equation. Hence, it admits an exact solution, which can be derived by dividing (1) by X^3 and letting Z(t) = $1/X^2(t)$, such that

$$\frac{dZ(t)}{dt} + 2r(t)Z(t) = 2\gamma.$$
(A1)

This gives

$$X(t) = \frac{\operatorname{sign}(x_0)}{\left(\frac{e^{-2\mu t - 2L(t)}}{x_0^2} + 2\gamma \int_0^t e^{2\mu(t'-t) + 2(L(t') - L(t))} dt'\right)^{\frac{1}{2}}},$$
(A2)

which is non-negative if $x_0 \ge 0$. We denote dL/dt = f(t)with f(t) white Levy noise, i.e. L(t) is a free Levy flight. This solution is also given in [23], where it is stressed that it holds for any type of noise with L(t) being the integral of the noise. By contrast with other nonlinear equations involving multiplicative Lévy noise, such as [86], where the analytical solution of the nonlinear Langevin equation gives access to the exact time-dependent PDF, this is impossible here since the result depends the integral of L(t), in addition to L(t). However, the expression is useful for numerical evaluation to generate realisations of the random process. It is advantageous over a direct iterative numerical integration since it does not require smaller time steps at large nonlinearity. Nonetheless, for large values of L(t') - L(t), the exponential in the integrand may produce an overflow error. This can be avoided by choosing integration step dt and the total integration time t not too large.

Appendix B: Finite-difference numerical solution

We recall the stationary space-fractional Fokker-Planck equation in the Stratonovich interpretation in terms of $Y = \log(X)$, which reads

$$0 = -\partial_y [(\mu - \gamma e^{2y}) p_{st}(y)] + \mathcal{D}_y^{\alpha,\beta} p_{st}(y), \qquad (B1)$$

where the fractional derivative is given by

$$\mathcal{D}_{y}^{\alpha,\beta}p_{st}(y) = -\frac{\left[(1+\beta)D_{+}^{\alpha}p_{st} + (1-\beta)D_{-}^{\alpha}p_{st}\right]}{2\cos(\pi\alpha/2)} \quad (B2)$$

$$= -\frac{[D_{+}^{\alpha} + D_{-}^{\alpha} + \beta(D_{+}^{\alpha} - D_{-}^{\alpha})]p_{st}}{2\cos(\pi\alpha/2)}.$$
 (B3)

We consider $1 < \alpha < 2$, for which Riemann-Liouville derivatives are given by (10), and (11). Integrating once in y gives

$$0 = -(\mu - \gamma e^{2y})p_{st}(y) + K_{\alpha}\frac{d}{dy}\int_{-\infty}^{\infty}\frac{p_{st}(z)[1 + \beta \operatorname{sign}(y - z)]}{|y - z|^{\alpha - 1}}dz, \quad (B4)$$

where $K_{\alpha} = -(2\cos(\pi\alpha/2)\Gamma(2-\alpha))^{-1}$. To simplify discretization further, it is advantageous to rewrite the term stemming from the fractional derivative in the the Grünwald-Letnikov form, cf. [115], thereby transferring the y-derivative into the integral. This gives

$$0 = -(\mu - \gamma e^{2y})p_{st}(y) + K_{\alpha} \int_{-\infty}^{\infty} \frac{p_{st}'(z)[1 + \beta \operatorname{sign}(y - z)]}{|y - z|^{\alpha - 1}} dz$$
(B5)

For discretization we consider a large domain $[y_{min}, y_{max}]$, meshed by intervals $[y_{n-1}, y_n]$, whose N + 1 endpoints are y_n , where $p_{st}(y_n) = p_n$, with $n = 0, \ldots, N$. We prescribe an arbitrary initial condition $p_{-1} > 0$. Then, using a backward difference scheme for f'(z) and regularising $|y - z|^{\alpha - 1} \rightarrow |y - z|^{\alpha - 1} + \epsilon$ $(0 < \epsilon \ll 1)$, we find a matrix equation

$$b_n = \sum_{m=0}^N L_{n,m} p_m, \tag{B6}$$

where $n = 1, \ldots, N$,

$$b_n = -K_\alpha \frac{p_{-1}((1 + \beta \operatorname{sign}(y_n - y_0)))}{|y_n - y_0|^{\alpha - 1} + \epsilon}$$
(B7)

- H. Fujisaka and T. Yamada, A new intermittency in coupled dynamical systems, Progress of theoretical physics 74, 918 (1985).
- [2] N. Platt, E. Spiegel, and C. Tresser, On-off intermittency: A mechanism for bursting, Physical Review Letters 70, 279 (1993).
- [3] E. Ott and J. C. Sommerer, Blowout bifurcations: the occurrence of riddled basins and on-off intermittency, Physics Letters A 188, 39 (1994).
- [4] J. Heagy, N. Platt, and S. Hammel, Characterization of on-off intermittency, Physical Review E 49, 1140 (1994).
- [5] P. W. Hammer, N. Platt, S. M. Hammel, J. F. Heagy, and B. D. Lee, Experimental observation of on-off intermittency, Physical review letters 73, 1095 (1994).
- [6] F. Rödelsperger, A. Čenys, and H. Benner, On-off intermittency in spin-wave instabilities, Physical review letters 75, 2594 (1995).
- [7] T. John, R. Stannarius, and U. Behn, On-off intermittency in stochastically driven electrohydrodynamic convection in nematics, Physical review letters 83, 749 (1999).
- [8] A. Vella, A. Setaro, B. Piccirillo, and E. Santamato, Onoff intermittency in chaotic rotation induced in liquid crystals by competition between spin and orbital angular momentum of light, Physical Review E 67, 051704 (2003).
- [9] D. Feng, C. Yu, J. Xie, and W. Ding, On-off intermittencies in gas discharge plasma, Physical Review E 58, 3678 (1998).
- [10] G. Huerta-Cuellar, A. N. Pisarchik, and Y. O. Barmenkov, Experimental characterization of hopping dynamics in a multistable fiber laser, Physical Review E 78, 035202 (2008).
- [11] S. Benavides, E. Deal, J. Perron, J. Venditti, Q. Zhang, and K. Kamrin, *Multiplicative noise and intermittency* in bedload sediment transport (2020).
- [12] J. L. Cabrera and J. G. Milton, On-off intermittency in a human balancing task, Physical Review Letters 89,

and

$$L_{n,m} = -\mu + \gamma e^{2y_0} + K_\alpha \frac{(1 + \beta \operatorname{sign}(y_0 - y_m)))}{|y_n - y_m|^{\alpha - 1} + \epsilon} \quad (B8)$$

$$+K_{\alpha}\theta(N-1-m)\frac{(1+\beta \text{sign}(y_n-y_{m+1}))}{|y_n-y_{m+1}|^{\alpha-1}+\epsilon},$$
(B9)

where $\theta(x)$ designates the Heaviside function. Finally, the steady density p_m , $m = 1, \ldots, N$ is obtained by inverting the matrix $L_{n,m}$ and normalising the result. For $\beta < 1$ we chose a non-uniform grid, composed of a logarithmically spaced grid at y < -O(100), combined with a uniform grid in the region O(100) > y > -O(100). The total grid size was N = 24000. For $\beta = 1$, a uniform grid was used with N = 16000 (the PDF does not extend to y < 0 as far). Choosing ϵ on the order of the smallest grid resolution to the appropriate power $\alpha - 1$ gives results consistent with exact theoretical predictions, as described in the text.

158702 (2002).

- [13] J. L. Cabrera and J. G. Milton, Stick balancing: On-off intermittency and survival times, Nonlinear Studies 11, 305 (2004).
- [14] G. Margolin, V. Protasenko, M. Kuno, and E. Barkai, Power law blinking quantum dots: Stochastic and physical models, arXiv preprint cond-mat/0506512 (2005).
- [15] P. Frantsuzov, M. Kuno, B. Janko, and R. A. Marcus, Universal emission intermittency in quantum dots, nanorods and nanowires, Nature Physics 4, 519 (2008).
- [16] S. J. Benavides and A. Alexakis, Critical transitions in thin layer turbulence, Journal of Fluid Mechanics 822, 364 (2017).
- [17] A. van Kan and A. Alexakis, Condensates in thin-layer turbulence, Journal of Fluid Mechanics 864, 490 (2019).
- [18] D. Sweet, E. Ott, J. M. Finn, T. M. Antonsen Jr, and D. P. Lathrop, Blowout bifurcations and the onset of magnetic activity in turbulent dynamos, Physical Review E 63, 066211 (2001).
- [19] A. Alexakis and Y. Ponty, Effect of the lorentz force on on-off dynamo intermittency, Physical Review E 77, 056308 (2008).
- [20] R. Raynaud and E. Dormy, Intermittency in spherical couette dynamos, Physical Review E 87, 033011 (2013).
- [21] S. H. Strogatz, Nonlinear dynamics and chaos with student solutions manual: With applications to physics, biology, chemistry, and engineering (CRC press, 2018).
- [22] R. Stratonovich, A new representation for stochastic integrals and equations, SIAM Journal on Control 4, 362 (1966).
- [23] S. Aumaître, K. Mallick, and F. Pétrélis, Noise-induced bifurcations, multiscaling and on-off intermittency, Journal of Statistical Mechanics: Theory and Experiment 2007, P07016 (2007).
- [24] A. Schenzle and H. Brand, Multiplicative stochastic processes in statistical physics, Physical Review A 20, 1628 (1979).

- [25] L. P. Kadanoff, W. Götze, D. Hamblen, R. Hecht, E. Lewis, V. V. Palciauskas, M. Rayl, J. Swift, D. Aspnes, and J. Kane, Static phenomena near critical points: theory and experiment, Reviews of Modern Physics **39**, 395 (1967).
- [26] N. Goldenfeld, Lectures on phase transitions and the renormalization group (CRC Press, 2018).
- [27] G. Eyink and N. Goldenfeld, Analogies between scaling in turbulence, field theory, and critical phenomena, Physical Review E 50, 4679 (1994).
- [28] N. Goldenfeld and H.-Y. Shih, Turbulence as a problem in non-equilibrium statistical mechanics, Journal of Statistical Physics 167, 575 (2017).
- [29] M. F. Shlesinger, G. M. Zaslavsky, and U. Frisch, Lévy flights and related topics in physics (Springer, 1995).
- [30] A. V. Chechkin, R. Metzler, J. Klafter, V. Y. Gonchar, et al., Introduction to the theory of lévy flights, Anomalous Transport, 129 (2008).
- [31] W. Feller, An introduction to probability theory and its applications, vol 2 (John Wiley & Sons, 2008).
- [32] B. Gnedenko, A. Kolmogorov, B. Gnedenko, and A. Kolmogorov, Limit distributions for sums of independent, Am. J. Math 105 (1954).
- [33] V. V. Uchaikin and V. M. Zolotarev, Chance and stability: stable distributions and their applications (Walter de Gruyter, 2011).
- [34] B. Dybiec and E. Gudowska-Nowak, Resonant activation in the presence of nonequilibrated baths, Physical Review E 69, 016105 (2004).
- [35] B. B. Mandelbrot, *The fractal geometry of nature*, Vol. 173 (WH freeman New York, 1983).
- [36] M. Shlesinger, B. West, and J. Klafter, Lévy dynamics of enhanced diffusion: Application to turbulence, Physical Review Letters 58, 1100 (1987).
- [37] T. Solomon, E. R. Weeks, and H. L. Swinney, Observation of anomalous diffusion and lévy flights in a twodimensional rotating flow, Physical Review Letters 71, 3975 (1993).
- [38] R. Metzler and J. Klafter, The random walk's guide to anomalous diffusion: a fractional dynamics approach, Physics reports 339, 1 (2000).
- [39] A. A. Dubkov, B. Spagnolo, and V. V. Uchaikin, Lévy flight superdiffusion: an introduction, International Journal of Bifurcation and Chaos 18, 2649 (2008).
- [40] B. Dubrulle and J.-P. Laval, Truncated lévy laws and 2d turbulence, The European Physical Journal B-Condensed Matter and Complex Systems 4, 143 (1998).
- [41] D. del Castillo-Negrete, B. Carreras, and V. Lynch, Nondiffusive transport in plasma turbulence: a fractional diffusion approach, Physical review letters 94, 065003 (2005).
- [42] C. Schinckus, How physicists made stable lévy processes physically plausible, Brazilian Journal of Physics 43, 281 (2013).
- [43] P. D. Ditlevsen, Anomalous jumping in a double-well potential, Physical Review E 60, 172 (1999).
- [44] P. D. Ditlevsen, Observation of α -stable noise induced millennial climate changes from an ice-core record, Geophysical Research Letters **26**, 1441 (1999).
- [45] G. M. Viswanathan, V. Afanasyev, S. Buldyrev, E. Murphy, P. Prince, and H. E. Stanley, Lévy flight search patterns of wandering albatrosses, Nature **381**, 413 (1996).
- [46] D. W. Sims, E. J. Southall, N. E. Humphries, G. C. Hays, C. J. Bradshaw, J. W. Pitchford, A. James, M. Z.

Ahmed, A. S. Brierley, M. A. Hindell, *et al.*, Scaling laws of marine predator search behaviour, Nature **451**, 1098 (2008).

- [47] I. Rhee, M. Shin, S. Hong, K. Lee, S. J. Kim, and S. Chong, On the levy-walk nature of human mobility, IEEE/ACM transactions on networking 19, 630 (2011).
- [48] M. C. Gonzalez, C. A. Hidalgo, and A.-L. Barabasi, Understanding individual human mobility patterns, nature 453, 779 (2008).
- [49] A. M. Edwards, R. A. Phillips, N. W. Watkins, M. P. Freeman, E. J. Murphy, V. Afanasyev, S. V. Buldyrev, M. G. da Luz, E. P. Raposo, H. E. Stanley, *et al.*, Revisiting lévy flight search patterns of wandering albatrosses, bumblebees and deer, Nature **449**, 1044 (2007).
- [50] B. Gross, Z. Zheng, S. Liu, X. Chen, A. Sela, J. Li, D. Li, and S. Havlin, Spatio-temporal propagation of covid-19 pandemics, EPL (Europhysics Letters) **131**, 58003 (2020).
- [51] J. L. Cabrera and J. G. Milton, Human stick balancing: tuning lévy flights to improve balance control, Chaos: An Interdisciplinary Journal of Nonlinear Science 14, 691 (2004).
- [52] R. Metzler and J. Klafter, The restaurant at the end of the random walk: recent developments in the description of anomalous transport by fractional dynamics, Journal of Physics A: Mathematical and General **37**, R161 (2004).
- [53] D. Applebaum, Lévy processes-from probability to finance and quantum groups, Notices of the AMS 51, 1336 (2004).
- [54] J. A. Roberts, T. W. Boonstra, and M. Breakspear, The heavy tail of the human brain, Current opinion in neurobiology **31**, 164 (2015).
- [55] M. F. Shlesinger and J. Klafter, Lévy walks versus lévy flights, in On growth and form (Springer, 1986) pp. 279– 283.
- [56] V. Zaburdaev, S. Denisov, and J. Klafter, Lévy walks, Reviews of Modern Physics 87, 483 (2015).
- [57] Y. Jung, E. Barkai, and R. J. Silbey, Lineshape theory and photon counting statistics for blinking quantum dots: a lévy walk process, Chemical Physics 284, 181 (2002).
- [58] G. Margolin and E. Barkai, Nonergodicity of blinking nanocrystals and other lévy-walk processes, Physical review letters 94, 080601 (2005).
- [59] A. van Kan, A. Alexakis, and M. E. Brachet, Intermittency of three-dimensional perturbations in a pointvortex model, submitted to Physical Review E (2020).
- [60] K. Seshasayanan and B. Gallet, Onset of threedimensionality in rapidly rotating turbulent flows, Journal of Fluid Mechanics 901, R5 (2020).
- [61] S. Jespersen, R. Metzler, and H. C. Fogedby, Lévy flights in external force fields: Langevin and fractional fokker-planck equations and their solutions, Physical Review E 59, 2736 (1999).
- [62] A. Chechkin, V. Gonchar, J. Klafter, R. Metzler, and L. Tanatarov, Stationary states of non-linear oscillators driven by lévy noise, Chemical Physics 284, 233 (2002).
- [63] A. V. Chechkin, J. Klafter, V. Y. Gonchar, R. Metzler, and L. V. Tanatarov, Bifurcation, bimodality, and finite variance in confined lévy flights, Physical review E 67, 010102 (2003).
- [64] A. V. Chechkin, V. Y. Gonchar, J. Klafter, R. Metzler, and L. V. Tanatarov, Lévy flights in a steep potential

well, Journal of Statistical Physics 115, 1505 (2004).

- [65] B. Dybiec, E. Gudowska-Nowak, and I. Sokolov, Stationary states in langevin dynamics under asymmetric lévy noises, Physical Review E 76, 041122 (2007).
- [66] S. Denisov, W. Horsthemke, and P. Hänggi, Steadystate lévy flights in a confined domain, Physical Review E 77, 061112 (2008).
- [67] B. Dybiec, I. M. Sokolov, and A. V. Chechkin, Stationary states in single-well potentials under symmetric lévy noises, Journal of Statistical Mechanics: Theory and Experiment **2010**, P07008 (2010).
- [68] A. Padash, A. V. Chechkin, B. Dybiec, I. Pavlyukevich, B. Shokri, and R. Metzler, First-passage properties of asymmetric lévy flights, Journal of Physics A: Mathematical and Theoretical 52, 454004 (2019).
- [69] T. Srokowski, Fractional fokker-planck equation for lévy flights in nonhomogeneous environments, Physical Review E 79, 040104 (2009).
- [70] T. Srokowski, Multiplicative lévy processes: Itô versus stratonovich interpretation, Physical Review E 80, 051113 (2009).
- [71] A. La Cognata, D. Valenti, A. Dubkov, and B. Spagnolo, Dynamics of two competing species in the presence of lévy noise sources, Physical Review E 82, 011121 (2010).
- [72] T. Srokowski, Nonlinear stochastic equations with multiplicative lévy noise, Physical Review E 81, 051110 (2010).
- [73] T. Srokowski, Multiplicative lévy noise in bistable systems, The European Physical Journal B 85, 65 (2012).
- [74] A. V. Chechkin, V. Y. Gonchar, J. Klafter, and R. Metzler, Barrier crossing of a lévy flight, EPL (Europhysics Letters) 72, 348 (2005).
- [75] B. Dybiec, E. Gudowska-Nowak, and P. Hänggi, Escape driven by α-stable white noises, Physical Review E 75, 021109 (2007).
- [76] A. V. Chechkin, O. Y. Sliusarenko, R. Metzler, and J. Klafter, Barrier crossing driven by lévy noise: Universality and the role of noise intensity, Physical Review E 75, 041101 (2007).
- [77] T. Koren, M. A. Lomholt, A. V. Chechkin, J. Klafter, and R. Metzler, Leapover lengths and first passage time statistics for lévy flights, Physical review letters 99, 160602 (2007).
- [78] K. Capała, A. Padash, A. V. Chechkin, B. Shokri, R. Metzler, and B. Dybiec, Lévy noise-driven escape from arctangent potential wells, Chaos: An Interdisciplinary Journal of Nonlinear Science **30**, 123103 (2020).
- [79] L. Zeng, R. Bao, and B. Xu, Effects of lévy noise in aperiodic stochastic resonance, Journal of physics A: Mathematical and Theoretical 40, 7175 (2007).
- [80] B. Dybiec, Lévy noises: Double stochastic resonance in a single-well potential, Physical Review E 80, 041111 (2009).
- [81] B. Dybiec and E. Gudowska-Nowak, Lévy stable noiseinduced transitions: stochastic resonance, resonant activation and dynamic hysteresis, Journal of Statistical Mechanics: Theory and Experiment 2009, P05004 (2009).
- [82] Y. Xu, J. Li, J. Feng, H. Zhang, W. Xu, and J. Duan, Lévy noise-induced stochastic resonance in a bistable system, The European Physical Journal B 86, 198 (2013).
- [83] R. Yamapi, R. M. Yonkeu, G. Filatrella, and J. Kurths, Lévy noise induced transitions and enhanced stability in

a birhythmic van der pol system, The European Physical Journal B **92**, 152 (2019).

- [84] I. M. Sokolov, W. Ebeling, and B. Dybiec, Harmonic oscillator under lévy noise: Unexpected properties in the phase space, Physical Review E 83, 041118 (2011).
- [85] T. Tanaka, Low-dimensional dynamics of phase oscillators driven by cauchy noise, Physical Review E 102, 042220 (2020).
- [86] A. Dubkov and B. Spagnolo, Verhulst model with lévy white noise excitation, The European Physical Journal B 65, 361 (2008).
- [87] B. Dybiec, E. Gudowska-Nowak, and I. Sokolov, Transport in a lévy ratchet: Group velocity and distribution spread, Physical Review E 78, 011117 (2008).
- [88] C. Guarcello, D. Valenti, G. Augello, and B. Spagnolo, The role of non-gaussian sources in the transient dynamics of long josephson junctions., Acta Physica Polonica B 44 (2013).
- [89] C. Guarcello, G. Filatrella, B. Spagnolo, V. Pierro, and D. Valenti, Voltage drop across josephson junctions for lévy noise detection, Physical Review Research 2, 043332 (2020).
- [90] C. Guarcello, D. Valenti, B. Spagnolo, V. Pierro, and G. Filatrella, Anomalous transport effects on switching currents of graphene-based josephson junctions, Nanotechnology 28, 134001 (2017).
- [91] D. Valenti, C. Guarcello, and B. Spagnolo, Switching times in long-overlap josephson junctions subject to thermal fluctuations and non-gaussian noise sources, Physical Review B 89, 214510 (2014).
- [92] C. Guarcello, D. Valenti, A. Carollo, and B. Spagnolo, Effects of lévy noise on the dynamics of sine-gordon solitons in long josephson junctions, Journal of Statistical Mechanics: Theory and Experiment **2016**, 054012 (2016).
- [93] C. Guarcello, D. Valenti, B. Spagnolo, V. Pierro, and G. Filatrella, Josephson-based threshold detector for lévy-distributed current fluctuations, Physical Review Applied **11**, 044078 (2019).
- [94] M. Ding and W. Yang, Distribution of the first return time in fractional brownian motion and its application to the study of on-off intermittency, Physical Review E 52, 207 (1995).
- [95] S. Aumaître, F. Pétrélis, and K. Mallick, Low-frequency noise controls on-off intermittency of bifurcating systems, Physical review letters 95, 064101 (2005).
- [96] S. Aumaître, K. Mallick, and F. Pétrélis, Effects of the low frequencies of noise on on–off intermittency, Journal of statistical physics **123**, 909 (2006).
- [97] A. Alexakis and F. Pétrélis, Critical exponents in zero dimensions, Journal of Statistical Physics 149, 738 (2012).
- [98] F. Pétrélis and A. Alexakis, Anomalous exponents at the onset of an instability, Physical Review Letters 108, 014501 (2012).
- [99] A. Alexakis and F. Pétrélis, Planar bifurcation subject to multiplicative noise: Role of symmetry, Physical Review E 80, 041134 (2009).
- [100] J. M. Chambers, C. L. Mallows, and B. Stuck, A method for simulating stable random variables, Journal of the american statistical association 71, 340 (1976).
- [101] K. Itô, Stochastic integral, Proceedings of the Imperial Academy 20, 519 (1944).

- [102] S. I. Denisov, W. Horsthemke, and P. Hänggi, Generalized fokker-planck equation: Derivation and exact solutions, The European Physical Journal B 68, 567 (2009).
- [103] F. Mainardi, Y. Luchko, G. Pagnini, and D. T. R. Gorenflo, The fundamental solution of the space-time fractional diffusion equation, Fract. Calc. Appl. Anal , 153.
- [104] S. G. Samko, A. A. Kilbas, O. I. Marichev, et al., Fractional integrals and derivatives, Vol. 1 (Gordon and Breach Science Publishers, Yverdon Yverdon-les-Bains, Switzerland, 1993).
- [105] P. Carr and L. Wu, The finite moment log stable process and option pricing, The journal of finance 58, 753 (2003).
- [106] K. Seshasayanan and F. Pétrélis, Growth rate distribution and intermittency in kinematic turbulent dynamos: Which moment predicts the dynamo onset?, EPL (Europhysics Letters) **122**, 64004 (2018).
- [107] R. N. Mantegna and H. E. Stanley, Stochastic process with ultraslow convergence to a gaussian: the truncated lévy flight, Physical Review Letters 73, 2946 (1994).
- [108] I. Koponen, Analytic approach to the problem of convergence of truncated lévy flights towards the gaussian stochastic process, Physical Review E 52, 1197 (1995).
- [109] W. Zan, Y. Xu, J. Kurths, A. V. Chechkin, and R. Metzler, Stochastic dynamics driven by combined lévy-

gaussian noise: fractional fokker-planck-kolmogorov equation and solution, Journal of Physics A: Mathematical and Theoretical **53**, 385001 (2020).

- [110] P. Xu, T. Zhou, R. Metzler, and W. Deng, Lévy walk dynamics in an external harmonic potential, Physical Review E 101, 062127 (2020).
- [111] F. Pétrélis and S. Aumaître, Modification of instability processes by multiplicative noises, The European Physical Journal B-Condensed Matter and Complex Systems 51, 357 (2006).
- [112] R. Graham and A. Schenzle, Stabilization by multiplicative noise, Physical Review A 26, 1676 (1982).
- [113] K. Mallick and P. Marcq, Stability analysis of a noiseinduced hopf bifurcation, The European Physical Journal B-Condensed Matter and Complex Systems 36, 119 (2003).
- [114] E. Bertin, On-off intermittency over an extended range of control parameter, Physical Review E 85, 042104 (2012).
- [115] F. Liu, V. Anh, and I. Turner, Numerical solution of the space fractional fokker–planck equation, Journal of Computational and Applied Mathematics 166, 209 (2004).