THE TRANSPORT OF IMAGES METHOD: COMPUTING ALL ZEROS OF HARMONIC MAPPINGS BY CONTINUATION

Olivier Sète^{*} Jan Zur^{*}

May 15, 2021

Abstract

We present a continuation method to compute all zeros of a harmonic mapping f in the complex plane. Our method works without any prior knowledge of the number of zeros or their approximate location. We start by computing all solution of $f(z) = \eta$ with $|\eta|$ sufficiently large and then track all solutions as η tends to 0 to finally obtain all zeros of f. Using theoretical results on harmonic mappings we analyze where and how the number of solutions of $f(z) = \eta$ changes and incorporate this into the method. We prove that our method is guaranteed to compute all zeros, as long as none of them is singular. In our numerical example the method always terminates with the correct number of zeros, is very fast compared to general purpose root finders and is highly accurate in terms of the residual. An easy-to-use MATLAB implementation is freely available online.

Keywords: harmonic mappings, continuation method, root finding, zeros, Newton's method, critical curves and caustics.

Mathematics subject classification (2020): 65H20; 31A05; 30C55.

1 Introduction

We study the zeros of harmonic mappings, i.e., $f : \Omega \to \mathbb{C}$ with $\Delta f = 0$ on an open subset Ω of \mathbb{C} . These functions have a local decomposition

$$f(z) = h(z) + \overline{g(z)} \tag{1.1}$$

with analytic h, g, but are themselves non-analytic in general. Several results on the number of zeros for special classes of harmonic mappings are known in

^{*}TU Berlin, Department of Mathematics, MA 3-3, Straße des 17. Juni 136, 10623 Berlin, Germany. {sete,zur}@math.tu-berlin.de

the literature, e.g., for harmonic polynomials, i.e., $f(z) = p(z) + \overline{q(z)}$, where p and q are analytic polynomials [44, 16, 9, 17], for rational harmonic mappings of the form $f(z) = r(z) - \overline{z}$, where r is a rational function [14, 5, 21, 22, 35, 34, 18, 19, 37], or certain transcendental harmonic mappings [8, 4, 13, 20].

While the above publications have a theoretical focus, we are here interested in the numerical computation of the zeros of f. A single zero can be computed by an iterative root finder, e.g., Newton's method on \mathbb{R}^2 (see [36] for a convenient formulation for harmonic mappings). The computation of all zeros is much more challenging. Of course, one could focus on certain regions in the complex plane and run the root finder with multiple starting points. The problem with such an approach is, however, that in general the number of zeros of a harmonic mapping is not known a priori. In fact, even for harmonic polynomials $f(z) = p(z) - \overline{z}$ with deg $(p) = n \ge 2$, the number of zeros can vary between n and 3n - 2, and each of these different numbers of zeros is attained by some harmonic polynomial; see [37, Thm. 5.4].

In this paper we present a continuation method to compute all zeros of a (non-degenerate) harmonic mapping, provided that the number of zeros is finite. We are not aware of any method for this problem in the literature that is specialized to harmonic mappings. Continuation is a general scheme that has been successfully applied to the numerical solution of systems of nonlinear equations (see, e.g., [31, Ch. 7.5] or [1]), and in particular for the solution of polynomial systems (see, e.g., [40] or [26]). Moreover, it is used in a wide range of applications, including mathematics for economics [12, Ch. 5], chemical physics [25] and astrophysics [33, Sect. 10.5]. In our continuation approach, the considered function changes only by a constant, which is sometimes called *Newton homotopy*. The overall idea is as follows. First we solve $f(z) = \eta_1$ for some $\eta_1 \in \mathbb{C}$. We then construct a sequence η_2, η_3, \ldots and solve $f(z) = \eta_{k+1}$ based on the solutions of $f(z) = \eta_k$. We let the sequence $(\eta_k)_k$ tend towards the origin and eventually, after finitely many steps, we end with $\eta_n = 0$, so that solving $f(z) = \eta_n$ yields (numerically) all zeros of f.

Our method, which we call the *transport of images method*, works without any prior knowledge of the number of zeros or their approximate location in the complex plane. The main novelty is that we overcome two typical difficulties encountered in continuation methods.

- 1. Finding start points: To set up the method all solutions of $f(z) = \eta_1$ for some $\eta_1 \in \mathbb{C}$ are required. In [37, Thm. 3.6] we proved that for sufficiently large $|\eta_1|$ all solutions of $f(z) = \eta_1$ are close to the poles of f, which are usually known. Then all solutions can be computed as in [36, Sect. 4].
- 2. Determine where and how the number of solutions changes: For harmonic mappings, the number of solutions of $f(z) = \eta_k$ depends on $\eta_k \in \mathbb{C}$; see, e.g., [37, Remark 5.5]. More precisely, the number of

solutions of $f(z) = \eta_k$ and $f(z) = \eta_{k+1}$ differs by 2 if η_k and η_{k+1} are separated by a single arc of the caustics of f (curves of the critical values); see [37]. We deal with this effect as follows. For every step from η_k to η_{k+1} we construct a (minimal) set of points S_{k+1} , such that all solutions of $f(z) = \eta_{k+1}$ are obtained by applying Newton's method with initial points from S_{k+1} . This is based on results of Lyzzaik [23], Neumann [30] and the authors [37].

We prove that the transport of images method is guaranteed to compute all zeros of a non-degenerate harmonic mapping without singular zeros within a finite number of continuation steps.

Our numerical examples highlight three key features of our method: (1) It terminates with the correct number of zeros. (2) It is significantly faster than methods that are not problem adapted, such as Chebfun2¹. (3) It is highly accurate in terms of the residual. An easy-to-use MATLAB implementation² is freely available online.

The name 'transport of images' method is borrowed from astrophysics. In [33, Sect. 10.5], the idea is roughly described in the context of gravitational lensing. There, the parameter η models the position of a far away light source, and its lensed images are represented by the solutions of $f(z) = \eta$ with a harmonic mapping f; see the surveys [15, 32, 3]. However, the description in [33] lacks many details and contains no further analysis.

Our paper is organized as follows. Relevant results on harmonic mappings are recalled in Section 2. In Section 3 we study the transport of images method and investigate the solution curves of $f(z) = \eta(t)$ depending on t. Key aspects of our implementation are discussed in Section 4. Section 5 contains several numerical examples that illustrate our method. We close with concluding remarks and a brief outlook in Section 6.

2 Preliminaries

We briefly present relevant results for the computation of all zeros of harmonic mappings, following the lines of [37] and [23].

2.1 Decomposition of harmonic mappings

Let $\Omega \subseteq \mathbb{C}$ be open and connected. A harmonic mapping on Ω is a function $f: \Omega \to \mathbb{C}$ with $\Delta f = 4\partial_{\overline{z}}\partial_z f = 0$, where ∂_z and $\partial_{\overline{z}}$ denote the Wirtinger derivatives. If f is harmonic in the open disk $D_r(z_0) = \{z \in \mathbb{C} : |z - z_0| < r\}$,

¹Chebfun2, version of September 30, 2020, www.chebfun.org.

²Transport of images toolbox, https://github.com/transportofimages/.

it has a local decomposition

$$f(z) = h(z) + \overline{g(z)} = \sum_{k=0}^{\infty} a_k (z - z_0)^k + \sum_{k=0}^{\infty} b_k (z - z_0)^k, \quad z \in D_r(z_0), \ (2.1)$$

with analytic functions h and g in $D_r(z_0)$, which are unique up to an additive constant; see [7, p. 412] or [6, p. 7]. If f is harmonic in the punctured disk $D = \{z \in \mathbb{C} : 0 < |z - z_0| < r\}$, i.e., z_0 is an isolated singularity of f, then

$$f(z) = \sum_{k=-\infty}^{\infty} a_k (z - z_0)^k + \sum_{k=-\infty}^{\infty} b_k (z - z_0)^k + 2A \log|z - z_0|, \quad z \in D; \quad (2.2)$$

see [41, 10, 2]. The point z_0 is a pole of f if $\lim_{z\to z_0} f(z) = \infty$, and an essential singularity if the limit does not exist in $\widehat{\mathbb{C}} = \mathbb{C} \cup \{\infty\}$; see [38, p. 44], [41, Def. 2.1] or [37, Def. 2.9]. It is possible that f has a pole at z_0 , but both series in (2.2) have an essential singularity at z_0 , as the example $f(z) = z^{-2} + \cos(i/z) + \cos(i/z)$ from [41, Ex. 2.3] shows. It is also possible that f has an essential singularity at z_0 , but both series have a pole at z_0 , as shown by $f(z) = z^{-1} + \overline{z}^{-1}$.

The next proposition is the analog of the well-known facts that a function holomorphic on $\widehat{\mathbb{C}}$ is constant and a function meromorphic on $\widehat{\mathbb{C}}$ is rational.

Proposition 2.1. A harmonic mapping f on $\widehat{\mathbb{C}} \setminus \{z_1, \ldots, z_m\}$ with poles at $z_1, \ldots, z_m \in \widehat{\mathbb{C}}$, at which the principal parts of both series in the decomposition (2.2) have only finitely many terms, has the form

$$f(z) = r(z) + \overline{s(z)} + \sum_{j=1}^{m} 2A_j \log|z - z_j|, \qquad (2.3)$$

where $A_1, \ldots, A_m \in \mathbb{C}$, and r and s are rational functions that can have poles only at z_1, \ldots, z_m . If some $z_j = \infty$, then $\log |z|$ replaces $\log |z - z_j|$. In particular, if f is harmonic on $\widehat{\mathbb{C}}$, then f is constant.

Proof. First, let f be a harmonic mapping on $\widehat{\mathbb{C}}$. Then $\partial_z f$ is analytic on $\widehat{\mathbb{C}}$ and thus constant [43, Thm. 3.5.8]. Let $h' = \partial_z f$, then $h(z) = a_1 z + a_0$ is analytic. Let $g = \overline{f - h}$. Since $\partial_{\overline{z}}g = \overline{\partial_z f - h'} = 0$, g is analytic on $\widehat{\mathbb{C}}$ and hence constant, say $g(z) = b_0$, and we have $f(z) = a_1 z + a_0 + \overline{b}_0$. Since f is harmonic at ∞ we have $a_1 = 0$ and f is constant. Next, let f be harmonic with poles at z_1, \ldots, z_m . If $z_j \neq \infty$ the decomposition (2.2) has the form

$$f(z) = \sum_{k=-n}^{\infty} (a_k (z - z_j)^k + \overline{b_k (z - z_j)^k}) + 2A_j \log|z - z_j|,$$

and we set $f_j(z) = \sum_{k=-n}^{-1} (a_k(z-z_j)^k + \overline{b_k(z-z_j)^k}) + 2A_j \log|z-z_j|$ and similarly if $z_j = \infty$. Then $f - f_1 - \ldots - f_m$ has removable singularities at z_1, \ldots, z_m , and can be extended to a harmonic mapping in $\widehat{\mathbb{C}}$ (see [37, Sect. 2.2], or also [11, Thm. 15.3d]), which is constant.

2.2 Critical set and caustics of harmonic mappings

The critical points of a harmonic mapping $f: \Omega \to \mathbb{C}$, i.e., the points where the *Jacobian* of f,

$$J_f(z) = |\partial_z f(z)|^2 - |\partial_{\overline{z}} f(z)|^2, \qquad (2.4)$$

vanishes, form the *critical set* of f,

$$\mathcal{C} = \{ z \in \Omega : J_f(z) = 0 \}.$$

$$(2.5)$$

By Lewy's theorem [6, p. 20] f is locally univalent at $z \in \Omega$ if and only if $z \notin C$. Here and in the following we assume that $\partial_z f$ and $\partial_{\overline{z}} f$ do not vanish identically. (Otherwise f would be analytic or anti-analytic, which is not the focus of this paper.) Then $\partial_z f$ has only isolated zeros in Ω , and the critical set consists of isolated points and a level set of the second complex dilatation of f,

$$\omega(z) = \frac{\overline{\partial_{\overline{z}} f(z)}}{\partial_{z} f(z)},\tag{2.6}$$

which is a meromorphic function in Ω . We assume that removable singularities of ω in Ω are removed. Let

$$\mathcal{M} = \{ z \in \mathcal{C} : |\omega(z)| \neq 1 \}$$

$$(2.7)$$

$$= \{ z \in \Omega : \partial_z f(z) = \partial_{\overline{z}} f(z) = 0 \text{ and } \lim_{\zeta \to z} |\omega(\zeta)| \neq 1 \}, \qquad (2.8)$$

see [37, Sect. 2.1], which consists of isolated points of \mathcal{C} [23, Lem. 2.2]. Then

$$\mathcal{C} \setminus \mathcal{M} = \{ z \in \Omega : |\omega(z)| = 1 \}$$
(2.9)

is a level set of ω . If $J_f \neq 0$, then $\mathcal{C} \setminus \mathcal{M}$ consists of analytic curves. These intersect in $z \in \mathcal{C} \setminus \mathcal{M}$ if, and only if, $\omega'(z) = 0$. At $z \in \mathcal{C} \setminus \mathcal{M}$ with $\omega'(z) \neq 0$, the equation

$$\omega(\gamma(t)) = e^{it}, \quad t \in I \subseteq \mathbb{R}, \tag{2.10}$$

implicitly defines a local analytic parametrization $z = \gamma(t)$ of $\mathcal{C} \setminus \mathcal{M}$.

Definition 2.2. We call the set of critical values of f, i.e., $f(\mathcal{C})$, the *caustics* or the *set of caustic points*. The caustics induce a partition of $\mathbb{C} \setminus f(\mathcal{C})$, and we call a connected component $A \subseteq \mathbb{C} \setminus f(\mathcal{C})$ with $\partial A \subseteq f(\mathcal{C})$ a *caustic tile*.

The next lemma characterizes a tangent vector to the caustics; see [37, Lem. 2.1] or [23, Lem. 2.3].

Lemma 2.3. Let f be a harmonic mapping, $z_0 \in C \setminus M$ with $\omega'(z_0) \neq 0$ and let $z_0 = \gamma(t_0)$ with the parametrization (2.10). Then $f \circ \gamma$ is a parametrization of a caustic and the corresponding tangent vector at $f(z_0)$ is

$$\tau(t_0) = \frac{d}{dt} (f \circ \gamma)(t_0) = e^{-it_0/2} \psi(t_0)$$
(2.11)

with

$$\psi(t) = 2\operatorname{Re}(e^{it/2}\partial_z f(\gamma(t))\gamma'(t)).$$
(2.12)

In particular, the rate of change of the argument of the tangent vector is

$$\frac{d}{dt}\arg(\tau(t))\big|_{t=t_0} = -\frac{1}{2}$$
(2.13)

at points where $\psi(t_0) \neq 0$, i.e., the curvature of the caustics is constant with respect to the parametrization $f \circ \gamma$. Moreover, ψ has either only finitely many zeros, or is identically zero, in which case $f \circ \gamma$ is constant.

Definition 2.4 ([37, Def. 2.2]). In the notation of Lemma 2.3 we call $f(\gamma(t_0))$ a *fold caustic point* or simply a *fold*, if the tangent $\tau(t_0)$ is non-zero, i.e., $\psi(t_0) \neq 0$, and a *cusp* if ψ has a zero with a sign change at t_0 .

This classification of caustic points is not complete but sufficient for our needs. Fold points form open arcs of the caustic curves, since ψ is continuous. At a cusp the argument of the tangent vector changes by $+\pi$. The cusps, the curvature of the caustics and the four caustic tiles are apparent in Figure 1 (left).

2.3 Pre-images under non-degenerate harmonic mappings

The position of $\eta \in \mathbb{C}$ with respect to the caustics affects the number of pre-images of η under f. The following wide class of harmonic mappings was introduced in [37, Def. 3.1].

Definition 2.5. We call a harmonic mapping f non-degenerate on $\widehat{\mathbb{C}}$ if

- 1. f is defined in $\widehat{\mathbb{C}}$ except at finitely many poles $z_1, \ldots, z_m \in \widehat{\mathbb{C}}$,
- 2. at each pole $z_j \in \mathbb{C}$ of f, the decomposition (2.2) of f has the form

$$f(z) = \sum_{k=-n}^{\infty} a_k (z - z_j)^k + \overline{\sum_{k=-n}^{\infty} b_k (z - z_j)^k} + 2A_j \log|z - z_j| \quad (2.14)$$

with $n \ge 1$ and $|a_{-n}| \ne |b_{-n}|$, and if $z_j = \infty$ is a pole of f, then

$$f(z) = \sum_{k=-\infty}^{n} a_k z^k + \overline{\sum_{k=-\infty}^{n} b_k z^k} + 2A_j \log|z|, \text{ for } |z| > R, \quad (2.15)$$

with $n \ge 1$ and $|a_n| \ne |b_n|$, and R > 0,

3. the critical set of f is bounded in \mathbb{C} .

The intensively studied (see references in the introduction) rational harmonic mappings $r(z) - \overline{z}$ and harmonic polynomials $p(z) + \overline{q(z)}$ are nondegenerate if, and only if, $\lim_{z\to\infty} |r(z)/z| \neq 1$ and $\lim_{z\to\infty} |p(z)/q(z)| \neq 1$, respectively, since ∞ is the only pole of p(z), q(z) and z.

A non-degenerate harmonic mapping f has a global decomposition (2.3), and

$$\partial_z f(z) = r'(z) + \sum_{j=1}^m \frac{A_j}{z - z_j}, \quad \overline{\partial_{\overline{z}} f(z)} = s'(z) + \sum_{j=1}^m \frac{\overline{A}_j}{z - z_j},$$
 (2.16)

are rational functions. By item 2., the poles are not accumulation points of the critical set [41, Lem. 2.2, 2.3]. Hence, \mathcal{C} and $f(\mathcal{C})$ are compact sets in \mathbb{C} . Item 3. implies that $J_f \neq 0$. If $\partial_z f \equiv 0$, then $\overline{\partial_{\overline{z}} f} \neq 0$ (since $J_f \neq 0$), and \mathcal{C} consists of the finitely many zeros of the rational function $\overline{\partial_{\overline{z}} f}$. If $\partial_z f \neq 0$, then $\omega = \overline{\partial_{\overline{z}} f}/\partial_z f$ is rational, \mathcal{M} has only finitely many points, and $\mathcal{C} \setminus \mathcal{M}$ consists of the deg(ω) many pre-images of the unit circle under ω . We can parametrize $\mathcal{C} \setminus \mathcal{M}$ with analytic closed curves according to (2.10), such that every $z \in \mathcal{C} \setminus \mathcal{M}$ with $\omega'(z) \neq 0$ belongs to exactly one curve; see [37, Seect. 3.1]. We call these curves the *critical curves* of f and denote the set of all of them by crit. The critical curves and their images under fboth have finite total length since their parametrization is piecewise \mathcal{C}^{∞} .

Let $P(f) = n_1 + \ldots + n_m$ be the sum of the orders of the poles z_1, \ldots, z_m in (2.14) or (2.15). Then $N_\eta(f) = |\{z \in \widehat{\mathbb{C}} : f(z) = \eta\}|$, the number of pre-images of η under f, relates to P(f) and the winding number $n(f \circ \gamma; \eta)$ of the caustics about η as follows.

Theorem 2.6 ([37, Thms. 3.4, 3.7]). Let f be a non-degenerate harmonic mapping on $\widehat{\mathbb{C}}$. Then for a point $\eta \in \mathbb{C} \setminus f(\mathcal{C})$ we have

$$N_{\eta}(f) = P(f) + 2\sum_{\gamma \in \operatorname{crit}} n(f \circ \gamma; \eta).$$
(2.17)

In particular, the number of pre-images of $\eta \in \mathbb{C} \setminus f(\mathcal{C})$ under f is finite. Moreover, if $\eta_1, \eta_2 \in \mathbb{C} \setminus f(\mathcal{C})$ then

$$N_{\eta_2}(f) = N_{\eta_1}(f) + 2\sum_{\gamma \in \text{crit}} \left(n(f \circ \gamma; \eta_2) - n(f \circ \gamma; \eta_1) \right),$$
(2.18)

and we have:

- 1. If η_1 and η_2 are in the same caustic tile then the number of pre-images under f is the same, i.e., $N_{\eta_2}(f) = N_{\eta_1}(f)$.
- 2. If η_1 and η_2 are separated by a single caustic arc $f \circ \gamma$ then the number of pre-images under f differs by 2, i.e., $N_{\eta_2}(f) = N_{\eta_1}(f) \pm 2$.

Figure 1: Harmonic mapping (2.19). η -plane: the caustic $f \circ \gamma$ of f and the points η_j . z-plane: pre-images of η_j under f. The arrows indicate the orientation of the critical curve γ and the caustic $f \circ \gamma$.

Example 2.7 ([37, Ex. 3.10]). We study the non-degenerate harmonic mapping

$$f(z) = z^{2} + \overline{z^{-1} + (z+1)^{-1}} + 2\log|z|; \qquad (2.19)$$

see Figure 1. By Lemma 2.3 the curvature of a caustic is always negative. Consequently, the winding numbers of the only caustic $f \circ \gamma$ about η_1, η_2 and η_3 are 0, -1 and 1 respectively. By Theorem 2.6 we have

$$\begin{split} N_{\eta_1}(f) &= P(f) + 2n(f \circ \gamma; \eta_1) = 4 + 0 = 4, \\ N_{\eta_2}(f) &= N_{\eta_1}(f) + 2(n(f \circ \gamma; \eta_2) - n(f \circ \gamma; \eta_1)) = 4 - 2 = 2, \\ N_{\eta_3}(f) &= N_{\eta_1}(f) + 2(n(f \circ \gamma; \eta_3) - n(f \circ \gamma; \eta_1)) = 4 + 2 = 6, \end{split}$$

as we see in Figure 1.

3 The transport of images method

We compute all zeros of a non-degenerate harmonic mapping f by continuation, provided that no zero of f is singular, or equivalently, if 0 belongs to the caustics of f. A zero z_0 is singular, if $J_f(z_0) = 0$ holds. Recall from the introduction that we successively compute all solutions of $f(z) = \eta_k$ for a sequence η_1, η_2, \ldots that tends to zero. During this procedure the number of solutions may change, depending on the positions of the points η_k relative to the caustics of f; see Theorem 2.6. We start by computing all solutions of $f(z) = \eta_1$ for sufficiently large $|\eta_1|$ from the local decomposition (2.2) of f near the poles. Given all solutions of $f(z) = \eta_k$ we determine an $\eta_{k+1} \in \mathbb{C}$ and a set $S_{k+1} \subset \mathbb{C}$ (prediction) such that the following holds: (1) for every solution $z_* \in \mathbb{C}$ of $f(z) = \eta_{k+1}$ there exists a $z_0 \in S_{k+1}$ such that the sequence $(z_i)_{i \in \mathbb{N}}$ of Newton iterates for $f - \eta_{k+1}$ converges to z_* (correction); (2) the number of solutions of $f(z) = \eta_{k+1}$ coincides with the number of elements in S_{k+1} , i.e., S_{k+1} is minimal. When this prediction-correction scheme reaches $\eta_n = 0$ we obtain all zeros of f. This leads to the following algorithm.

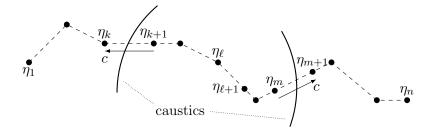


Figure 2: A path from η_1 to η_n with the three kinds of steps in the transport of images method: (1) $f(z) = \eta_{k+1}$ has two solutions fewer than $f(z) = \eta_k$, (2) the number of solutions for η_ℓ and $\eta_{\ell+1}$ coincides and (3) $f(z) = \eta_{m+1}$ has two solutions more than $f(z) = \eta_m$.

The transport of images method

- 1. Initial phase: compute all solutions of $f(z) = \eta_1$.
- 2. Transport phase: while $\eta_k \neq 0$ do
 - (a) Prediction: choose $\eta_{k+1} \in \mathbb{C}$ and construct a minimal set of initial points S_{k+1} from the solutions of $f(z) = \eta_k$ and from the caustics.
 - (b) Correction: apply Newton's method to $f \eta_{k+1}$ with the set of initial points S_{k+1} to get all solutions of $f(z) = \eta_{k+1}$.

The points $\eta_1, \eta_2, \ldots, \eta_n = 0$ conceptually form a path in \mathbb{C} (see Figure 2). From this perspective the transport of images method discretizes the tracing of the solution curves of $f(z) = \eta(t)$, where the right hand side is a path $\eta : [a, b] \to \mathbb{C}$. We describe the homotopy curves for a general harmonic mapping in Section 3.4 in full detail.

3.1 Newton's method as corrector

For a harmonic mapping $f: \Omega \to \mathbb{C}$ the harmonic Newton map is

$$H_f: \Omega \setminus \mathcal{C} \to \mathbb{C}, \quad H_f(z) = z - \frac{\overline{h'(z)}f(z) - \overline{g'(z)f(z)}}{|h'(z)|^2 - |g'(z)|^2}, \tag{3.1}$$

where $f = h + \overline{g}$ is a local decomposition (2.1) and the harmonic Newton iteration with initial point $z_0 \in \Omega \setminus C$ is

$$z_k = H_f(z_{k-1}) = H_f^k(z_0), \quad k \ge 1.$$
(3.2)

We write, as usual, $H_f^k(z) = H_f(H_f^{k-1}(z))$ for $k \ge 1$ and $H_f^0(z) = z$. The iteration (3.2) is a complex formulation of the classical Newton iteration in \mathbb{R}^2 [36, Sect. 3.1] and hence inherits all its properties, e.g., local quadratic convergence.

To compute solutions of $f(z) = \eta$ with $\eta \in \mathbb{C}$ we apply the iteration (3.2) to $f - \eta$. The limit of the harmonic Newton iteration with initial point z_0 ,

$$H_{f-\eta}^{\infty}(z_0) = \lim_{k \to \infty} H_{f-\eta}^k(z_0),$$
(3.3)

exists for all z_0 in a neighborhood of a solution $z_* \notin C$ of $f(z) = \eta$ by the local convergence property of Newton's method. If $z_* = H_{f-\eta}^{\infty}(z_0)$ holds we say that z_* attracts z_0 under $H_{f-\eta}$ or that z_0 is attracted by z_* under $H_{f-\eta}$.

Definition 3.1. For a harmonic mapping f we call a set S a *(minimal)* prediction set of $f^{-1}(\{\eta\})$ if every solution of $f(z) = \eta$ attracts exactly one point in S under $H_{f-\eta}$, i.e., if $H^{\infty}_{f-\eta}(S) = f^{-1}(\{\eta\})$, and $|S| = |f^{-1}(\{\eta\})|$, where |X| denotes the cardinality of a set X.

For a prediction set S the map $H_{f-\eta}^{\infty}$ is a bijection from S to $f^{-1}(\{\eta\})$. In this sense every point $z_0 \in S$ represents exactly one solution of $f(z) = \eta$. In [39] the point z_0 is called an *approximate zero* of $f - \eta$ if the Newton iterates additionally satisfy $|z_k - z_{k-1}| \leq (\frac{1}{2})^{2^{k-1}-1} |z_1 - z_0|$.

3.2 Initial phase

For non-degenerate harmonic mappings the initial phase can be realized as follows. For sufficiently large $|\eta|$ all solutions of $f(z) = \eta$ are close to the poles of f and, in the notation (2.14) or (2.15), there are exactly n solutions close to the pole z_j [37, Thm. 3.6]. We compute these solutions with the harmonic Newton iteration and the initial points from the next theorem. A similar result holds if ∞ is a pole of f, generalizing [36, Cor. 4.5]. All initial points together give a prediction set of $f^{-1}(\{\eta\})$.

Theorem 3.2. Let f be harmonic in $D = \{z \in \mathbb{C} : 0 < |z - z_0| < r\}$ with

$$f(z) = \sum_{k=-n}^{\infty} a_k (z - z_0)^k + \overline{\sum_{k=-n}^{\infty} b_k (z - z_0)^k} + 2A \log|z - z_0|, \quad z \in D,$$

where $n \ge 1$ and $|a_{-n}| \ne |b_{-n}|$. Suppose that $c = \eta - (a_0 + \overline{b}_0) \ne 0$ and let ζ_1, \ldots, ζ_n be the *n* solutions of

$$(\zeta - z_0)^n = \frac{|a_{-n}|^2 - |b_{-n}|^2}{\overline{a}_{-n}c - \overline{b}_{-n}\overline{c}}.$$
(3.4)

We then have for sufficiently large |c|, i.e., for sufficiently large $|\eta|$:

- 1. There exist exactly n solutions of $f(z) = \eta$ near z_0 .
- 2. The set $S = \{\zeta_1, \ldots, \zeta_n\}$ is a prediction set for the solutions in 1.

Proof. If A = 0 then $f - \eta$ has n distinct zeros near z_0 , which satisfy 2. by [36, Thm. 4.3]. For $A \neq 0$ the proof closely follows the proof of [36, Thm. 4.3] if one replaces h' by $\partial_z f$, and g' by $\overline{\partial_z f}$. As in the proof of [37, Thm. 3.6], Rouché's theorem (e.g. [35, Thm. 2.3]) implies that $f - \eta$ cannot have more than n zeros in a neighborhood of z_0 .

3.3 Transport phase

We analyze the prediction-correction scheme of the transport phase and prove that the transport phase can be realized with a finite number of steps. We begin with a single step and investigate how all solutions of $f(z) = \eta_2$ can be determined, given all solutions of $f(z) = \eta_1$. First we prove that a solution of $f(z) = \eta_1$ that is not in C is attracted by a solution of $f(z) = \eta_2$ under the harmonic Newton map $H_{f-\eta_2}$ if $|\eta_2 - \eta_1|$ is small enough.

Lemma 3.3. Let $f : \Omega \to \mathbb{C}$ be a harmonic mapping, $z_0 \in \Omega \setminus \mathcal{C}$ and $\eta_1 = f(z_0)$. Then there exist $\varepsilon > 0$ and $\delta > 0$ such that for each $\eta_2 \in D_{\varepsilon}(\eta_1)$ there exists a unique $z_* \in D_{\delta}(z_0)$ with $f(z_*) = \eta_2$. Moreover, z_* attracts z_0 under the harmonic Newton map $H_{f-\eta_2}$, i.e., $H_{f-\eta_2}^{\infty}(z_0) = z_*$.

Proof. Let $\zeta \in \Omega \setminus C$ and consider $f - f(\zeta)$. The Newton–Kantorovich theorem yields a radius $\rho(\zeta) > 0$ so that ζ attracts all points in $D_{\rho(\zeta)}(\zeta)$ under the harmonic Newton map of $f - f(\zeta)$; see [36, Thm. 2.2, Sect. 4] and references therein. (The basin of attraction of ζ might be larger.) Note that ρ depends continuously on ζ .

There exist open neighborhoods $U \subseteq \Omega \setminus \mathcal{C}$ of z_0 and V of η_1 such that $f: U \to V$ is a diffeomorphism (inverse function theorem). Let r > 0 with $K = \overline{D_r(z_0)} \subseteq U$ and let $m = \min_{z \in K} \rho(z)$. Then m > 0 since K is compact and ρ is continuous with $\rho(z) > 0$ for $z \in U$. Let $0 < \delta \leq \min\{r, m\}$. Then $z_* \in D_{\delta}(z_0)$ satisfies $|z_* - z_0| < \delta \leq m \leq \rho(z_*)$, hence $H^{\infty}_{f-f(z_*)}(z_0) = z_*$. Finally, there exists $\varepsilon > 0$ with $D_{\varepsilon}(\eta_1) \subseteq f(D_{\delta}(z_0))$.

By Theorem 2.6, two points in the same caustic tile have the same number of pre-images. Moreover, $\eta \in \mathbb{C} \setminus f(\mathcal{C})$ has only finitely many pre-images, and these are in $\widehat{\mathbb{C}} \setminus \mathcal{C}$. Thus, we can apply Lemma 3.3 to all solutions simultaneously to obtain the next theorem.

Theorem 3.4. Let f be a non-degenerate harmonic mapping on $\widehat{\mathbb{C}}$ and let $\eta_1 \in \mathbb{C} \setminus f(\mathcal{C})$. Then there exists an $\varepsilon > 0$ such that $S = f^{-1}(\{\eta_1\})$ is a prediction set of $f^{-1}(\{\eta_2\})$ for all $\eta_2 \in D_{\varepsilon}(\eta_1) \subseteq \mathbb{C} \setminus f(\mathcal{C})$.

By Theorem 2.6, the number of pre-images of η_1, η_2 differs by 2 if η_1, η_2 are in adjacent caustic tiles separated by a single caustic arc. The two additional solutions can be computed with the next theorem, provided that the step from η_1 to η_2 crosses the caustics in a specific direction.

Theorem 3.5 ([37, Thm. 4.2]). Let $f : \Omega \to \mathbb{C}$ be a harmonic mapping and $z_0 \in \mathcal{C} \setminus \mathcal{M}$, such that $\eta = f(z_0)$ is a fold caustic point. Moreover, let

$$f(z) = \sum_{k=0}^{\infty} a_k (z - z_0)^k + \overline{\sum_{k=0}^{\infty} b_k (z - z_0)^k} \quad and \ c = -\left(\frac{a_2 \overline{b}_1}{a_1} + \frac{\overline{b}_2 a_1}{\overline{b}_1}\right).$$
(3.5)

Then, for each sufficiently small $\varepsilon > 0$, there exists a $\delta > 0$ such that for all $0 < t < \delta$:

- 1. $f(z) = \eta tc$ has no solution in $D_{\varepsilon}(z_0)$,
- 2. $f(z) = \eta$ has exactly one solution in $D_{\varepsilon}(z_0)$,

3.
$$f(z) = \eta + tc$$
 has exactly two solutions in $D_{\varepsilon}(z_0)$.

Moreover, each solution in 3. attracts one of the points

$$z_{\pm} = z_0 \pm i \sqrt{t\bar{b}_1/a_1}$$
 (3.6)

under the harmonic Newton map $H_{f-(\eta+tc)}$ if t > 0 is sufficiently small.

Note that f is light (i.e., $f^{-1}(\{\eta\})$ is either totally disconnected or empty for all $\eta \in \mathbb{C}$) in a neighborhood of z_0 if $f(z_0)$ is a fold [37, Rem. 2.3]; hence we omit this assumption from [36, Thm. 4.2]. We emphasize that c is not necessarily a normal vector to the caustics.

With Theorem 3.5, we construct a prediction set of $f^{-1}(\{\eta_2\})$ if the step from η_1 to η_2 crosses a caustic at a simple fold η , i.e., $|f^{-1}(\{\eta\}) \cap \mathcal{C}| = 1$.

Theorem 3.6. Let f be a non-degenerate harmonic mapping on $\widehat{\mathbb{C}}$. Let $\eta_1, \eta_2 \in \mathbb{C} \setminus f(\mathcal{C})$ such that there exists exactly one simple fold η and no other caustic point on the line segment from η_1 to η_2 , and such that $\arg(\eta_2 - \eta_1) = \arg(\pm c)$, where c is defined as in Theorem 3.5. Then for small enough $|\eta_2 - \eta_1|$,

$$S = \begin{cases} f^{-1}(\{\eta_1\}) \cup \{z_{\pm}\}, & \text{if } \arg(\eta_2 - \eta_1) = \arg(+c), \\ f^{-1}(\{\eta_1\}) \setminus H^{\infty}_{f-\eta_1}(\{z_{\pm}\}), & \text{if } \arg(\eta_2 - \eta_1) = \arg(-c), \end{cases}$$
(3.7)

is a prediction set of $f^{-1}(\{\eta_2\})$, with z_{\pm} from (3.6).

Proof. Let $\eta = f(z_0)$ be the unique simple fold on the line segment between η_1 and η_2 . The step from η_1 to η_2 produces either two additional or two fewer solutions in a neighborhood of z_0 , depending on c; see Theorem 3.5. The global number of solutions changes accordingly; see Theorem 2.6.

In the case of two additional solutions, i.e., if $\arg(\eta_2 - \eta_1) = \arg(+c)$, the set S contains the solutions of $f(z) = \eta_1$, and the points z_{\pm} , hence $|S| = |f^{-1}(\{\eta_2\})|$ for sufficiently small $|\eta_2 - \eta_1|$. Let $t_1, t_2 > 0$ such that $\eta_1 = \eta - t_1c$ and $\eta_2 = \eta + t_2c$. In particular, we have $t_j \leq |(\eta_2 - \eta_1)/c|$. In the disk $D_{\varepsilon}(z_0)$ from Theorem 3.5, $f(z) = \eta_1$ has no solution and $f(z) = \eta_2$ has exactly two solutions, which attract z_+ and z_- , respectively, if $|\eta_2 - \eta_1|$ and hence t_2 are small enough. Since η_1 is not a caustic point, all solutions of $f(z) = \eta_1$ are not in \mathcal{C} . Hence, every solution of $f(z) = \eta_2$ outside $D_{\varepsilon}(z_0)$ attracts exactly one solution of $f(z) = \eta_1$ by Lemma 3.3, if $|\eta_2 - \eta_1|$ is sufficiently small. Together, S is a prediction set of $f^{-1}(\{\eta_2\})$.

In the case of two fewer solutions, i.e., if $\arg(\eta_2 - \eta_1) = \arg(-c)$, we remove two points from $f^{-1}(\{\eta_1\})$ to obtain a prediction set. To determine

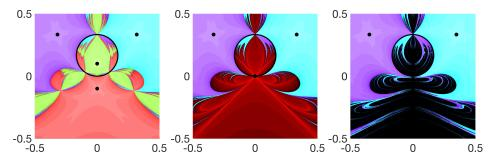


Figure 3: Solutions (black dots) of $f(z) = z + 2iz + \overline{z + iz^2} = tc$ with basins of attraction for $z_0 = 0$, c = -i and t = 0.01, t = 0, t = -0.01 (from left to right); see Remark 3.8. The black circle is the critical set of f.

these points we consider the reversed step from η_2 to η_1 . This step gives the two additional solutions $H^{\infty}_{f-\eta_1}(z_{\pm})$, which we remove from $f^{-1}(\{\eta_1\})$ to get S. Each solution of $f(z) = \eta_2$ attracts exactly one point in S, as above. \Box

Remark 3.7. Let $\eta \in f(\mathcal{C})$ be a (multiple) fold caustic point, i.e., for each $z_j \in \{z_1, \ldots, z_m\} = f^{-1}(\{\eta\}) \cap \mathcal{C}$ the tangent τ_j from (2.11) is nonzero. Then, for every $d \in \mathbb{C}$ with $\operatorname{Im}(\overline{\tau}_j d) \neq 0$ for $j = 1, \ldots, m$, the effect of Theorem 3.5 happens at all points z_1, \ldots, z_m simultaneously. By [37, Rem. 4.3], $f(z) = \eta + td$ has 2 solutions in $D_{\varepsilon}(z_j)$ and $f(z) = \eta - td$ has no solutions in $D_{\varepsilon}(z_j)$ if $\operatorname{Im}(\overline{\tau}_j d) > 0$ and t > 0 is sufficiently small. If $\operatorname{Im}(\overline{\tau}_j d) <$ 0 then $f(z) = \eta \pm td$ swap their roles. However, it is not guaranteed that the additional solutions attract the points $z_{\pm}(z_j)$ if $\arg(d) \neq \arg(\pm c(z_j))$, with z_{\pm} and c from Theorem 3.5.

Remark 3.8. The basins of attraction of the two solutions of $f(z) = \eta + tc$ in $D_{\varepsilon}(z_0)$ (t > 0) merge (t = 0) and disappear (t < 0) with the solutions. This is illustrated in Figure 3. Points that are attracted by the same solution have the same color. The darker the shading, the more iterations are needed until (numerical) convergence. Points where the iteration does not converge (numerically) are colored in black. This highlights why it is important to remove the two points $H^{\infty}_{f-\eta_1}(z_{\pm})$ from $f^{-1}(\{\eta_1\})$ in (3.7) for practical computations.

We illustrate Theorems 3.4 and 3.6 in Figure 4. First, consider the step from η_1 to η_2 and the dynamics of $H_{f-\eta_2}$ (middle plot). Every basin of attraction contains exactly one element of $S = f^{-1}(\{\eta_1\})$, i.e., S is a prediction set of $f^{-1}(\{\eta_2\})$. Some elements in S are close to the boundary of the respective basins, such that S may not be a prediction set of $f^{-1}(\{\eta_2\})$ if η_2 is slightly perturbed. Since the step from η_2 to η_3 crosses a caustic, the number of solutions of $f(z) = \eta_2$ and $f(z) = \eta_3$ differ. According to Theorem 3.6 $S = f^{-1}(\{\eta_2\}) \cup \{z_{\pm}\}$ with the points z_{\pm} from (3.6) is a prediction set of $f^{-1}(\{\eta_3\})$, shown in the right plot.

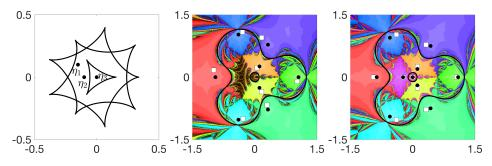


Figure 4: Illustration of Theorems 3.4 and 3.6 for $f(z) = z - \overline{z^2/(z^3 - 0.6^3)}$ (see (5.2) below). Left: caustics and η_1 , η_2 , η_3 . Middle: prediction set $S = f^{-1}(\{\eta_1\})$ (white squares) of $f^{-1}(\{\eta_2\})$ (black dots). Right: prediction set $S = f^{-1}(\{\eta_2\}) \cup \{z_{\pm}\}$ (white squares) of $f^{-1}(\{\eta_3\})$ (black dots).

Theorems 3.2, 3.4 and 3.6 establish the transport of images method if the points η_k are chosen properly. This motivates the next definition.

Definition 3.9. Let f be a non-degenerate harmonic mapping on $\widehat{\mathbb{C}}$. We call $(\eta_1, \ldots, \eta_n) \in \mathbb{C}^n$ a transport path from η_1 to η_n if for each $k = 1, \ldots, n-1$ either $f^{-1}(\{\eta_k\})$ or S in (3.7) is a prediction set of $f^{-1}(\{\eta_{k+1}\})$.

Along a transport path, all solutions of $f(z) = \eta_{k+1}$ can be computed from the solutions of $f(z) = \eta_k$. Next we show the existence of such paths. Here we call η a multiple caustic point if $|f^{-1}({\eta}) \cap \mathcal{C}| > 1$.

Theorem 3.10. Let f be a non-degenerate harmonic mapping on $\widehat{\mathbb{C}}$ without non-isolated multiple caustic points, and let η_s , $\eta_e \in \mathbb{C} \setminus f(\mathcal{C})$. Then there exists a transport path from η_s to η_e .

Proof. We show that there exists a polygonal path from η_s to η_e , which intersects the caustics only at a finite number of simple fold points. Then this path is refined if necessary.

Let R be the complex plane \mathbb{C} without caustic points that are not simple fold points, which is \mathbb{C} minus a set of isolated points, and hence a region (open and connected), as we discuss next. Since f is non-degenerate, the functions $\partial_z f$, $\overline{\partial_z} f$ and ω are rational, see (2.16). This has several implications. The sets \mathcal{M} from (2.7) and $f(\mathcal{M})$ are finite. The set $\mathcal{C} \setminus \mathcal{M}$ consists of deg(ω) many pre-images of the unit circle under ω . There are at most finitely many critical points z_0 of f with $\omega'(z_0) = 0$, hence the number of caustic points where the tangent (2.11) does not exist is finite. The number of caustic points where the tangent exists and is zero is finite by Lemma 2.3 (on each of the deg(ω) many pre-images of the unit circle, there are at most finitely many points with $\tau = 0$, or the whole arc is mapped onto a single point). By assumption, multiple caustic points are isolated.

Next, we prove the existence of a rectifiable path from η_s to η_e in R with only finitely many caustic points (simple folds) on it. Since $\eta_s, \eta_e \notin f(\mathcal{C})$ and since the caustics are compact there exists $\delta > 0$ such that $D_{\delta}(\eta_s)$, $D_{\delta}(\eta_e)$ contain no caustic points. We consider the increasing sequence of regions $U_k \subseteq R$ whose points are 'at most k caustic crossings distant' from η_s , constructed as follows. Let U_0 be the component (maximal open and connected set) of $R \setminus f(\mathcal{C})$ with $\eta_s \in U_0$. Suppose that $U_k \subseteq R$ has been constructed. Let U_{k+1} be the component of $R \setminus (f(\mathcal{C}) \setminus (\partial U_0 \cup \ldots \cup \partial U_k))$ with $\eta_s \in U_{k+1}$. If $\eta_e \in U_k$, there exists a rectifiable path from η_s to η_e in R that intersects $\partial U_0, \ldots, \partial U_{k-1}$, and hence has k caustic crossings. If $\eta_e \notin U_k$ then the boundary of U_k in R, which consists of caustic arcs, has length at least $2\pi\delta$, since then $D_{\delta}(\eta_s) \subseteq U_k$ and $D_{\delta}(\eta_e) \subseteq R \setminus U_k$. Let $m = \left\lceil \frac{L}{2\pi\delta} \right\rceil$, where $L < \infty$ is the total length of the caustics (see the discussion below Definition 2.5). Then $\eta_e \in U_m$, and there exists a rectifiable path from η_s to η_e with at most m caustic points.

By manipulations in an arbitrary small neighborhood around this path in R we obtain a polygonal path $P = (\eta_1, \ldots, \eta_n)$ with $\eta_1 = \eta_s$ and $\eta_n = \eta_e$, such that: (1) $\eta_1, \ldots, \eta_n \in \mathbb{C} \setminus f(\mathcal{C})$, (2) each line segment $[\eta_k, \eta_{k+1}]$ contains at most one caustic point and (3) if the line segment $[\eta_k, \eta_{k+1}]$ contains a caustic point then $\arg(\eta_{k+1} - \eta_k) = \arg(\pm c)$, with c as in Theorem 3.5.

We refine this path to get a transport path. First we consider the line segments $[\eta_k, \eta_{k+1}]$, which contain a caustic point η , but where S in (3.7) is not a prediction set of $f^{-1}(\{\eta_{k+1}\})$. We add two points from $[\eta_k, \eta_{k+1}] \setminus f(\mathcal{C})$ sufficiently close to η such that Theorem 3.6 applies to these points. Denote the refined path for simplicity again by $P = (\eta_1, \ldots, \eta_n)$. Next we refine the line segments $E = [\eta_k, \eta_{k+1}]$ without caustic points. For all $\eta \in E$ there exists an $\varepsilon(\eta) > 0$ such that $f^{-1}(\{\eta\})$ is a prediction set of $f^{-1}(\{\xi\})$ for all $\xi \in D_{\varepsilon(\eta)}(\eta)$ by Theorem 3.4. The family $(D_{\varepsilon(\eta)}(\eta))_{\eta \in E}$ is an open covering of the compact set E. Hence, there exists a finite subcovering $(D_{\varepsilon(\kappa_j)}(\kappa_j))_{j=1,\ldots,\ell}$ with $\kappa_1 = \eta_k$ and $\kappa_\ell = \eta_{k+1}$, which gives a partition of E, where $f^{-1}(\{\kappa_j\})$ is a prediction set of $f^{-1}(\{\kappa_{j+1}\})$ for $j = 1, \ldots, \ell - 1$. Refining all line segments without caustic points yields a transport path. \Box

Note that non-degenerate harmonic mappings can actually have nonisolated multiple caustic points.

Example 3.11. The harmonic mapping $f(z) = \frac{1}{2}(z^2-1)^2 + \overline{z^2-1}$ from [37, Ex. 5.1] is non-degenerate and maps its critical arcs γ_{\pm} : $[-\pi, \pi] \rightarrow C$, $\gamma_{\pm}(t) = \pm \sqrt{1 + e^{-it}}$, onto the same caustic arc.

We close this section by noting the correctness of the transport of images method, provided that 0 is not a caustic point of f.

Corollary 3.12. Let f be a non-degenerate harmonic mapping on \mathbb{C} without non-isolated multiple caustic points, such that 0 is not a caustic point. Then there exists a point $\eta_1 \in \mathbb{C} \setminus f(\mathcal{C})$, such that Theorem 3.2 applies to all poles of f, and there exists a transport path from η_1 to 0.

Proof. Theorem 3.2 applies to all poles of f for all $\eta_1 \in \mathbb{C}$ with large enough $|\eta_1|$. Since $f(\mathcal{C})$ is compact, η_1 can be chosen in $\mathbb{C} \setminus f(\mathcal{C})$. Then there exists a transport path from η_1 to 0 by Theorem 3.10.

Remark 3.13. In Corollary 3.12, the point 0 is not a caustic point of f. If 0 is a caustic point then f has (at least) one singular zero $z_0 \in C$. Since continuation may run into numerical trouble if solutions are almost singular, special strategies are used. These are usually referred to as the *endgame*. For systems of analytic functions, two commonly used endgame strategies are the *Cauchy endgame* [27] and the *power series endgame* [28]. The setting for the transport of images method is somewhat different since we require the critical set C in the method. Therefore, we can (numerically) compute the zeros of f in C, which are exactly the singular zeros. Thus, in the endgame we would only have to determine which homotopy curves intersect at z_0 . This can be done with (2) and (3a) in Section 3.4 if f is non-degenerate and $\omega'(z_0) \neq 0$.

3.4 Analysis of the homotopy curves

We now consider the continuous problem behind our (discrete) computation and describe the homotopy curves, i.e., how the solution set of $f(z) = \eta(t)$ varies with t, where $f : \Omega \to \mathbb{C}$ is a harmonic mapping and $\eta : [a, b] \to \mathbb{C}$, $t \mapsto \eta(t)$, is a (continuous) path. We analyze the solution set locally with results from [23, 36, 37]. Combining the local results gives the global picture. We distinguish the cases (1) $z_0 \in \Omega \setminus C$, (2) $z_0 \in \mathcal{M}$ and (3) $z_0 \in C \setminus \mathcal{M}$.

(1) Let $z_0 \in \Omega \setminus C$, i.e., the Jacobian of f is non-zero at z_0 . By the inverse function theorem there exists an $\varepsilon > 0$ and an open set $V \subseteq \mathbb{C}$ such that $f: D_{\varepsilon}(z_0) \to V$ is a diffeomorphism. Thus, a curve $\eta(t)$ in V has a unique pre-image curve $z(t) = f^{-1}(\eta(t))$. In particular, the homotopy curves can intersect only at critical points.

(2) Let $z_0 \in \mathcal{M}$ from (2.7). Then f has the form

$$f(z) = a_0 + \sum_{k=n}^{\infty} a_k (z - z_0)^k + \overline{b_0 + \sum_{k=n}^{\infty} b_k (z - z_0)^k}$$

with $n \geq 2$ and $|a_n| \neq |b_n|$. If $\eta(t)$ passes through $f(z_0)$ then exactly n homotopy curves intersect at z_0 with equispaced angles, since $f(z) = \eta(t)$ is locally to leading order $f(z_0) + a_n(z-z_0)^n + \overline{b_n(z-z_0)^n} = \eta(t)$. The latter can be uniquely solved for $(z-z_0)^n$ by

$$(z-z_0)^n = \frac{\overline{a}_n(\eta(t) - f(z_0)) - b_n(\eta(t) - f(z_0))}{|a_n|^2 - |b_n|^2},$$

see [36, Lem. 4.2], which yields the n solutions.

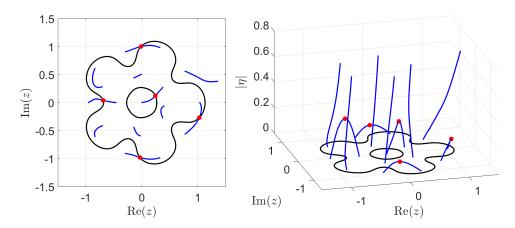


Figure 5: Computed homotopy curves (blue) with turning points (red dots) in Example 3.14 and critical set of f (black).

(3) For $z_0 \in \mathcal{C} \setminus \mathcal{M}$ the situation is more involved. By [23, Thm. 2.1], a harmonic mapping is either (a) light, (b) has zero Jacobian or (c) is constant on some arc of $\mathcal{C} \setminus \mathcal{M}$. We discuss these three cases.

(3a) Let f be a light harmonic mapping. Essentially, the behavior of the homotopy curves at z_0 depends on the tangent to the caustics at $f(z_0)$ and hence on ψ from (2.12). Let $z_0 \in \mathcal{C} \setminus \mathcal{M}$. Then z_0 is a zero of order $\ell \geq 0$ of $\partial_z f$ (and of $\overline{\partial_z f}$). First let $\omega'(z_0) \neq 0$, so that $z_0 = \gamma(t_0)$ is a point on a critical curve that is not a self-intersection point of the critical curves.

- 1. If $\psi(t_0)$ is non-zero $(f(z_0)$ is a fold caustic point and consequently $\ell = 0$) then z_0 is a turning point of the homotopy curves, i.e., two curves start or end at z_0 if $\eta(t)$ crosses the caustics at $f(z_0)$. This follows from Theorem 3.5 or [23, Thm. 5.1] and is illustrated in [37, Fig. 5].
- 2. More generally, if ψ does not change sign at t_0 then [23, Thm. 5.1] implies that ℓ homotopy curves intersect at z_0 and two homotopy curves start or end at z_0 , if $\eta(t)$ crosses the caustics at $f(z_0)$. Hence, z_0 is a turning point and, if $\ell > 0$, a bifurcation point of the homotopy curves.
- 3. If ψ changes sign at t_0 (i.e., $f(z_0)$ is a cusp) then by [23, Thm. 5.1] z_0 is a bifurcation point where $\ell + 1$ homotopy curves intersect and two homotopy curves start or end, if $\eta(t)$ crosses the caustics at $f(z_0)$.

For $\omega'(z_0) = 0$ there is only an upper bound on the local valence of f at z_0 in [23, Sect. 6] and hence on the number of homotopy curves, which also depends on the caustic tiles bordering $f(z_0)$ that are traversed by $\eta(t)$.

Example 3.14. Consider the harmonic mapping (5.2) with n = 5 and r = 0.6, which is light and non-degenerate. Figure 5 shows the computed homotopy curves where $\eta = \eta(t)$ parametrizes the segment from

0.6699 + 0.1795i to 0, which intersects the caustics of f only at simple fold points. Along this path each caustic crossing produces two additional solutions. The corresponding turning points of the homotopy curves are marked with red dots. Figure 5 shows the solutions z(t) of $f(z) = \eta(t)$ in the z-plane (left) and over the z-plane at height $|\eta(t)|$ (right).

(3b) Let f be a harmonic mapping with $J_f \equiv 0$, i.e., $\mathcal{C} = \Omega$. Then f has the form $f(z) = a \operatorname{Re}(h(z)) + b$ with $a, b \in \mathbb{C}$, $a \neq 0$, and an analytic function h; see [23, Lem. 2.1] or [30, Lem. 4.7]. (If Ω is not simply connected, h may be multi-valued, but $\operatorname{Re}(h)$ is single-valued.) Then $f(\Omega) \subseteq \{at + b : t \in \mathbb{R}\}$, and $f(z) = \eta$ if and only if $\operatorname{Re}(h(z)) = (\eta - b)/a$. Since h is analytic, it is either constant or has the open mapping property, which shows that the solution set of $f(z) = \eta$ is either empty, Ω or a union of curves. Therefore, along a path $\eta(t)$ crossing the caustics of f, the solutions do not form curves depending on t.

Example 3.15. The Jacobian of $f(z) = z + \overline{z}$ vanishes identically. Clearly, $f(z) = \eta \in \mathbb{C} \setminus \mathbb{R}$ has no solution, while $f(z) = \eta \in \mathbb{R}$ is solved by all z with $\operatorname{Re}(z) = \eta/2$.

(3c) Let f be a harmonic mapping that is constant on some arc Γ of $\mathcal{C} \setminus \mathcal{M}$, and $z_0 \in \Gamma$. Then f maps Γ onto the single point $f(z_0)$. For $\eta(t)$ not equal to $f(z_0)$ (or any similar point), the homotopy curves are as for light harmonic mappings. However, if $\eta(t) = f(z_0)$ then the solution set also contains all points of Γ , and the solutions do not form curves depending on t.

Example 3.16. The non-degenerate harmonic mapping $f(z) = z - 1/\overline{z}$ is not light since $f^{-1}(\{0\}) = \{z \in \mathbb{C} : |z| = 1\} = \mathcal{C}$. Let $\eta \in \mathbb{C} \setminus \{0\}$. Then $f(z) = \eta$ has the two solutions

$$z_{\pm}(\eta) = \frac{1 \pm \sqrt{1 + 4|\eta|^{-2}}}{2}\eta$$

which satisfy $|z_{+}(\eta)| > 1$ and $|z_{-}(\eta)| < 1$, and $|z_{\pm}(\eta)| \to 1$ if $\eta \to 0$. Figure 6 shows a path $\eta(t)$ crossing the origin (panel 1) and the corresponding homotopy curves (panel 2). For $\eta(t) = 0$ the two solutions are replaced by all points on the unit circle. Panels 3 and 4 show a similar example with a non-smooth path $\eta(t)$, which leads to homotopy curves exiting C at different points.

The analysis of the homotopy curves also confirms that Definition 3.9 of a transport path is reasonable. The points η_k are in $\mathbb{C} \setminus f(\mathcal{C})$ to avoid a zero Jacobian and potentially infinitely many solutions. Moreover, to avoid bifurcation points of the homotopy curves, transport paths cross the caustics only at fold points, which can be handled by Theorem 3.5.

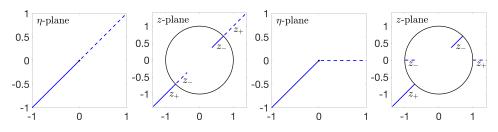


Figure 6: Homotopy curves of $f(z) = z - 1/\overline{z}$ for two paths $\eta(t)$ (panels 1 and 3), divided in a solid and dashed blue part, and corresponding pre-images (panels 2 and 4); see Example 3.16. The black circle is $\mathcal{C} = f^{-1}(\{0\})$.

4 Implementation

A MATLAB implementation of our method is freely available at

https://github.com/transportofimages/

This toolbox contains routines to compute the zeros of non-degenerate harmonic mappings and the critical curves and caustics. Moreover, it contains m-files to reproduce all examples in Section 5. We briefly describe two key aspects of our implementation.

4.1 Computation of the caustics

The transport of images methods bases essentially upon the correct handling of caustic crossings. To compute the caustics we first compute the critical curves. Critical points $z \in C \setminus \mathcal{M}$ satisfy $\omega(z) = e^{it}$ with $t \in [0, 2\pi]$; see (2.9). Since ω is rational for non-degenerate harmonic mappings, $\omega(z) = e^{it}$ is equivalent to a polynomial equation with deg(ω) many solutions. We first solve $\omega(z) = 1$ via the polynomial equation. Then, for $0 = t_1 < t_2 < \ldots < t_k < 2\pi$ we successively solve $\omega(z) = e^{it_{j+1}}$ with Newton's method (with initial points $\omega^{-1}(\{e^{it_j}\})$). If successful, this procedure gives deg(ω) many (discretized) critical arcs, parametrized according to (2.10). Gluing them together yields the critical curves. Finally, the image under f of the critical curves is a discretization of the caustics of f.

4.2 Construction of transport paths

We construct a transport path to 0 along $R_{\theta} = \{re^{i\theta} : r > 0\}, \theta \in [0, 2\pi[$. Beneficially, the intersection points of the caustic and the ray R_{θ} can be read off from the argument of the caustic points. Also, as discussed in Remark 3.7, crossing the caustics in a specific direction is not essential, as long as the crossing direction is not tangential to the caustics. For brevity we still call $(\eta_1, \ldots, \eta_n) \in \mathbb{C}^n$ a transport path if $f^{-1}(\{\eta_k\})$ or S in (3.7) is a prediction set of $f^{-1}(\{\eta_{k+1}\})$, even if the step from η_k to η_{k+1} is not in the direction c in Theorem 3.6, i.e., even if $\arg(\eta_{k+1} - \eta_k) \neq \arg(\pm c)$. Determining a suitable angle $\theta \in [0, 2\pi[$ for R_{θ} can be challenging. In particular, the transport phase (along R_{θ}) may fail if too small step sizes are required, or if R_{θ} is tangential or almost tangential to the caustics, or if R_{θ} intersects the caustic at or near cusps or other non-fold points. To overcome this difficulty we choose the angle $\theta \in [0, 2\pi[$ at random (e.g., uniformly distributed). If the transport phase with θ is not successful we restart with a new random angle.

We construct a transport path to 0 along R_{θ} as follows:

(1) Set $\eta_1 = 2e^{i\theta} \max_{z \in \mathcal{C}} |f(z)|$. If Theorem 3.2 with η_1 does not apply to all poles of f, e.g., two distinct points ζ_j and ζ_ℓ are attracted by the same solution of $f(z) = \eta_1$, we increase $|\eta_1|$ and proceed. Eventually, $|\eta_1|$ is large enough and Theorem 3.2 applies to all poles of f simultaneously.

(2) Let $\{\xi_1, \ldots, \xi_\ell\} = f(\mathcal{C}) \cap R_\theta$ with $|\xi_1| > \ldots > |\xi_\ell| > 0$. We compute these intersection points from the discretized caustics with bisection. For each ξ_k let $\eta_{2k}, \eta_{2k+1} \in R_\theta$ with equal distance to ξ_k , and such that $|\eta_1| >$ $|\eta_2| > \ldots > |\eta_{2\ell+1}| > 0$. Then $P = (\eta_1, \eta_2, \ldots, \eta_{2\ell+1}, 0)$ is a potential transport path.

(3) We refine P recursively with the following divide-and-conquer scheme to obtain a transport path.

(3a) If the step from η_j to η_{j+1} , where the line segment $[\eta_j, \eta_{j+1}]$ does not intersect the caustics, is unsuccessful, i.e., if $f^{-1}(\{\eta_j\})$ is not a prediction set of $f^{-1}(\{\eta_{j+1}\})$, we divide the step from η_j to η_{j+1} into two substeps by inserting $\eta' = (\eta_j + \eta_{j+1})/2$ into P.

(3b) If the step from η_j to η_{j+1} , where the line segment $[\eta_j, \eta_{j+1}]$ intersects the caustic, is unsuccessful, i.e., if S in (3.7) is not a prediction set of $f^{-1}(\{\eta_{j+1}\})$, we divide the step from η_j to η_{j+1} into three substeps by inserting $\eta'_1 = (3\eta_i + \eta_{j+1})/4$ and $\eta'_2 = (\eta_j + 3\eta_{j+1})/4$ into P.

(4) We proceed, dividing the steps in (3a) and (3b) until P is a transport path, or until we reached a prescribed recursion depth. In the latter case we restart with a new random angle θ in (1).

5 Numerical examples

In order to verify the numerical results we test our method on the following functions, for which the number of zeros is known analytically.

1. Wilmshurst's harmonic polynomial

$$f(z) = (z-1)^n + z^n + \overline{i(z-1)^n - iz^n}, \quad n \ge 1,$$
(5.1)

is non-degenerate and has exactly n^2 zeros. This is the maximum number of zeros of a harmonic polynomial $f(z) = p(z) + \overline{q(z)}$ with $\deg(p) = n$ and $\deg(q) < n$; see [44].

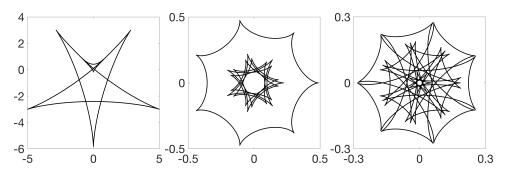


Figure 7: Caustics of harmonic mappings: (5.1) with n = 3 (left), (5.2) with n = 7 and $\rho = 0.7$ (middle), (5.3) with n = 7, $\rho = 0.7$ and $\varepsilon = 0.1$ (right).

2. The rational harmonic mapping in Mao, Petters and Witt [24],

$$f(z) = z - \overline{\left(\frac{z^{n-1}}{z^n - \rho^n}\right)}, \quad n \ge 3, \quad \rho > 0, \tag{5.2}$$

is non-degenerate and has exactly 3n + 1 zeros for $\rho < \rho_c$, 2n + 1 zeros for $\rho = \rho_c$ and n + 1 zeros for $\rho > \rho_c$, where

$$\rho_c = \left(\frac{n-2}{n}\right)^{\frac{1}{2}} \left(\frac{2}{n-2}\right)^{\frac{1}{n}};$$

see [21, Prop. 2.1].

3. Rhie's rational harmonic mapping

$$f(z) = z - \overline{\left((1-\varepsilon)\frac{z^{n-1}}{z^n - \rho^n} + \frac{\varepsilon}{z}\right)}, \quad n \ge 3, \quad \rho, \varepsilon > 0, \tag{5.3}$$

is non-degenerate and has exactly 5n zeros if $\rho < \rho_c$ (as above) and if $\varepsilon < \varepsilon^*$, where ε^* depends on n and ρ ; see [21, Thm. 2.2] for details. This is the maximum number of zeros of a harmonic mapping $f(z) = z - \overline{r(z)}$ with a rational function r of degree $n + 1 \ge 2$; see [14, Thm. 1].

These functions should be challenging for the transport of images method since they have a large number of zeros and very nested caustics; see Figure 7. In gravitational lensing, the functions (5.2), (5.3) and their zeros are of interest; see [15, 21].

The following computations have been performed in MATLAB R2019b on an i7-7700 4×3.60 GHz CPU with 16 GB RAM using our implementation³, which also contains m-files to reproduce all examples.

First, we compute the zeros of (5.1), (5.2), (5.3), and of the transcendental harmonic mapping (2.19) with the transport of images method. Here

³https://github.com/transportofimages/

Function	Zeros	Max. res.	Time	N. iter.	Steps	Ref.
(2.19)	4	6.6613e-16	$36 \mathrm{ms}$	237	8	2
(5.1)	9	1.7764e-15	$44~\mathrm{ms}$	291	8	1
(5.2)	22	8.9509e-16	$62 \mathrm{ms}$	1646	19	4
(5.3)	35	7.8505e-16	$85~\mathrm{ms}$	3851	40	9

Table 1: The transport of images method for (2.19), (5.1) with n = 3, (5.2) with n = 7, $\rho = 0.7$, and (5.3) with n = 7, $\rho = 0.7$, $\varepsilon = 0.1$: maximal residual (max. res.), computation time, number of harmonic Newton iterations (N. iter.), number of transport steps, and number of step refinements (Ref.).

we fix the angle $\theta = \pi/50$ in the construction of the transport path (see Section 4.2). The results are displayed in Table 1. We make the following three main observations: (1) The transport of images method finishes with the correct number of zeros for each function, in particular for the transcendental harmonic mapping (2.19). The logarithmic term makes a symbolic computation of the zeros difficult, e.g., Mathematica cannot determine the zeros of this function. We emphasize that the number of zeros is not an input parameter of our method. (2) The results are computed within a fraction of a second on a standard computer. (3) In each case the computed results are very accurate, as shown by the residual $|f(z_j)|$ at the computed zeros, which is in the order of the machine precision. Table 1 shows the maximal residual over all computed zeros for the respective functions. Furthermore, we see that a step refinement as described in Section 4.2 was necessary for all functions. The number of (harmonic) Newton iterations also includes iterations that are necessary to decide whether a step has to be refined.

Figure 8 illustrates the transport of images method for (5.1) with n = 3. Panels 1 and 2 display the transport path and a zoom-in close to the origin. The remaining panels show the dynamics of the harmonic Newton maps $H_{f-\eta_k}$ for $k = 1, 2, \ldots, 9$. Recall from Remark 3.8 that points which are attracted by the same solution have the same color. The initial phase is visualized in the top right plot. Every solution of $f(z) = \eta_1$ (black dots) attracts exactly one of the initial points (white squares), constructed as in Section 3.2, hence these initial points form a prediction set of $f^{-1}({\eta_1})$. For aesthetic reasons we have set $\eta_1 = 6e^{i\pi/50}$ by hand. The remaining panels visualize the steps in the transport phase, again with the solutions of f(z) = η_k (black dots) and the prediction sets (white squares). In particular, we see how the basins of attraction evolve while η_k 'travels' along the transport path. New basins and their respective solutions appear in pairs for η_3 (green and cyan), η_5 (blue and light blue) and η_7 (pink and purple), right after a caustic crossing, as predicted by the theory. For each step the prediction set of $f^{-1}({\eta_{k+1}})$ consists of $f^{-1}({\eta_k})$ (black dots in the previous panel), and of the points z_{\pm} from Theorem 3.5 in case of a caustic crossing. We

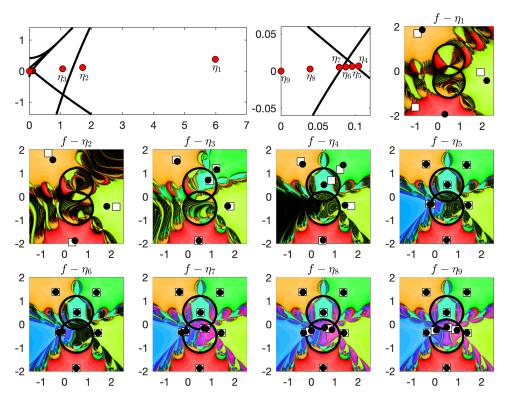


Figure 8: Transport of images method for (5.1) with n = 3: Transport path and dynamics of $H_{f-\eta_k}$ with prediction set (white squares) and zeros of $f-\eta_k$ (black dots).

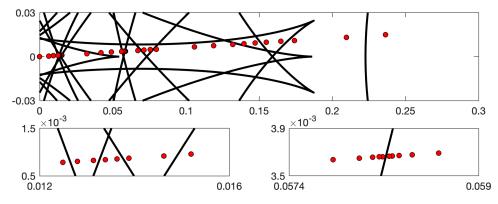


Figure 9: Transport path for (5.3) with n = 7, $\rho = 0.7$, $\varepsilon = 0.1$ and $\theta = \frac{\pi}{50}$.

see that the 'new' solutions are close to the predicted points z_{\pm} . Note that Theorem 3.4 does not apply to the step from η_7 to η_9 . Therefore, this step was divided by introducing the point $\eta_8 = (\eta_7 + \eta_9)/2$. A transport path with more step refinements, but for the function (5.3), is displayed in Figure 9.

Next, we compute the zeros of the function (5.2) for different values

n	Zer.	N. iter.	Rest.	Time	n	Zer.	N. iter.	Rest.	Time
3	10	543.98	0.00	$37 \mathrm{ms}$	3	15	948.46	0.00	44 ms
4	13	926.68	0.00	$45 \mathrm{\ ms}$	4	20	1613.32	0.02	$55 \mathrm{ms}$
5	16	1328.06	0.02	$50 \mathrm{~ms}$	5	25	2046.24	0.02	$61 \mathrm{ms}$
6	19	1432.50	0.00	$53 \mathrm{~ms}$	6	30	3014.40	0.00	$70 \mathrm{ms}$
7	22	1765.74	0.02	$60 \mathrm{ms}$	7	35	3590.90	0.04	$81 \mathrm{ms}$
8	25	2253.86	0.02	$68 \mathrm{~ms}$	8	40	4989.04	0.00	$93 \mathrm{\ ms}$
9	28	2653.40	0.00	$73 \mathrm{\ ms}$	9	45	5820.60	0.06	$107~\mathrm{ms}$
10	31	3126.28	0.04	$81 \mathrm{ms}$	10	50	6941.06	0.06	$120 \mathrm{ms}$
11	34	3393.04	0.00	$88 \ \mathrm{ms}$	11	55	8035.50	0.10	$137~\mathrm{ms}$
12	37	3926.20	0.02	$97~\mathrm{ms}$	12	60	9154.42	0.04	$147~\mathrm{ms}$

Table 2: The transport of images method averaged over 50 instances. Left: (5.2) for $\rho \in [0.7, \rho_c[$. Right: (5.3) for $\rho \in [0.7, \rho_c[$ and $\varepsilon \in [\frac{\varepsilon^*}{2}, \frac{3\varepsilon^*}{4}]$. Number of harmonic Newton iterations (N. iter.), number of restarts with new angle θ (Rest.), computation time.

Function	Zeros	Max. res.	Restarts	Time
(5.2)	301	6.4737e-16	0	$5.36 \mathrm{\ s}$
(5.3)	125	1.3552e-15	7	$2.52 \mathrm{~s}$

Table 3: The transport of images method for (5.2) with n = 100, $\rho = 0.94$, and (5.3) with n = 25, $\rho = 0.9$, $\varepsilon = 0.4$.

of n with the transport of images method (without fixing the angle θ). For each $n = 3, 4, \ldots, 12$ we consider 50 instances of (5.2) with randomized $\rho \in [0.7, \rho_c[$, and apply our method to these functions. Similarly, we consider 50 instances of the function (5.3) with random $\rho \in [0.7, \rho_c[$ and $\varepsilon \in [\frac{\varepsilon^*}{2}, \frac{3\varepsilon^*}{4}]$. The quantities ρ and ε are uniformly distributed in the respective intervals. Table 2 shows the computed number of zeros, the number of harmonic Newton iterations, the number of restarts with a new angle θ and the computation time. For each n, the quantities are averaged over all instances. We observe the following. First of all, the transport of images method terminates with the correct number of zeros for all n and all instances. For most instances the transport along the first ray is already successful. For the remaining ones a restart with a new angle is necessary to compute the zeros. In this example, computing the caustics takes roughly half of the overall computation time. This can be exploited when solving $f(z) = \eta_k$ for several $\eta_k \in \mathbb{C}$, which is a scenario in the astrophysical application in [33, Sect. 10.5].

In our next example we consider (5.2) with n = 100 and $\rho = 0.94$, and (5.3) with n = 25, $\rho = 0.9$ and $\varepsilon = 0.4$. Note that every transport path along a ray R_{θ} intersects the caustics at least 100 times for the first function and at least 50 times for the second function. The transport of images method computes all zeros in a few seconds on a standard computer; see

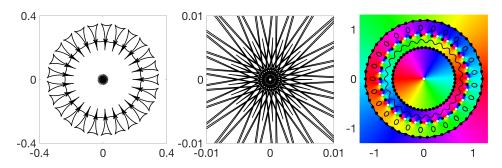


Figure 10: The harmonic mapping $f(z) = z - \overline{\left(0.6\frac{z^{24}}{z^{25}-0.9^{25}} + 0.4\frac{1}{z}\right)}$; see (5.3). Left: caustics. Middle: zoom of caustics. Right: phase plot with critical curves, zeros (black dots) and poles (white dots).

Table 3. The residuals are close to the machine precision. In contrast to the examples in Table 2, seven restarts with a new angle θ are necessary for (5.3) with n = 25. This is due to the extremely nested caustics; see Figure 10 (left and middle). The 125 zeros and 26 poles of the second function are displayed in a phase plot in Figure 10. In a phase plot of f the complex plane is colored according to the phase f(z)/|f(z)|; see [43] for an extensive discussion of phase plots and their applications.

As mentioned in the introduction we are not aware of any specialized software to compute *all* zeros of harmonic mappings. However, we compare our method with the general purpose root finder from [29], which is based on Bézout resultants. There are two implementations of this method: rootsb⁴ and the roots command of Chebfun2⁵. Chebfun2 [42] is the state-of-theart toolbox for numerical computation with (real or complex) smooth and bounded functions on a rectangle in the plane. The idea of [29] is to find the zeros of two (real-valued) smooth functions f(x, y) = g(x, y) = 0 by first computing polynomial approximants p(x, y) and q(x, y) that are accurate to machine precision in the supremum norm relatively to f and g, respectively, and then solving the polynomial system p(x, y) = q(x, y) = 0. In this procedure the polynomial approximants are locally resampled if appropriate. While rootsb uses the original functions, Chebfun2 uses the computed interpolant for the resampling.

We consider again the functions in Table 2. To compute the zeros of (5.2) and (5.3) with Chebfun2 and **rootsb** we multiply them by their respective denominators to remove the poles and thus obtain the functions

$$F_1(z) = z(\overline{z}^n - \rho^n) - \overline{z}^{n-1},$$

$$F_2(z) = (|z|^2 - 1)\overline{z}^n + (\varepsilon - |z|^2)\rho^n.$$

⁴rootsb, version of March 20, 2021, https://de.mathworks.com/matlabcentral/fileexchange/44084-computing-common-zeros-of-two-bivariate-functions.

⁵Chebfun2, version of September 30, 2020, www.chebfun.org.

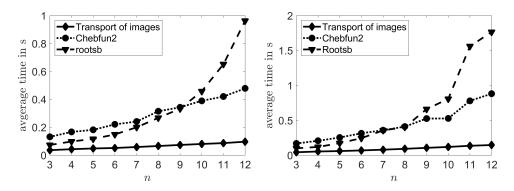


Figure 11: Timings of the transport of images method, Chebfun2 and rootsb averaged over the 50 instances for (5.2) (left) and (5.3) (right) as in Table 2.

Function	Transport of images		Che	ofun2	rootsb	
	Zeros	Time	Zeros	Time	Zeros	Time
(5.2)	301	$5.36 \mathrm{~s}$	10017	$45.73~\mathrm{s}$	301	$60.93~\mathrm{s}$
(5.3)	125	$2.52~{\rm s}$	95	$9.98~{\rm s}$	75	10.78 s

Table 4: Comparison of the transport of images method with Chebfun2 and **rootsb** for the functions (5.2) with n = 100, $\rho = 0.94$, and (5.3) with n = 25, $\rho = 0.9$, $\varepsilon = 0.4$, see also Table 3.

We use the square $R = [-1.2, 1.2] \times [-1.2, 1.2]$, which contains all zeros of F_1 and F_2 for all $n = 3, 4, \ldots, 12$ and all ρ and ε as above. Note that the supremum norm of F_j on R grows exponentially with n. Despite this difficulty, Chebfun2 and rootsb compute all zeros of F_1 for all instances. For F_2 , rootsb computes all zeros of all instances, and Chebfun2 returns the correct number of zeros for all instances for $n = 3, 4, \ldots, 9$ and n = 11, but a wrong number of zeros for 5 out of 50 instances for n = 10 or n = 12. This may be due to the fact that the magnitude of F_2 (and also F_1) varies highly, which is known as the 'dynamical range issue'. Here, resampling with the original function in **rootsb** leads to more accurate results at the expense of speed; see Figure 11. However, for larger n as in Table 4, rootsb also does not compute the correct zeros. This highlights the ill-behavedness of the considered functions and how difficult it is to compute their zeros. The problem-adapted transport of images method finishes in all cases with the correct number of zeros; see Table 2. Moreover, it is much faster than Chebfun2 and rootsb in these examples; see Figure 11 and Table 4.

6 Summary and outlook

We established and analyzed the transport of images method, which is the first problem-adapted method to compute *all* zeros of a (non-degenerate) harmonic mapping f. Our method is guaranteed to find all zeros of f, even though this number is a priori unknown, provided that no zero of f is singular. Moreover, our MATLAB implementation performs remarkably well for several functions from the literature. While we focused on the computation of zeros in our examples, we can also compute all solutions of $f(z) = \eta$ for any point $\eta \in \mathbb{C} \setminus f(\mathcal{C})$. For this, we either consider $f - \eta$, or replace the transport path from η_1 to 0 by a transport path from η_1 to η (with η_1 from the initial phase). More generally, we can compute all solutions of $f(z) = \eta$ given all solutions of $f(z) = \xi$ (with any points $\eta, \xi \in \mathbb{C} \setminus f(\mathcal{C})$) and the caustics of f, by transporting the solutions along a transport path from ξ to η . This allows us to deduce the solutions for all right-hand sides from the local behavior of f on the critical curves.

Further studies of the transport of images method could include different constructions of transport paths (e.g., step size control), improvements in the computation of the caustics, as well as the investigation of other algorithms as corrector. Generalizing the transport of images method to a broader class of functions, e.g., for harmonic mappings on domains with boundary (see, e.g., [4]), might also be of interest. Finally, adjusting the transport of images method to the special functions of gravitational lensing should be of particular interest.

Acknowledgements We thank Jörg Liesen for several helpful suggestions on the manuscript. Moreover, we are grateful to the anonymous referees for valuable comments, which lead to improvements of this work.

References

- E. L. ALLGOWER AND K. GEORG, Introduction to numerical continuation methods, vol. 45 of Classics in Applied Mathematics, Society for Industrial and Applied Mathematics (SIAM), Philadelphia, PA, 2003.
- [2] J. ARANGO, H. ARBELÁEZ, AND J. RIVERA, Orientation at singularities of harmonic functions, Monatsh. Math., 193 (2020), pp. 737-762.
- [3] C. BÉNÉTEAU AND N. HUDSON, A survey on the maximal number of solutions of equations related to gravitational lensing, in Complex analysis and dynamical systems, Trends Math., Birkhäuser/Springer, Cham, 2018, pp. 23–38.
- [4] W. BERGWEILER AND A. EREMENKO, On the number of solutions of a transcendental equation arising in the theory of gravitational lensing, Comput. Methods Funct. Theory, 10 (2010), pp. 303–324.
- [5] P. M. BLEHER, Y. HOMMA, L. L. JI, AND R. K. W. ROEDER, Counting zeros of harmonic rational functions and its application to gravitational lensing, Int. Math. Res. Not. IMRN, 2014 (2014), pp. 2245–2264.
- [6] P. DUREN, Harmonic mappings in the plane, vol. 156 of Cambridge Tracts in Mathematics, Cambridge University Press, Cambridge, 2004.
- [7] P. DUREN, W. HENGARTNER, AND R. S. LAUGESEN, The argument principle for harmonic functions, Amer. Math. Monthly, 103 (1996), pp. 411–415.

- [8] C. D. FASSNACHT, C. R. KEETON, AND D. KHAVINSON, Gravitational lensing by elliptical galaxies, and the Schwarz function, in Analysis and mathematical physics, Trends Math., Birkhäuser, Basel, 2009, pp. 115–129.
- [9] L. GEYER, Sharp bounds for the valence of certain harmonic polynomials, Proc. Amer. Math. Soc., 136 (2008), pp. 549–555.
- [10] W. HENGARTNER AND G. SCHOBER, Univalent harmonic functions, Trans. Amer. Math. Soc., 299 (1987), pp. 1–31.
- [11] P. HENRICI, Applied and computational complex analysis. Vol. 3, Pure and Applied Mathematics (New York), John Wiley & Sons, Inc., New York, 1986.
- [12] K. L. JUDD, Numerical methods in economics, MIT Press, Cambridge, MA, 1998.
- [13] D. KHAVINSON AND E. LUNDBERG, Transcendental harmonic mappings and gravitational lensing by isothermal galaxies, Complex Anal. Oper. Theory, 4 (2010), pp. 515– 524.
- [14] D. KHAVINSON AND G. NEUMANN, On the number of zeros of certain rational harmonic functions, Proc. Amer. Math. Soc., 134 (2006), pp. 1077–1085.
- [15] D. KHAVINSON AND G. NEUMANN, From the fundamental theorem of algebra to astrophysics: a "harmonious" path, Notices Amer. Math. Soc., 55 (2008), pp. 666– 675.
- [16] D. KHAVINSON AND G. ŚWIĄTEK, On the number of zeros of certain harmonic polynomials, Proc. Amer. Math. Soc., 131 (2003), pp. 409–414.
- [17] S.-Y. LEE, A. LERARIO, AND E. LUNDBERG, Remarks on Wilmshurst's theorem, Indiana Univ. Math. J., 64 (2015), pp. 1153–1167.
- [18] J. LIESEN AND J. ZUR, How constant shifts affect the zeros of certain rational harmonic functions, Comput. Methods Funct. Theory, 18 (2018), pp. 583–607.
- [19] J. LIESEN AND J. ZUR, The maximum number of zeros of r(z) − z̄ revisited, Comput. Methods Funct. Theory, 18 (2018), pp. 463–472.
- [20] R. LUCE AND O. SÈTE, The index of singular zeros of harmonic mappings of antianalytic degree one, Complex Var. Elliptic Equ., 66 (2021), pp. 1–21.
- [21] R. LUCE, O. SÈTE, AND J. LIESEN, Sharp parameter bounds for certain maximal point lenses, Gen. Relativity Gravitation, 46, Art. 1736 (2014), pp. 1–16.
- [22] R. LUCE, O. SÈTE, AND J. LIESEN, A note on the maximum number of zeros of $r(z) \overline{z}$, Comput. Methods Funct. Theory, 15 (2015), pp. 439–448.
- [23] A. LYZZAIK, Local properties of light harmonic mappings, Canad. J. Math., 44 (1992), pp. 135–153.
- [24] S. MAO, A. O. PETTERS, AND H. J. WITT, Properties of point mass lenses on a regular polygon and the problem of maximum number of images, in The Eighth Marcel Grossmann Meeting, Part A, B (Jerusalem, 1997), World Sci. Publ., River Edge, NJ, 1999, pp. 1494–1496.
- [25] D. MEHTA, T. CHEN, J. D. HAUENSTEIN, AND D. J. WALES, Communication: Newton homotopies for sampling stationary points of potential energy landscapes, J. Chem. Phys., 141 (2014), p. 121104.
- [26] A. MORGAN, Solving polynomial systems using continuation for engineering and scientific problems, vol. 57 of Classics in Applied Mathematics, Society for Industrial and Applied Mathematics (SIAM), Philadelphia, PA, 2009.
- [27] A. P. MORGAN, A. J. SOMMESE, AND C. W. WAMPLER, Computing singular solutions to nonlinear analytic systems, Numer. Math., 58 (1991), pp. 669–684.

- [28] A. P. MORGAN, A. J. SOMMESE, AND C. W. WAMPLER, A power series method for computing singular solutions to nonlinear analytic systems, Numer. Math., 63 (1992), pp. 391–409.
- [29] Y. NAKATSUKASA, V. NOFERINI, AND A. TOWNSEND, Computing the common zeros of two bivariate functions via Bézout resultants, Numer. Math., 129 (2015), pp. 181– 209.
- [30] G. NEUMANN, Valence of complex-valued planar harmonic functions, Trans. Amer. Math. Soc., 357 (2005), pp. 3133–3167.
- [31] J. M. ORTEGA AND W. C. RHEINBOLDT, Iterative solution of nonlinear equations in several variables, Academic Press, New York-London, 1970.
- [32] A. O. PETTERS, *Gravity's action on light*, Notices Amer. Math. Soc., 57 (2010), pp. 1392–1409.
- [33] P. SCHNEIDER, J. EHLERS, AND E. E. FALCO, Gravitational Lenses, Springer Science & Business Media, Berlin Heidelberg, 1999.
- [34] O. SÈTE, R. LUCE, AND J. LIESEN, Creating images by adding masses to gravitational point lenses, Gen. Relativity Gravitation, 47, Art. 42 (2015), pp. 1–8.
- [35] O. SÈTE, R. LUCE, AND J. LIESEN, Perturbing rational harmonic functions by poles, Comput. Methods Funct. Theory, 15 (2015), pp. 9–35.
- [36] O. SÈTE AND J. ZUR, A Newton method for harmonic mappings in the plane, IMA J. Numer. Anal., 40 (2020), pp. 2777–2801.
- [37] O. SÈTE AND J. ZUR, Number and location of pre-images under harmonic mappings in the plane, Ann. Acad. Sci. Fenn. Math., 46 (2021).
- [38] T. SHEIL-SMALL, Complex Polynomials, vol. 75 of Cambridge Studies in Advanced Mathematics, Cambridge University Press, Cambridge, 2002.
- [39] S. SMALE, Newton's method estimates from data at one point, in The merging of disciplines: new directions in pure, applied, and computational mathematics (Laramie, Wyo., 1985), Springer, New York, 1986, pp. 185–196.
- [40] A. J. SOMMESE AND C. W. WAMPLER, II, The numerical solution of systems of polynomials, World Scientific Publishing Co. Pte. Ltd., Hackensack, NJ, 2005.
- [41] T. J. SUFFRIDGE AND J. W. THOMPSON, Local behavior of harmonic mappings, Complex Variables Theory Appl., 41 (2000), pp. 63–80.
- [42] A. TOWNSEND AND L. N. TREFETHEN, An extension of Chebfun to two dimensions, SIAM J. Sci. Comput., 35 (2013), pp. c495-c518.
- [43] E. WEGERT, Visual complex functions. An introduction with phase portraits, Birkhäuser/Springer Basel AG, Basel, 2012.
- [44] A. S. WILMSHURST, The valence of harmonic polynomials, Proc. Amer. Math. Soc., 126 (1998), pp. 2077–2081.