ON THE UNIVERSALITY OF THE DOUBLE DESCENT PEAK IN RIDGELESS REGRESSION

A PREPRINT

David Holzmüller

University of Stuttgart
Faculty of Mathematics
Institute for Stochastics and Applications
david.holzmueller@mathematik.uni-stuttgart.de

August 29, 2024

ABSTRACT

We prove a non-asymptotic distribution-independent lower bound for the expected mean squared generalization error caused by label noise in ridgeless linear regression. In contrast to previous works, our analysis applies to a broad class of input distributions with almost surely full-rank feature matrices, which allows us to cover various types of deterministic or random feature maps. Our lower bound implies that in the presence of label noise, ridgeless linear regression does not perform well around the interpolation threshold for any of these feature maps. We analyze the imposed assumptions in detail and provide a theory for analytic (random) feature maps. Using this theory, we can show that our assumptions are satisfied for input distributions with a (Lebesgue) density and feature maps given by random deep neural networks with analytic activation functions like sigmoid, tanh, softplus or GELU. As further examples, we show that feature maps from random Fourier features and polynomial kernels also satisfy our assumptions. We complement our theory with further experimental and analytic results.

1 Introduction

Seeking for a better understanding of the successes of deep learning, Zhang et al. (2016) pointed out that deep neural networks can achieve very good performance despite being able to fit random noise, which sparked the interest of many researchers in studying the performance of interpolating learning methods. Belkin et al. (2018) made a similar observation for kernel methods and showed that classical generalization bounds are unable to explain this phenomenon. Belkin et al. (2019a) observed a "double descent" phenomenon in various learning models, where the test error first decreases with increasing model complexity, then increases towards the "interpolation threshold" where the model is first able to fit the training data perfectly, and then decreases again in the "overparameterized" regime where the model capacity is larger than the training set. This phenomenon has also been discovered in several other works (Bös and Opper, 1997; Advani and Saxe, 2017; Neal et al., 2018; Spigler et al., 2019). Nakkiran et al. (2019) performed a large empirical study on deep neural networks and found that double descent can not only occur as a function of model capacity, but also as a function of the number of training epochs or as a function of the number of training samples.

Theoretical investigations of the double descent phenomenon have mostly focused on specific unregularized ("ridgeless") or weakly regularized linear regression models. These linear models can be described via i.i.d. samples $(x_1, y_1), \ldots, (x_n, y_n) \in \mathbb{R}^d$, where the covariates x_i are mapped to feature representations $z_i = \phi(x_i) \in \mathbb{R}^p$ via a (potentially random) feature map ϕ , and (ridgeless) linear regression is then performed on the transformed samples (z_i, y_i) . While linear regression with random features can be understood as a simplified model of fully trained neural networks, it is also interesting in its own right: For example, random Fourier features (Rahimi and Recht, 2008) and random neural network features (see e.g. Cao et al., 2018; Scardapane and Wang, 2017) have gained a notable amount of attention.

Existing theoretical investigations of double descent are usually limited in one or more of the following ways:

- (1) They assume that the z_i (or a linear transformation thereof) have (centered) i.i.d. components. This assumption is made by Hastie et al. (2019), while Advani and Saxe (2017) and Belkin et al. (2019b) even assume that the z_i follow a Gaussian distribution. While the assumption of i.i.d. components facilitates the application of some random matrix theory results, it excludes most feature maps: For feature maps ϕ with d < p, the z_i will usually be concentrated on a d-dimensional submanifold of \mathbb{R}^p , and will therefore usually *not* have i.i.d. components.
- (2) They assume a (shallow) random feature model with fixed distribution of the x_i , e.g. an isotropic Gaussian distribution or a uniform distribution on a sphere. Examples for this are the single-layer random neural network feature models by Hastie et al. (2019) in the unregularized case and by Mei and Montanari (2019); d'Ascoli et al. (2020) in the regularized case. A simple Fourier model with d=1 has been studied by Belkin et al. (2019b). While these analyses provide insights for some practically relevant random feature models, the assumptions on the input distribution prevent them from applying to real-world data.
- (3) Their analysis only applies in a high-dimensional limit where $n, p \to \infty$ and $n/p \to \gamma$, where $\gamma \in (0, \infty)$ is a constant. This applies to all works mentioned in (1) and (2) except the model by Belkin et al. (2019b) where the z_i follow a standard Gaussian distribution.

Besides the papers providing exact analytical formulas mentioned above, we want to mention two other works with a different focus: First, Muthukumar et al. (2020) study the "fundamental price of interpolation" in the overparameterized regime, providing a lower bound for the generalization error under the assumption of subgaussian features or (suitably) bounded features. While these assumptions are weaker than (1) and partially weaker than (2), we discuss in Section 4 that our lower bound requires even weaker assumptions, that it is stronger, that it also applies to the underparameterized regime and that it is uniform across feature maps and input distributions. Second, Chen et al. (2020) show that in ridgeless linear regression, the feature distributions can be designed to control the locations of ascents and descents in the double descent curve for a "dimension-normalized" noise-induced generalization error. Our lower bound provides a fundamental limit to this "designability" of the generalization curve for methods that can interpolate with probability one in the overparameterized regime.

We introduce the basic setting of our paper in Section 2 and Section 3. Our contributions are:

- (1) In Section 4, we provide a general non-asymptotic distribution-independent lower bound for the expected generalization error in ridgeless linear regression with (random) features that relies on significantly weaker assumptions than previous work. Our result shows that there is only limited potential to reduce the sensitivity of unregularized linear models to label noise via engineering better feature maps.
- (2) In Section 5, we show that our lower bound applies to a large class of input distributions and feature maps including random deep neural networks. This analysis corrects and improves related flawed attempts in the literature (see Appendix E) and is also relevant for related work where similar assumptions are not investigated (e.g. Muthukumar et al., 2020).
- (3) In Section 6 and Appendix C, we compare our lower bound to specific examples for which we provide new theoretical and experimental results, including finite-width Neural Tangent Kernels (Jacot et al., 2018).

Proofs for our statements can be found in the appendix. We provide code to reproduce all of our experimental results.¹

2 Basic Setting and Notation

Following Györfi et al. (2002), we consider the scenario where the samples (x_i, y_i) of a data set $D = ((x_1, y_1), \dots, (x_n, y_n)) \in (\mathbb{R}^p \times \mathbb{R})^n$ are sampled independently from a probability distribution P on $\mathbb{R}^d \times \mathbb{R}$, i.e. $D \sim P^n$. We define

$$oldsymbol{X} \coloneqq egin{pmatrix} oldsymbol{x}_1^{ op} \ dots \ oldsymbol{x}_n^{ op} \end{pmatrix} \in \mathbb{R}^{n imes d}, \qquad oldsymbol{y} \coloneqq egin{pmatrix} y_1 \ dots \ y_n \end{pmatrix} \in \mathbb{R}^n \; .$$

We also consider random variables $(x, y) \sim P$ that are independent of D and denote the distribution of x by P_X . The (least squares) population risk of a function $f : \mathbb{R}^d \to \mathbb{R}$ is defined as

$$R_P(f) := \mathbb{E}_{\boldsymbol{x},y}(y - f(\boldsymbol{x}))^2$$
.

¹https://github.com/dholzmueller/universal_double_descent

²Although many of our theorems apply to general domains $x_i \in \mathcal{X}$ and not just $\mathcal{X} = \mathbb{R}^d$, we set $\mathcal{X} = \mathbb{R}^d$ for notational simplicity. We require $\mathcal{X} = \mathbb{R}^d$ whenever we assume that the distribution of the x_i has a Lebesgue density or work with analytic feature maps.

We assume $\mathbb{E}y^2 < \infty$. Then, R_P is minimized by the target function f_P^* given by

$$f_P^*(\boldsymbol{x}) = \mathbb{E}(y|\boldsymbol{x})$$
,

we have $R_P(f_P^*) < \infty$, and the excess risk (a.k.a. generalization error) of a function f is

$$R_P(f) - R_P(f_P^*) = \mathbb{E}_{x}(f(x) - f_P^*(x))^2$$
.

Notation For two symmetric matrices, we write $A \succeq B$ if A - B is positive semidefinite and $A \succ B$ if A - B is positive definite. For a symmetric matrix $S \in \mathbb{R}^{n \times n}$, we let $\lambda_1(S) \ge \ldots \ge \lambda_n(S)$ be its eigenvalues in descending order. We denote the trace of A by tr(A) and the Moore-Penrose pseudoinverse of A by A^+ . For $\phi: \mathbb{R}^d \to \mathbb{R}^p$ and $X \in \mathbb{R}^{n \times d}$, we let $\phi(X) \in \mathbb{R}^{n \times p}$ be the matrix with ϕ applied to each of the *rows* of X individually. For a set A, we denote its indicator function by $\mathbb{1}_A$. For a random variable x, we say that x has a Lebesgue density if P_X can be represented by a probability density function (w.r.t. the Lebesgue measure). We denote the uniform distribution on a set A, e.g. the unit sphere $\mathbb{S}^{p-1} \subseteq \mathbb{R}^p$, by $\mathcal{U}(A)$. We denote the normal (Gaussian) distribution with mean μ and covariance Σ by $\mathcal{N}(\mu, \Sigma)$. For $n \in \mathbb{N}$, we define $[n] := \{1, \ldots, n\}$.

We review relevant matrix facts, e.g. concerning the Moore-Penrose pseudoinverse, in Appendix B.

Linear Regression With (Random) Features

The most general setting that we will consider in this paper is ridgeless linear regression in random features: Given a random variable θ that is independent from the data set D and an associated random feature map $\phi_{\theta}: \mathbb{R}^d \to \mathbb{R}^p$, we define the estimator

$$f_{\boldsymbol{X},\boldsymbol{y},\boldsymbol{\theta}}(\boldsymbol{x}) \coloneqq \phi_{\boldsymbol{\theta}}(\boldsymbol{x})^{\top} \phi_{\boldsymbol{\theta}}(\boldsymbol{X})^{+} \boldsymbol{y}$$
,

which simply performs unregularized linear regression with random features. As a special case, the feature map ϕ_{θ} may be deterministic, in which case we drop the index θ . An even more specialized case is ordinary linear regression, where d = p and $\phi_{\theta} = id$, yielding $f_{X,y}(x) = x^{\top}X^{+}y$.

As described in Hastie et al. (2019), the ridgeless linear regression parameter $\hat{\beta} := \phi_{\theta}(X)^+ u$

- has minimal Euclidean norm among all parameters $\boldsymbol{\beta}$ minimizing $\|\phi_{\boldsymbol{\theta}}(\boldsymbol{X})\boldsymbol{\beta} \boldsymbol{y}\|_2^2$, is the limit of gradient descent with sufficiently small step size on $L(\boldsymbol{\beta}) \coloneqq \|\phi_{\boldsymbol{\theta}}(\boldsymbol{X})\boldsymbol{\beta} \boldsymbol{y}\|_2^2$ with initialization
- is the limit of ridge regression with regularization $\lambda > 0$ for $\lambda \setminus 0$:

$$\widehat{\boldsymbol{\beta}} = \lim_{\lambda \searrow 0} \phi_{\boldsymbol{\theta}}(\boldsymbol{X})^{\top} (\phi_{\boldsymbol{\theta}}(\boldsymbol{X}) \phi_{\boldsymbol{\theta}}(\boldsymbol{X})^{\top} + \lambda \boldsymbol{I}_n)^{-1} \boldsymbol{y} . \tag{1}$$

For a fixed feature map ϕ , the kernel trick provides a correspondence between ridgeless linear regression with ϕ and ridgeless kernel regression with the kernel $k(x, \tilde{x}) := \phi(x)^{\top} \phi(\tilde{x})$ via

$$f_{X,y}(x) = \phi(x)^{\top} \phi(X)^{+} y = \phi(x)^{\top} \phi(X)^{\top} (\phi(X)\phi(X)^{\top})^{+} y = k(x, X)k(X, X)^{+} y,$$
(2)

where

$$k(\boldsymbol{x}, \boldsymbol{X}) \coloneqq \begin{pmatrix} k(\boldsymbol{x}, \boldsymbol{x}_1) \\ \vdots \\ k(\boldsymbol{x}, \boldsymbol{x}_n) \end{pmatrix}, \qquad k(\boldsymbol{X}, \boldsymbol{X}) \coloneqq \begin{pmatrix} k(\boldsymbol{x}_1, \boldsymbol{x}_1) & \dots & k(\boldsymbol{x}_1, \boldsymbol{x}_n) \\ \vdots & \ddots & \vdots \\ k(\boldsymbol{x}_n, \boldsymbol{x}_1) & \dots & k(\boldsymbol{x}_n, \boldsymbol{x}_n) \end{pmatrix}.$$

A Lower Bound

In this section, we prove our main theorem, which provides a non-asymptotic distribution-independent lower bound on the expected excess risk.

The expected excess risk $\mathbb{E}_{X,y,\theta}R_P(f_{X,y,\theta}) - R_P(f_P^*)$ can be decomposed into several different contributions (see e.g. d'Ascoli et al., 2020). In the following, we will focus on the contribution of label noise to the expected excess risk for the estimators $f_{X,y,\theta}$ considered in Section 3. Using a bias-variance decomposition with respect to y, it is not hard to show that the label-noise-induced error provides a lower bound for the expected excess risk:

$$\mathcal{E}_{\text{Noise}} \coloneqq \mathbb{E}_{oldsymbol{X}, oldsymbol{y}, oldsymbol{ heta}, oldsymbol{x}} \left(f_{oldsymbol{X}, oldsymbol{y}, oldsymbol{ heta}}(oldsymbol{x}) - \mathbb{E}_{oldsymbol{y} | oldsymbol{X}} f_{oldsymbol{X}, oldsymbol{y}, oldsymbol{ heta}}(oldsymbol{x})
ight)^2$$

$$\leq \mathbb{E}_{\boldsymbol{X},\boldsymbol{\theta},\boldsymbol{x}} \left[\mathbb{E}_{\boldsymbol{y}|\boldsymbol{X}} \left(f_{\boldsymbol{X},\boldsymbol{y},\boldsymbol{\theta}}(\boldsymbol{x}) - \mathbb{E}_{\boldsymbol{y}|\boldsymbol{X}} f_{\boldsymbol{X},\boldsymbol{y},\boldsymbol{\theta}}(\boldsymbol{x}) \right)^2 + \left(\mathbb{E}_{\boldsymbol{y}|\boldsymbol{X}} f_{\boldsymbol{X},\boldsymbol{y},\boldsymbol{\theta}}(\boldsymbol{x}) - f_P^*(\boldsymbol{x}) \right)^2 \right] \\ = \mathbb{E}_{\boldsymbol{X},\boldsymbol{y},\boldsymbol{\theta},\boldsymbol{x}} \left(f_{\boldsymbol{X},\boldsymbol{y},\boldsymbol{\theta}}(\boldsymbol{x}) - f_P^*(\boldsymbol{x}) \right)^2 \\ = \mathbb{E}_{\boldsymbol{X},\boldsymbol{y},\boldsymbol{\theta}} (R_P(f_{\boldsymbol{X},\boldsymbol{y},\boldsymbol{\theta}}) - R_P(f_P^*)) .$$

For linear models as considered here, it is not hard to see that $\mathcal{E}_{\text{Noise}}$ does not depend on f_P^* and is equal to the expected excess risk in the special case $f_P^* \equiv 0$.

In the following, we first consider the setting where the feature map ϕ is deterministic. We will consider linear regression on $z := \phi(x)$ and $Z := \phi(X)$ and formulate our assumptions directly w.r.t. the distribution P_Z of z, hiding the dependence on the feature map ϕ . While the distribution P_X of x is usually fixed and determined by the problem, the distribution P_Z can be actively influenced by choosing a suitable feature map ϕ . We will analyze in Section 5 how the assumptions on P_Z can be translated back to assumptions on P_X and assumptions on ϕ .

Remark 1. For typical feature maps, we have p>d, P_Z is concentrated on a d-dimensional submanifold of \mathbb{R}^p and the components of z are not independent. A simple example is a polynomial feature map $\phi: \mathbb{R}^1 \to \mathbb{R}^p, x \mapsto (1, x, x^2, \dots, x^{p-1})$. The imposed assumptions on P_Z should hence allow for such distributions on submanifolds and *not* require independent components.

Definition 2. Assuming that $\mathbb{E}\|z\|_2^2 < \infty$, i.e. (MOM) in Theorem 3 holds, we can define the (positive semidefinite) second moment matrix

$$oldsymbol{\Sigma}\coloneqq \mathbb{E}_{oldsymbol{z}\sim P_Z}\left[oldsymbol{z}oldsymbol{z}^{ op}
ight]\in \mathbb{R}^{p imes p}$$
 .

If $\mathbb{E}z = 0$, Σ is also the covariance matrix of z. If Σ is invertible, i.e. (COV) in Theorem 3 holds, the rows $w_i \coloneqq \Sigma^{-1/2} x_i$ of the "whitened" data matrix $W \coloneqq Z \Sigma^{-1/2}$ satisfy $\mathbb{E}w_i w_i^\top = I_p$.

With these preparations, we can now state our main theorem. Its assumptions and the obtained lower bound will be discussed in Section 5 and Section 6, respectively.

Theorem 3 (Main result). Let $n, p \ge 1$. Assume that P and ϕ satisfy:

- (INT) $\mathbb{E}y^2 < \infty$ and hence $R_P(f_P^*) < \infty$,
- (NOI) $\operatorname{Var}(y|z) \geq \sigma^2$ almost surely over z,
- (MOM) $\mathbb{E}\|\boldsymbol{z}\|_2^2 < \infty$, i.e. Σ exists and is finite,
- (COV) Σ is invertible,
- (FRK) $Z \in \mathbb{R}^{n \times p}$ almost surely has full rank, i.e. rank $Z = \min\{n, p\}$.

Then, for the ridgeless linear regression estimator $f_{Z,y}(z) = z^{\top}Z^{+}y$, the following holds:

$$\begin{aligned} &\textit{If } p \geq n, \qquad \mathcal{E}_{\text{Noise}} \overset{(*)}{\geq} \sigma^2 \mathbb{E}_{\boldsymbol{Z}} \operatorname{tr}((\boldsymbol{Z}^+)^\top \boldsymbol{\Sigma} \boldsymbol{Z}^+) \overset{(**)}{\geq} \sigma^2 \mathbb{E}_{\boldsymbol{Z}} \operatorname{tr}((\boldsymbol{W} \boldsymbol{W}^\top)^{-1}) \geq \sigma^2 \frac{n}{p+1-n} \;. \\ &\textit{If } p \leq n, \qquad \mathcal{E}_{\text{Noise}} \overset{(*)}{\geq} \sigma^2 \mathbb{E}_{\boldsymbol{Z}} \operatorname{tr}((\boldsymbol{Z}^+)^\top \boldsymbol{\Sigma} \boldsymbol{Z}^+) \overset{(***)}{=} \sigma^2 \mathbb{E}_{\boldsymbol{Z}} \operatorname{tr}((\boldsymbol{W}^\top \boldsymbol{W})^{-1}) \geq \sigma^2 \frac{p}{n} \;. \end{aligned}$$

Here, the matrix inverses exist almost surely in the considered cases. Moreover, we have:

- *If (NOI) holds with equality, then (*) holds with equality.*
- If n = p or $\Sigma = \lambda I_p$ for some $\lambda > 0$, then (**) holds with equality.

We can extend Theorem 3 to random features if it holds for almost all of the random feature maps:

Corollary 4 (Random features). Let $\theta \sim P_{\Theta}$ be a random variable such that $\phi_{\theta} : \mathbb{R}^d \to \mathbb{R}^p$ is a random feature map. Consider the random features regression estimator $f_{X,y,\theta}(x) = z_{\theta}^{\top} Z_{\theta}^{+} y$ with $z_{\theta} := \phi_{\theta}(x)$ and $Z_{\theta} := \phi_{\theta}(X)$. If for P_{Θ} -almost all θ_{const} , the assumptions of Theorem 3 are satisfied for $z = z_{\theta_{\text{const}}}$ and $Z = Z_{\theta_{\text{const}}}$ (with the corresponding matrix $\Sigma = \Sigma_{\theta_{\text{const}}}$), then

$$\mathcal{E}_{\text{Noise}} \ge \begin{cases} \sigma^2 \frac{n}{p+1-n} & \text{if } p \ge n, \\ \sigma^2 \frac{p}{n} & \text{if } p \le n. \end{cases}$$

The main novelty in Theorem 3 is the explicit uniform lower bound: Statements similar to (*), (**) and (***) have already been proven, see e.g. Hastie et al. (2019) and Theorem 1 in Muthukumar et al. (2020), but their subsequent analysis requires significantly stronger assumptions, as already discussed in Section 1. In particular, in their Corollary 1, Muthukumar et al. (2020) provide a lower bound holding with high probability for $\varepsilon^{\top}(WW^{\top})^{-1}\varepsilon$, where $\varepsilon \sim \mathcal{N}(0, I_p)$ is a noise vector independent of W. Since $\mathbb{E}\varepsilon^{\top}(WW^{\top})^{-1}\varepsilon = \mathbb{E}_Z \operatorname{tr}((WW^{\top})^{-1}\mathbb{E}_{\varepsilon}\varepsilon\varepsilon^{\top}) = \mathbb{E}_Z \operatorname{tr}((WW^{\top})^{-1})$, their lower bound yields a lower bound for $\mathbb{E}\operatorname{tr}((WW^{\top})^{-1})$. However, the resulting lower bound only applies to the case $p \geq n$, and even in this case, it is weaker and requires stronger assumptions:

- (1) Assuming that the subgaussian norm $\|\boldsymbol{w}_i\|_{\psi_2} \coloneqq \sup_{\boldsymbol{v} \in \mathbb{S}^{p-1}} \sup_{q \in \mathbb{N}_+} q^{-1/2} (\mathbb{E}|\boldsymbol{v}^\top \boldsymbol{w}_i|^q)^{1/q}$ (cf. Vershynin, 2010) is bounded by a constant $K < \infty$, they obtain a lower bound of the form $c_K \sigma^2 \frac{n}{p}$ with a constant $c_K > 0$ that is not explicitly specified and depends on K. They note that $\|\boldsymbol{w}_i\|_{\psi_2} \le K$ holds, for example, if the components $w_{i,j}$ of \boldsymbol{w}_i are independent and all satisfy $\|w_{i,j}\|_{\psi_2} \le K$. However, as discussed in Remark 1, such independence assumptions are not realistic. As a special case, they explicitly provide c_K for Gaussian P_Z . In contrast, our lower bound is explicit, independent of constants like K and is larger: For example, at n=p, our lower bound is $\sigma^2 n$ and theirs is $\sigma^2 c_K$.
- (2) Assuming $\|\boldsymbol{w}_i\|_2^2 \leq p$ almost surely, they obtain a lower bound of the form $c\sigma^2\frac{n}{p\log(n)}$. First of all, this lower bound converges to zero as $n=p\to\infty$. Moreover, since we always have $\mathbb{E}\|\boldsymbol{w}_i\|_2^2=\mathbb{E}\operatorname{tr}(\boldsymbol{w}_i\boldsymbol{w}_i^\top)=\mathbb{E}\operatorname{tr}(\boldsymbol{I}_p)=p$, the assumption implies $\|\boldsymbol{w}_i\|_2^2=p$ almost surely. Although we can sometimes guarantee constant $\|\boldsymbol{z}_i\|_2^2$, e.g. for certain random Fourier features, we cannot guarantee the same for $\boldsymbol{w}_i=\boldsymbol{\Sigma}^{-1/2}\boldsymbol{z}_i$ since $\boldsymbol{\Sigma}$ depends on the unknown input distribution P_X .

In particular, with their lower bound, it might still be possible to achieve small $\mathcal{E}_{\text{Noise}}$ around $n \approx p$ by choosing the feature map ϕ such that the w_i have a sufficiently large (or even infinite) subgaussian norm. Our result shows that this is not possible: Essentially the only possibility to avoid a large $\mathcal{E}_{\text{Noise}}$ for ridgeless linear regression around $n \approx p$ is to violate the property (FRK) that guarantees the ability to interpolate the data in the overparameterized case, see Section 5. Otherwise, in order to achieve $\mathcal{E}_{\text{Noise}} < \varepsilon \sigma^2$, $\varepsilon \ll 1$, it is necessary to make the model either strongly underparameterized $(p < \varepsilon n)$ or strongly overparameterized $(p > n/\varepsilon)$.

For a discussion on how Σ influences $\mathcal{E}_{\mathrm{Noise}}$, we refer to Remark G.1.

5 When are the Assumptions Satisfied?

In this section, we want to discuss the assumptions of Theorem 3 and provide different results helping to verify these assumptions for various input distributions and feature maps. The theory will be particularly nice for analytic feature maps, which we define now:

Definition 5 (Analytic function). A function $f: \mathbb{R}^d \to \mathbb{R}$ is called (real) analytic if for all $z \in \mathbb{R}^d$, the Taylor series of f around z converges to f in a neighborhood of z. A function $f: \mathbb{R}^d \to \mathbb{R}^p, z \mapsto (f_1(z), \dots, f_p(z))$ is called (real) analytic if f_1, \dots, f_p are analytic.

Sums, products and compositions of analytic functions are analytic, cf. e.g. Section 2.2 in Krantz and Parks (2002). We will discuss examples of analytic functions later in this section.

Proposition 6 (Characterization of (COV) and (FRK)). Consider the setting of Theorem 3 and let FRK(n) be the statement that (FRK) holds for n. Then,

- (i) Let $n \ge 1$. Then, $\mathrm{FRK}(n)$ iff $P(z \in U) = 0$ for all linear subspaces $U \subseteq \mathbb{R}^p$ of dimension $\min\{n,p\} 1$.
- (ii) Let (MOM) hold. Then, (COV) holds iff $P(z \in U) < 1$ for all linear subspaces $U \subseteq \mathbb{R}^p$ of dimension p-1.

Assuming that (MOM) holds such that (COV) is well-defined, consider the following statements:

- (a) FRK(p) holds.
- (b) FRK(n) holds for all $n \ge 1$.
- (c) (COV) holds.
- (d) There exists a fixed deterministic matrix $\mathbf{X}_{\text{const}} \in \mathbb{R}^{p \times d}$ such that $\det(\phi(\mathbf{X}_{\text{const}})) \neq 0$.

We have $(a) \Leftrightarrow (b) \Rightarrow (c) \Rightarrow (d)$. Furthermore, if $x \in \mathbb{R}^d$ has a Lebesgue density and ϕ is analytic, then (a) - (d) are equivalent.

With this in mind, we can characterize the assumptions now:

- The assumption (INT) is standard (see e.g. Section 1.6 in Györfi et al., 2002) and guarantees $R_P(f_P^*) < \infty$, such that the excess risk is well-defined.
- The assumption (NOI) is required to ensure the existence of sufficient label noise. Importantly, Lemma H.1 shows that (NOI), i.e. $Var(y|z) \ge \sigma^2$ almost surely over z, holds if $Var(y|x) \ge \sigma^2$ almost surely over x. All related works from Section 1 make the stronger assumption that the distribution of $y \mathbb{E}(y|x)$ is independent of x or even Gaussian.
- The assumption (MOM) can be reformulated as $\mathbb{E}\|\boldsymbol{z}\|_2^2 = \mathbb{E}\|\phi(\boldsymbol{x})\|_2^2 = \mathbb{E}k(\boldsymbol{x},\boldsymbol{x}) < \infty$. For example, if k or equivalently ϕ are bounded, or if ϕ is continuous and $\|\boldsymbol{x}\|_2$ is bounded, then (MOM) is satisfied. Such assumptions are frequently imposed (see e.g. Chapters 6, 7, 8, 10 in Györfi et al., 2002). In this sense, (MOM) is a standard assumption.

• The assumptions (COV) and FRK(n) are implied by FRK(p) and are even equivalent to FRK(p) in the underparameterized case $p \le n$. In the following, we will therefore focus on proving FRK(p) for various ϕ and P_X . In the case p = n, FRK(p) ensures that $f_{\boldsymbol{X},\boldsymbol{y}}$ almost surely interpolates the data, or equivalently that the kernel matrix $k(\boldsymbol{X},\boldsymbol{X})$ almost surely has full rank. Importantly, assuming FRK(p) is weaker than assuming a strictly positive definite kernel, since strictly positive definite kernels require $p = \infty$. Example D.1 shows that the assumption (FRK) in Theorem 3 cannot be removed.

For the analytic function $\phi = \operatorname{id}$ with d = p, Proposition 6 yields a simple sufficient criterion: If z has a Lebesgue density, then (FRK) holds for all n. However, Proposition 6 is also very useful for other analytic feature maps, as we will see in the remainder of this section.

Remark 7. Suppose that $\phi \not\equiv 0$ is analytic, \boldsymbol{x} has a Lebesgue density and (INT), (MOM) and (NOI) are satisfied. If (d) in Proposition 8 does not hold, there exists $\tilde{p} < p$ such that the lower bound from Theorem 3 holds with p replaced by \tilde{p} : Let $U \coloneqq \operatorname{Span}\{\phi(\boldsymbol{x}) \mid \boldsymbol{x} \in \mathbb{R}^d\}$. Since $\phi \not\equiv 0$, $\tilde{p} \coloneqq \dim U \ge 1$. Moreover, (d) holds iff $\dim U = p$. Take any isometric isomorphism $\psi: U \to \mathbb{R}^{\tilde{p}}$ and define the feature map $\tilde{\phi}: \mathbb{R}^d \to \mathbb{R}^{\tilde{p}}, \boldsymbol{x} \mapsto \psi(\phi(\boldsymbol{x}))$. Then, $\tilde{\phi}$ is analytic since ψ is linear, and $\tilde{\phi}$ satisfies (d), hence Theorem 3 can be applied to $\tilde{\phi}$. However, ϕ and $\tilde{\phi}$ lead to the same kernel k since ψ is isometric, hence to the same estimator $f_{\boldsymbol{X},\boldsymbol{y}}$ by Eq. (2) and hence to the same $\mathcal{E}_{\mathrm{Noise}}$.

Proposition 8 (Polynomial kernel). Let $m, d \geq 1$ and c > 0. For $\boldsymbol{x}, \tilde{\boldsymbol{x}} \in \mathbb{R}^d$, define the polynomial kernel $k(\boldsymbol{x}, \tilde{\boldsymbol{x}}) \coloneqq (\boldsymbol{x}^{\top} \tilde{\boldsymbol{x}} + c)^m$. Then, there exists a feature map $\phi : \mathbb{R}^d \to \mathbb{R}^p$, $p \coloneqq \binom{m+d}{m}$, such that:

- (a) $k(\boldsymbol{x}, \tilde{\boldsymbol{x}}) = \phi(\boldsymbol{x})^{\top} \phi(\tilde{\boldsymbol{x}})$ for all $\boldsymbol{x}, \tilde{\boldsymbol{x}} \in \mathbb{R}^d$, and
- (b) if $x \in \mathbb{R}^d$ has a Lebesgue density and we use $z = \phi(x)$, then (FRK) is satisfied for all n.

Proposition 8 says that the lower bound from Theorem 3 holds for ridgeless kernel regression with the polynomial kernel with $p \coloneqq \binom{m+d}{m}$ if ${\boldsymbol x}$ has a Lebesgue density and $\mathbb{E}\|{\boldsymbol z}\|_2^2 = \mathbb{E}k({\boldsymbol x},{\boldsymbol x}) = \mathbb{E}(\|{\boldsymbol x}\|_2^2 + c)^m < \infty$.

We can also extend our theory to analytic random feature maps:

Proposition 9 (Random feature maps). Consider feature maps $\phi_{\theta}: \mathbb{R}^d \to \mathbb{R}^p$ with (random) parameter $\theta \in \mathbb{R}^q$. Suppose the map $(\theta, x) \mapsto \phi_{\theta}(x)$ is analytic and that θ and x are independent and have Lebesgue densities. If there exist fixed $\theta_{\text{const}} \in \mathbb{R}^q$, $X_{\text{const}} \in \mathbb{R}^{p \times d}$ with $\det(\phi_{\theta_{\text{const}}}(X_{\text{const}})) \neq 0$, then almost surely over θ , (FRK) holds for all n for $z = \phi_{\theta}(x)$.

In Appendix C, we demonstrate that Proposition 9 can be used to computationally verify (FRK) for analytic random feature maps. Moreover, we can now prove (FRK) for certain random neural networks. Our analysis thus applies to a large class of feedforward neural networks where only the last layer is trained (and initialized to zero, such that GD converges to the Moore-Penrose-Pseudoinverse).

Theorem 10 (Random neural networks). Let $d, p, L \geq 1$ and let $\sigma : \mathbb{R} \to \mathbb{R}$ be analytic. Consider layer sizes $d_0 = d, d_1, \ldots, d_{L-1} \geq p$ and $d_L = p$. For weights $\boldsymbol{\theta} \coloneqq (\boldsymbol{W}^{(0)}, \ldots, \boldsymbol{W}^{(L-1)})$ with $\boldsymbol{W}^{(l)} \in \mathbb{R}^{d_{l+1} \times d_l}$, we define the feature map

$$\phi_{\boldsymbol{\theta}}: \mathbb{R}^d \to \mathbb{R}^p, \boldsymbol{x} \mapsto \sigma(\boldsymbol{W}^{(L-1)}\sigma(\dots\sigma(\boldsymbol{W}^{(0)}\boldsymbol{x})))$$
,

where σ is applied element-wise.

If θ and x have Lebesgue densities and σ is not a polynomial with less than p nonzero coefficients, (FRK) holds for all n and almost surely over θ . This statement also holds if ϕ_{θ} includes biases that are initialized from a probability distribution with a density.

The assumptions of Theorem 10 on θ are satisfied by the classical initialization methods of He et al. (2015) and Glorot and Bengio (2010). Possible choices of σ are presented in Table 1. In Appendix E, we explain that while there exist theorems in the literature similar to Theorem 10 for single-layer networks, the proofs of these theorems or even the theorems themselves are incorrect.

Under the assumptions of Theorem 10, if $\|x\|_2$ is bounded, (MOM) holds for all θ . This follows since any analytic function ϕ is also continuous, and continuous functions preserve boundedness. However, the activation functions from Table 1 even satisfy $|\sigma(x)| \le a|x| + b$ for some $a, b \ge 0$ and all $x \in \mathbb{R}$. In this case, it is not hard to see that (MOM) already holds for all θ if $\mathbb{E}\|x\|_2^2 < \infty$.

Theorem 10 does not hold for ReLU, ELU (Clevert et al., 2015), SELU (Klambauer et al., 2017) or other activation functions with a perfectly linear part. To see this, observe that with nonzero probability, all weights and inputs are positive. In this case, the feature map acts as a linear map from \mathbb{R}^d to \mathbb{R}^p , and if $d , the output matrix <math>\phi(X)$ cannot be invertible.

Activation function	Equation
Sigmoid	$sigmoid(x) = 1/(1 + e^{-x})$
Hyperbolic Tangent	$\tanh(x) = (e^x - e^{-x})/(e^x + e^{-x})$
Softplus	$softplus(x) = log(1 + e^x)$
RBF	$RBF(x) = \exp(-\beta x^2)$
GELU (Hendrycks and Gimpel, 2016)	$GELU(x) = x\Phi(x)$
SiLU (Elfwing et al., 2018)	$\operatorname{SiLU}(x) = x \operatorname{sigmoid}(x)$
Swish (Ramachandran et al., 2017)	$Swish(x) = x \operatorname{sigmoid}(\beta x)$
Mish (Misra, 2019)	Mish(x) = x tanh(softplus(x))

Table 1: Some examples of analytic activation functions that are not polynomials. The CDF of $\mathcal{N}(0,1)$ is denoted by Φ . Other non-polynomial analytic activation functions are \sin , \cos or erf .

In Appendix I, we show that (FRK) is satisfied for random Fourier features if x has a Lebesgue density and the frequency distribution (i.e. the Fourier transform of the shift-invariant kernel) has a Lebesgue density.

6 Quality of the Lower Bound

In this section, we discuss how sharp the lower bound from Theorem 3 is. To this end, we assume that $Var(y|z) = \sigma^2$ almost surely over z.

In their Lemma 3, Hastie et al. (2019) consider the case where z has i.i.d. entries with zero mean, unit variance and finite fourth moment. They then use the Marchenko-Pastur law to show in the limit $p, n \to \infty, p/n \to \gamma > 1$ that $\mathcal{E}_{\text{Noise}} \to \sigma^2 \frac{1}{\gamma - 1}$. In this limit, our lower bound shows

$$\mathcal{E}_{\text{Noise}} \ge \sigma^2 \frac{n}{p+1-n} = \sigma^2 \frac{1}{p/n+1/n-1} \to \sigma^2 \frac{1}{\gamma-1}$$
,

hence our overparameterized bound is asymptotically sharp. In order to better understand to which extent our lower bound is non-asymptotically sharp in the over- and underparameterized regimes, we explicitly compute $\mathcal{E}_{\text{Noise}} = \sigma^2 \mathbb{E}_{\boldsymbol{Z}} \operatorname{tr}((\boldsymbol{Z}^+)^\top \boldsymbol{\Sigma} \boldsymbol{Z}^+)$ (cf. Theorem 3) for some distributions P_Z :

Theorem 11. Let $P_Z = \mathcal{U}(\mathbb{S}^{p-1})$. Then, P_Z satisfies the assumptions (MOM), (COV) and (FRK) for all n with $\Sigma = \frac{1}{p} \mathbf{I}_p$. Moreover, for $n \geq p = 1$ or $p \geq n \geq 1$, we can compute

$$\mathbb{E}_{\boldsymbol{Z}}\operatorname{tr}((\boldsymbol{Z}^{+})^{\top}\boldsymbol{\Sigma}\boldsymbol{Z}^{+}) = \begin{cases} \frac{1}{n} & \text{if } n \geq p = 1, \\ \frac{1}{p} & \text{if } p \geq n = 1, \\ \infty & \text{if } 2 \leq n \leq p \leq n + 1, \\ \frac{n}{p-1-n} \cdot \frac{p-2}{p} & \text{if } 2 \leq n \leq n + 2 \leq p. \end{cases}$$

The formulas in the next theorem have already been computed by Belkin et al. (2019b), but our alternative proof circumvents a technical problem for $p \in \{n-1, n, n+1\}$, cf. Appendix J.

Theorem 12. Let $P_Z = \mathcal{N}(0, \mathbf{I}_p)$. Then, P_Z satisfies the assumptions (MOM), (COV) and (FRK) for all n with $\Sigma = \mathbf{I}_p$. Moreover, for $n, p \ge 1$,

$$\mathbb{E}_{\boldsymbol{Z}}\operatorname{tr}((\boldsymbol{Z}^{+})^{\top}\boldsymbol{\Sigma}\boldsymbol{Z}^{+}) = \begin{cases} \frac{n}{p-1-n} & \text{if } p \geq n+2, \\ \infty & \text{if } p \in \{n-1, n, n+1\}, \\ \frac{p}{n-1-p} & \text{if } p \leq n-2. \end{cases}$$

For $P_Z = \mathcal{N}(0, \mathbf{I}_p)$, the formulas for the under- and overparameterized cases can be obtained from each other by switching the roles of n and p. Numerical data strongly suggests that this symmetry does not hold exactly for $P_Z = \mathcal{U}(\mathbb{S}^{p-1})$.

For $p \ge n+2$, we can relate our lower bound (Theorem 3), the result for the sphere (Theorem 11) and the result for the Gaussian distribution (Theorem 12) as follows:

$$\frac{n}{p+1-n} = \frac{n}{p-1-n} \cdot \frac{(p+1-n)-2}{p+1-n} \le \frac{n}{p-1-n} \cdot \frac{p-2}{p} < \frac{n}{p-1-n} .$$

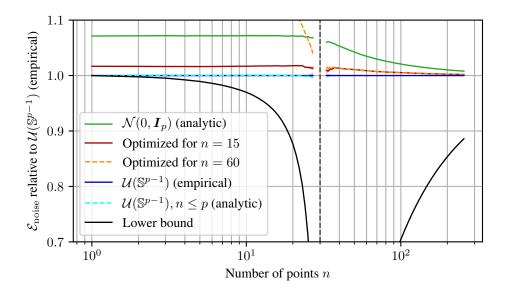


Figure 1: Various estimates and bounds for $\mathcal{E}_{\text{Noise}}$ relative to $\mathcal{E}_{\text{Noise}}$ for $P_Z = \mathcal{U}(\mathbb{S}^{p-1})$, using Var(y|z) = 1 and p = 30. The optimized curves correspond to multi-layer NN feature maps whose parameters were trained to minimize $\mathcal{E}_{\text{Noise}}$ for n = 15 or n = 60. More experiments and details on the setup can be found in Appendix C. We do not plot estimates for $n \in \{28, \dots, 32\}$ since they have high estimation variances.

These values are also shown in Figure 1 together with empirical values of NN feature maps specifically optimized to minimize $\mathcal{E}_{\text{Noise}}$. Since Σ affects $\mathcal{E}_{\text{Noise}}$ only for p>n (cf. Remark G.1), it is not surprising that the feature map optimized for n=60>30=p performs badly in the overparameterized regime. The results in Figure 1 support the hypothesis that among all P_Z satisfying (MOM), (COV) and (FRK), $P_Z=\mathcal{U}(\mathbb{S}^{p-1})$ minimizes $\mathbb{E}_Z \operatorname{tr}((Z^+)^\top \Sigma Z^+)$. The plausibility of this hypothesis is further discussed in Remark G.3. We can prove the hypothesis for n=1 or p=1 since in this case, the results from Theorem 11 are equal to the lower bound from Theorem 3.

When using a continuous feature map $\phi: \mathbb{R}^d \to \mathbb{R}^p$ with $d \leq p-2$, it seems to be unclear at first whether the low $\mathcal{E}_{\text{Noise}}$ of $P_Z = \mathcal{U}(\mathbb{S}^{p-1})$ can even be achieved. We show in Proposition J.2 that this is possible using space-filling curve feature maps.

The results in this section and in Appendix C show that while our lower bound presumably does not capture the full height of the interpolation peak at $p \approx n$, it is quite sharp in the practically relevant regimes $p \gg n$ and $p \ll n$ irrespective of d.

Acknowledgements

The author would like to thank Ingo Steinwart for proof-reading most of this paper and for providing helpful comments. Funded by Deutsche Forschungsgemeinschaft (DFG, German Research Foundation) under Germany's Excellence Strategy - EXC 2075 - 390740016. The authors thank the International Max Planck Research School for Intelligent Systems (IMPRS-IS) for supporting David Holzmüller.

References

- Chiyuan Zhang, Samy Bengio, Moritz Hardt, Benjamin Recht, and Oriol Vinyals. Understanding deep learning requires rethinking generalization. *arXiv*:1611.03530, 2016.
- Mikhail Belkin, Siyuan Ma, and Soumik Mandal. To understand deep learning we need to understand kernel learning. *arXiv:1802.01396*, 2018.
- Mikhail Belkin, Daniel Hsu, Siyuan Ma, and Soumik Mandal. Reconciling modern machine-learning practice and the classical bias–variance trade-off. *Proceedings of the National Academy of Sciences*, 116(32):15849–15854, 2019a.
- Siegfried Bös and Manfred Opper. Dynamics of training. In *Advances in Neural Information Processing Systems*, pages 141–147, 1997.
- Madhu S. Advani and Andrew M. Saxe. High-dimensional dynamics of generalization error in neural networks. *arXiv*:1710.03667, 2017.
- Brady Neal, Sarthak Mittal, Aristide Baratin, Vinayak Tantia, Matthew Scicluna, Simon Lacoste-Julien, and Ioannis Mitliagkas. A modern take on the bias-variance tradeoff in neural networks. *arXiv:1810.08591*, 2018.
- Stefano Spigler, Mario Geiger, Stéphane d'Ascoli, Levent Sagun, Giulio Biroli, and Matthieu Wyart. A jamming transition from under-to over-parametrization affects generalization in deep learning. *Journal of Physics A: Mathematical and Theoretical*, 52(47):474001, 2019.
- Preetum Nakkiran, Gal Kaplun, Yamini Bansal, Tristan Yang, Boaz Barak, and Ilya Sutskever. Deep double descent: Where bigger models and more data hurt. *arXiv:1912.02292*, 2019.
- Ali Rahimi and Benjamin Recht. Random features for large-scale kernel machines. In *Advances in neural information processing systems*, pages 1177–1184, 2008.
- Weipeng Cao, Xizhao Wang, Zhong Ming, and Jinzhu Gao. A review on neural networks with random weights. Neurocomputing, 275:278–287, 2018.
- Simone Scardapane and Dianhui Wang. Randomness in neural networks: An overview. Wiley Interdisciplinary Reviews: Data Mining and Knowledge Discovery, 7(2), 2017.
- Trevor Hastie, Andrea Montanari, Saharon Rosset, and Ryan J. Tibshirani. Surprises in high-dimensional ridgeless least squares interpolation. *arXiv:1903.08560*, 2019.
- Mikhail Belkin, Daniel Hsu, and Ji Xu. Two models of double descent for weak features. *arXiv*:1903.07571, 2019b
- Song Mei and Andrea Montanari. The generalization error of random features regression: Precise asymptotics and double descent curve. *arXiv*:1908.05355, 2019.
- Stéphane d'Ascoli, Maria Refinetti, Giulio Biroli, and Florent Krzakala. Double trouble in double descent: Bias and variance (s) in the lazy regime. *arXiv:2003.01054*, 2020.
- Vidya Muthukumar, Kailas Vodrahalli, Vignesh Subramanian, and Anant Sahai. Harmless interpolation of noisy data in regression. *IEEE Journal on Selected Areas in Information Theory*, 2020.
- Lin Chen, Yifei Min, Mikhail Belkin, and Amin Karbasi. Multiple descent: Design your own generalization curve. *arXiv:2008.01036*, 2020.
- Arthur Jacot, Franck Gabriel, and Clément Hongler. Neural Tangent Kernel: Convergence and generalization in neural networks. In *Advances in neural information processing systems*, pages 8571–8580, 2018.
- László Györfi, Michael Kohler, Adam Krzyzak, and Harro Walk. A Distribution-Free Theory of Nonparametric Regression. Springer Science & Business Media, 2002.
- Roman Vershynin. Introduction to the non-asymptotic analysis of random matrices. arXiv:1011.3027, 2010.
- Steven G. Krantz and Harold R. Parks. A Primer of Real Analytic Functions. Springer Science & Business Media, 2002.
- Kaiming He, Xiangyu Zhang, Shaoqing Ren, and Jian Sun. Delving deep into rectifiers: Surpassing human-level performance on imagenet classification. In *Proceedings of the IEEE international conference on computer* vision, pages 1026–1034, 2015.
- Xavier Glorot and Yoshua Bengio. Understanding the difficulty of training deep feedforward neural networks. In *Proceedings of the thirteenth international conference on artificial intelligence and statistics*, pages 249–256, 2010
- Dan Hendrycks and Kevin Gimpel. Gaussian error linear units (gelus). arXiv:1606.08415, 2016.
- Stefan Elfwing, Eiji Uchibe, and Kenji Doya. Sigmoid-weighted linear units for neural network function approximation in reinforcement learning. *Neural Networks*, 107:3–11, 2018.
- Prajit Ramachandran, Barret Zoph, and Quoc V. Le. Searching for activation functions. arXiv:1710.05941, 2017.

- Diganta Misra. Mish: A self regularized non-monotonic neural activation function. arXiv:1908.08681, 2019.
- Djork-Arné Clevert, Thomas Unterthiner, and Sepp Hochreiter. Fast and accurate deep network learning by exponential linear units (elus). *arXiv:1511.07289*, 2015.
- Günter Klambauer, Thomas Unterthiner, Andreas Mayr, and Sepp Hochreiter. Self-normalizing neural networks. In *Advances in neural information processing systems*, pages 971–980, 2017.
- Gene H. Golub and Charles F. Van Loan. Matrix Computations. *The Johns Hopkins University Press, Baltimore, USA*. 1989.
- Rajendra Bhatia. Matrix Analysis, volume 169. Springer Science & Business Media, 2013.
- Guorong Wang, Yimin Wei, Sanzheng Qiao, Peng Lin, and Yuzhuo Chen. *Generalized Inverses: Theory and Computations*, volume 53. Springer, 2018.
- Stephen Boyd and Lieven Vandenberghe. Convex optimization. Cambridge university press, 2004.
- Preetum Nakkiran. More data can hurt for linear regression: Sample-wise double descent. *arXiv:1912.07242*, 2019.
- Sashank J. Reddi, Satyen Kale, and Sanjiv Kumar. On the Convergence of Adam and Beyond. In *International Conference on Learning Representations*, 2018.
- Wouter F. Schmidt, Martin A. Kraaijveld, and Robert PW Duin. Feed forward neural networks with random weights. In *International Conference on Pattern Recognition*, pages 1–1. IEEE COMPUTER SOCIETY PRESS, 1992.
- Guang-Bin Huang, Qin-Yu Zhu, and Chee-Kheong Siew. Extreme learning machine: theory and applications. *Neurocomputing*, 70(1-3):489–501, 2006.
- Michael A. Sartori and Panos J. Antsaklis. A simple method to derive bounds on the size and to train multilayer neural networks. *IEEE transactions on neural networks*, 2(4):467–471, 1991.
- Shin'ichi Tamura and Masahiko Tateishi. Capabilities of a four-layered feedforward neural network: four layers versus three. *IEEE Transactions on Neural Networks*, 8(2):251–255, 1997.
- Guang-Bin Huang. Learning capability and storage capacity of two-hidden-layer feedforward networks. *IEEE Transactions on Neural Networks*, 14(2):274–281, 2003.
- Herbert Amann and Joachim Escher. Analysis. Springer, 2005.
- Gao Huang, Guang-Bin Huang, Shiji Song, and Keyou You. Trends in extreme learning machines: A review. *Neural Networks*, 61:32–48, 2015.
- Ping Guo. A vest of the pseudoinverse learning algorithm. arXiv:1805.07828, 2018.
- Pablo A. Henriquez and Gonzalo A. Ruz. An empirical study of the hidden matrix rank for neural networks with random weights. In 2017 16th IEEE International Conference on Machine Learning and Applications (ICMLA), pages 883–888. IEEE, 2017.
- Bernard Widrow, Aaron Greenblatt, Youngsik Kim, and Dookun Park. The No-Prop algorithm: A new learning algorithm for multilayer neural networks. *Neural Networks*, 37:182–188, 2013.
- Charles Bordenave and Djalil Chafaï. Around the circular law. *Probability surveys*, 9:1–89, 2012.
- Rick Durrett. Probability: theory and examples, 5th edition, volume 49. Cambridge university press, 2019.
- Catherine Forbes, Merran Evans, Nicholas Hastings, and Brian Peacock. Statistical Distributions. John Wiley & Sons, 2011.
- K. V. Mardia, J. T. Kent, and J. M. Bibby. Multivariate analysis. Probability and mathematical statistics. Academic Press Inc., 1979.
- S. James Press. Applied Multivariate Analysis: Using Bayesian and Frequentist Methods of Inference. Courier Corporation, 2005.
- Dietrich von Rosen. Moments for the inverted Wishart distribution. *Scandinavian Journal of Statistics*, pages 97–109, 1988.
- Hans Sagan. Space-filling curves. Springer Science & Business Media, 2012.
- Vladimir I. Bogachev. Measure Theory, Volume 2, volume 1. Springer Science & Business Media, 2007.
- Robert James Purser, Manuel de Pondeca, and Sei-Young Park. Construction of a Hilbert curve on the sphere with an isometric parameterization of area. *Office Note*, 2009.

Overview A

The appendix is structured as follows: In Appendix B, we provide an overview over some matrix identities used throughout the paper. We provide additional numerical experiments for various (random) feature maps in Appendix C. The counterexample given in Appendix D shows that the assumption (FRK) cannot be omitted from Theorem 3. In Appendix E, we provide an overview over full-rank theorems for random neural networks in the literature and explain why their proofs are incorrect. We then prove our main results in Appendix F before discussing consequences in Appendix G. In Appendix H, we give proofs for the theorems and propositions from Section 5. As an addition, we prove (FRK) for random Fourier features in Appendix I. Finally, proofs for the statements from Section 6 are given in Appendix J.

Whenever we prove theorems or propositions from the main paper (like Theorem 3) in the Appendix, we repeat their statement before the proof for convenience. In contrast, new theorems or propositions are numbered according to the section they are stated in, e.g. Proposition I.1.

Matrix Algebra

In the following, we will present some facts about matrices that are relevant to this paper. For a general reference, we refer to textbooks on the subject (e.g. Golub and Van Loan, 1989; Bhatia, 2013).

Let $n, p \ge 1$ and let $k := \min\{n, p\}$. The singular value decomposition (SVD) of a matrix $\mathbf{A} \in \mathbb{R}^{n \times p}$ is a decomposition $A = UDV^{\top}$ into orthogonal matrices $U \in \mathbb{R}^{n \times k}, V \in \mathbb{R}^{p \times k}$ with $U^{\top}U = V^{\top}V = I_k$ and a diagonal matrix $D \in \mathbb{R}^{k \times k}$ with non-negative diagonal elements $s_1(A) \geq \ldots \geq s_k(A)$ called *singular*

For a given symmetric square matrix $A \in \mathbb{R}^{n \times n}$ with eigenvalues $\lambda_1(A) \geq \ldots \geq \lambda_n(A)$, the trace satisfies

$$\operatorname{tr}(\boldsymbol{A}) = \sum_{i=1}^{n} A_{ii} = \sum_{i=1}^{n} \lambda_{i} .$$

The trace is linear and invariant under cyclical permutations. We use this multiple times in arguments of the following type: If $v \in \mathbb{R}^p$ and $A \in \mathbb{R}^{p \times p}$ are stochastically independent (e.g. because A is constant), we can write

$$\mathbb{E}_{\boldsymbol{v}}\boldsymbol{v}^{\top}\boldsymbol{A}\boldsymbol{v} = \mathbb{E}_{\boldsymbol{v}}\operatorname{tr}(\boldsymbol{v}^{\top}\boldsymbol{A}\boldsymbol{v}) = \mathbb{E}_{\boldsymbol{v}}\operatorname{tr}(\boldsymbol{A}\boldsymbol{v}\boldsymbol{v}^{\top}) = \operatorname{tr}(\boldsymbol{A}\mathbb{E}_{\boldsymbol{v}}\boldsymbol{v}\boldsymbol{v}^{\top}) \ .$$

Moreover, if $A \succ 0$, then for all $i \in [n]$, $\lambda_i(A) > 0$ and we have

$$\lambda_{n+1-i}(\boldsymbol{A}^{-1}) = \frac{1}{\lambda_i(\boldsymbol{A})} .$$

For a positive definite matrix $\Sigma \in \mathbb{R}^{p \times p}$, the SVD and the eigendecomposition coincide as $\Sigma =$ $U \operatorname{diag}(\lambda_1(\Sigma), \dots, \lambda_p(\Sigma))U^{\top}$ and we can define the inverse square root as

$$\mathbf{\Sigma}^{-1/2} := \mathbf{U} \operatorname{diag}(\lambda_1(\mathbf{\Sigma})^{-1/2}, \dots, \lambda_p(\mathbf{\Sigma})^{-1/2}) \mathbf{U}^{\top} \succ 0$$

which is the unique s.p.d. matrix satisfying $(\mathbf{\Sigma}^{-1/2})^2 = \mathbf{\Sigma}^{-1}$.

By the Courant-Fischer-Weyl theorem, two symmetric matrices $A, B \in \mathbb{R}^{n \times n}$ with $A \leq B$ satisfy

$$\lambda_i(\boldsymbol{A}) = \max_{\substack{\mathcal{V} \subseteq \mathbb{R}^d \text{ subspace } \\ \dim \mathcal{V} = i}} \min_{\substack{\boldsymbol{v} \in \mathcal{V} \\ \|\boldsymbol{v}\|_2 = 1}} \boldsymbol{v}^\top \boldsymbol{A} \boldsymbol{v} \leq \max_{\substack{\mathcal{V} \subseteq \mathbb{R}^d \text{ subspace } \\ \dim \mathcal{V} = i}} \min_{\substack{\boldsymbol{v} \in \mathcal{V} \\ \|\boldsymbol{v}\|_2 = 1}} \boldsymbol{v}^\top \boldsymbol{B} \boldsymbol{v} = \lambda_i(\boldsymbol{B}) \ .$$

Let $A \in \mathbb{R}^{n \times p}$. The Moore-Penrose pseudoinverse A^+ of A satisfies the following relations (see e.g. Section 1.1.1 in Wang et al., 2018):

- Suppose A has the SVD $A = UDV^{\top}$, where $D = \operatorname{diag}(s_1, \ldots, s_k)$, $k := \min\{n, p\}$. Using the convention 1/0 := 0, we can write $A^+ = VD^+U^\top$, where $D^+ := \text{diag}(1/s_1, \dots, 1/s_k)$.
- $A^+ = (A^\top A)^+ A^\top = A^\top (AA^\top)^+$. If A is invertible, then $A^+ = A^{-1}$.
- $A^+(A^+)^\top = (A^\top A)^+$.

We will also use a basic fact on the Schur complement that, for example, is outlined in Appendix A.5.5 in Boyd and Vandenberghe (2004): If

$$0 \prec \mathbf{A} = \begin{pmatrix} \mathbf{A}_{11} & \mathbf{A}_{12} \\ \mathbf{A}_{21} & \mathbf{A}_{22} \end{pmatrix} \in \mathbb{R}^{(m_1 + m_2) \times (m_1 + m_2)}$$
,

then $A_{22}\succ 0$ and $A_{11}-A_{12}A_{22}^{-1}A_{21}\succ 0$ and the top-left $m_1\times m_1$ block of A^{-1} is given by $(A_{11}-A_{12}A_{22})$ $A_{12}A_{22}^{-1}A_{21})^{-1}$.

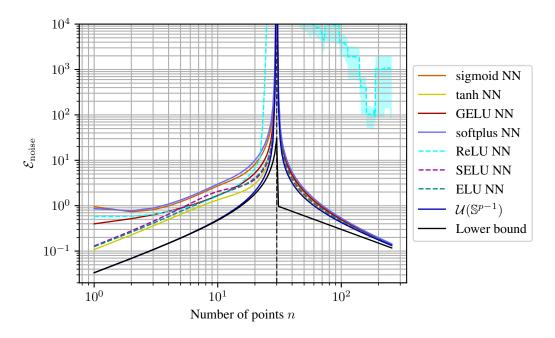


Figure C.1: Estimated $\mathcal{E}_{\text{Noise}}$ for random neural network feature maps (cf. Theorem 10) with different activation functions and $d_0=d=10, d_1=d_2=256, d_3=p=30$. We include the results from $P_Z=\mathcal{U}(\mathbb{S}^{d-1})$ as comparison, cf. Section 6.

C Experiments

In the following, we experimentally investigate $\mathcal{E}_{\mathrm{Noise}}$ for different (random) feature maps. We will first give an overview over the plots and then explain the details of how they were generated and some implications. More details can be found in the provided code. All empirical curves show one estimated standard deviation of the mean estimator as a shaded area around the estimated mean, but this standard deviation is sometimes too small to be visible. We assume $\mathrm{Var}(y|z)=1$ almost surely over z such that (*) in Theorem 3 holds with equality with $\sigma^2=1$.

Figure C.1 shows $\mathcal{E}_{\mathrm{Noise}}$ for random three-layer neural network feature maps with p=30, different activation functions and varying n. Note that all neural networks produce higher $\mathcal{E}_{\mathrm{Noise}}$ than $P_Z=\mathcal{U}(\mathbb{S}^{p-1})$. The effect of non-isotropic covariance matrices in the overparameterized regime can be clearly seen when comparing Figure C.1 to Figure C.2, where features have been whitened separately for each set of random parameters θ , cf. Remark G.1. Figure C.3 then shows $\mathcal{E}_{\mathrm{Noise}}$ for n=30 and varying p.

Note that double descent is usually plotted as a function of the "model complexity" p as in Belkin et al. (2019a), but varying p is only possible when we have a (random) feature map $\phi_{\theta}^{(p)}: \mathbb{R}^d \to \mathbb{R}^p$ for each value of p. For the following NTK and polynomial kernels, there is no canonical way to define such a sequence of feature maps. For this reason, we will plot their results only with varying p. Double descent as a function of the number of samples p has for example been pointed out by Nakkiran et al. (2019) and Nakkiran (2019).

Figure C.4 shows $\mathcal{E}_{\mathrm{Noise}}$ for various random finite-width Neural Tangent Kernels (NTKs), cf. Jacot et al. (2018). These results mostly exhibit larger $\mathcal{E}_{\mathrm{Noise}}$ than the random NN feature maps from Figure C.1, perhaps because of correlations parameter gradients in different layers. However, this comparison is not really fair since the NTK feature map uses a much smaller underlying neural network and the input dimension d is smaller.

Finally, Figure C.5 shows that linear regression with the polynomial kernel is quite sensitive to label noise. We use p=35 for the polynomial kernel since there are no particularly interesting polynomial kernels with p=30.

Neural Network feature maps For Figures C.1, C.2 and C.3, we use random neural network feature maps without biases as in Theorem 10 with $d_0 = d = 10$, $d_1 = d_2 = 256$ and $d_3 = p$. As the input distribution P_X , we use $\mathcal{N}(0, \mathbf{I}_d)$. We initialize the NN weights independently as $W_{ij}^{(l)} \sim \mathcal{N}(0, 1/V_l)$, where

$$V_l := \begin{cases} d_0 & \text{if } l = 0, \\ d_l \operatorname{Var}_{u \sim \mathcal{N}(0,1)}(\sigma(u)) & \text{if } l \ge 1. \end{cases}$$

Here, $\operatorname{Var}_{u \sim \mathcal{N}(0,1)}(\sigma(u))$ is approximated once by using with 10^4 samples for u. This initialization is similar (and for the ReLU activation essentially equivalent) to the initialization method by He et al. (2015). The

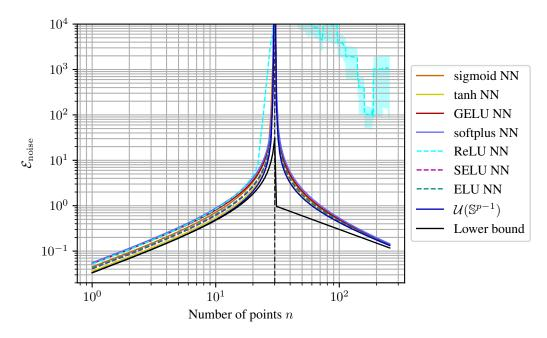


Figure C.2: As in Figure C.1 but with whitened features, i.e. using $\mathbb{E}\operatorname{tr}((\boldsymbol{W}\boldsymbol{W}^{\top})^{-1})$ in the overparameterized case $n \leq p$, cf. Theorem 3 and Remark G.1.

initialization variances are chosen such that for fixed input x with $||x||_2 \approx 1$, the pre-activations in each layer are approximately $\mathcal{N}(0,1)$ -distributed.

NTK feature maps For Figure C.4, we use a NTK parameterization similar to the original one proposed by Jacot et al. (2018), but again with activation-dependent scaling. Our neural network is given by³

$$\tilde{\phi}_{\boldsymbol{\theta}}: \mathbb{R}^d o \mathbb{R}^1, \boldsymbol{x} \mapsto rac{1}{\sqrt{V_1}} \boldsymbol{W}^{(1)} \sigma \left(rac{1}{\sqrt{V_0}} \boldsymbol{W}^{(0)}
ight)$$

with $d_0 = d = 4, d_1 = 6, d_2 = 1$ and $\boldsymbol{W}_{ij}^{(l)} \sim \mathcal{N}(0, 1)$ i.i.d. Our input distribution is again $P_X = \mathcal{N}(0, \boldsymbol{I}_d)$. The NTK feature map is then defined as

$$\phi_{\boldsymbol{\theta}}: \mathbb{R}^d o \mathbb{R}^p, \boldsymbol{x} \mapsto rac{\partial}{\partial \boldsymbol{\theta}} \tilde{\phi}_{\boldsymbol{\theta}}(\boldsymbol{x}) \;,$$

where $p = 6 \cdot 4 + 1 \cdot 6 = 30$ is the number of parameters in $\boldsymbol{\theta}$. Note that moving the variances V_l outside of the $\boldsymbol{W}^{(l)}$ does not affect the forward pass but only the backward pass (i.e. the derivatives).

While we have not theoretically established the properties (FRK) and (COV) for such feature maps, we can do this experimentally for analytic activation functions like sigmoid, tanh, softplus and GELU: Since the random NTK feature map is a derivative of the analytic random NN feature map, it is also analytic. By Proposition 9, if (FRK) does not hold, then for every fixed θ_{const} , the range of $\phi_{\theta_{const}}$ must be contained in a proper linear subspace of \mathbb{R}^p , and therefore $Z = \phi_{\theta}(X)$ never has full rank for $n \geq p$. In this case, the singular value $s_p(Z)$ would be zero, and even accounting for numerical errors, the "inverse condition number" $\frac{s_p(Z)}{s_1(Z)}$ should at most be of the order of 64-bit float machine precision, i.e. around 10^{-16} . However, among 10^4 samples of Z for $n := 90 \geq 30 = p$, the maximum observed "inverse condition number" was greater than 10^{-3} for all of the activation functions sigmoid, tanh, softplus and GELU. Hence, by Proposition 6 and Proposition 9, we can confidently conclude that (COV) and (FRK) hold for all n almost surely over θ for this network size and these activation functions.

Estimation of $\mathcal{E}_{\mathrm{Noise}}$ In order to estimate $\mathcal{E}_{\mathrm{Noise}}$, we proceed as follows: Recall from Section 3 that ridgeless regression is the limit of ridge regression for $\lambda \searrow 0$. We use a small regularization of $\lambda = 10^{-12}$ in order

³For random NN feature maps as in Theorem 10, one can interpret the linear regression as being an extra layer on top of the neural network, and therefore the last layer of the feature map should contain an activation function. For NTK feature maps, one can instead interpret the linear regression as performing a "linearized" training of the whole NN, and the whole NN usually does not contain an activation function in the last layer.

⁴We use n > p since this usually improves the "inverse condition number" of Z.

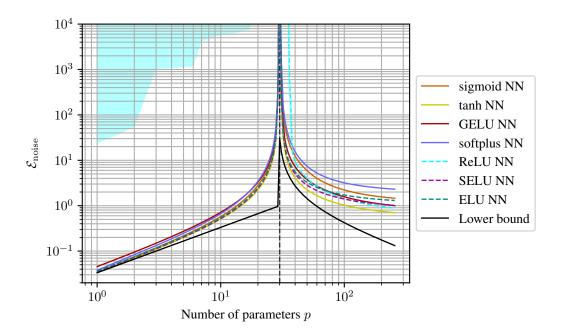


Figure C.3: As in Figure C.1 but with n = 30 fixed and varying $d_3 = p$.

to improve numerical stability. Also for numerical stability, we use a singular value decomposition (SVD) $Z = U \operatorname{diag}(s_1, \dots, s_k) V^{\top}$ with $k := \min\{n, p\}$ as in Appendix B. The regularized approximation of Z^+ is then

$$Z^{+} \approx (Z^{\top}Z + \lambda I_{p})^{-1}Z^{\top} = V \operatorname{diag}\left(\frac{s_{1}}{s_{1}^{2} + \lambda}, \dots, \frac{s_{k}}{s_{k}^{2} + \lambda}\right)U^{\top}.$$
 (3)

We can then estimate

$$\operatorname{tr}((\boldsymbol{Z}^{+})^{\top}\boldsymbol{\Sigma}\boldsymbol{Z}^{+}) = \operatorname{tr}(\boldsymbol{Z}^{+}(\boldsymbol{Z}^{+})^{\top}\boldsymbol{\Sigma}) \approx \operatorname{tr}\left(\boldsymbol{V}\operatorname{diag}\left(\frac{s_{1}^{2}}{(s_{1}^{2}+\lambda)^{2}}, \dots, \frac{s_{k}^{2}}{(s_{k}^{2}+\lambda)^{2}}\right)\boldsymbol{V}^{\top}\boldsymbol{\Sigma}\right). \tag{4}$$

We can then obtain $m=10^4$ (non-ReLU NNs and Polynomial Kernel) or $m=10^5$ (all other empirical results) sampled estimates for $\operatorname{tr}((\boldsymbol{Z}^+)^\top \boldsymbol{\Sigma} \boldsymbol{Z}^+)$ in order to obtain a Monte-Carlo estimate of $\mathbb{E}\operatorname{tr}((\boldsymbol{Z}^+)^\top \boldsymbol{\Sigma} \boldsymbol{Z}^+)$ by repeating the following procedure m times:

- (1) Sample a random parameter θ .
- (2) Sample random matrices $X \in \mathbb{R}^{n \times d}$ and $\tilde{X} \in \mathbb{R}^{l \times d}$, $l = 10^4$, with i.i.d. P_X -distributed rows.
- (3) Compute $Z := \phi_{\theta}(X)$ and $\tilde{Z} := \phi_{\theta}(\tilde{X})$.
- (4) Compute the estimate $\Sigma := \frac{1}{L} \tilde{\mathbf{Z}}^{\top} \tilde{\mathbf{Z}}$.
- (5) Compute a regularized estimate of $\operatorname{tr}((\mathbf{Z}^+)^\top \Sigma \mathbf{Z}^+)$ using the SVD of \mathbf{Z} and Eq. (4).

For performance reasons, we make the following modification of step (2) and (5): Since we perform the computation for all $n \in [256]$, we sample $\mathbf{X} \in \mathbb{R}^{256 \times d}$ and then, for all $n \in [256]$, perform the computation for n using the first n rows of \mathbf{Z} . Hence, the estimates for different n are not independent. In Figure C.3, we perform an analogous optimization for p by taking the first $p \in [256]$ of the $d_3 = 256$ output features in \mathbf{Z} .

Curious ReLU results The curves for the ReLU NNs and ReLU NTKs in the underparameterized regime $p \leq n$ may seem odd. The locally almost constant "plateaus" are presumably an artefact of the non-independent estimates for different n as explained in the last paragraph. As discussed in Section 5, networks with ReLU, ELU or SELU activations do not satisfy (FRK). It seems plausible that, since both "halves" of the ReLU function are linear, ReLU networks have a significantly higher chance than SELU or ELU networks to be initialized with "bad" parameters that are likely to generate "degenerate" feature matrices Z that do not have full rank at n=p and only become full rank for some n>p. When inspecting the data underlying the plots, the estimate of $\mathcal{E}_{\mathrm{Noise}}$ for ReLU networks in the underparameterized regime seems to be dominated by few outliers. It seems that the distribution of $\mathrm{tr}((Z^+)^\top \Sigma Z^+)$ for ReLU networks is often so heavy-tailed that computing more Monte Carlo samples does not significantly reduce the estimation uncertainty.

Whitening For computing $\mathbb{E}((\boldsymbol{W}\boldsymbol{W}^{\top})^{-1}) = \mathbb{E}((\boldsymbol{Z}\boldsymbol{\Sigma}^{-1}\boldsymbol{Z}^{\top})^{-1})$ in the overparameterized case in Figure C.2, we regularize both matrix inversions on the right-hand side as above: For a symmetric matrix

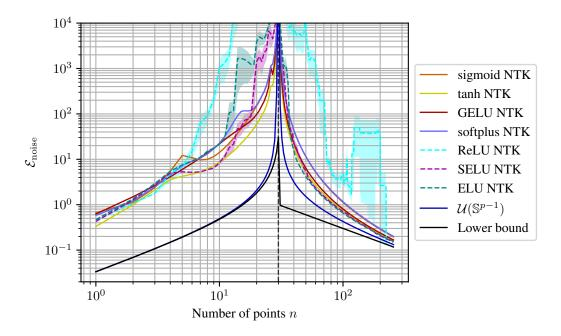


Figure C.4: Estimated $\mathcal{E}_{\text{Noise}}$ for Neural Tangent Kernel (NTK) feature maps given by various random neural networks (cf. Theorem 10) with $d_0 = d = 4$, $d_1 = 6$, $d_3 = 1$, resulting in $p = 4 \cdot 6 + 6 \cdot 1 = 30$. We include the empirical results from $P_Z = \mathcal{U}(\mathbb{S}^{d-1})$ as comparison, cf. Section 6.

 $A \in \mathbb{R}^{m \times m}$, we use a symmetric eigendecomposition $A = U \operatorname{diag}(s_1, \dots, s_m)U^{\top}$ and approximate

$$\boldsymbol{A}^{-1} \approx \boldsymbol{U} \operatorname{diag} \left(\frac{s_1}{s_1^2 + \lambda}, \dots, \frac{s_m}{s_m^2 + \lambda} \right) \boldsymbol{U}^{\top}.$$

Optimization For our optimized feature maps in Figure 1 with p=30, we use a neural network feature map with $d_0=d=p=30, d_1=d_2=256, d_3=p=30$ and tanh activation function. We use NTK parameterization and zero-initialized biases, leading to

$$\phi_{\boldsymbol{\theta}}(\boldsymbol{x}) = \sigma(\boldsymbol{b}^{(2)} + V_2^{-1/2} \boldsymbol{W}^{(2)} \sigma(\boldsymbol{b}^{(1)} + V_1^{-1/2} \boldsymbol{W}^{(1)} \sigma(\boldsymbol{b}^{(0)} + V_0^{-1/2} \boldsymbol{W}^{(0)} \boldsymbol{x})))$$

with independent initialization $W_{ij}^{(l)} \sim \mathcal{N}(0,1)$, $b_i^{(l)} = 0$. As the input distribution, we use $P_X = \mathcal{N}(0, \mathbf{I}_d)$. For given $\boldsymbol{\theta}$, let $\boldsymbol{\Sigma}_{\boldsymbol{\theta}} \coloneqq \mathbb{E}_{\boldsymbol{x}} \phi_{\boldsymbol{\theta}}(\boldsymbol{x}) \phi_{\boldsymbol{\theta}}(\boldsymbol{x})^{\top}$, i.e. we define the second moment matrix $\boldsymbol{\Sigma}$ as depending on $\boldsymbol{\theta}$. We then optimize the loss function

$$L(\boldsymbol{\theta}) := \mathbb{E}_{\boldsymbol{X}} \operatorname{tr}((\phi_{\boldsymbol{\theta}}(\boldsymbol{X})^+)^\top \boldsymbol{\Sigma}_{\boldsymbol{\theta}} \phi_{\boldsymbol{\theta}}(\boldsymbol{X})^+)$$

using AMSGrad (Reddi et al., 2018) with a learning rate that linearly decays from 10^{-3} to 0 over 1000 iterations. In order to approximate $L(\theta)$ in each iteration, we approximate Σ_{θ} using 1000 Monte Carlo points and we draw 1024 different realizations of X (this can be considered as using batch size 1024). We also use a regularized version as in Eq. (3), but we omit the SVD for reasons of differentiability.

D A Counterexample

Example D.1. Let $p \geq 2$. Consider the uniform distribution P_Z on an orthonormal basis $\{e_1,\ldots,e_p\} \subseteq \mathbb{R}^p$. Then, $\mathbf{\Sigma} = \frac{1}{p} \sum_{i=1}^p e_i e_i^\top = \frac{1}{p} \mathbf{I}_p$ and hence (COV) is satisfied. However, from Proposition 6 it is easy to see that for any $n \geq 2$, (FRK) is not satisfied. Indeed, if the vector \mathbf{e}_i occurs m_i times among the samples $\mathbf{z}_1,\ldots,\mathbf{z}_n$, then $\mathbf{Z}^\top \mathbf{Z} = \operatorname{diag}(m_1,\ldots,m_p)$. Assuming $\operatorname{Var}(y|\mathbf{z}) = \sigma^2 \coloneqq 1$ for all \mathbf{z} , we then obtain from Theorem 3 with the convention $\frac{1}{0} \coloneqq 0$:

$$\mathcal{E}_{\text{Noise}} = \mathbb{E}_{\boldsymbol{Z}} \operatorname{tr}((\boldsymbol{Z}^{+})^{\top} \boldsymbol{\Sigma} \boldsymbol{Z}^{+}) = \frac{1}{p} \mathbb{E}_{\boldsymbol{Z}} \operatorname{tr}(\boldsymbol{Z}^{+} (\boldsymbol{Z}^{+})^{\top}) = \frac{1}{p} \mathbb{E}_{\boldsymbol{Z}} \operatorname{tr}((\boldsymbol{Z}^{\top} \boldsymbol{Z})^{+})$$
$$= \frac{1}{p} \sum_{i=1}^{p} \mathbb{E} \frac{1}{m_{i}} = \mathbb{E} \frac{1}{m_{1}},$$

where m_1 follows a binomial distribution with parameters n and $\frac{1}{p}$. Using $\mathbb{E}\frac{1}{m_1} \leq \mathbb{E}1 = 1$, it is easy to see that the lower bound is violated for some values of n. For example, Figure D.1 shows that for p = 30, the lower

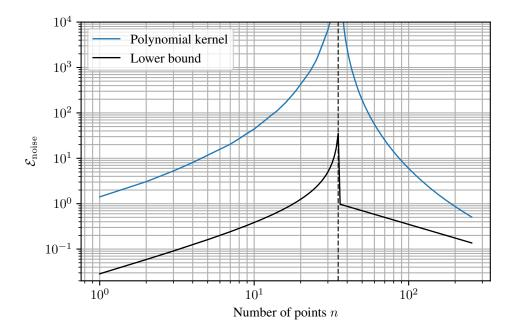


Figure C.5: Estimated $\mathcal{E}_{\text{Noise}}$ for the polynomial kernel (cf. Proposition 8) with $d=3, m=4, c=1, P_X=\mathcal{N}(0, \mathbf{I}_d)$, resulting in $p=\binom{m+d}{m}=\binom{7}{4}=35$.

bound is violated in a large region, especially in the overparameterized regime. The underlying reason is that the function $x \mapsto \frac{1}{x}$ is convex on $(0, \infty)$, but not on $[0, \infty)$. If Z has singular values s_i , the pseudo-inverse Z^+ has singular values $\frac{1}{s_i}$. If $s_i = 0$ is possible, we cannot use a convexity-based argument anymore.

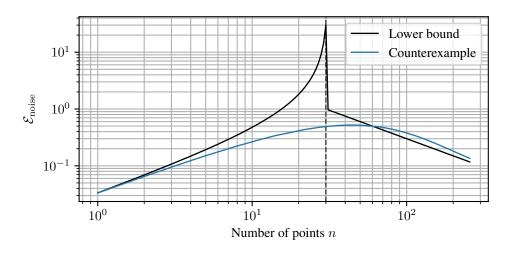


Figure D.1: The counterexample given in Example D.1 for p=30 often has lower $\mathcal{E}_{\text{Noise}}$ than the lower bound from Theorem 3, but violates its assumption (FRK). For the counterexample, $\mathcal{E}_{\text{Noise}}$ was approximated as explained in Example D.1 using 10^6 Monte Carlo samples for each n. We assume Var(y|z)=1 almost surely over z.

Remark D.2 (Histogram regression). The distribution P_Z in Example D.1 may seem contrived at first, but such a distribution can arise in histogram regression (cf e.g. Chapter 4 in Györfi et al., 2002). For example, suppose that P_X is supported on a domain $\mathcal{D} \subseteq \mathbb{R}^d$ and this domain is partitioned into disjoint sets $\mathcal{A}_1, \ldots, \mathcal{A}_p$. Then, performing histogram regression on this partition is equivalent to performing ridgeless linear regression with the

⁵For n = 1, (FRK) holds and it is easy to see that the lower bound holds exactly in this case.

feature map $\phi : \mathbb{R}^d \to \mathbb{R}^p$ with $\phi(\boldsymbol{x}) \coloneqq \boldsymbol{e}_i$ if $\boldsymbol{x} \in \mathcal{A}_i$. If all partitions are equally likely, i.e. $P_X(\mathcal{A}_i) = 1/p$ for all $i \in \{1, \dots, p\}$, then P_Z is the uniform distribution on $\{\boldsymbol{e}_1, \dots, \boldsymbol{e}_p\}$ as in Example D.1.

E Full-rank Results for Random Weight Neural Networks

In the literature on neural networks with random weights (Schmidt et al., 1992) and the later virtually identical Extreme Learning Machine (ELM) (Huang et al., 2006), properties similar to (FRK) have been investigated for random neural network feature maps. In the following, we review the relevant approaches known to us and explain why they are flawed.

First, Sartori and Antsaklis (1991) state a result where the assumptions are not clearly specified, but which could look as follows:

Claim 1 (Sartori and Antsaklis (1991), informally discussed after Lemma 1). For n=p, consider a single-layer random neural network with weights $\mathbf{W}^{(0)} \in \mathbb{R}^{(n-1)\times d}$ and signum activation σ that appends a 1 to its output:

$$\phi_{\boldsymbol{\theta}}: \mathbb{R}^n \to \mathbb{R}^p, \boldsymbol{x} \mapsto (\sigma(\boldsymbol{W}^{(0)}\boldsymbol{x}), 1)$$
.

If $x_1, \ldots, x_n \in \mathbb{R}^d$ are distinct, then for almost all $\mathbf{W}^{(0)}$, $\phi_{\theta}(\mathbf{X})$ is invertible.

This claim is evidently false for $n \geq 2$. For example, the following argument works for $n \geq 3$: For $\tau \in \{-1,0,1\}^n$, let $\mathcal{U}_{\tau} \coloneqq \{\boldsymbol{w} \in \mathbb{R}^n \mid \sigma(\boldsymbol{w}^{\top}\boldsymbol{x}_j) = \tau_j \text{ for all } j\}$. Then, $\bigcup_{\tau \in \{-1,0,1\}^n} \mathcal{U}_{\tau} = \mathbb{R}^n$ and since $\{-1,0,1\}^n$ is finite, there exists τ^* such that \mathcal{U}_{τ^*} is not a Lebesgue null set. Hence the set $\mathcal{W} \coloneqq \{\boldsymbol{W}^{(0)} \in \mathbb{R}^{(n-1)\times n} \mid \text{at least two rows of } \boldsymbol{W}^{(0)} \text{ are in } \mathcal{U}_{\tau^*}\}$ is not a Lebesgue null set. But for all $\boldsymbol{W}^{(0)} \in \mathcal{W}$, the matrix $\phi_{\boldsymbol{\theta}}(\boldsymbol{X}) = (\sigma(\boldsymbol{X}(\boldsymbol{W}^{(0)})^{\top}) \mid \mathbf{1}_{n \times 1})$ has two columns equal to τ^* and is therefore not invertible, contradicting Claim 1.

Second, Tamura and Tateishi (1997) state a result where the assumptions are not clearly formulated, but which could look as follows:

Claim 2 (Tamura and Tateishi (1997)). For n=p, consider a single-layer random neural network with weights $\mathbf{W}^{(0)} \in \mathbb{R}^{(n-1)\times d}$, biases $\mathbf{b}^{(0)} \in \mathbb{R}^{n-1}$ and sigmoid activation σ that appends a 1 to its output:

$$\phi_{\boldsymbol{\theta}}: \mathbb{R}^n \to \mathbb{R}^p, \boldsymbol{x} \mapsto (\sigma(\boldsymbol{W}^{(0)}\boldsymbol{x} + \boldsymbol{b}^{(0)}), 1).$$

If $x_1, \ldots, x_n \in \mathbb{R}^d$ are distinct, then for almost all $\mathbf{W}^{(0)}$ and all a < b, there exists $\mathbf{b}^{(0)} \in [a, b]^{n-1}$ such that $\phi_{\boldsymbol{\theta}}(\mathbf{X})$ is invertible.

Tamura and Tateishi (1997) attempt to prove this claim via showing that the curve $c_i : [a,b] \to \mathbb{R}^n, b_i \mapsto \left(\sigma((\boldsymbol{w}_i^{(0)})^\top \boldsymbol{x}_j + b_i)\right)_{j \in [n]}$ is not contained in any (n-1)-dimensional subspace of \mathbb{R}^n , which would allow

them to pick a suitable bias b_i for each curve c_i such that the $c_i(b_i)$ and $(1,\ldots,1)^{\top}$ are linearly independent. Although this is part is formulated confusingly, it should work out. The major problem is that under the counterassumption that c_i lies in an (n-1)-dimensional subspace, they construct an infinite (overdetermined) system of equations involving derivatives of the sigmoid function which they claim has no solution. However, in general, overdetermined systems can have solutions and they do not prove why this would not be the case in their situation. Indeed, the only properties of the sigmoid function they use is that it is C^{∞} and not a polynomial, and it is not hard to see that the exponential function has these properties as well and leads to a solvable overdetermined system since its derivatives are all identical.

This leads us to the next claim:

Claim 3 (Huang (2003), Theorem 2.1). Consider the setting of Claim 2 but with $\mathbf{W}^{(0)} \in \mathbb{R}^{n \times d}$ instead of appending a 1 to all feature vectors. If $\mathbf{x}_1, \dots, \mathbf{x}_n \in \mathbb{R}^d$ are distinct and $\boldsymbol{\theta}$ has a Lebesgue density, then $\phi_{\boldsymbol{\theta}}(\mathbf{X})$ is invertible almost surely over $\boldsymbol{\theta}$.

Huang (2003) uses the "proof" by Tamura and Tateishi (1997) to show that from any nontrivial intervals one can choose $\boldsymbol{W}^{(0)}, \boldsymbol{b}^{(0)}$ such that $\phi_{\boldsymbol{\theta}}(\boldsymbol{X})$ is invertible, setting all rows of $\boldsymbol{W}^{(0)}$ to be equal. He then concludes without further reasoning that $\phi_{\boldsymbol{\theta}}(\boldsymbol{X})$ must then be invertible almost surely over $\boldsymbol{\theta}$. This major unexplained step cannot be fixed by a continuity-based argument since all $b_i^{(0)}$ were chosen from the same interval and similarly, all rows of $\boldsymbol{W}^{(0)}$ were chosen from the same interval. Since the sigmoid function is analytic, it would however be possible to prove this step using the multivariate identity theorem for analytic functions, Lemma H.3, in a fashion similar to the proof of $(d) \Rightarrow (a)$ in Proposition 6. The approach pursued in Huang (2003) thus introduces an additional problem on top of the problem of Tamura and Tateishi (1997) although this additional problem is in principle fixable.

A similar strategy is reused in the next claim issued in a particularly popular paper:

Claim 4 (Huang et al. (2006), Theorem 2.1). Claim 3 holds for all C^{∞} activation functions σ .

Not only does the "proof" in Huang et al. (2006) inherit the problems from the previous "proofs", but now the result is obviously false as well: For $\sigma \equiv 0$, the matrix $\phi_{\theta}(X)$ can never be invertible, and for $\sigma = \mathrm{id}$, it

is also easy to find counterexamples. Moreover, it is not sufficient to exclude (low-order) polynomials σ : For example, the well-known construction (e.g. Remark 3.4 (d) in Chapter V.3 in Amann and Escher, 2005)

$$\sigma(x) := \begin{cases} 0 & , x \le 0 \\ e^{-1/x} & , x > 0 \end{cases}$$

yields a C^{∞} function σ that is zero on $(-\infty,0]$ but not a polynomial. For this function, it is not hard to see that $\phi_{\theta}(X)$ would be singular with nonzero probability since there is a chance that $W^{(0)}x + b^{(0)}$ contains only negative components.

Despite these evident problems and the paper's popularity, Claim 4 is restated years later as Theorem 1 in a survey paper by the same author (Huang et al., 2015). In his Theorem 1, Guo (2018) attempts to disprove Claim 4. However, this "disproof" is also invalid: For certain saturating activation functions like tanh, Guo (2018) lets $\theta \to \infty$ in a certain fashion, which causes $\phi_{\theta}(X)$ to converge to a singular matrix. The problem with this approach is that just because the limiting matrix is singular, the matrices for finite θ do not need to be singular. However, this limiting behavior might at least explain the empirical results of Henriquez and Ruz (2017), which find in a certain setting with sigmoid activation that numerically, $\phi_{\theta}(X)$ is usually not a full-rank matrix. In contrast, Widrow et al. (2013) numerically reach the opposite conclusion. This is not a contradiction, considering that very small eigenvalues of $\phi_{\theta}(X)$ may be numerically rounded to zero, and the probability of having such small eigenvalues depends on the chosen distributions of x and θ .

In conclusion, there are multiple flawed attempts to prove or disprove the full-rank property for $\phi_{\theta}(X)$ for various single-layer random networks. Our Theorem 10 resolves these problems by providing an affirmative proof that is substantially different from these previous attempts. Moreover, it also applies to deeper networks. As argued above, it is not possible to replace the assumption that σ is analytic with $\sigma \in C^{\infty}$ and as shown in Lemma H.4, it is in general not possible to weaken the assumption that σ must not be a polynomial with less than p nonzero coefficients.

Proofs for Section 4

In this section, we prove our main theorem and corollary from Section 4. Recall from Definition 2 that if $\mathbb{E}\|z\|_2^2 < \infty$, we can define the second moment matrix

$$oldsymbol{\Sigma}\coloneqq \mathbb{E}_{oldsymbol{z}\sim P_Z}\left[oldsymbol{z}oldsymbol{z}^{ op}
ight]\in \mathbb{R}^{p imes p}\;,$$

and if Σ is invertible, we can also define the "whitened" data matrix $W \coloneqq Z\Sigma^{-1/2}$, whose rows $w_i = \Sigma^{-1/2}$ satisfy $\mathbb{E} \boldsymbol{w}_i \boldsymbol{w}_i^{\top} = \boldsymbol{I}_p$.

Theorem 3 (Main result). Let $n, p \ge 1$. Assume that P and ϕ satisfy:

- (INT) $\mathbb{E}y^2 < \infty$ and hence $R_P(f_P^*) < \infty$,
- (NOI) $\operatorname{Var}(y|z) \geq \sigma^2$ almost surely over z,
- (MOM) $\mathbb{E}\|\mathbf{z}\|_2^2 < \infty$, i.e. Σ exists and is finite,

(COV) Σ is invertible, (FRK) $Z \in \mathbb{R}^{n \times p}$ almost surely has full rank, i.e. rank $Z = \min\{n, p\}$. Then, for the ridgeless linear regression estimator $f_{Z,y}(z) = z^{\top}Z^{+}y$, the following holds:

$$\begin{split} & \textit{If } p \geq n, \qquad \mathcal{E}_{\text{Noise}} \overset{(*)}{\geq} \sigma^2 \mathbb{E}_{\boldsymbol{Z}} \operatorname{tr}((\boldsymbol{Z}^+)^\top \boldsymbol{\Sigma} \boldsymbol{Z}^+) \overset{(**)}{\geq} \sigma^2 \mathbb{E}_{\boldsymbol{Z}} \operatorname{tr}((\boldsymbol{W} \boldsymbol{W}^\top)^{-1}) \geq \sigma^2 \frac{n}{p+1-n} \;. \\ & \textit{If } p \leq n, \qquad \mathcal{E}_{\text{Noise}} \overset{(*)}{\geq} \sigma^2 \mathbb{E}_{\boldsymbol{Z}} \operatorname{tr}((\boldsymbol{Z}^+)^\top \boldsymbol{\Sigma} \boldsymbol{Z}^+) \overset{(***)}{=} \sigma^2 \mathbb{E}_{\boldsymbol{Z}} \operatorname{tr}((\boldsymbol{W}^\top \boldsymbol{W})^{-1}) \geq \sigma^2 \frac{p}{n} \;. \end{split}$$

Here, the matrix inverses exist almost surely in the considered cases. Moreover, we have:

- If (NOI) holds with equality, then (*) holds with equality.
- If n = p or $\Sigma = \lambda I_p$ for some $\lambda > 0$, then (**) holds with equality.

Proof. By (FRK), we only consider the case where Z has full rank. For further details on some matrix computations, we refer to Appendix B.

Step 1: Preparation. Since the pairs $(z_1, y_1), \ldots, (z_n, y_n)$ are independent, we have the conditional covariance matrix

$$\operatorname{Cov}(\boldsymbol{y}|\boldsymbol{Z}) = egin{pmatrix} \operatorname{Var}(y_1|\boldsymbol{z}_1) & & & \\ & \ddots & & \\ & & \operatorname{Var}(y_n|\boldsymbol{z}_n) \end{pmatrix} \overset{(*)}{\succeq} \sigma^2 \boldsymbol{I}_n$$

with equality in (*) if (NOI) holds with equality. Therefore,

$$egin{aligned} \mathcal{E}_{ ext{Noise}} & \stackrel{ ext{def}}{=} \mathbb{E}_{oldsymbol{Z}, oldsymbol{y}, oldsymbol{ heta}, oldsymbol{z}} \left(f_{oldsymbol{Z}, oldsymbol{y}, oldsymbol{ heta}}(oldsymbol{z}) - \mathbb{E}_{oldsymbol{y} | oldsymbol{Z}} f_{oldsymbol{Z}, oldsymbol{y}, oldsymbol{ heta}}(oldsymbol{z})
ight)^2 \ &= \mathbb{E}_{oldsymbol{Z}, oldsymbol{y}, oldsymbol{z}} \left(oldsymbol{z}^{ op} oldsymbol{Z}^+ oldsymbol{y} - \mathbb{E}_{oldsymbol{y} | oldsymbol{Z}} oldsymbol{z}^+ oldsymbol{Z}^+ oldsymbol{y}
ight)^2 \end{aligned}$$

$$= \mathbb{E}_{\boldsymbol{Z},\boldsymbol{z}} \mathbb{E}_{\boldsymbol{y}|\boldsymbol{Z}} \boldsymbol{z}^{\top} \boldsymbol{Z}^{+} (\boldsymbol{y} - \mathbb{E}_{\boldsymbol{y}|\boldsymbol{Z}} \boldsymbol{y}) (\boldsymbol{y} - \mathbb{E}_{\boldsymbol{y}|\boldsymbol{Z}} \boldsymbol{y})^{\top} (\boldsymbol{Z}^{+})^{\top} \boldsymbol{z}$$

$$= \mathbb{E}_{\boldsymbol{Z},\boldsymbol{z}} \boldsymbol{z}^{\top} \boldsymbol{Z}^{+} \operatorname{Cov}(\boldsymbol{y}|\boldsymbol{Z}) (\boldsymbol{Z}^{+})^{\top} \boldsymbol{z}$$

$$\stackrel{(*)}{\geq} \sigma^{2} \mathbb{E}_{\boldsymbol{Z},\boldsymbol{z}} \boldsymbol{z}^{\top} \boldsymbol{Z}^{+} (\boldsymbol{Z}^{+})^{\top} \boldsymbol{z}$$

$$= \sigma^{2} \mathbb{E}_{\boldsymbol{Z},\boldsymbol{z}} \operatorname{tr}((\boldsymbol{Z}^{+})^{\top} \boldsymbol{z} \boldsymbol{z}^{\top} \boldsymbol{Z}^{+})$$

$$= \sigma^{2} \mathbb{E}_{\boldsymbol{Z}} \operatorname{tr}((\boldsymbol{Z}^{+})^{\top} \boldsymbol{\Sigma} (\boldsymbol{Z}^{+})^{\top}).$$

Step 2.1: Reformulation, underparameterized case. In the case $p \leq n$, we have $\mathbf{Z}^+ = (\mathbf{Z}^\top \mathbf{Z})^{-1} \mathbf{Z}^\top$ thanks to (FRK) and thus

$$\operatorname{tr}((\boldsymbol{Z}^+)^{\top}\boldsymbol{\Sigma}\boldsymbol{Z}^+) = \operatorname{tr}(\boldsymbol{\Sigma}^{1/2}\boldsymbol{Z}^+(\boldsymbol{Z}^+)^{\top}\boldsymbol{\Sigma}^{1/2}) = \operatorname{tr}(\boldsymbol{\Sigma}^{1/2}(\boldsymbol{Z}^{\top}\boldsymbol{Z})^{-1}\boldsymbol{\Sigma}^{1/2}) = \operatorname{tr}((\boldsymbol{W}^{\top}\boldsymbol{W})^{-1}) \ .$$

Step 2.2: Reformulation, overparameterized case. In the case $p \ge n$, we have $\mathbf{Z}^+ = \mathbf{Z}^\top (\mathbf{Z}\mathbf{Z}^\top)^{-1}$ thanks to (FRK). For $\mathbf{\Sigma} = \lambda \mathbf{I}_p$, we can show $\operatorname{tr}((\mathbf{Z}^+)^\top \mathbf{\Sigma} \mathbf{Z}^+) = \operatorname{tr}((\mathbf{W}\mathbf{W}^\top)^{-1})$ similar to Step 2.1. For general $\mathbf{\Sigma}$, we can obtain a lower bound by "removing a projection": First, let

$$oldsymbol{S} \coloneqq (oldsymbol{Z}^+)^ op oldsymbol{\Sigma} oldsymbol{Z}^+ = (oldsymbol{Z} oldsymbol{Z}^ op)^{-1} oldsymbol{Z} oldsymbol{\Sigma} oldsymbol{Z}^ op (oldsymbol{Z} oldsymbol{Z}^ op)^{-1} \ .$$

Now, since Z and Σ have full rank, we can compute

$$\boldsymbol{S}^{-1} = \boldsymbol{Z}\boldsymbol{Z}^\top (\boldsymbol{Z}\boldsymbol{\Sigma}\boldsymbol{Z}^\top)^{-1}\boldsymbol{Z}\boldsymbol{Z}^\top = \boldsymbol{W}\boldsymbol{A}(\boldsymbol{A}^\top\boldsymbol{A})^{-1}\boldsymbol{A}^\top\boldsymbol{W}^\top \ .$$

Since $A(A^{\top}A)^{-1}A^{\top}$ is the orthogonal projection onto the column space of A, we have $S^{-1} \leq WW^{\top}$ and hence $\lambda_i(S^{-1}) \leq \lambda_i(WW^{\top})$ by the Courant-Fischer-Weyl theorem. This yields

$$\operatorname{tr}((\boldsymbol{Z}^{+})^{\top}\boldsymbol{\Sigma}\boldsymbol{Z}^{+}) = \operatorname{tr}(\boldsymbol{S}) = \sum_{i=1}^{n} \lambda_{n+1-i}(\boldsymbol{S}) = \sum_{i=1}^{n} \frac{1}{\lambda_{i}(\boldsymbol{S}^{-1})}$$
$$\geq \sum_{i=1}^{n} \frac{1}{\lambda_{i}(\boldsymbol{W}\boldsymbol{W}^{\top})} = \sum_{i=1}^{n} \lambda_{n+1-i}((\boldsymbol{W}\boldsymbol{W}^{\top})^{-1}) = \operatorname{tr}((\boldsymbol{W}\boldsymbol{W}^{\top})^{-1}).$$

For n = p, $\mathbf{A}(\mathbf{A}^{\top}\mathbf{A})^{-1}\mathbf{A}^{\top}$ projects onto a p-dimensional space and is therefore the identity matrix, yielding equality.

Step 3.0: Random matrix bound, p = 1 or n = 1. If $n \ge p = 1$, $w_i = w_i$ is a scalar and we have

$$\mathbb{E}\operatorname{tr}((\boldsymbol{W}^{\top}\boldsymbol{W})^{-1}) = \mathbb{E}\frac{1}{\boldsymbol{W}^{\top}\boldsymbol{W}} = \mathbb{E}\frac{1}{\sum_{i=1}^{n}w_{i}^{2}} \geq \frac{1}{\mathbb{E}\sum_{i=1}^{n}w_{i}^{2}} = \frac{1}{\sum_{i=1}^{n}\operatorname{tr}(\mathbb{E}w_{i}w_{i}^{\top})} = \frac{1}{n} = \frac{p}{n}$$

by Jensen's inequality. Similarly, for $p \ge n = 1$, we obtain

$$\mathbb{E}\operatorname{tr}((\boldsymbol{W}\boldsymbol{W}^{\top})^{-1}) = \mathbb{E}\frac{1}{\boldsymbol{w}_{1}^{\top}\boldsymbol{w}_{1}} \geq \frac{1}{\mathbb{E}\boldsymbol{w}_{1}^{\top}\boldsymbol{w}_{1}} = \frac{1}{\operatorname{tr}(\mathbb{E}\boldsymbol{w}_{1}\boldsymbol{w}_{1}^{\top})} = \frac{1}{p} = \frac{n}{p+1-n} \ .$$

Step 3.1: Random matrix bound, overparameterized case. We first consider the overparameterized case $p \ge n \ge 2$ and block-decompose

$$oldsymbol{W} \eqqcolon egin{pmatrix} oldsymbol{w}_1^{ op} \ oldsymbol{W} = \vdots egin{pmatrix} oldsymbol{w}_1^{ op} \ oldsymbol{W} = egin{pmatrix} oldsymbol{w}_1^{ op} oldsymbol{w}_1 & oldsymbol{w}_1^{ op} oldsymbol{W}_2^{ op} \ oldsymbol{W}_2 oldsymbol{w}_1 & oldsymbol{w}_2^{ op} oldsymbol{W}_2^{ op} \end{pmatrix} \,.$$

Since \boldsymbol{Z} has full rank, \boldsymbol{W} has full rank. Because of $n \leq p$, it follows that $\boldsymbol{W} \boldsymbol{W}^{\top} \succ 0$. Therefore,

$$\left((\boldsymbol{W} \boldsymbol{W}^\top)^{-1} \right)_{11} = \left(\boldsymbol{w}_1^\top \boldsymbol{w}_1 - \boldsymbol{w}_1^\top \boldsymbol{W}_2^\top (\boldsymbol{W}_2 \boldsymbol{W}_2^\top)^{-1} \boldsymbol{W}_2 \boldsymbol{w}_1 \right)^{-1} = \left(\boldsymbol{w}_1^\top (\boldsymbol{I}_p - \boldsymbol{P}_2) \boldsymbol{w}_1 \right)^{-1} \; ,$$

where

$$oldsymbol{P}_2\coloneqq oldsymbol{W}_2^ op \left(oldsymbol{W}_2oldsymbol{W}_2^ op
ight)^{-1}oldsymbol{W}_2\in\mathbb{R}^{p imes p}$$

is the orthogonal projection onto the column space of \boldsymbol{W}_2^{\top} . Thus, \boldsymbol{P}_2 has the eigenvalues 1 with multiplicity n-1 and 0 with multiplicity p-(n-1), which yields $\operatorname{tr}(\boldsymbol{P}_2)=n-1$. Since the \boldsymbol{z}_i are stochastically independent, \boldsymbol{w}_1 and \boldsymbol{W}_2 are also stochastically independent and we obtain

$$\mathbb{E}\boldsymbol{w}_{1}^{\top}(\boldsymbol{I}_{p}-\boldsymbol{P}_{2})\boldsymbol{w}_{1}=\mathbb{E}\operatorname{tr}((\boldsymbol{I}_{p}-\boldsymbol{P}_{2})(\mathbb{E}_{\boldsymbol{w}_{1}}\boldsymbol{w}_{1}\boldsymbol{w}_{1}^{\top}))=\mathbb{E}\operatorname{tr}(\boldsymbol{I}_{p}-\boldsymbol{P}_{2})=p+1-n\;.$$

Using Jensen's inequality with the convex function $(0,\infty) \to (0,\infty), x \mapsto 1/x$, we thus find that

$$\mathbb{E}\left((\boldsymbol{W}\boldsymbol{W}^{\top})^{-1}\right)_{11} = \mathbb{E}\left(\boldsymbol{w}_{1}^{\top}(\boldsymbol{I}_{p} - \boldsymbol{P}_{2})\boldsymbol{w}_{1}\right)^{-1} \geq \frac{1}{\mathbb{E}\boldsymbol{w}_{1}^{\top}(\boldsymbol{I}_{p} - \boldsymbol{P}_{2})\boldsymbol{w}_{1}} = \frac{1}{p+1-n}$$

Since $\operatorname{tr}((\boldsymbol{W}\boldsymbol{W}^{\top})^{-1}) = \sum_{i=1}^{n} ((\boldsymbol{W}\boldsymbol{W}^{\top})^{-1})_{ii}$ and all diagonal entries can be treated in the same fashion (e.g. via permutation of the \boldsymbol{w}_i), it follows that

$$\mathbb{E}\operatorname{tr}((\boldsymbol{W}\boldsymbol{W}^{\top})^{-1}) \geq \frac{n}{p+1-n} .$$

Step 3.2: Random matrix bound, underparameterized case. In the underparameterized case $n \ge p \ge 2$, we similarly block-decompose

$$oldsymbol{W} = egin{pmatrix} oldsymbol{W}_{:,1} & oldsymbol{W}_{:,2:p} \end{pmatrix} \in \mathbb{R}^{n imes (1+(p-1))} \quad \Rightarrow \quad oldsymbol{W}^ op oldsymbol{W} = egin{pmatrix} oldsymbol{W}_{:,1}^ op oldsymbol{W}_{:,1} & oldsymbol{W}_{:,1}^ op oldsymbol{W}_{:,2:p} oldsymbol{W}_{:,2:p} \end{pmatrix} \,.$$

Again using the same Schur complement argument, we obtain

$$((\boldsymbol{W}^{\top}\boldsymbol{W})^{-1})_{11} = \left(\boldsymbol{W}_{:,1}^{\top}\boldsymbol{W}_{:,1} - \boldsymbol{W}_{:,1}^{\top}\boldsymbol{W}_{:,2:p} \left(\boldsymbol{W}_{:,2:p}^{\top}\boldsymbol{W}_{:,2:p}\right)^{-1} \boldsymbol{W}_{:,2:p}^{\top}\boldsymbol{W}_{:,1}\right)^{-1} \\ \geq \left(\boldsymbol{W}_{:,1}^{\top}\boldsymbol{W}_{:,1}\right)^{-1}.$$

Moreover, since

$$\mathbb{E} \boldsymbol{W}_{:,1}^{\top} \boldsymbol{W}_{:,1} = \sum_{i=1}^{n} \mathbb{E}(W_{i,1})^{2} = \sum_{i=1}^{n} (\Sigma_{11})^{2} = n,$$

we can again use Jensen (and again treat all diagonal entries in the same fashion) to obtain

$$\mathbb{E}\operatorname{tr}\left((\boldsymbol{W}^{\top}\boldsymbol{W})^{-1}\right) = \sum_{i=1}^{p} \mathbb{E}((\boldsymbol{W}^{\top}\boldsymbol{W})^{-1})_{ii} \ge \sum_{i=1}^{p} \frac{1}{\mathbb{E}\boldsymbol{W}_{:,i}^{\top}\boldsymbol{W}_{:,i}} = \frac{p}{n}.$$

Note that it is not possible to analyze Step 3.2 like Step 3.1 since $W_{:,1}$ and $W_{:,2:p}$ are not stochastically independent.

Corollary 4 (Random features). Let $\theta \sim P_{\Theta}$ be a random variable such that $\phi_{\theta} : \mathbb{R}^d \to \mathbb{R}^p$ is a random feature map. Consider the random features regression estimator $f_{X,y,\theta}(x) = z_{\theta}^{\top} Z_{\theta}^{+} y$ with $z_{\theta} := \phi_{\theta}(x)$ and $Z_{\theta} := \phi_{\theta}(X)$. If for P_{Θ} -almost all θ_{const} , the assumptions of Theorem 3 are satisfied for $z = z_{\theta_{\text{const}}}$ and $Z = Z_{\theta_{\text{const}}}$ (with the corresponding matrix $\Sigma = \Sigma_{\theta_{\text{const}}}$), then

$$\mathcal{E}_{\text{Noise}} \ge \begin{cases} \sigma^2 \frac{n}{p+1-n} & \text{if } p \ge n, \\ \sigma^2 \frac{p}{n} & \text{if } p \le n. \end{cases}$$

Proof. First, let $p \leq n$. Since θ is independent from X, x, y,

$$\begin{split} \mathcal{E}_{\text{Noise}} &= \mathbb{E}_{\boldsymbol{X},\boldsymbol{y},\boldsymbol{\theta},\boldsymbol{x}} \left(\boldsymbol{z}_{\boldsymbol{\theta}}^{\top} \boldsymbol{Z}_{\boldsymbol{\theta}}^{+} \boldsymbol{y} - \mathbb{E}_{\boldsymbol{y}|\boldsymbol{X}} \boldsymbol{z}_{\boldsymbol{\theta}}^{\top} \boldsymbol{Z}_{\boldsymbol{\theta}}^{+} \boldsymbol{y} \right)^{2} \\ &= \mathbb{E}_{\boldsymbol{\theta}} \left[\mathbb{E}_{\boldsymbol{X},\boldsymbol{y},\boldsymbol{x}} \left(\boldsymbol{z}_{\boldsymbol{\theta}}^{\top} \boldsymbol{Z}_{\boldsymbol{\theta}}^{+} \boldsymbol{y} - \mathbb{E}_{\boldsymbol{y}|\boldsymbol{X}} \boldsymbol{z}_{\boldsymbol{\theta}}^{\top} \boldsymbol{Z}_{\boldsymbol{\theta}}^{+} \boldsymbol{y} \right)^{2} \right] \overset{\text{Theorem 3}}{\geq} \mathbb{E}_{\boldsymbol{\theta}} \sigma^{2} \frac{p}{n} = \sigma^{2} \frac{p}{n} \; . \end{split}$$

The case $p \ge n$ can be treated analogously.

G Discussion of the Main Theorem

Remark G.1 (Dependence on Σ). Hastie et al. (2019) discuss that Σ only influences the expected excess risk in the overparameterized regime. In the following, we will illustrate that Theorem 3 even implies that in the overparameterized case, $\Sigma = \lambda I_d$ yields the lowest $\mathcal{E}_{\text{Noise}}$. This fact is also discussed in Muthukumar et al. (2020) in a slightly different setting. Note that since P_X is unknown in general, Σ is also unknown in general.

Assume that (NOI) holds with equality such that we have $\mathcal{E}_{\text{Noise}} = \sigma^2 \mathbb{E}_{\mathbf{Z}} \operatorname{tr}((\mathbf{Z}^+)^\top \Sigma \mathbf{Z}^+)$ by Theorem 3. Suppose that we perform linear regression on the whitened data $\tilde{\mathbf{z}} := \Sigma^{-1/2} \mathbf{z}$. Then,

$$egin{aligned} ilde{m{Z}} &= m{Z} m{\Sigma}^{-1/2} = m{W} \;, \ ilde{m{\Sigma}} &= \mathbb{E}_{ ilde{m{z}}} ilde{m{z}} ilde{m{z}}^{ op} = m{\Sigma}^{-1/2} \left[\mathbb{E}_{m{z}} m{z} m{z}^{ op}
ight] m{\Sigma}^{-1/2} = m{I}_p \;, \ ilde{m{W}} &= ilde{m{Z}} ilde{m{\Sigma}}^{-1/2} = ilde{m{Z}} = m{W} \;. \end{aligned}$$

In the underparameterized case $p \leq n$, we then obtain

$$\mathbb{E}_{\tilde{\boldsymbol{Z}}}\operatorname{tr}((\tilde{\boldsymbol{Z}}^+)^\top \tilde{\boldsymbol{\Sigma}} \tilde{\boldsymbol{Z}}^+) = \mathbb{E}_{\tilde{\boldsymbol{Z}}}\operatorname{tr}((\tilde{\boldsymbol{W}}^\top \tilde{\boldsymbol{W}})^{-1}) = \mathbb{E}_{\boldsymbol{Z}}\operatorname{tr}((\boldsymbol{W}^\top \boldsymbol{W})^{-1}) = \mathbb{E}_{\boldsymbol{Z}}\operatorname{tr}((\boldsymbol{Z}^+)^\top \boldsymbol{\Sigma} \boldsymbol{Z}^+) \;.$$

Therefore, whitening the data does not make a difference if $p \le n$. In contrast, for p > n, we only know

$$\mathbb{E}_{\tilde{\boldsymbol{Z}}}\operatorname{tr}((\tilde{\boldsymbol{Z}}^+)^\top \tilde{\boldsymbol{\Sigma}} \tilde{\boldsymbol{Z}}^+) \stackrel{(**)}{=} \mathbb{E}_{\tilde{\boldsymbol{Z}}}\operatorname{tr}((\tilde{\boldsymbol{W}} \tilde{\boldsymbol{W}}^\top)^{-1}) = \mathbb{E}_{\boldsymbol{Z}}\operatorname{tr}((\boldsymbol{W} \boldsymbol{W}^\top)^{-1}) \stackrel{(**)}{\leq} \mathbb{E}_{\boldsymbol{Z}}\operatorname{tr}((\boldsymbol{Z}^+)^\top \boldsymbol{\Sigma} \boldsymbol{Z}^+)$$

since (**) holds with equality for whitened features. From Step 2.1 in the proof of Theorem 3, it is obvious that (**) in general does not hold with equality. Hence, in the overparameterized case p>n, whitening the features often reduces and never increases $\mathcal{E}_{\mathrm{Noise}}$. Since $\mathcal{E}_{\mathrm{Noise}}$ is just a lower bound for the expected excess risk, whitening does not necessarily reduce the expected excess risk.

This phenomenon also has a different kernel-based interpretation: Under the assumptions (MOM) and (COV), we can choose an ONB $\boldsymbol{u}_1,\ldots,\boldsymbol{u}_p$ of eigenvectors of $\boldsymbol{\Sigma}$ with corresponding eigenvalues $\lambda_1,\ldots,\lambda_p>0$. If $\boldsymbol{z}=\phi(\boldsymbol{x})$ and $k(\boldsymbol{x},\boldsymbol{x}')=\phi(\boldsymbol{x})^\top\phi(\boldsymbol{x}')$, we can write

$$k(\boldsymbol{x}, \boldsymbol{x}') = \phi(\boldsymbol{x})^{\top} \left(\sum_{i=1}^{n} \boldsymbol{u}_{i} \boldsymbol{u}_{i}^{\top} \right) \phi(\boldsymbol{x}') = \sum_{i=1}^{p} \lambda_{i} \psi_{i}(\boldsymbol{x}) \psi_{i}(\boldsymbol{x}') ,$$
 (5)

where the functions $\psi_i: \mathbb{R}^d \to \mathbb{R}, \boldsymbol{x} \mapsto \frac{1}{\sqrt{\lambda_i}} \boldsymbol{u}_i^\top \phi(\boldsymbol{x})$ form an orthonormal system in $L_2(P_X)$:

$$\mathbb{E}_{\boldsymbol{x}}\psi_{i}(\boldsymbol{x})\psi_{j}(\boldsymbol{x}) = \frac{1}{\sqrt{\lambda_{i}\lambda_{j}}}\boldsymbol{u}_{i}^{\top} \left[\mathbb{E}_{\boldsymbol{x}}\phi(\boldsymbol{x})\phi(\boldsymbol{x})^{\top}\right]\boldsymbol{u}_{j} = \frac{1}{\sqrt{\lambda_{i}\lambda_{j}}}\boldsymbol{u}_{i}^{\top}\boldsymbol{\Sigma}\boldsymbol{u}_{j} = \frac{\lambda_{j}}{\sqrt{\lambda_{i}\lambda_{j}}}\boldsymbol{u}_{i}^{\top}\boldsymbol{u}_{j} = \delta_{ij}.$$
 (6)

Therefore, Eq. (5) is a Mercer representation of k and the eigenvalues λ_i of Σ are also the eigenvalues of the integral operator $T_k: L_2(P_X) \to L_2(P_X)$ associated with k:

$$(T_k f)(\boldsymbol{x}) \coloneqq \int k(\boldsymbol{x}, \boldsymbol{x}') f(\boldsymbol{x}') \, \mathrm{d}P_X(\boldsymbol{x}') = \sum_{i=1}^n \lambda_i \langle \psi_i, f \rangle_{L_2(P_X)} \psi_i(\boldsymbol{x}) .$$

We can define a kernel \tilde{k} with flattened eigenspectrum via

$$ilde{k}(oldsymbol{x},oldsymbol{x}')\coloneqq\sum_{i=1}^p\psi_i(oldsymbol{x})\psi_i(oldsymbol{x}')\ .$$

Its feature map $\boldsymbol{x}\mapsto (\psi_i(\boldsymbol{x}))_{i\in[n]}$ by Eq. (6) satisfies $\boldsymbol{\Sigma}=\boldsymbol{I}_p$. By the above discussion, $\mathcal{E}_{\mathrm{Noise}}(\tilde{k})\leq \mathcal{E}_{\mathrm{Noise}}(k)$. However, this needs to be taken with caution: Assume for simplicity that for independent $\boldsymbol{x},\tilde{\boldsymbol{x}}$, the feature map ϕ yields $\phi(\boldsymbol{x}),\phi(\tilde{\boldsymbol{x}})\sim\mathcal{N}(0,\frac{1}{p}\boldsymbol{I}_p)$. Then, $k(\boldsymbol{x},\boldsymbol{x})=1$ but $\mathbb{E}k(\boldsymbol{x},\tilde{\boldsymbol{x}})=0$ and $\mathrm{Var}\,k(\boldsymbol{x},\tilde{\boldsymbol{x}})=\frac{1}{p^2}\sum_{i=1}^p\mathbb{E}_{u,v\sim\mathcal{N}(0,1)}u^2v^2=\frac{1}{p}$. In this sense, for $p\to\infty$, k converges to the Dirac kernel $k(\boldsymbol{x},\tilde{\boldsymbol{x}})=\delta_{\boldsymbol{x},\tilde{\boldsymbol{x}}}$, which satisfies $\mathcal{E}_{\mathrm{Noise}}=0$ but provides bad interpolation performance if $f_P^*\not\equiv 0$.

The next lemma and its proof are an adaptation of Lemma 4.14 in Bordenave and Chafaï (2012).

Lemma G.2. For $i \in [n]$, let $W_{-i} := \operatorname{Span}\{w_j \mid j \in [n] \setminus \{i\}\}$. Then, under the assumptions of Theorem 3, in the overparameterized case $p \geq n$,

$$\operatorname{tr}((\boldsymbol{W}\boldsymbol{W}^{\top})^{-1}) = \sum_{i=1}^{n} \operatorname{dist}(\boldsymbol{w}_{i}, \mathcal{W}_{-i})^{-2}.$$
 (7)

Proof. The case n=1 is trivial, hence let $n \geq 2$. In Step 3.1 in the proof of Theorem 3, since P_2 is the orthogonal projection onto W_{-1} , we have

$$oldsymbol{w}_1^{ op}(oldsymbol{I}_p - oldsymbol{P}_2)oldsymbol{w}_1 = \|oldsymbol{w}_1\|_2^2 - \|oldsymbol{P}_2oldsymbol{w}_1\|_2^2 \overset{ ext{Pythagoras}}{=} \operatorname{dist}(oldsymbol{w}_1, \mathcal{W}_{-1})^2 \,,$$

where $\operatorname{dist}(\boldsymbol{w}_1, \mathcal{W}_{-1})$ is the Euclidean distance between \boldsymbol{w}_1 and \mathcal{W}_{-1} .

Remark G.3 (Is $\mathcal{U}(\mathbb{S}^{p-1})$ optimal?). From (*) in Theorem 3 it is clear that the best possible lower bound for $\mathcal{E}_{\text{Noise}}$ under the assumptions of Theorem 3 given $n, p \geq 1$ is

$$\mathcal{E}_{\text{Noise}} \ge \sigma^2 \inf_{\text{Distribution } P_Z \text{ on } \mathbb{R}^P \text{ satisfying (MOM), (COV), (FRK)}} \mathbb{E}_{\boldsymbol{Z} \sim P_Z^n} \operatorname{tr}((\boldsymbol{Z}^+)^\top \boldsymbol{\Sigma} \boldsymbol{Z}^+) . \tag{8}$$

Here, we want to discuss the hypothesis that the infimum in Eq. (8) is achieved (for example) by $P_Z = \mathcal{U}(\mathbb{S}^{p-1})$. Figure 1 shows that we were not able to obtain a lower $\mathcal{E}_{\text{Noise}}$ by optimizing a neural network feature map to minimize $\mathcal{E}_{\text{Noise}}$. In the following, we want to discuss some theoretical evidence as to why this is plausible in the overparameterized case $p \geq n$. Lemma G.2 shows that Step 3.1 of the proof of Theorem 3 has a distance-based interpretation. In this interpretation, Step 3.1 then applies Jensen's inequality to the convex function $(0,\infty) \to (0,\infty), x \mapsto 1/x$ using

$$\mathbb{E}\operatorname{dist}(\boldsymbol{w}_{i}, \mathcal{W}_{-i})^{2} = p + 1 - n. \tag{9}$$

We can use this perspective to gain insights on how distributions P_Z with small $\mathcal{E}_{\mathrm{Noise}}$ in the overparameterized case $p \geq n$ look like. First of all, Remark G.1 suggests that for minimizing $\mathcal{E}_{\mathrm{Noise}}$ in the overparameterized case, Σ should be a multiple of I_p , which is clearly satisfied for $\mathcal{U}(\mathbb{S}^{p-1})$ by Theorem 11. Since the lower bound obtained from (9) is independent of the distribution of W, minimizing $\mathbb{E}\operatorname{tr}((WW^\top)^{-1})$ amounts to minimizing the error made by Jensen's inequality, which essentially amounts to reducing the variance of the random variables $\operatorname{dist}(w_i, \mathcal{W}_{-i})$. We can decompose $\operatorname{dist}(w_i, \mathcal{W}_{-i}) = \|w_i\|_2 \cdot \operatorname{dist}(w_i/\|w_i\|_2, \mathcal{W}_{-i})$, where $\operatorname{dist}(w_i/\|w_i\|_2, \mathcal{W}_{-i})$ only depends on the angular components $w_j/\|w_j\|_2$ for $j \in [n]$. This suggests that for a "good" distribution P_W ,

- the radial component $\| oldsymbol{w}_i \|_2$ should have low variance, and
- the distribution of the angular component $w_i/||w_i||_2$ should not contain "clusters", since clusters would increase the probability of $\operatorname{dist}(w_i, \mathcal{W}_{-i})$ being very small.

Clearly, both points are perfectly achieved for $P_Z = \mathcal{U}(\mathbb{S}^{p-1})$.

 \Box

H Proofs for Section 5

First, we prove a statement about conditional variances.

Lemma H.1. In the setting of Theorem 3, we have

$$Var(y|z) = \mathbb{E}(Var(y|x)|z) + Var(\mathbb{E}(y|x)|z)$$
.

Hence, if $Var(y|x) \ge \sigma^2$ almost surely over x, then $Var(y|z) \ge \sigma^2$ almost surely over z. The converse holds, for example, if ϕ is injective.

Proof. For properties of conditional expectations, we refer to the literature, e.g. Chapter 4.1 in Durrett (2019). Since $z = \phi(x)$ is a function of x, we have $\mathbb{E}[\cdot|z] = \mathbb{E}[\mathbb{E}(\cdot|x)|z]$. Thus,

$$\begin{aligned} \operatorname{Var}(y|\boldsymbol{z}) &= \mathbb{E}\left[\left(y - \mathbb{E}(y|\boldsymbol{z})\right)^{2} \middle| \boldsymbol{z}\right] \\ &= \mathbb{E}\left[\left(\left(y - \mathbb{E}(y|\boldsymbol{x})\right) + \left(\mathbb{E}(y|\boldsymbol{x}) - \mathbb{E}(\mathbb{E}(y|\boldsymbol{x})|\boldsymbol{z})\right)\right)^{2} \middle| \boldsymbol{z}\right] \\ &= \mathbb{E}\left[\mathbb{E}\left(\left(y - \mathbb{E}(y|\boldsymbol{x})\right)^{2} \middle| \boldsymbol{x}\right) \middle| \boldsymbol{z}\right] \\ &+ \mathbb{E}\left[\mathbb{E}\left(\left(y - \mathbb{E}(y|\boldsymbol{x})\right)\left(\mathbb{E}(y|\boldsymbol{x}) - \mathbb{E}(\mathbb{E}(y|\boldsymbol{x})|\boldsymbol{z})\right) \middle| \boldsymbol{x}\right) \middle| \boldsymbol{z}\right] \\ &+ \mathbb{E}\left[\mathbb{E}\left(\left(\mathbb{E}(y|\boldsymbol{x}) - \mathbb{E}(\mathbb{E}(y|\boldsymbol{x})|\boldsymbol{z})\right)^{2} \middle| \boldsymbol{x}\right) \middle| \boldsymbol{z}\right] \end{aligned}$$

For the first term, we have $\mathbb{E}\left((y - \mathbb{E}(y|x))^2|x\right) = \operatorname{Var}(y|x)$ by definition. The second term is zero: Since $\mathbb{E}(y|x) - \mathbb{E}(\mathbb{E}(y|x)|z)$ is already a function of x, we have

$$\mathbb{E}\left((y - \mathbb{E}(y|\boldsymbol{x}))(\mathbb{E}(y|\boldsymbol{x}) - \mathbb{E}(\mathbb{E}(y|\boldsymbol{x})|\boldsymbol{z}))|\boldsymbol{x}\right) = \mathbb{E}\left((y - \mathbb{E}(y|\boldsymbol{x}))|\boldsymbol{x}\right)(\mathbb{E}(y|\boldsymbol{x}) - \mathbb{E}(\mathbb{E}(y|\boldsymbol{x})|\boldsymbol{z}))$$

$$= (\mathbb{E}(y|\boldsymbol{x}) - \mathbb{E}(y|\boldsymbol{x}))(\mathbb{E}(y|\boldsymbol{x}) - \mathbb{E}(\mathbb{E}(y|\boldsymbol{x})|\boldsymbol{z}))$$

$$= 0.$$

Finally, the third term is by definition equal to $Var(\mathbb{E}(y|x)|z)$. Therefore,

$$\operatorname{Var}(y|z) = \mathbb{E}(\operatorname{Var}(y|x)|z) + \operatorname{Var}(\mathbb{E}(y|x)|z)$$
.

If ϕ is injective, then x is also a function of z and we obtain Var(y|z) = Var(y|x).

Our main ingredient for analyzing analytic activation functions will be the univariate and multivariate identity

Theorem H.2 (Identity theorem for univariate real analytic functions). Let $f : \mathbb{R} \to \mathbb{R}$ be analytic. If the set $\mathcal{N}(f) := \{z \in \mathbb{R} \mid f(z) = 0\}$ has an accumulation point, i.e. a point z such that $\mathcal{N}(f) \cap ((z - \varepsilon, z + \varepsilon) \setminus \{z\})$ is nonempty for all $\varepsilon > 0$, then $f \equiv 0$.

The following multivariate version of Theorem H.2 is briefly mentioned at the beginning of Section 4.1 in Krantz and Parks (2002).

Lemma H.3 (Multivariate version of the identity theorem). Let $f : \mathbb{R}^d \to \mathbb{R}$ be analytic. If $\mathcal{N}(f) \coloneqq \{x \in \mathbb{R}^d \mid f(x) = 0\}$ is not a (Lebesgue-) null set, then $f \equiv 0$.

Proof. Let λ^d be the Lebesgue measure on \mathbb{R}^d and let $\lambda := \lambda^1$. We prove the statement by induction on $d \geq 1$. For d = 1, if $\lambda(\mathcal{N}(f)) > 0$, then there exists a finite interval [a,b] with $\lambda(\mathcal{N}(f) \cap [a,b]) > 0$. Then, $\mathcal{N}(f) \cap [a,b]$ is uncountable and hence $\mathcal{N}(f)$ has an accumulation point in [a,b]. By Theorem H.2, $f \equiv 0$.

Now, let the statement hold for $d-1 \geq 1$ and assume $\lambda(\mathcal{N}(f)) > 0$. For $a \in \mathbb{R}$, define the functions $f_a : \mathbb{R}^{d-1} \to \mathbb{R}$, $f_a(x) = f(a, x)$. Then,

$$0 < \lambda(\mathcal{N}(f)) = \int_{\mathbb{R}^p} \mathbb{1}_{\mathcal{N}(f)} d\lambda^p = \int_{\mathbb{R}} \int_{\mathbb{R}^{p-1}} \mathbb{1}_{\mathcal{N}(f)}(a, \boldsymbol{x}) d\lambda^{p-1}(\boldsymbol{x}) d\lambda(a)$$
$$= \int_{\mathbb{R}} \lambda^{p-1}(\mathcal{N}(f_a)) da.$$

It follows that the set $U:=\{x\in\mathbb{R}\mid\lambda^{p-1}(\mathcal{N}(f_x))>0\}$ satisfies $\lambda(U)>0$. By induction, for all $x\in U$, we have $f_x\equiv 0$. Then, for all $\boldsymbol{x}\in\mathbb{R}^{d-1}$, we can conclude that the function $f_{\boldsymbol{x}}:\mathbb{R}\to\mathbb{R}, a\mapsto f(a,\boldsymbol{x})$ satisfies $\mathcal{N}(f_{\boldsymbol{x}})\supseteq U$ and therefore $\lambda(\mathcal{N}(f_{\boldsymbol{x}}))\geq\lambda(U)>0$. Using the case d=1 again, it follows that $f_{\boldsymbol{x}}\equiv 0$ and therefore $f(a,\boldsymbol{x})=0$ for all $a\in\mathbb{R}$ and $\boldsymbol{x}\in\mathbb{R}^{d-1}$.

Proposition 6 (Characterization of (COV) and (FRK)). *Consider the setting of Theorem 3 and let* FRK(n) *be the statement that (FRK) holds for n. Then,*

(i) Let $n \ge 1$. Then, FRK(n) iff $P(z \in U) = 0$ for all linear subspaces $U \subseteq \mathbb{R}^p$ of dimension $\min\{n, p\} - 1$. (ii) Let (MOM) hold. Then, (COV) holds iff $P(z \in U) < 1$ for all linear subspaces $U \subseteq \mathbb{R}^p$ of dimension

(a) Let (MOM) hold. Then, (COV) holds iff $F(z \in U) < 1$ for an inear subspaces $U \subseteq \mathbb{R}^n$ of almension p-1.

Assuming that (MOM) holds such that (COV) is well-defined, consider the following statements:

- (a) FRK(p) holds.
- (b) FRK(n) holds for all $n \ge 1$.
- (c) (COV) holds.
- (d) There exists a fixed deterministic matrix $\mathbf{X}_{\text{const}} \in \mathbb{R}^{p \times d}$ such that $\det(\phi(\mathbf{X}_{\text{const}})) \neq 0$.

We have $(a) \Leftrightarrow (b) \Rightarrow (c) \Rightarrow (d)$. Furthermore, if $\mathbf{x} \in \mathbb{R}^d$ has a Lebesgue density and ϕ is analytic, then (a) - (d) are equivalent.

Proof. Step 1: Prove (i) and (ii).

(i) Denote the n (stochastically independent) rows of \mathbf{Z} by $\mathbf{z}_1, \ldots, \mathbf{z}_n$. First, assume $P(\mathbf{z} \in U) > 0$ for some subspace U of dimension $\min\{n, p\} - 1$. Then,

$$P\left(\operatorname{rank}(\mathbf{Z}) \leq \min\{n, p\} - 1\right) \geq P(\mathbf{z}_1, \dots, \mathbf{z}_n \in U) = \left(P(\mathbf{z} \in U)\right)^n > 0.$$

For the converse, it suffices to consider the case $n \leq p$ since if n > p and if an arbitrary $p \times p$ submatrix of $\mathbf{Z} \in \mathbb{R}^{n \times p}$ almost surely has full rank, then \mathbf{Z} also almost surely has full rank. We prove the statement for $n \leq p$ by induction on n. For n=1, the claim is trivial. Thus, let n>1 and let $\mathbf{z}_1,\ldots,\mathbf{z}_n$ be the (stochastically independent) rows of \mathbf{Z} . Assume $P(\mathbf{z} \in U) = 0$ for all linear subspaces $U \subseteq \mathbb{R}^p$ of dimension n-1. Then, we also have $P(\mathbf{z} \in U) = 0$ for all linear subspaces $U \subseteq \mathbb{R}^p$ of dimension n-2 and by the induction hypothesis, we obtain that $\mathbf{z}_1,\ldots,\mathbf{z}_{n-1}$ are almost surely linearly independent. Hence, almost surely, $\mathbf{z}_1,\ldots,\mathbf{z}_n$ are linearly independent iff $\mathbf{z}_n \notin U_{n-1} := \mathrm{Span}\{\mathbf{z}_1,\ldots,\mathbf{z}_{n-1}\}$. Then, since \mathbf{z}_n and U_{n-1} are stochastically independent,

 $P(\boldsymbol{Z} \in \mathbb{R}^{n \times p} \text{ has full rank}) = P(\boldsymbol{z}_1, \dots, \boldsymbol{z}_n \text{ are linearly independent})$

$$= P(\boldsymbol{z}_n \notin U_{n-1}) = \iint \mathbb{1}_{U_{n-1}^c}(\boldsymbol{z}_n) \, \mathrm{d}P_Z(\boldsymbol{z}_n) \, \mathrm{d}P(U_{n-1})$$
$$= \int P_Z(\boldsymbol{z}_n \notin U_{n-1}) \, \mathrm{d}P(U_{n-1}) = \int 1 \, \mathrm{d}P(U_{n-1}) = 1.$$

(ii) If (COV) does not hold, there exists a vector $0 \neq v \in \mathbb{R}^p$ with $v^{\top} \Sigma v = 0$, hence

$$0 = \boldsymbol{v}^{\top} \left(\mathbb{E} \boldsymbol{z} \boldsymbol{z}^{\top} \right) \boldsymbol{v} = \mathbb{E} (\boldsymbol{v}^{\top} \boldsymbol{z})^2 ,$$

and therefore z is almost surely orthogonal to v. If U is the orthogonal complement of $\mathrm{Span}\{v\}$ in \mathbb{R}^p , then $P(z \in U) = 1$.

For the converse, if there exists a (p-1)-dimensional subspace U with $P(z \in U) = 1$, then we can again take a vector $0 \neq v \in \mathbb{R}^p$ that is orthogonal to U, reverse the above computation and obtain $v^{\top} \Sigma v = 0$, hence (COV) does not hold.

Step 2: (a) \Leftrightarrow (b). The implication (b) \Rightarrow (a) is trivial and the implication (a) \Rightarrow (b) follows immediately from (i).

Step 3: (b) \Rightarrow (c). This also follows from (i) and (ii).

Step 4: (c) \Rightarrow (d). We will prove by induction on n that for all $n \in \{0, \dots, p\}$, there exist $\boldsymbol{x}_1, \dots, \boldsymbol{x}_n \in \mathbb{R}^d$ such that $\phi(\boldsymbol{x}_1), \dots, \phi(\boldsymbol{x}_n)$ are linearly independent. For n=0, the statement is trivial. Now assume that the statement holds for $\boldsymbol{x}_1, \dots, \boldsymbol{x}_{n-1}$, where $0 \leq n-1 \leq p-1$. Since (COV) holds, by (ii) the subspace $U \coloneqq \operatorname{Span}\{\phi(\boldsymbol{x}_1), \dots, \phi(\boldsymbol{x}_{n-1})\}$ satisfies $P(\phi(\boldsymbol{x}) \in U) < 1$, hence there is \boldsymbol{x}_n such that $\boldsymbol{x}_n \notin U$ and for this choice, $\phi(\boldsymbol{x}_1), \dots, \phi(\boldsymbol{x}_n)$ are linearly independent.

Finally, the statement for n=p yields the existence of $\boldsymbol{X} \in \mathbb{R}^{p \times d}$ such that $\phi(\boldsymbol{X})$ has linearly independent rows, which implies $\det(\phi(\boldsymbol{X})) \neq 0$.

Step 5: Analytic feature map. Assume that ϕ is analytic, \boldsymbol{x} has a Lebesgue density and (d) holds. Let n=p. For $\boldsymbol{X}_{\text{const}} \in \mathbb{R}^{p \times d}$, consider the analytic function $f(\boldsymbol{X}_{\text{const}}) \coloneqq \det(\phi(\boldsymbol{X}_{\text{const}}))$. (The determinant is analytic since it is a polynomial in the matrix entries.) Since (d) holds, Lemma H.3 shows that $f(\boldsymbol{X}_{\text{const}}) \neq 0$ for (Lebesgue-) almost all $\boldsymbol{X}_{\text{const}}$. Since \boldsymbol{x} has a Lebesgue density and \boldsymbol{X} has independent \boldsymbol{x} -distributed rows, \boldsymbol{X} has a Lebesgue density. Therefore, $f(\boldsymbol{X}) \neq 0$ almost surely over \boldsymbol{X} , hence (a) holds.

Proposition 8 (Polynomial kernel). Let $m, d \geq 1$ and c > 0. For $\boldsymbol{x}, \tilde{\boldsymbol{x}} \in \mathbb{R}^d$, define the polynomial kernel $k(\boldsymbol{x}, \tilde{\boldsymbol{x}}) \coloneqq (\boldsymbol{x}^{\top} \tilde{\boldsymbol{x}} + c)^m$. Then, there exists a feature map $\phi : \mathbb{R}^d \to \mathbb{R}^p$, $p \coloneqq \binom{m+d}{m}$, such that:

- (a) $k(\boldsymbol{x}, \tilde{\boldsymbol{x}}) = \phi(\boldsymbol{x})^{\top} \phi(\tilde{\boldsymbol{x}})$ for all $\boldsymbol{x}, \tilde{\boldsymbol{x}} \in \mathbb{R}^d$, and
- (b) if $x \in \mathbb{R}^d$ has a Lebesgue density and we use $z = \phi(x)$, then (FRK) is satisfied for all n.

Proof. Let $\mathcal{M} := \{(m_1, \dots, m_{d+1}) \in \mathbb{N}_0^{d+1} \mid m_1 + \dots + m_{d+1} = m\}$ and for $\mathbf{m} = (m_1, \dots, m_{d+1}) \in \mathcal{M}$, let

$$C(\boldsymbol{m}) \coloneqq \begin{pmatrix} m \\ m_1 & \dots & m_{d+1} \end{pmatrix}$$

be the corresponding multinomial coefficient. Then, $|\mathcal{M}|=\binom{m+d}{d}=p$. Define the feature map $\phi:\mathbb{R}^d\to\mathbb{R}^p$ by

$$\phi(\boldsymbol{x}) \coloneqq \left(\sqrt{C(\boldsymbol{m})} z_1^{m_1} \cdots z_d^{m_d} \cdot (\sqrt{c})^{m_{d+1}}\right)_{\boldsymbol{m} \in \mathcal{M}}.$$

(a) We have

$$\phi(\boldsymbol{x})^{\top} \phi(\tilde{\boldsymbol{x}}) = \sum_{\boldsymbol{m} \in \mathcal{M}} C(\boldsymbol{m}) (x_1 \tilde{x}_1)^{m_1} \cdots (x_d \tilde{x}_d)^{m_d} \cdot c^{m_{d+1}}$$
$$= (x_1 \tilde{x}_1 + \dots + x_d \tilde{x}_d + c)^m = k(\boldsymbol{x}, \tilde{\boldsymbol{x}}).$$

(b) Assume that x has a Lebesgue density. Let U be an arbitrary (p-1)-dimensional linear subspace of \mathbb{R}^p . Then, there exists $0 \neq v \in \mathbb{R}^p$ such that $U = (\mathrm{Span}\{v\})^{\perp}$. Since the monomials $x_1^{m_1} \cdots x_d^{m_d}$ for $m \in \mathcal{M}$ are all distinct, the polynomial

$$\boldsymbol{v}^{\top}\phi(\boldsymbol{x}) = \sum_{\boldsymbol{m}\in\mathcal{M}} \left(v_{\boldsymbol{m}} \sqrt{C(\boldsymbol{m})c^{m_{d+1}}} x_1^{m_1} \cdots x_d^{m_d} \right)$$

is not the zero polynomial. By the identity theorem (Lemma H.3), since x has a Lebesgue density and since polynomials are analytic,

$$P(\phi(\boldsymbol{x}) \in U) = P(\boldsymbol{v}^{\top} \phi(\boldsymbol{x}) = 0) = 0.$$

Hence, Proposition 6 shows that (FRK) is satisfied for n = p and hence for all n.

We want to remark at this point that the proof strategy of Proposition 8, where the identity theorem is applied to the functions $\mathbf{v}^{\top}\phi(\mathbf{x})$ for all $0 \neq \mathbf{v} \in \mathbb{R}^p$, does not work for random feature maps: The statements

- For all $0 \neq v \in \mathbb{R}^p$ for almost all x for almost all $\theta, v^\top \phi_{\theta}(x) \neq 0$
- For almost all θ for all $0 \neq v \in \mathbb{R}^p$ for almost all $x, v^\top \phi_{\theta}(x) \neq 0$

are not equivalent since in the first statement, the null set for θ may depend on v, and the union of the null sets for all v is an uncountable union. Perhaps the simplest counterexample is n = p = 2, $\theta \sim \mathcal{N}(0, I_2)$ and $\phi_{\theta}(x) \coloneqq \theta$, which satisfies the first but not the second statement. For our rescue, we can replace the uncountable analytic function family $(x \mapsto v^{\top} \phi_{\theta}(x))_{v \in \mathbb{R}^p \setminus \{0\}}$ by the single analytic function $(\theta, X) \mapsto \det(\phi_{\theta}(X))$:

Proposition 9 (Random feature maps). *Consider feature maps* $\phi_{\theta} : \mathbb{R}^d \to \mathbb{R}^p$ *with (random) parameter* $\theta \in \mathbb{R}^q$. Suppose the map $(\theta, x) \mapsto \phi_{\theta}(x)$ is analytic and that θ and x are independent and have Lebesgue densities. If there exist fixed $\theta_{\text{const}} \in \mathbb{R}^q$, $X_{\text{const}} \in \mathbb{R}^{p \times d}$ with $\det(\phi_{\theta_{\text{const}}}(X_{\text{const}})) \neq 0$, then almost surely over θ , (FRK) holds for all n for $z = \phi_{\theta}(x)$.

Proof. Consider the analytic map $(\theta, X) \mapsto \det(\phi_{\theta}(X))$. Suppose there exist $\theta_{\text{const}} \in \mathbb{R}^q$ and $X_{\text{const}} \in \mathbb{R}^q$ $\mathbb{R}^{p \times d}$ with $\det(\phi_{\boldsymbol{\theta}_{\text{const}}}(\boldsymbol{X}_{\text{const}})) \neq 0$. Then, Lemma H.3 tells us that $\det(\tilde{\phi}(\boldsymbol{\theta}, \boldsymbol{X})) \neq 0$ for almost all $(\boldsymbol{\theta}, \boldsymbol{X})$. This implies that for almost all $\boldsymbol{\theta}$, we have for almost all \boldsymbol{X} that $\det(\phi_{\boldsymbol{\theta}}(\boldsymbol{X})) \neq 0$. Since by assumption, $\boldsymbol{\theta}$ has a density, this implies that almost surely over θ , there exists X such that $\det(\phi_{\theta}(X)) \neq 0$. Since all ϕ_{θ} are analytic, the claim now follows using (d) \Rightarrow (b) from Proposition 6. (The proof of (d) \Rightarrow (a) \Leftrightarrow (b) in Proposition 6 does not require (MOM).)

The next proposition will help to analyze feature maps given by random neural networks.

Lemma H.4 (Shallow network with d=1). Let $\sigma: \mathbb{R} \to \mathbb{R}$ be analytic. Then, $\det(\sigma(\mathbf{A})) = 0$ for all rank-1 matrices $\mathbf{A} \in \mathbb{R}^{n \times n}$ if and only if σ is a polynomial with at most n-1 nonzero coefficients. Here, σ is applied element-wise to the entries of A

Proof. Let $\sigma(x) = \sum_{k \in I} a_k x^k$ for some index set $I \subseteq \mathbb{N}_0$ with $|I| \le n-1$. Then, for some arbitrary rank-1 matrix $\boldsymbol{A} = \boldsymbol{y} \boldsymbol{x}^\top$, $\boldsymbol{y}, \boldsymbol{x} \in \mathbb{R}^n$, the matrix

$$\sigma(\mathbf{A}) = \sum_{k \in I} a_k (y_i^k x_j^k)_{i,j \in [n]}$$

is a sum of |I| rank-1 matrices and therefore has rank $\leq |I| \leq n-1$, which implies $\det(\sigma(\boldsymbol{A})) = 0$. For the converse, write $\sigma(x) = \sum_{k=0}^{\infty} a_k x^k$ in a neighborhood of 0. For two arbitrary vectors $\boldsymbol{y}, \boldsymbol{x} \in \mathbb{R}^p$ in a suitable neighborhood of 0, we then obtain (using the Leibniz formula involving the permutation group S_n on

$$\det(\sigma(\boldsymbol{y}\boldsymbol{x}^{\top})) = \sum_{\pi \in S_n} \operatorname{sgn}(\pi) \prod_{i=1}^n \sum_{k=0}^{\infty} a_k (y_i x_{\pi(i)})^k$$

$$= \sum_{k_1, \dots, k_n \ge 0} \sum_{\pi \in S_n} \left(\operatorname{sgn}(\pi) \prod_{i=1}^n a_{k_i} \right) \left(\prod_{i=1}^n y_i^{k_i} x_{\pi(i)}^{k_i} \right)$$

$$= \sum_{k_1, \dots, k_n \ge 0} \sum_{l_1, \dots, l_n \ge 0} c_{k_1, \dots, k_n, l_1, \dots, l_n} y_1^{k_1} \cdots y_n^{k_n} x_1^{l_1} \cdots x_n^{l_n}$$
(10)

for certain coefficients $c_{k_1,\ldots,k_n,l_1,\ldots,l_n}$. Assuming $\det(\sigma(\boldsymbol{y}\boldsymbol{x}^\top))=0$ for all such $\boldsymbol{y},\boldsymbol{x}$, we obtain that all of these coefficients must be zero, since they are determined by the derivatives of $\det(\sigma(yx^\top))$. Now, consider n distinct indices $k_1, \ldots, k_n \geq 0$. Then, the monomial

$$y_1^{k_1}\cdots y_n^{k_n}x_1^{k_1}\cdots x_n^{k_n}$$

only occurs in (10) for these specific values of k_1, \ldots, k_n and, because all k_i are distinct, only for $\pi = \mathrm{id}$. Thus,

$$0 = c_{k_1, \dots, k_n, k_1, \dots, k_n} = a_{k_1} \cdots a_{k_n}$$
.

Therefore, each product of n distinct coefficients a_{k_1},\ldots,a_{k_n} is zero, hence at most n-1 coefficients can be nonzero. Let I be the set of nonzero coefficients. Since $|I| \leq n-1$, I is finite and the polynomial $f(x) \coloneqq \sum_{k \in I} a_k x^k$ can be defined on all of $\mathbb R$. Since polynomials are analytic, the difference $g = \sigma - f$ is also analytic. For all x in the neighborhood of 0 where the expansion $\sigma(x) = \sum_{k=0}^{\infty} a_k x^k$ holds, we have g(x) = 0 by definition. But then, by the identity theorem (Theorem H.2), g is the zero function and hence $\sigma(x) = f(x) = \sum_{k \in I} a_k x^k$ for all $x \in \mathbb R$.

Theorem 10 (Random neural networks). Let $d, p, L \ge 1$ and let $\sigma : \mathbb{R} \to \mathbb{R}$ be analytic. Consider layer sizes $d_0 = d, d_1, \ldots, d_{L-1} \ge p$ and $d_L = p$. For weights $\boldsymbol{\theta} := (\boldsymbol{W}^{(0)}, \ldots, \boldsymbol{W}^{(L-1)})$ with $\boldsymbol{W}^{(l)} \in \mathbb{R}^{d_{l+1} \times d_l}$, we define the feature map

$$\phi_{\boldsymbol{\theta}}: \mathbb{R}^d \to \mathbb{R}^p, \boldsymbol{x} \mapsto \sigma(\boldsymbol{W}^{(L-1)}\sigma(\dots\sigma(\boldsymbol{W}^{(0)}\boldsymbol{x})))$$

where σ is applied element-wise.

If θ and x have Lebesgue densities and σ is not a polynomial with less than p nonzero coefficients, (FRK) holds for all n and almost surely over θ . This statement also holds if ϕ_{θ} includes biases that are initialized from a probability distribution with a density.

Proof. By Proposition 9, we only need to show that there exist fixed deterministic $(\boldsymbol{\theta}, \boldsymbol{X})$ with $\det(\phi_{\boldsymbol{\theta}}(\boldsymbol{X})) \neq 0$. It suffices to do this for the case without biases, since we can otherwise set all biases to zero. Moreover, we can without loss of generality assume that $d_1, \ldots, d_{L-1} = p$, since we can otherwise set the incoming and outgoing weights of the additional neurons to zero. We recursively define $\boldsymbol{X}^{(0)} := \boldsymbol{X}$ and

$$\left({{oldsymbol{X}}^{\left({l + 1}
ight)}} \right)^ op \coloneqq \sigma \left({{oldsymbol{W}}^{\left(l
ight)}} \left({{oldsymbol{X}}^{\left(l
ight)}}
ight)^ op
ight)$$

such that $\phi_{\theta}(X) = X^{(L)}$. By Lemma H.4, there exist $u, v \in \mathbb{R}^p$ such that $\sigma(uv^{\top})$ is invertible. We can obviously choose $W^{(0)}, X^{(0)}$ such that

$$oldsymbol{W}^{(0)}\left(oldsymbol{X}^{(0)}
ight)^{ op}=oldsymbol{u}oldsymbol{v}^{ op}\;,$$

which makes $X^{(1)}$ invertible. Moreover, if $X^{(l)}$ is invertible for $l \ge 1$, we can choose

$$oldsymbol{W}^{(l)}\coloneqq oldsymbol{u}oldsymbol{v}^{ op}\left(\left(oldsymbol{X}^{(l)}
ight)^{ op}
ight)^{-1}\,.$$

With this choice, $X^{(l+1)}$ is also invertible. By induction, this shows that there exist θ , X such that $\phi_{\theta}(X) = X^{(L)}$ is invertible.

I Random Fourier Features

In a celebrated paper, Rahimi and Recht (2008) propose to approximate a shift-invariant positive definite kernel $k(\boldsymbol{x}, \boldsymbol{x}') = \overline{k}(\boldsymbol{x} - \boldsymbol{x}')$ with a potentially infinite-dimensional feature map by a random finite-dimensional feature map, yielding so-called *random Fourier features*. If \overline{k} is (up to scaling) the Fourier transform of a probability distribution P_k on \mathbb{R}^d , two versions of random Fourier features are proposed:

- (1) One version uses $\phi_{\boldsymbol{W},\boldsymbol{b}}(\boldsymbol{x}) = \sqrt{2}\cos(\boldsymbol{W}\boldsymbol{x} + \boldsymbol{b})$, where the rows of $\boldsymbol{W} \in \mathbb{R}^{p \times d}$ are independently sampled from P_k and the entries of $\boldsymbol{b} \in \mathbb{R}^p$ are independently sampled from the uniform distribution on $[0,2\pi]$. This feature map is covered by Theorem 10 and hence, if P_k and \boldsymbol{x} have Lebesgue densities, (FRK) is satisfied for all n. For example, if k is a Gaussian kernel, P_k is a Gaussian distribution and therefore has a Lebesgue density.
- (2) The other version uses

$$\phi_{\boldsymbol{W}}(\boldsymbol{x}) = \begin{pmatrix} \sin(\boldsymbol{W}\boldsymbol{x}) \\ \cos(\boldsymbol{W}\boldsymbol{x}) \end{pmatrix}$$

with the same distribution over W. It is not covered by Theorem 10 because of the different "activation functions" and the "weight sharing" between these activation functions. In the following proposition, we show that the proof of Theorem 10 can be adjusted to this setting and the conclusions still hold.

Proposition I.1. For $x \in \mathbb{R}^d$, $W \in \mathbb{R}^{q \times d}$ and p := 2q, define

$$\phi_{\boldsymbol{W}}(\boldsymbol{x}) := \begin{pmatrix} \sin(\boldsymbol{W}\boldsymbol{x}) \\ \cos(\boldsymbol{W}\boldsymbol{x}) \end{pmatrix} \in \mathbb{R}^p$$
.

If the distributions over x and W have a Lebesgue density, then for $z = \phi(x)$, (FRK) holds for all n.

Proof. Step 1: Reduction to rank-1 case. We will proceed similarly to the proofs of Lemma H.4 and Theorem 10 here. By Proposition 9, we only need to show that there exist $W \in \mathbb{R}^{q \times d}$ and $X \in \mathbb{R}^{d \times 2q}$ with $\det(\phi_{\boldsymbol{W}}(\boldsymbol{X})) \neq 0$. We will show that there exist vectors $\boldsymbol{w} \in \mathbb{R}^q, \boldsymbol{x} \in \mathbb{R}^{2q}$ such that

$$\begin{pmatrix} \sin(\boldsymbol{w}\boldsymbol{x}^\top) \\ \cos(\boldsymbol{w}\boldsymbol{x}^\top) \end{pmatrix} \in \mathbb{R}^{p \times p}$$

is invertible. Once this is proven, it is clear that we can choose W and X such that $WX^{\top} = wx^{\top}$.

Step 2: Proof of rank-1 case. Take the power series of sin and cos as

$$\sin(x) = \sum_{k=0}^{\infty} (-1)^k \frac{x^{2k+1}}{(2k+1)!} =: \sum_{k=0}^{\infty} a_k x^k$$
$$\cos(x) = \sum_{k=0}^{\infty} (-1)^k \frac{x^{2k}}{(2k)!} =: \sum_{k=0}^{\infty} b_k x^k.$$

Then, similar to the proof of Lemma H.4, we can compute

$$\det \begin{pmatrix} \sin(\boldsymbol{w}\boldsymbol{x}^{\top}) \\ \cos(\boldsymbol{w}\boldsymbol{x}^{\top}) \end{pmatrix}$$

$$= \sum_{k_1, \dots, k_{2q} \ge 0} \sum_{\pi \in S_{2q}} \operatorname{sgn}(\pi) a_{k_1} \cdots a_{k_q} b_{k_{q+1}} \cdots b_{k_{2q}} w_1^{k_1 + k_{q+1}} \cdots w_q^{k_q + k_{2q}} x_{\pi(1)}^{k_1} \cdots x_{\pi(2q)}^{k_{2q}}. \tag{11}$$

Now, choose $k_1 = 3^1, \dots, k_q = 3^q, k_{q+1} = 3^{q+1} + 1, \dots, k_{2q} = 3^{2q} + 1$. We want to compute the coefficient of the monomial

$$w_1^{k_1+k_{q+1}} \cdots w_q^{k_q+k_{2q}} x_1^{k_1} \cdots x_{2q}^{k_{2q}} \tag{12}$$

in the expansion in Eq. (11). For $(k'_1,\ldots,k'_{2q})\in\mathbb{N}_0^{2q}$ and $\pi\in S_{2q}$, the corresponding term in (11) is a multiple of the monomial

$$w_1^{k'_1 + k'_{q+1}} \cdots w_q^{k'_q + k'_{2q}} x_{\pi(1)}^{k'_1} \cdots x_{\pi(2q)}^{k'_{2q}}. \tag{13}$$

The monomials in (12) and (13) are equal if and only if

$$k_{1} + k_{q+1} = k'_{1} + k'_{q+1}$$

$$\vdots$$

$$k_{q} + k_{2q} = k'_{q} + k'_{2q}$$

$$k_{\pi(1)} = k'_{1}$$

$$\vdots$$

$$k_{\pi(2q)} = k'_{2q}.$$

Assume that these identities hold. Then, from the latter identities, we can conclude $\{k'_1,\ldots,k'_{2q}\}=\{k_1,\ldots,k_{2q}\}$. By construction of the set $\{k_1,\ldots,k_{2q}\}$, $k_i+k_j=k_{i'}+k_{j'}$ implies $\{i,j\}=\{i',j'\}$. Hence, we must have $\{k_i,k_{q+i}\}=\{k'_i,k'_{q+i}\}$ for all $i\in[q]$. It follows that there are 2^q choices for

Therefore the coefficient (k_1, k_{q+i}) (k_1, k_{q+i}) for all $i \in [q]$ yields $a_{k_i'}, b_{k_{q+i}} \neq 0$, while choosing option (b) yields $a_{k_i'} = b_{k_{q+i}}$ $a_{k_i'} = b_{k_i'}$ $a_{k_i'} = b_{k_i'}$ Therefore, the coefficient

$$\operatorname{sgn}(\pi)a_{k_1'}\cdots a_{k_q'}b_{k_{q+1}'}\cdots b_{k_{2q}'}$$

is nonzero if and only if $k_1=k_1',\ldots,k_{2q}=k_{2q}'$ (and hence $\pi=\mathrm{id}$). Consequently, the coefficient of the monomial (12) in Eq. (11) is

$$a_{k_1}\cdots a_{k_q}b_{k_{q+1}}\cdots b_{k_{2q}}\neq 0,$$

and hence there must be w, x with

$$\det \begin{pmatrix} \sin(\boldsymbol{w}\boldsymbol{x}^{\top}) \\ \cos(\boldsymbol{w}\boldsymbol{x}^{\top}) \end{pmatrix} \neq 0.$$

⁶This can be seen, for example, by writing the k_i in base-3 notation.

Proofs for Section 6

In this section, we first prove the analytic formulas from Section 6 before discussing the case of low input

Theorem 11. Let $P_Z = \mathcal{U}(\mathbb{S}^{p-1})$. Then, P_Z satisfies the assumptions (MOM), (COV) and (FRK) for all n with $\Sigma = \frac{1}{p} \mathbf{I}_p$. Moreover, for $n \geq p = 1$ or $p \geq n \geq 1$, we can compute

$$\mathbb{E}_{\boldsymbol{Z}}\operatorname{tr}((\boldsymbol{Z}^{+})^{\top}\boldsymbol{\Sigma}\boldsymbol{Z}^{+}) = \begin{cases} \frac{1}{n} & \text{if } n \geq p = 1, \\ \frac{1}{p} & \text{if } p \geq n = 1, \\ \infty & \text{if } 2 \leq n \leq p \leq n + 1, \\ \frac{n}{p-1-n} \cdot \frac{p-2}{p} & \text{if } 2 \leq n \leq n + 2 \leq p. \end{cases}$$

Proof. Step 1: Verify (MOM). Let $x_i \sim \mathcal{N}(0, I_p)$ for $i \in [n]$ be independent. Then, $z_i \coloneqq \frac{x_i}{\|x_i\|_2} \sim \mathcal{U}(\mathbb{S}^{p-1})$. Since $\mathbb{E}\|\boldsymbol{z}_i\|_2^2 = \mathbb{E}1 = 1$, (MOM) is satisfied and thus, $\boldsymbol{\Sigma}$ is well-defined.

Step 2: Compute Σ . We can use rotational invariance as follows: Let $V \in \mathbb{R}^{p \times p}$ be an arbitrary fixed orthogonal matrix. Then, $V \boldsymbol{x}_i \sim \mathcal{N}(0, V V^\top) = \mathcal{N}(0, I_p)$ and hence $V \boldsymbol{z}_i = \frac{V \boldsymbol{x}_i}{\|\boldsymbol{x}_i\|_2} = \frac{V \boldsymbol{x}_i}{\|\boldsymbol{V} \boldsymbol{x}_i\|_2} \sim \mathcal{U}(\mathbb{S}^{p-1})$. Therefore,

$$\Sigma = \mathbb{E} z_i z_i^{\top} = \mathbb{E} V z_i z_i^{\top} V^{\top} = V \Sigma V^{\top}.$$
 (14)

If $0 \neq v \in \mathbb{R}^p$ is an eigenvector of Σ with eigenvalue λ , then Vv must by Eq. (14) also be an eigenvector of Σ with eigenvalue λ . But since V is an arbitrary orthogonal matrix, this means that Vv is an arbitrary rotation of v. From this it is easy to conclude that $\Sigma = \lambda I_p$, and from

$$p\lambda = \operatorname{tr}(\boldsymbol{\Sigma}) = \mathbb{E}\operatorname{tr}(\boldsymbol{z}_i\boldsymbol{z}_i^\top) = \mathbb{E}\boldsymbol{z}_i^\top\boldsymbol{z}_i = \mathbb{E}1 = 1,$$

it follows that $\Sigma = \frac{1}{n} I_p$. Hence, (COV) is satisfied and $w_i = \sqrt{p} z_i$.

Step 3: Verify (FRK) for all n. By Proposition 6, it is sufficient to verify (FRK) for n = p. Therefore, let n=p. It is obvious from Proposition 6 with $\phi=\operatorname{id}$ that $\mathcal{N}(0,\boldsymbol{I}_p)$ satisfies (FRK). Hence, \boldsymbol{X} almost surely has full rank. But then, since $\|\boldsymbol{x}_i\|_2 > 0$ almost surely,

$$oldsymbol{Z} = \operatorname{diag}\left(rac{1}{\|oldsymbol{x}_1\|}, \ldots, rac{1}{\|oldsymbol{x}_n\|}
ight) oldsymbol{X}$$

almost surely has full rank as well, which proves (FRK).

Step 4.1: Computation for $n \ge p = 1$. In the underparameterized case $n \ge p = 1$, we can compute

$$\mathbb{E}_{\boldsymbol{Z}}\operatorname{tr}((\boldsymbol{Z}^+)^{\top}\boldsymbol{\Sigma}\boldsymbol{Z}^+) = \mathbb{E}_{\boldsymbol{Z}}\operatorname{tr}((\boldsymbol{W}^{\top}\boldsymbol{W})^{-1}) = \mathbb{E}_{\boldsymbol{Z}}\frac{1}{\sum_{i=1}^n w_i^2} = \mathbb{E}_{\boldsymbol{Z}}\frac{1}{n} = \frac{1}{n}.$$

Step 4.2: Computation for $p \ge n = 1$. In the overparameterized case $p \ge n = 1$, we can compute

$$\mathbb{E}_{\boldsymbol{Z}}\operatorname{tr}((\boldsymbol{Z}^{+})^{\top}\boldsymbol{\Sigma}\boldsymbol{Z}^{+}) = \mathbb{E}_{\boldsymbol{Z}}\operatorname{tr}((\boldsymbol{W}\boldsymbol{W}^{\top})^{-1}) = \mathbb{E}_{\boldsymbol{Z}}\frac{1}{\boldsymbol{w}_{1}^{\top}\boldsymbol{w}_{1}} = \mathbb{E}_{\boldsymbol{Z}}\frac{1}{p} = \frac{1}{p},$$

where we used that since $\Sigma = \frac{1}{p} \boldsymbol{I}_p$, $\boldsymbol{w}_1^{\top} \boldsymbol{w}_1 = \|\boldsymbol{w}_1\|_2^2 = \|\sqrt{p}\boldsymbol{z}_1\|_2^2 = p$. Step 4.3: Computation for $p \geq n \geq 2$. Now, let $p \geq n \geq 2$. Since $\Sigma = \frac{1}{p} \boldsymbol{I}_p$, we have

$$\mathbb{E}_{\boldsymbol{Z}}\operatorname{tr}((\boldsymbol{Z}^+)^{\top}\boldsymbol{\Sigma}\boldsymbol{Z}^+) = \mathbb{E}_{\boldsymbol{Z}}\operatorname{tr}((\boldsymbol{W}\boldsymbol{W}^{\top})^{-1})$$

by Theorem 3. Using that the w_i are i.i.d., we obtain from Lemma G.2 that $\mathbb{E}((WW^\top)^{-1})$ $n\mathbb{E}\operatorname{dist}(\boldsymbol{w}_1,\mathcal{W}_{-1})^{-2}$, where \mathcal{W}_{-1} is the space spanned by $\boldsymbol{w}_2,\ldots,\boldsymbol{w}_n$. Define the subspace $\mathcal{U}_n\coloneqq\{\boldsymbol{z}\in$ $\mathbb{R}^p \mid z_n = z_{n+1} = \ldots = z_p = 0$ }. By (FRK), we almost surely have $\dim(\mathcal{W}_{-1}) = n-1$. Thus, there is an orthogonal matrix U_{-1} depending only on \mathcal{W}_{-1} that rotates \mathcal{W}_{-1} to \mathcal{U}_n :

$$\mathcal{U}_n = \boldsymbol{U}_{-1} \mathcal{W}_{-1} .$$

Because w_1 is stochastically independent from W_{-1} and U_{-1} and its distribution is rotationally symmetric, we have the distributional equivalence (using the z_i and x_i from Step 1)

$$\begin{aligned} \operatorname{dist}(\boldsymbol{w}_{1}, \mathcal{W}_{-1})^{2} &= \operatorname{dist}(\boldsymbol{U}_{-1}\boldsymbol{w}_{1}, \boldsymbol{U}_{-1}\mathcal{W}_{-1})^{2} \stackrel{\text{distrib.}}{=} \operatorname{dist}(\boldsymbol{w}_{1}, \mathcal{U}_{n})^{2} = p(z_{1,n}^{2} + \ldots + z_{1,p}^{2}) \\ &= p\frac{x_{1,n}^{2} + \ldots + x_{1,p}^{2}}{\|\boldsymbol{x}_{1}\|_{2}^{2}} = p\frac{A}{A+B} \;, \end{aligned}$$

where $A:=x_{1,n}^2+x_{1,n+1}^2+\ldots+x_{1,p}^2$ has a χ_{p+1-n}^2 distribution and $B:=x_{1,1}^2+\ldots+x_{1,n-1}^2$ has a χ_{n-1}^2 distribution. Hence,

$$\mathbb{E}((\boldsymbol{W}\boldsymbol{W}^{\top})^{-1}) = n\mathbb{E}\operatorname{dist}(\boldsymbol{w}_{1}, \mathcal{W}_{-1})^{-2} = \frac{n}{p}\left(1 + \mathbb{E}\frac{B}{A}\right).$$

Since $p \ge n \ge 2$, n-1 and p+1-n are positive. Since A and B are independent, $\frac{B/(n-1)}{A/(p+1-n)}$ follows a Variance-Ratio F-distribution with parameters n-1 and p+1-n, whose mean is known (see e.g. Chapter 20 in Forbes et al., 2011):

$$\mathbb{E}\frac{B}{A} = \frac{n-1}{p+1-n} \mathbb{E}\frac{B/(n-1)}{A/(p+1-n)} = \begin{cases} \infty & \text{, if } p+1-n \leq 2, \\ \frac{n-1}{p+1-n} \frac{p+1-n}{(p+1-n)-2} = \frac{n-1}{p-1-n} & \text{, if } p+1-n > 2. \end{cases}$$
(15)

The infinite expectation for $p+1-n \le 2$ is not explicitly specified in Forbes et al. (2011), but it is easy to obtain from the p.d.f. of the F-distribution: The p.d.f. f(x) of the F(a,b)-distribution for $x \ge 0$ is

$$f(x) = C_{a,b} \frac{x^{(a-2)/2}}{(1 + (a/b)x)^{(a+b)/2}} = \Theta(x^{-b/2-1}) \qquad (x \to \infty)$$

for some constant $C_{a,b}$ (cf. Chapter 20 in Forbes et al., 2011), and the expected value is therefore

$$\int_0^\infty x f(x) \, \mathrm{d}x = \int_0^\infty \Theta(x^{-b/2}) \, \mathrm{d}x \,,$$

which is infinite for $p+1-n=b\leq 2$. For $n\in\{p,p-1\}$, we therefore obtain $\mathbb{E}((\boldsymbol{W}\boldsymbol{W}^{\top})^{-1})=\infty$. For $n\leq p-2$, we compute

$$\mathbb{E}((\boldsymbol{W}\boldsymbol{W}^{\top})^{-1}) = \frac{n}{p} \left(1 + \frac{n-1}{p-1-n} \right) = \frac{n}{p} \cdot \frac{p-2}{p-1-n} .$$

In the following, we will prove Theorem 12. The formulas in this theorem have in principle already been computed by Belkin et al. (2019b). However, our proof circumvents a technical problem in their proof: Consider for example the case $p \le n$. Belkin et al. (2019b) mention that $({\boldsymbol W}^{\top}{\boldsymbol W})^{-1}$ has an inverse Wishart distribution, which for $p \le n-2$ has expectation $\frac{1}{n-1-p}{\boldsymbol I}_p$, and then use $\mathbb{E} \operatorname{tr}(({\boldsymbol W}^{\top}{\boldsymbol W})^{-1}) = \operatorname{tr}(\mathbb{E}({\boldsymbol W}^{\top}{\boldsymbol W})^{-1})$. However, for $p \ge n-1$, the latter expectation is not specified in common literature⁷ on the inverse Wishart distribution (Mardia et al., 1979; Press, 2005; von Rosen, 1988), presumably because it is ∞ for diagonal elements but is not well-defined for off-diagonal matrix elements.

Theorem 12. Let $P_Z = \mathcal{N}(0, \mathbf{I}_p)$. Then, P_Z satisfies the assumptions (MOM), (COV) and (FRK) for all n with $\Sigma = \mathbf{I}_p$. Moreover, for $n, p \geq 1$,

$$\mathbb{E}_{\mathbf{Z}}\operatorname{tr}((\mathbf{Z}^{+})^{\top}\boldsymbol{\Sigma}\mathbf{Z}^{+}) = \begin{cases} \frac{n}{p-1-n} & \text{if } p \geq n+2, \\ \infty & \text{if } p \in \{n-1, n, n+1\}, \\ \frac{p}{n-1-p} & \text{if } p \leq n-2. \end{cases}$$

Proof. **Step 1: Assumptions.** Verifying (MOM), (COV) and $\Sigma = I_p$ is trivial and (FRK) for all n follows from Proposition 6 with x = z and $\phi = \mathrm{id}$.

Step 2: Overparameterized case. For the expectation, we first follow Step 4.3 in the proof of Theorem 11 in the overparameterized case $p \geq n \geq 1$, the main difference being that instead of $\boldsymbol{w}_i = \sqrt{p} \frac{\boldsymbol{x}_i}{\|\boldsymbol{x}_i\|_2}$, we now have $\boldsymbol{w}_i = \boldsymbol{x}_i$, which translates to the simpler equation

$$\operatorname{dist}(\boldsymbol{w}_1, \mathcal{W}_{-1})^2 \stackrel{\text{distrib.}}{=} A$$

with $A \sim \chi^2_{p+1-n}$. Let $B \sim \chi^2_1$ be independent of A, then we can compute similar to Eq. (15)

$$\mathbb{E}\operatorname{tr}((\boldsymbol{W}\boldsymbol{W}^{\top})^{-1}) = n\mathbb{E}\operatorname{dist}(\boldsymbol{w}_{1}, \mathcal{W}_{-1})^{-2} = n\mathbb{E}\frac{1}{A} = n\left(\mathbb{E}B\right)\left(\mathbb{E}\frac{1}{A}\right) = n\mathbb{E}\frac{B}{A}$$

$$= \frac{n}{p+1-n}\mathbb{E}\frac{B/1}{A/(p+1-n)}$$

$$= \begin{cases} \infty & \text{if } p+1-n \leq 2, \\ \frac{n}{p+1-n}\frac{p+1-n}{(p+1-n)-2} = \frac{n}{p-1-n} & \text{if } p+1-n > 2. \end{cases}$$

This proves the over-parameterized case.

Step 3: Underparameterized case. Since the rows w_i of $W \in \mathbb{R}^{n \times p}$ are independent and follow a $\mathcal{N}(0, \mathbf{I}_p)$ distribution, the rows of $\mathbf{W}^{\top} \in \mathbb{R}^{p \times n}$ are independent and follow a $\mathcal{N}(0, \mathbf{I}_n)$ distribution. Therefore, the underparameterized case $p \leq n$ follows from the overparameterized case $n \leq p$ by switching the roles of n and p.

Remark J.1. An alternative (and presumably similar) way to prove Theorem 12 is to use that the diagonal elements of a matrix with an inverse Wishart distribution follow an inverse Gamma distribution as specified in Example 5.2.2 in Press (2005).

The next proposition shows that a small input dimension d does not necessarily provide a limitation:

⁷Belkin et al. (2019b) do not cite any source on the inverse Wishart distribution.

Proposition J.2. Let $p, d \geq 1$. Then, there exists a probability distribution P_X on \mathbb{R}^d (with bounded support) and a continuous feature map $\phi : \mathbb{R}^d \to \mathbb{R}^p$ such that for $\mathbf{x} \sim P_X$, $\phi(\mathbf{x}) \sim \mathcal{U}(\mathbb{S}^{p-1})$.

Proof. For p=1, the result is trivial, we will therefore assume $p\geq 2$. We will prove the result for any d by a reduction to the case d=1, although substantially simpler constructions are possible for $d\geq p-1$. First, introduce the spaces

$$\mathbb{S}^{p-1}_{+} := \{ \boldsymbol{z} \in \mathbb{S}^{p-1} \mid z_{p} \geq 0 \} \subseteq \mathbb{R}^{p}$$

$$\mathbb{B}^{p-1} := \{ \boldsymbol{z} \in \mathbb{R}^{p-1} \mid ||\boldsymbol{z}||_{2} \leq 1 \}$$

$$\mathcal{X} := [0, 3] \times \{0\}^{p-1} \subseteq \mathbb{R}^{p}.$$

Step 1: Space-filling curve on the sphere. In this step, we show that there exists a continuous surjective map $\phi: \mathcal{X} \to \mathbb{S}^{p-1}$. First of all, let $f_1: [0,1] \to [0,1]^{p-1}$ be continuous and surjective, e.g. a Hilbert or Peano curve (see e.g. Sagan, 2012). We define the following maps:

$$f_2: [0,1]^{p-1} o \mathbb{B}^{p-1}, oldsymbol{u} \mapsto egin{cases} oldsymbol{0} & ext{if } oldsymbol{u} = oldsymbol{0} \ rac{\|oldsymbol{u}\|_{\infty}}{\|oldsymbol{u}\|_2} oldsymbol{u} & ext{if } oldsymbol{u}
eq oldsymbol{0}, \ f_3: \mathbb{B}^{p-1} o \mathbb{S}^{p-1}_+, oldsymbol{v} \mapsto igg(oldsymbol{v}, \sqrt{1 - \|oldsymbol{v}\|_2^2}igg) \ . \end{cases}$$

It is not hard to verify that f_2 and f_3 are continuous and surjective as well. For example, f_2 is continuous in $\mathbf{0}$ since $\|\boldsymbol{u}\|_{\infty} \leq \|\boldsymbol{u}\|_2$ for all $\boldsymbol{u} \in \mathbb{R}^{p-1}$. Thus, the map $f \coloneqq f_3 \circ f_2 \circ f_1 : [0,1] \to \mathbb{S}_+^{p-1}$ is continuous and surjective. Define the map

$$\tau: \mathbb{R}^p \to \mathbb{R}^p, \boldsymbol{z} \mapsto (z_1, \dots, z_{p-1}, -z_p)$$
.

By the previous considerations, it is not hard to verify that the map

$$g:[0,3]\to\mathbb{S}^{p-1}, x\mapsto \begin{cases} f(x) & \text{if } x\in[0,1]\\ \frac{x-1}{2-1}f(1)+\left(1-\frac{x-1}{2-1}\right)\tau(f(1)) & \text{if } x\in[1,2]\\ \tau(f(3-x)) & \text{if } x\in[2,3] \end{cases}$$

is continuous and surjective as well. We can therefore define the continuous and surjective map $\phi: \mathcal{X} \to \mathbb{S}^{p-1}, \boldsymbol{x} \mapsto g(x_1)$.

Step 2: Existence of a pull-back measure. We consider the Borel σ -algebras $\mathcal{B}(\mathcal{X}), \mathcal{B}(\mathbb{S}^{p-1})$ on \mathcal{X} and \mathbb{S}^{p-1} . The uniform distribution $P_Z = \mathcal{U}(\mathbb{S}^{p-1})$ on the sphere is defined with respect to $\mathcal{B}(\mathbb{S}^{p-1})$ and is therefore a Borel measure. Since ϕ is continuous, it is Borel measurable. Moreover, since \mathcal{X} and \mathbb{S}^{p-1} are complete separable metric spaces, they are also Souslin spaces, cf. Section 6.6 in Bogachev (2007). Since ϕ is surjective, Theorem 9.1.5 in Bogachev (2007) guarantees the existence of a measure P_X such that if $\mathbf{x} \sim P_X$, then $\phi(\mathbf{x}) \sim \mathcal{U}(\mathbb{S}^{p-1})$. Since $P_X(\mathcal{X}) = P_Z(\mathbb{S}^{p-1}) = 1$, P_X is a probability measure.

Theorem 9.1.5 in Bogachev (2007) guarantees the existence of a measure P_X such that if $x \sim P_X$, then $\phi(x) \sim \mathcal{U}(\mathbb{S}^{p-1})$. Since $P_X(\mathcal{X}) = P_Z(\mathbb{S}^{p-1}) = 1$, P_X is a probability measure.

Step 3: Continuation. We can arbitrarily extend the mapping $\phi: \mathcal{X} \to \mathbb{S}^{p-1}$ to a continuous mapping $\phi: \mathbb{R}^d \to \mathbb{R}^p$. Moreover, the domain \mathcal{X} of P_X can be extended to \mathbb{R}^d via $P_X(A) := P_X(A \cap \mathcal{X})$, the support of P_X is still bounded, and we still have $\phi(x) \sim \mathcal{U}(\mathbb{S}^{p-1})$ if $x \sim P_X$.

Remark J.3. The proof of Proposition J.2 could be slightly shorter if we required $\phi(\boldsymbol{x}) \sim \mathcal{U}(\mathbb{S}_+^{p-1})$ instead of $\phi(\boldsymbol{x}) \sim \mathcal{U}(\mathbb{S}^{p-1})$. This would be of similar interest since the uniform distribution $\mathcal{U}(\mathbb{S}_+^{p-1})$ on the "half-sphere" leads to the same $\mathbb{E}_{\boldsymbol{Z}} \operatorname{tr}((\boldsymbol{Z}^+)^\top \boldsymbol{\Sigma}(\boldsymbol{Z}^+))$ as the uniform distribution $\mathcal{U}(\mathbb{S}^{p-1})$ on the full sphere: If $\boldsymbol{z}_i \sim \mathcal{U}(\mathbb{S}_+^{p-1})$ and $\boldsymbol{\varepsilon}_i \sim \mathcal{U}(\{-1,1\})$ are stochastically independent, then $\tilde{\boldsymbol{z}}_i \coloneqq \boldsymbol{\varepsilon}_i \boldsymbol{z}_i \sim \mathcal{U}(\mathbb{S}^{p-1})$. Therefore, $\boldsymbol{\Sigma} = \tilde{\boldsymbol{\Sigma}}, \tilde{\boldsymbol{Z}} = \operatorname{diag}(\boldsymbol{\varepsilon}_1, \dots, \boldsymbol{\varepsilon}_n) \boldsymbol{Z}$, and if $\boldsymbol{U} \boldsymbol{D} \boldsymbol{V}^\top$ is a SVD of \boldsymbol{Z} , then $(\operatorname{diag}(\boldsymbol{\varepsilon}_1, \dots, \boldsymbol{\varepsilon}_n) \boldsymbol{U}) \boldsymbol{D} \boldsymbol{V}^\top$ is a SVD of $\tilde{\boldsymbol{Z}}$. Therefore, \boldsymbol{Z} and $\tilde{\boldsymbol{Z}}$ have the same singular values, hence \boldsymbol{W} and $\tilde{\boldsymbol{W}}$ have the same singular values, hence $\operatorname{tr}((\boldsymbol{W} \boldsymbol{W}^\top)^{-1}) = \operatorname{tr}((\tilde{\boldsymbol{W}} \tilde{\boldsymbol{W}}^\top)^{-1})$ for $\boldsymbol{p} \ge n$ and $\operatorname{tr}((\boldsymbol{W}^\top \boldsymbol{W})^{-1}) = \operatorname{tr}((\tilde{\boldsymbol{W}}^\top \tilde{\boldsymbol{W}})^{-1})$ for $\boldsymbol{p} \le n$.

Remark J.4. One might ask whether it is possible in Proposition J.2 to choose P_X as a "nice" distribution, like a uniform distribution on a cube or a Gaussian distribution. The answer to this question is affirmative if there exists an area-preserving space-filling curve $\phi:[0, \text{volume}(\mathbb{S}^{p-1})] \to \mathbb{S}^{p-1}$. For p=3, such a construction is informally described by Purser et al. (2009) and it seems plausible that such a construction is possible for all p.