Universal behavior of the bosonic metallic ground state in a twodimensional superconductor

Zhuoyu Chen^{1,2,3*}, Bai Yang Wang^{1,4}, Adrian G. Swartz^{1,2,3}, Hyeok Yoon^{1,2}, Yasuyuki Hikita^{1,3}, Srinivas Raghu^{1,3,4}, Harold Y. Hwang^{1,2,3}

¹Geballe Laboratory for Advanced Materials, Stanford University, Stanford, CA 94305, USA.

²Department of Applied Physics, Stanford University, Stanford, CA 94305, USA.

³Stanford Institute for Materials and Energy Sciences, SLAC National Accelerator Laboratory, Menlo Park, CA 94025, USA.

⁴Department of Physics, Stanford University, Stanford, CA 94305, USA.

* zychen@stanford.edu

Anomalous metallic behavior, marked by a saturating finite resistivity much lower than the Drude estimate, has been observed in a wide range of two-dimensional superconductors. Utilizing the electrostatically gated LaAlO₃/SrTiO₃ interface as a versatile platform for superconductor-metal quantum phase transitions, we probe variations in the gate, magnetic field, and temperature to construct a phase diagram crossing from superconductor, anomalous metal, vortex liquid, to Drude metal states, combining longitudinal and Hall resistivity measurements. We find that the anomalous metal phases induced by gating and magnetic field, although differing in symmetry, are connected in the phase diagram and exhibit similar magnetic field response approaching zero temperature. Namely, within a finite regime of the anomalous metal state, the longitudinal resistivity linearly depends on field while the Hall resistivity diminishes, indicating an emergent particle-hole symmetry. The universal behavior highlights the uniqueness of the quantum bosonic metallic state, distinct from bosonic insulators and vortex liquids.

Introduction

The anomalous metallic state observed in various two-dimensional (2D) superconductors¹, including the LaAlO₃/SrTiO₃ interface²⁻⁵, has attracted attention recently. In the standard paradigm for weakly interacting, disordered electronic systems, a 2D system without spin-orbit coupling cannot have zero temperature metallic phases^{6,7}. The implication for thin film superconductors is that the only admissible ground states are superconductors and insulators: metallic phases and their associated transitions are prohibited, and any experimental observations to the contrary have been deemed anomalous. This viewpoint has persisted for over four decades, despite the extended history of the observation of metallic behavior approaching zero temperature in 2D superconductors⁸⁻¹³. Recent observations of the metallic state in lavered materials like ZrNCl (ref. 14), MoS₂ (ref. 15), TiSe₂ (ref. 16), WTe₂ (ref. 17,18), the oxide interface LaAlO₃/SrTiO₃ (ref. 2–5), cuprate thin films^{19,20}, and artificial composite systems^{21–23}, have substantially expanded the family of materials hosting such anomalous metallic ground states. These studies, conducted in different ranges of temperatures (from ~ 20 mK to > 10 K), also suggest the existence of a 2D quantum superconductor-metal phase transition (QSMT)¹. For instance, magnetoresistance oscillations in nanoporous YBa₂Cu₃O₇ (YBCO) thin films unambiguously show that conduction in the anomalous metal phase occurs with 2e charge carriers (where e is the electron charge)²⁰, consistent with vanishing Hall resistivity indicating particle-hole symmetry²⁴. In the previous studies, the anomalous metals were observed either by applying magnetic field or by varying the carrier density/disorder of the system. Since the underlying symmetries are distinct in these cases, a key open issue is the extent to which the anomalous metals in both cases (with/without time-reversal symmetry) are similar. Here, using

the gated LaAlO₃/SrTiO₃ superconducting interface, we control and investigate the QSMT combining three separate parameters: gate, magnetic field, and temperature.

Results

Sample preparation

We utilize gold top-gated LaAlO₃/SrTiO₃ Hall bar devices, with structure shown in Figure 1a. Nine unit cells of LaAlO₃ is epitaxially grown on top of a 0.5 mm thick SrTiO₃ substrate after patterning AlO_x hard mask, defining a 0.4 mm wide conducting channel. The polar nature of the wide-bandgap LaAlO₃ leads to a conductive interface with mobile electrons occupying the conduction band of SrTiO₃, confined against the interface²⁵ (Figure 1b). The gold top gate is then deposited on top of the LaAlO₃. Gate voltage ($V_{\rm G}$) controls the depth of quantum well at the interface, and thus tunes the interfacial carrier density²⁶ (details about the electronic filtering and thermal anchoring are given in the Methods). Figure 1c shows the top gate modulation of carrier density and mobility at temperature T = 5 K. With increasing $V_{\rm G}$, carrier density increases, and mobility decreases due to the enhanced scattering by stronger confinement of the electron wavefunctions against the interface. Therefore, $V_{\rm G}$ simultaneously modulates carrier density and disorder, both of which are relevant for 2D superconductivity. Based on the mobility and density values, we estimate that $k_{\rm F}l$ is in the range of $80 \sim 200 \gg 1$ in our system (here $k_{\rm F}$ and l are the Fermi momentum and electron mean free path, respectively), and thus we ignore localization effects and treat the normal state of our sample as a Drude metal (i.e. the sample dimension is far below the localization length)¹.

Gate voltage and temperature dependence

Upon further decreasing T below 0.3 K, the interface turns superconducting. Figure 1d shows the resistivity-versus-temperature (R-T) measurements with $V_{\rm G}$ being the tuning parameter. We first focus on the lowest temperatures. At high V_G , R vanishes and the R-T curve behavior near zero R can be described by a Berezinskii-Kosterlitz-Thouless (BKT) functional form R = $A \exp[-b/(T-T_{\rm C})^{1/2}]$, where A, b are constants and $T_{\rm C}$ is the critical transition temperature. We fit the *R*-*T* curves and extract $T_{\rm C}$. As $V_{\rm G}$ decreases, the *R*-*T* curves saturate at finite values without going to zero when T approaches zero, indicating a metallic ground state. At higher temperatures, all R-T curves exhibit an onset of resistivity drop from the normal state, in which we denote the onset temperature as $T_{\rm P}$. $T_{\rm P}$ represents the characteristic temperature scale for Cooper pairing⁵. We further note that for some gate voltages there are kinks in the R-T curves lower than T_P and before resistivity vanishes/saturates. We denote the characteristic temperature scale at which the kinks occur as $T_{\rm F}$, and discuss their physical interpretation below. $T_{\rm P}$ and $T_{\rm F}$ are quantitatively defined by the peaks in the second derivative of R-T curves. Figure 1e shows T_C , T_F , and T_P as a function of $V_{\rm G}$. Note that $T_{\rm C}$ vanishes at $V_{\rm G} = V_{\rm C}$ while $T_{\rm P}$ is still finite, suggesting the existence of a QSMT critical point, on both sides of which the conduction is dominated by Cooper pairs.

Gate voltage and magnetic field dependence

We measure the low-field magnetoresistance (field-induced resistivity difference) at base temperature near the critical point of the gate-tuned QSMT. Figure 2**a** shows resistivity versus magnetic field near zero field while tuning $V_{\rm G}$. We observe at the low field limit 1) zero magnetoresistance within the superconducting regime, and 2) positive and linear magnetoresistance in the metallic regime. Importantly, upon leaving the superconducting phase, the onset of positive magnetoresistance is much more pronounced than the onset of zero-field resistivity near the critical point. At zero field, the slope for magnetoresistance dR/dB is discontinuous within our measurement resolution down to ~ 0.4 G, more than 10^3 times lower than the typical upper critical field H_{C2} of the system. The discontinuous slope likely indicates the existence of a singular point in magnetoresistance at zero field in the anomalous metal phase, distinct from the quadratic behavior for a normal Drude metal. As a comparison, we fix the $V_{\rm G}$ at 1.8 V and measure magnetoresistance with varying temperature shown in Figure 2b. We observe qualitatively the same onset of positive linear magnetoresistance at a certain temperature, and the low-field magnetoresistance vanishes again at higher temperatures. Specifically, the singular behavior is still pronounced for 180 mK and 200 mK, but it becomes rounded for 220 mK. To quantify these observations, dR/dB as functions of $V_{\rm G}$ and T are plotted in Figures 2c and 2d, respectively. For the gate-tuned case, dR/dB rises sharply from zero to a finite value at a critical voltage, which matches the critical voltage $V_{\rm C}$ extracted from R-T analysis within our data resolution. For the temperature-tuned case, dR/dB is zero at low temperatures and becomes positive at around $T_{\rm C}$ (extracted from *R*-*T* analysis). After it peaks and drops, dR/dB returns to zero at around $T_{\rm P}$ (obtained from *R*-*T* analysis). These results demonstrate that the positive linear low-field magnetoresistance is a sensitive indicator for both gate-tuned QSMT and temperaturetuned SMT.

Magnetic field and temperature dependence

The QSMT can also be induced by magnetic field. Figure 3**a** and Figure 3**b** plot typical magnetoresistance and magnetoconductivity curves for a superconducting sample (vanishing resistance at zero field), measured at 20 mK, respectively. Shown in the inset of Figure 3**b**, with increasing magnetic field, the system is driven away from the superconducting state, and exhibits

a positive linear behavior of the magnetoresistance. This is consistent with the observations shown in Figure 2a, where a positive linear magnetoresistance is also seen in the anomalous metal phase. Importantly, while the longitudinal resistivity becomes non-zero, the Hall resistivity, plotted in Figure 3c and the lower inset, is still vanishing within a much wider range (in the case shown, more than 10 times wider). Consistent with previous observations in InO_x , TaN_x and YBCO (ref. 20,24), this vanishing Hall resistivity is an indication of the anomalous metal with particle-hole symmetry. Transverse conductivity σ_{xy} as shown in the upper inset is also suppressed approaching the anomalous metal regime. Within the anomalous metal regime showing zero Hall effect, the magnetoresistance develops from linear behavior to exponential behavior (linear in semi-logarithmic conductivity Figure 3b, dash line), similar to that observed in MoGe, and TaN_x (ref. 12,24). Interestingly, the onset of non-zero Hall resistance roughly corresponds to the magnetic field where the magnetoresistance/magnetoconductivity deviates from exponential behavior. Higher than this field scale, the system goes into a state with finite Hall resistance (Figure 3c), but it is still lower than the Drude value, indicating particle-hole symmetry breaking. We denote this regime as the vortex liquid state²⁴, indicating delocalized vortices. In the vortex liquid regime, the magnetoresistance follows a linear increasing behavior^{12,14,24}, dominated by activated flux-flow²⁷⁻²⁹. Further increasing the magnetic field brings the Hall resistivity to a typical Drude linear behavior, reflecting the electron density in the system. Meanwhile, the Cooper pairs are broken and the magnetoresistance deviates from the linear increase and eventually saturates to the Drude value. The remaining reduction of resistivity in this regime comes from the fluctuations of pairing well described by Aslamasov and Larkin³⁰.

Phase diagram

By extracting the transition (superconductor-anomalous metal) and crossover (anomalous metal-vortex liquid and vortex liquid-Drude metal) boundaries from *R-B* curves as a function of *T* (Figure 3d), we can map out a phase diagram spanned by *T* and *B*, as shown in the *y-z* plane in Figure 4. Four distinct ground states within our gate and field ranges are identified, in which the boundary between superconductor and anomalous metal represents a phase transition. Carrying out the same analysis to *R-B* curves taken at different V_G and T = 20 mK, a field- and gate-tuned phase diagram can also be obtained. Unifying all three phase diagrams, including the one extracted from *R-T* curves (i.e. Figure 1e), an experimentally defined global phase diagram is presented in the (V_G , *B*, *T*) parameter space. It is worth noting that the transition/crossover points on different planes are obtained from different data sets and determined with different criteria, yet they show high consistency with each other.

Discussion

We here discuss the assignments of different regimes in the global phase diagram. The fact that transition and crossover lines coincide on all three axes suggests that the anomalous metal phases on the $V_{\rm G}$ -B, B-T, and $V_{\rm G}$ -T planes have a common physical origin and should be accounted for in one model¹. This could be seen from the qualitatively identical positive linear magnetoresistance while tuning the system from superconductor to the anomalous metal state with all of the gate, field, and temperature parameters. While thermally activated vortex flow regime on the *B*-T plane is well identified, we see that this regime extrapolates to zero temperature, indicating quantum fluctuations could as well involve vortex motion. This suggests that on the $V_{\rm G}$ -B plane, the same vortex liquid state can be identified. On the $V_{\rm G}$ -T plane with the

absence of magnetic field, topological vortices and anti-vortices play a similar role as externalfield-induced vortices, the motion of which could also give rise to a vortex liquid state.

We further discuss the possible role of disorder in this system⁵. Cation interdiffusion²⁵ at the interface introduces disorder as scattering centers for electrons in the Drude metal state. With the onset of pairing, although the Ginzburg-Landau coherence length, i.e., the size of Cooper pairs (~ 100 nm), is also much larger than disorder length scales (~ 1 nm), emergent inhomogeneity of superconducting puddles occurs as shown by scanning probe measurements³¹, consistent with theoretical and numerical predictions indicating that microscopic disorder in 2D naturally gives rise to phase separation^{32–34}. Inter-puddle Josephson coupling is weak in the vortex liquid regime such that vortices and anti-vortices are itinerant. In the anomalous metal regime, however, such coupling is enhanced, realizing particle-hole symmetry, yet strong phase fluctuations³⁵ among different puddles still impose dissipations in transport. Global 2D superconductivity is reached only when the coupling is adequately strong that global phase coherence is achieved.

In conclusion, by unifying the physical picture of the distinct gating, magnetic field, and temperature axes, we show that the anomalous metals are remarkably universal in character: both gate and field tuned samples show quite similar metallic behavior, the hallmark of both being the emergent particle-hole symmetric response, presumably due to pronounced superconducting fluctuations. This should be contrasted with the observation of superconductor-insulator transitions where field tuned and disorder tuned transitions appear to exhibit distinct phenomena³⁶. The robustness of the anomalous metallic phases suggests that quantum fluctuations associated with the superconducting order parameter manifest themselves in similar ways regardless of the presence or absence of time-reversal symmetry.

Methods

Sample. Ultraviolet photolithography was used to define an AlO_x hard mask with a Hall-bar pattern (channel width 400 μ m) on the SrTiO₃ substrate. The 9 unit-cell epitaxial LaAlO₃ was grown with pulsed laser deposition at 775 °C and 1 × 10⁻⁵ Torr of O₂, after pre-annealing at 900 °C in 5 × 10⁻⁶ Torr of O₂. After growth, the sample was post-annealed at 590 °C for 3 hours at 1 bar of O₂. The gold gate electrode was deposited by electron beam evaporation. The gate pattern is defined by photolithography with wet etching. Electrical contacts to the electrodes were made with ultrasonic Al wire-bonding.

Magnetotransport measurements. DC voltages are applied to the gate with respect to the channel. Resistivity measurements were performed using a 100 nA AC current with frequency lower than 200 Hz. Two-wire resistance range from about 0.5 k Ω to 3 k Ω . Strong nonlinear Hall effects are observed at T = 5 K. To correctly estimate the total mobile carriers from the Hall effect, we used the high field limit of the slope (between 13 T and 14 T) of the Hall resistivity. All Hall measurements were obtained from the anti-symmetrized component of the transverse voltage. Low temperature measurements were performed in a dilution refrigerator with a 10-15 mK base temperature measured by a Ruthenium oxide thermometer mounted on the sample space (the temperature quoted in the text and figures). Measurements are performed with low-pass π filters and gold-titanium-plated sapphire plate mounted on the mixing chamber for thermal anchoring of electrons. The cold π filters are individually connected on all wiring leads to the sample. The gold top gate covering the channel and the channel leads on the Hall-bar pattern positioned 9 unit-cell (< 4 nm) away from the conductive interface effectively acts as

low-pass RC filters for all (current and voltage) electrical leads and the channel itself with capacitance of ~ 10 nF and cut-off frequencies ~ 100 kHz. To test the filtering effect of the topgate capacitive configuration, and as a conservative test of the base electron temperature via a high impedance tunnel barrier, we have performed planar tunneling spectroscopy measurements on Ag/LaAlO₃/Nb:STO₃ samples (without the cold π filters or sapphire-plate anchors)^{37,38}. The electronic temperatures obtained by fitting the superconducting gap spectra are shown proportional to thermometer temperature down to below 50 mK.

Data Availability

The data that support the findings of this study are available from the corresponding author upon reasonable request.

Acknowledgements

We thank S. A. Kivelson and A. Kapitulnik for helpful discussions, and Jiachen Yu for experimental assistance. This work was supported by the Department of Energy, Office of Basic Energy Sciences, Division of Materials Sciences and Engineering, under contract DE-AC02-76SF00515. The dilution refrigerator and associated electronics was acquired by the Gordon and Betty Moore Foundation's EPiQS Initiative through Grant GBMF4415 and GBMF9072.

Author Contribution

Z.C. and H.Y.H conceived the experiment. Z.C. synthesized the LaAlO₃/SrTiO₃ interface, fabricated the devices, performed dilution refrigerator measurements, and analyzed the data.

B.Y.W., A.G.S., H.Y., and Y.H. assisted in experiment implementation. S.R. provided theoretical analysis. Z.C., S.R., and H.Y.H wrote the paper with contributions from all co-authors.

Competing Interests

The authors declare that there are no competing interests.

References

- Kapitulnik, A., Kivelson, S. A. & Spivak, B. Colloquium: anomalous metals: failed superconductors. *Rev. Mod. Phys.* 91, 011002 (2019).
- Reyren, N. *et al.* Superconducting interfaces between insulating oxides. *Science* 317, 1196–1199 (2007).
- Caviglia, A. D. *et al.* Electric field control of the LaAlO₃/SrTiO₃ interface ground state.
 Nature 456, 624–627 (2008).
- 4. Bell, C. *et al.* Dominant mobility modulation by the electric field effect at the LaAlO₃/SrTiO₃ interface. *Phys. Rev. Lett.* **103**, 226802 (2009).
- 5. Chen, Z. *et al.* Carrier density and disorder tuned superconductor-metal transition in a two-dimensional electron system. *Nat. Commun.* **9**, 4008 (2018).
- Abrahams, E., Anderson, P. W., Licciardello, D. C. & Ramakrishnan, T. V. Scaling theory of localization: absence of quantum diffusion in two dimensions. *Phys. Rev. Lett.* 42, 673–676 (1979).

- 7. Chakravarty, S., Yin, L. & Abrahams, E. Interactions and scaling in a disordered twodimensional metal. *Phys. Rev. B* **58**, R559(R) (1998).
- Jaeger, H. M., Haviland, D. B., Goldman, a. M. & Orr, B. G. Threshold for superconductivity in ultrathin amorphous gallium films. *Phys. Rev. B* 34, 4920–4923 (1986).
- van der Zant, H. S. J., Fritschy, F. C., Elion, W. J., Geerligs, L. J. & Mooij, J. E. Field-Induced superconductor-to-insulator transitions in Josephson-junction arrays. *Phys. Rev. Lett.* 69, 2971–2974 (1992).
- Ephron, D., Yazdani, A., Kapitulnik, A. & Beasley, M. R. Observation of Quantum Dissipation in the vortex state of a highly disordered superconducting thin film. *Phys. Rev. Lett.* 76, 1529–1532 (1996).
- Mason, N. & Kapitulnik, A. Dissipation Effects on the Superconductor-insulator transition in 2D superconductors. *Phys. Rev. Lett.* 82, 5341–5344 (1999).
- 12. Mason, N. & Kapitulnik, A. True superconductivity in a two-dimensional superconducting-insulating system. *Phys. Rev. B* **64**, 060504(R) (2001).
- Lin, Y.-H., Nelson, J. & Goldman, A. M. Suppression of the Berezinskii-Kosterlitz-Thouless transition in 2D superconductors by macroscopic quantum tunneling. *Phys. Rev. Lett.* 109, 017002 (2012).
- Saito, Y., Kasahara, Y., Ye, J., Iwasa, Y. & Nojima, T. Metallic ground state in an iongated two-dimensional superconductor. *Science* 350, 409–413 (2015).

- Lu, J. M. *et al.* Evidence for two-dimensional Ising superconductivity in gated MoS₂.
 Science 350, 1353–1357 (2015).
- Li, L. *et al.* Anomalous quantum metal in a 2D crystalline superconductor with electronic phase nonuniformity. *Nano Lett.* 19, 4126–4133 (2019).
- Sajadi, E. *et al.* Gate-induced superconductivity in a monolayer topological insulator.
 Science 362, 922–925 (2018).
- Fatemi, V. *et al.* Electrically tunable low-density superconductivity in a monolayer topological insulator. *Science* 362, 926–929 (2018).
- 19. Garcia-Barriocanal, J. *et al.* Electronically driven superconductor-insulator transition in electrostatically doped La₂CuO_{4+ δ} thin films. *Phys. Rev. B* **87**, 024509 (2013).
- Yang, C. *et al.* Intermediate bosonic metallic state in the superconductor-insulator transition. *Science* 366, 1505–1509 (2019).
- Eley, S., Gopalakrishnan, S., Goldbart, P. M. & Mason, N. Approaching zero-temperature metallic states in mesoscopic superconductor-normal-superconductor arrays. *Nat. Phys.* 8, 59–62 (2012).
- 22. Han, Z. *et al.* Collapse of superconductivity in a hybrid tin–graphene Josephson junction array. *Nat. Phys.* **10**, 380–386 (2014).
- Bøttcher, C. G. L. *et al.* Superconducting, insulating and anomalous metallic regimes in a gated two-dimensional semiconductor–superconductor array. *Nat. Phys.* 14, 1138–1144 (2018).

- Breznay, N. P. & Kapitulnik, A. Particle-hole symmetry reveals failed superconductivity in the metallic phase of two-dimensional superconducting films. *Sci. Adv.* 3, e1700612 (2017).
- Nakagawa, N., Hwang, H. Y. & Muller, D. A. Why some interfaces cannot be sharp. *Nat. Mater.* 5, 204–209 (2006).
- 26. Chen, Z. *et al.* Dual-gate modulation of carrier density and disorder in an oxide twodimensional electron system. *Nano Lett.* **16**, 6130–6136 (2016).
- Bardeen, J. & Stephen, M. J. Theory of the motion of vortices in superconductors. *Phys. Rev.* 140, A1197–A1207 (1965).
- Feigel'man, M. V., Geshkenbein, V. B. & Larkin, A. I. Pinning and creep in layered superconductors. *Phys. C Supercond.* 167, 177–187 (1990).
- 29. Dorsey, A. T. Vortex motion and the Hall effect in type-II superconductors: A timedependent Ginzburg-Landau theory approach. *Phys. Rev. B* **46**, 8376–8392 (1992).
- 30. Aslamasov, L. G. & Larkin, A. I. The influence of fluctuation pairing of electrons on the conductivity of normal metal. *Phys. Lett. A* **26**, 238–239 (1968).
- Bert, J. A. *et al.* Direct imaging of the coexistence of ferromagnetism and superconductivity at the LaAlO₃/SrTiO₃ interface. *Nat. Phys.* 7, 767–771 (2011).
- Dubi, Y., Meir, Y. & Avishai, Y. Nature of the superconductor-insulator transition in disordered superconductors. *Nature* 449, 876-880 (2007).
- 33. Bouadim, K., Loh, Y. L., Randeria, M. & Trivedi, N. Single- and two-particle energy gaps

across the disorder-driven superconductor-insulator transition. *Nat. Phys.* **7**, 884–889 (2011).

- Scopigno, N. *et al.* Phase separation from electron confinement at oxide interfaces. *Phys. Rev. Lett.* **116**, 026804 (2016).
- 35. Singh, G. *et al.* Competition between electron pairing and phase coherence in superconducting interfaces. *Nat. Commun.* **9**, 407 (2018).
- Steiner, M. & Kapitulnik, A. Superconductivity in the insulating phase above the field-tuned superconductor-insulator transition in disordered indium oxide films. *Phys. C Supercond.* 422, 16–26 (2005).
- Swartz, A. G. *et al.* Polaronic behavior in a weak-coupling superconductor. *PNAS* 115, 1475–1480 (2018).
- Swartz, A. G. *et al.* Superconducting tunneling spectroscopy of spin-orbit coupling and orbital depairing in Nb:SrTiO₃. *Phys. Rev. Lett.* **121**, 167003 (2018).

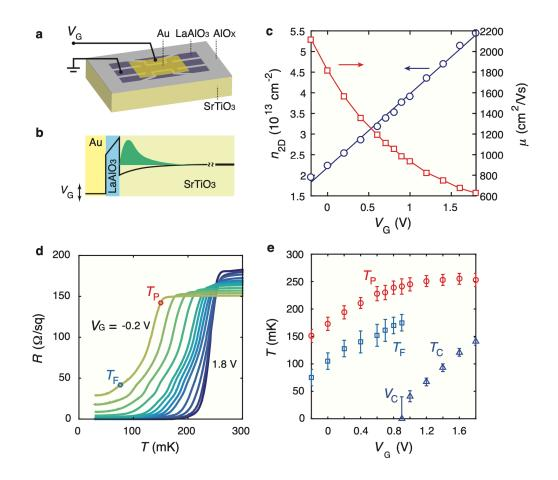


Figure 1 | Resistivity-versus-temperature (*R-T*) characterization of the gated LaAlO₃/SrTiO₃ interface. (a) Schematic of a Au top-gated LaAlO₃/SrTiO₃ device. 9 unit cells of epitaxial LaAlO₃ is grown by pulsed laser deposition on top of SrTiO₃ substrate with prepatterned AlOx hard mask. Channel width is 400 micrometers. (b) Schematic diagram for the electrons confined at the interface with density tunable by the top gold gate. The black solid line represents the conduction band bottom. The green shade represents the electron density distribution of the confined electrons. (c) Gate modulation of carrier density (circles) and mobility (squares) at *T* = 5 K. The blue solid line is a linear fit to the circles. Red solid curve is a guide to the eyes. (d) *R*-*T* curves as *V*_G is tuned from – 0.2 V to 1.8 V. Red and blue circles show examples on one curve for the characteristic temperature scales *T*_P and *T*_F (extracted from the peaks of the second derivatives $-d^2R/dT^2$), respectively. (e) *T*_P, *T*_F, and *T*_C as functions of *V*_G. Navy triangles, blue squares, and red circles represent *T*_C, *T*_F, and *T*_P, respectively. The critical voltage *V*_C is determined by the intersect when extrapolating *T*_C to zero. Errorbars represent confidence intervals. All data in this figure are from Sample A.

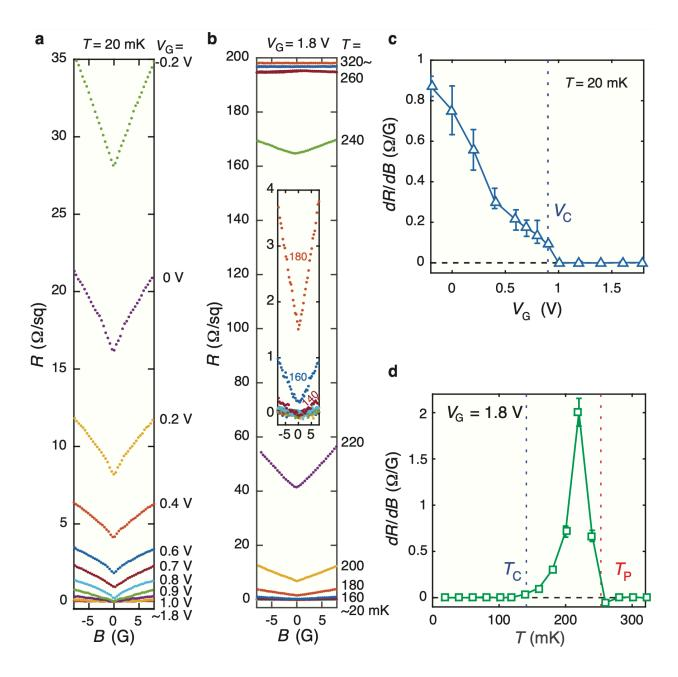


Figure 2 | Magnetoresistance as a probe of quantum and thermal phase transitions. (a)(b), Magnetoresistance in the vicinity of zero magnetic field, with varying gate voltage and fixed T =20 mK and varying temperature and fixed VG = 1.8 V, respectively. Inset of (b) is a zoom-in for temperature below 200 mK. (c)(d), dR/dB near B = 0 as a function of V_G and T, calculated from **a** and **b**, respectively. Horizontal dashed lines show zero. Vertical dotted lines correspond to V_C , T_C and T_P , determined from Figure 1. Errorbars represent confidence intervals. All data in this figure are from Sample A.

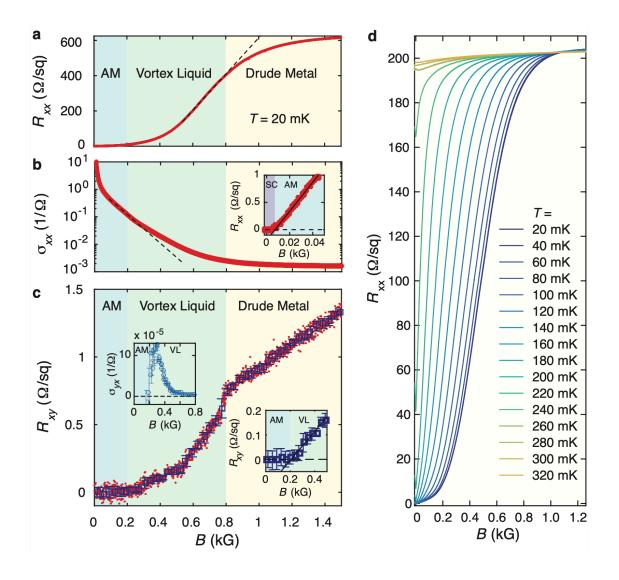


Figure 3 | Magnetic field tuned superconductor-metal transition. a and b, Resistivity-versusmagnetic field (*R-B*) and conductivity-versus-magnetic field curves measured at T = 20 mK and $V_G = 1.8$ V in sample B, respectively. The dashed lines are an exponential fit for low field data and a linear fit for the intermediate field data in a and b, respectively. The inset of b is a magnification of the low field data in linear scale to show the small superconducting regime. SC: superconductor. AM: anomalous metal. c, Hall resistivity as a function of magnetic field at T =20 mK and $V_G = 1.8$ V in sample B. Red dots are raw data. Blue squares are moving averages of the raw data. The lower inset is a magnification of the low field data to show the onset of nonzero Hall resistivity. The upper inset shows the transverse conductivity σ_{yx} as a function of magnetic field. VL: vortex liquid. Errorbars represent standard deviations. d, *R-B* curves at different temperatures of sample A.

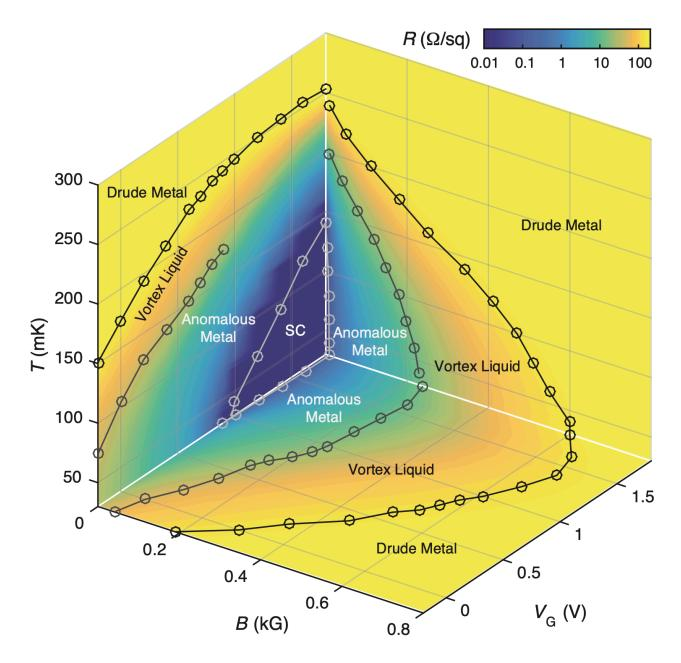


Figure 4 | Global phase diagram in the (V_G , B, T) parameter space. Transitions/crossovers points are defined by methods discussed in the main text. Note that on the (V_G , B) and (B, T) planes, the superconducting (SC) regime has a very small experimental width along the B axis. Color scale in the background shows the interpolated resistivity. All data in this figure are from Sample A.