Observation of anti-parity-time-symmetry, phase transitions and exceptional points in an optical fibre

Arik Bergman^{1,2,*}, Robert Duggan^{2,3}, Kavita Sharma¹, Moshe Tur⁴, Avi Zadok^{1,*} and Andrea Alù^{2,3,5,*}

¹Faculty of Engineering and Institute for Nano-Technology and Advanced Materials, Bar-Ilan University, Ramat-Gan 5290002, Israel

²Photonics Initiative, Advanced Science Research Center, City University of New York, New York, New York 10031, USA

³Department of Electrical and Computer Engineering, University of Texas at Austin, Austin, Texas, 78712, USA

⁴School of Electrical Engineering, Tel-Aviv University, Tel-Aviv 6997801, Israel

⁵Physics Program, Graduate Center, City University of New York, New York, New York 10026, USA

*Correspondence to be addressed to: aalu@gc.cuny.edu; Avinoam.Zadok@biu.ac.il; Bergman.Arik@gmail.com

Abstract

The exotic physics emerging in non-Hermitian systems with balanced distributions of gain and loss has drawn a great deal of attention in recent years. These systems exhibit phase transitions and exceptional point singularities in their spectra, at which eigen-values and eigen-modes coalesce and the overall dimensionality is reduced. Among several peculiar phenomena observed at exceptional points, an especially intriguing property, with relevant practical potential, consists in the inherently enhanced sensitivity to small-scale perturbations. So far, however, these principles have been implemented at the expenses of precise fabrication and tuning requirements, involving tailored nano-structured devices with controlled distributions of optical gain and loss. In this work, anti-parity-time symmetric phase transitions and exceptional point singularities are demonstrated in a single strand of standard singlemode telecommunication fibre, using a setup consisting of entirely of off-the-shelf components. Two propagating signals are amplified and coupled through stimulated Brillouin scattering, which makes the process non-Hermitian and enables exquisite control over gain and loss. Singular response to small variations around the exceptional point and topological features arising around this singularity are experimentally demonstrated with large precision, enabling robustly enhanced spectral response to small-scale changes in the Brillouin frequency shift. Our findings open exciting opportunities for the exploration of non-Hermitian phenomena over a table-top setup, with straightforward extensions to higher-order Hamiltonians and applications in quantum optics, nanophotonics and sensing.

Introduction

Two-level systems are widely studied in several branches of physics, as they can capture a wide range of phenomena in nature. In most scenarios of interest, their dynamics are well characterized by a 2x2 Hermitian Hamiltonian, which entails real eigen-values and a unitary evolution. Non-conserving systems, with loss and/or gain, are instead described by non-Hermitian Hamiltonians, which generally correspond to complex eigen-values. Real eigen-values can arise in such systems if they obey parity-time (PT) symmetry¹, i.e., if loss and gain are suitably balanced in space. As the non-Hermiticity parameter varies, PT-symmetric systems experience a phase transition, after which their eigen-values become complex. This broken phase arises at the exceptional point (EP) of the system, at which the two eigen-values and eigen-modes coalesce into one². The eigen-values around the EP are extremely sensitive to perturbations in the system parameters, hence EP physics has been raising great interest in recent years³, both from the fundamental research standpoint and in the context of various signal processing and sensing applications⁴.

Non-Hermitian system dynamics and EP singularities have been demonstrated in a number of physical platforms to date^{5–15}. For the most part, optics-based realizations have made use of integrated nanophotonic devices and nano-structures^{16–22}, typically relying on coupled micro-resonators with careful control over resonance frequencies, gain and loss balance, and coupling strength. Integrated micro- and nano-devices are compact and provide large design freedom, but at the same time fabrication process

variations make the EP singularity difficult to reach, and the post-fabrication tuning of these systems is inherently limited. Moreover, nano-fabrication of specialty devices restricts the compatibility and integration of non-Hermitian systems within standard platforms.

In this work, we precisely control the dynamics of a non-Hermitian two-level system around its EP based on the propagation of light in standard telecommunication single-mode fibres, creating an anti-PT-symmetric system, and taking advantage of the precise control of signal propagation enabled by Brillouin scattering processes. Our degrees of freedom are two continuous probe signals with precise frequency detuning, on the order of 1 MHz. The two tones are amplified or depleted by a pair of continuous counter-propagating pump waves through backward simulated Brillouin scattering (backward SBS)²³, providing careful control of gain and loss along the fibre. This process is most efficient when the frequency separation between pumps and probes equals the Brillouin frequency shift (BFS) of the fibre. The SBS interaction also controls the coupling between the two probe tones through Brillouin-enhanced four-wave mixing (BE-FWM), a process first demonstrated in liquid cells over 40 years ago²⁴, and extensively studied in optical fibres²⁵, nonlinear glass²⁶ and integrated silicon devices²⁷. Proposed applications of these processes include optical phase conjugation²⁸, all-optical calculus²⁹, coherent acousto-optic memory³⁰, ultrahigh-resolution optical spectrometry³¹, and sensing of temperature, strain and refractive index³²⁻³⁴. Here we take advantage of this interaction to demonstrate the dynamics of non-Hermitian systems around the EP.

Our optical fibre platform provides precise control over coupling strength, frequency separation between the probe tones and detuning from the BFS of the fibre, ideal to demonstrate precise tuning of the system parameters around its EP. Quite remarkably, all employed components in our experiments are readily accessible in most optics labs, and no fabrication is necessary. When the frequency detuning between the two tones and pumps' powers are properly adjusted, we are able to observe a phase transition between anti-PT-symmetric and broken-symmetry regimes, passing through an EP, clearly demonstrating coalescence of the eigen-values. Close to the EP singularity, the system shows enhanced spectral response to small-scale variations in the BFS. These changes may be used to resolve extremely small changes in temperature and axial strain in the fibre^{35,36}, up to temperature changes of 0.1 degrees Kelvin or 2 ppm of axial strain in the fibre, since the BFS at telecommunication wavelengths increases by approximately 1 MHz per degree Kelvin³⁵ or 20 ppm of axial strain^{36,37}.

Our fibre platform also provides an exciting opportunity to study the topological features of non-Hermitian systems around EPs as we intentionally detune the frequency separation between the probe tones and the offset between probes and pumps from the BFS. The topology of non-Hermitian degeneracies has drawn significant attention in recent years³⁸, triggered by the discovery of an asymmetry in the Riemann surfaces around the EP^{39,40}. Adiabatic dynamic variations of the system parameters encircling an EP lead to asymmetric energy transfer⁴¹ and mode switching⁴². Similarly, stationary eigen-modes have also been shown to accumulate a geometric phase after encircling an EP⁴³. In our system, non-trivial topology arises in the plane spanned by the offset from the BFS and the ratio between coupling and frequency detuning of the two tones. Based on these principles, we demonstrate significant linewidth squeezing and the emergence of a discontinuity in the Brillouin spectra of the eigen-modes as we cross the EP.

Results

Principle of Operation

The process at the basis of our findings is illustrated in Fig. 1(a). A pair of comparatively strong continuous pump waves is launched into one end of a standard single-mode fibre [point (2) in the figure]. The two tones are of equal power P_P , and they are detuned by a frequency difference $\Delta\nu\sim1$ MHz, which can be precisely controlled. A pair of continuous optical probe tones is launched into the opposite end of the same fibre [point (1)]. The probe frequencies are separated by the same

frequency difference $\Delta \nu$. The frequency of the upper (lower) pump tone is set to be higher than the one of the upper (lower) probe tone by the BFS ν_B of the fibre [see Fig. 1(b); in the figure, variations around ν_B , relevant for the following discussion, are marked with $\Delta \nu_B$]. This choice leads to strong SBS interactions between pumps and probes, which introduce a controlled coupling between the two probe tones. The probes' power levels are much weaker than the pumps, and the polarization states of all four waves are aligned throughout the fibre, since we consider a total length L shorter than the beat length of residual linear birefringence⁴⁴ to maintain polarization alignment. We also note that compared to other Brillouin-based anti-PT-symmetric approaches, our probe tones do not need to be spaced by the BFS^{22,45}, affording us great flexibility and, down the line, the freedom to add even more probes.

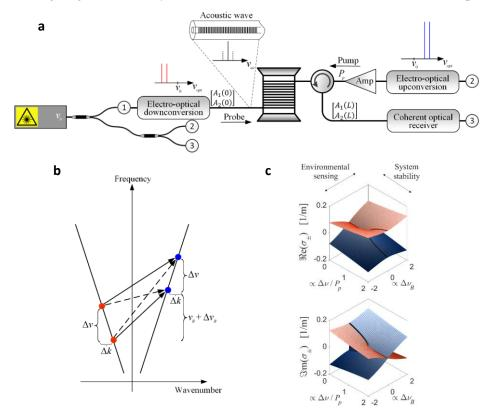


Figure 1. Anti-PT-symmetric Brillouin-enhanced four-wave mixing process. (a) Schematic view of the fibre platform at the basis of our experiments. All optical signals are synthesized from a single, narrow-band laser diode. Electro-optic modulation is used to prepare the input probe states, as well as the SBS pumps. Coherent detection fully recovers the output probe states. (b) Phase-matching diagram of the participating signals. Both resonant and off-resonant Brillouin interactions (solid and dotted black lines) take place in the fibre. Off-resonance interactions are significant since the detuning $\Delta \nu$ is much smaller than the Brillouin linewidth. (c) Dependence of the probe eigen-values σ_{\pm} on the system (ratio between frequency detuning $\Delta \nu$ and SBS pump power P_P) and environmental (manifested through changes in the Brillouin resonance frequency $\Delta \nu_B$) conditions. The bold line refers to a system tuned to the SBS resonance ($\Delta \nu_B = 0$), highlighting the transition from anti-PT-symmetric to a broken-symmetry regime, through the EP (see also experimental results in Fig. 2).

Backward SBS interactions between pumps and probes generate longitudinal acoustic waves within the fibre at frequencies ν_B , $\nu_B - \Delta \nu$ and $\nu_B + \Delta \nu$ (see Supplementary Information). The detuning $\Delta \nu$ is much smaller than the SBS linewidth $\Gamma_B/2\pi \sim 30$ MHz, hence all three acoustic wave components are significant. The generated acoustic waves mediate the transfer of power from the pump to the probe tones. However, since the SBS gain is only few dB, we may safely assume that the pumps stay undepleted and their power is constant along the entire fibre.

The vector $\vec{A}(z) = [A_1(z), A_2(z)]^T$ contains the complex amplitudes $A_{1,2}$ of the probe tones as a function of position z, and the wavenumber mismatch between the pair of probe tones is $\Delta k = 2\pi n \Delta v/c$, where c is the speed of light in vacuum and n is the effective refractive index of the optical mode. The evolution of $\vec{A}(z)$ under steady-state conditions is described by $i\partial \vec{A}/\partial z = \mathcal{H}_0 \vec{A}$, with the 2×2 anti-PT-symmetric Hamiltonian (see Supplementary Information):

$$\mathcal{H}_{0} \approx \begin{bmatrix} -\left(\Delta k + \frac{\gamma}{2} P_{p} \Delta\right) + i \gamma P_{p} & i \frac{\gamma}{2} P_{p} \\ i \frac{\gamma}{2} P_{p} & \left(\Delta k + \frac{\gamma}{2} P_{p} \Delta\right) + i \gamma P_{p} \end{bmatrix} \equiv \begin{bmatrix} -\widetilde{\Delta k} + i g & i g/2 \\ i g/2 & \widetilde{\Delta k} + i g \end{bmatrix}. \tag{1}$$

Here, γ is the SBS gain coefficient in units of W⁻¹×m⁻¹ and $\Delta \equiv 2(2\pi \cdot \Delta \nu)/\Gamma_B$ is the normalized detuning between probe tones. The Hamiltonian includes SBS amplification of each probe tone $ig \equiv i\gamma P_p$, the coupling between probes $ig/2 \equiv i\frac{\gamma}{2}P_p$, and the total wavenumber mismatch $\widetilde{\Delta k} \equiv \left(\Delta k + \frac{\gamma}{2}P_p\Delta\right)$, which is the sum of Δk and the additional contribution stemming from complex-valued Brillouin gain induced by the two off-resonant acoustic waves. Eq. (1) is valid under the slowly varying envelope approximation and neglects linear losses, which are much smaller than the Brillouin gain in our setup. The Hamiltonian is non-Hermitian and satisfies anti-PT-symmetry 9,10,46,47 , since its diagonal and off-diagonal terms obey the relations $\mathfrak{Im}(h_{11}) = \mathfrak{Im}(h_{22})$ and $h_{21} = -h_{12}^*$. The imaginary coupling is due to the joint amplification or depletion of the probes through the acoustic modes, depending on their relative phases. The eigen-values σ_{\pm} are the roots of the characteristic polynomial $\det(\mathcal{H}_0 - \sigma I) = 0$, where I is the identity matrix:

$$\sigma_{\pm} = ig \pm \sqrt{\widetilde{\Delta k}^2 - (g/2)^2}.$$
 (2)

An EP singularity is reached when the wavenumber mismatch equals the coupling strength: $\widetilde{\Delta k} = g/2$. In our system, this requirement is met when pump power and frequency detuning are balanced:

$$\Delta v_{EP} = \gamma P_p / \left[4\pi \left(\frac{n}{c} + \gamma P_p \frac{1}{\Gamma_R} \right) \right]. \tag{3}$$

In Fig. 1(c), we show the real and imaginary parts of the probe eigen-values σ_{\pm} as system parameters (ratio between frequency detuning $\Delta\nu$ and SBS pump power P_P) and environmental conditions (manifested through changes in the Brillouin resonance frequency $\Delta\nu_B$) are varied, highlighting interesting topological features arising around the EP. In particular, we observe two interweaving Riemann surfaces centred around the EP and, when the system is tuned to the SBS resonance ($\Delta\nu_B=0$, bold line in the figure), the eigen-values traverse along the cuts across the Riemann sheets (black curves) as the ratio $\Delta\nu/P_P$ is varied. Adiabatically changing these parameters provides exotic topological features, which we explored and discussed in the following sections.

The BE-FWM process generally generates additional spectral sidebands of the input probe tones at frequency intervals of $\Delta \nu^{48,49}$, which grow as cascaded SBS processes accumulate^{48,49}. Hence, a complete description of the probe propagation would require considering additional tones in (1), which makes the system higher-dimensional. However, for our system parameters and the considered fibre length, the key predictions of our simplified 2D model hold very well, as seen by our experimental demonstration of EP singularity and phase transition presented in the next section.

Experimental demonstration of EP singularity and symmetry breaking

Figure 2 presents the real and imaginary parts of the two eigen-values σ_{\pm} as a function of $\Delta \nu$, with P_P = 27 dBm, comparing their dispersion predicted by Eq. (2) (solid lines) with the retrieved data from measurements (dots). The measurement setup and protocols are described in detail in Methods, and the

mean value $\overline{\sigma} = (\sigma_+ + \sigma_-)/2$ has been subtracted for convenience. For large values of detuning $\Delta \nu >$ Δv_{EP} , the two eigen-values have the same imaginary part, whereas their real parts differ. As the detuning is reduced, they coalesce at an EP singularity at $\Delta v_{EP} = 1.145$ MHz. Below the EP, the two eigen-values acquire different imaginary parts, manifesting a phase transition and broken symmetry. The measured splitting of the eigen-values agrees very well with our analytical predictions, with discrepancies in the order of 0.001 m⁻¹ that may be attributed to various issues: residual imbalance between power levels of the two pump tones, the onset of cascaded SBS processes, small-scale polarization variations affecting the Brillouin gain and coupling strength, and temperature instabilities modifying the BFS. The eigenvalues exhibit drastically enhanced sensitivity to variations in $\Delta \nu$ in the EP proximity: the difference between imaginary (real) parts of σ_{\pm} scales with $\sqrt{|\Delta \nu - \Delta \nu_{EP}|}$ when $\Delta \nu$ approaches $\Delta \nu_{EP}$ from below (above), in agreement with predictions in other photonic platforms. Further away from the EP, the splitting of eigen-values approaches the linear dependence $|\Delta v - \Delta v_{EP}|$, as expected. The onset of the EP, the phase transition and square-root-like dispersion around the EP are all remarkably retrieved in our experiments. Compared to previous experiments in other platforms, the simplicity of our layout and the robust control enabled by SBS processes allow us to resolve the dynamics around the EP with very sharp resolution.

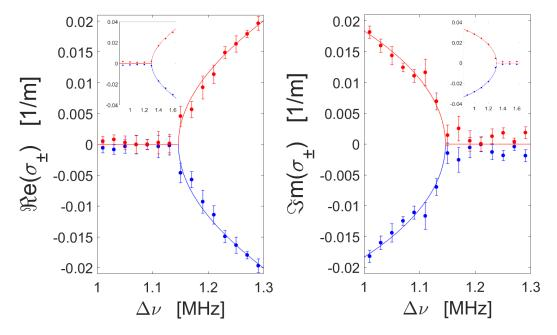


Figure 2. **EP** singularity and anti-PT-symmetry breaking. Measured (dots) and theoretical (solid lines) \Re (left) and \Im m (right) parts of the eigen-values of the system. The means of the two eigen-values have been subtracted. Each point is an average of four measurements and the error bars denote one standard deviation. The phase transition and square-root-like dispersion around the EP is evident. Insets show results over a larger, more coarse scanning range $\Delta \nu$, to highlight the transition towards linear dependence away from the EP.

Enhanced sensitivity to changes in Brillouin frequency shift

The enhanced response to perturbations of the system parameters in the vicinity of the EP, as observed in Fig. 2, can also help detect small changes in the BFS ν_B . Consider a frequency offset between the pairs of pump and probe tones that is modified from precisely ν_B to $\nu_B + \Delta \nu_B$ (see also Fig. 1(b)), where $\Delta \nu_B$ is on the order of a few MHz or less. When the normalized detuning is sufficiently small, $\Delta_B \equiv 2(2\pi \cdot \Delta \nu_B)/\Gamma_B \ll 1$, the Hamiltonian of the modified system can be approximated as (see Supplementary Information):

$$\mathcal{H} \approx \mathcal{H}_0 + \frac{g}{2} \Delta_B \begin{bmatrix} 2 & 1 \\ 1 & 2 \end{bmatrix},\tag{4}$$

with eigen-values:

$$\sigma_{\pm} \approx ig + g\Delta_B \pm \sqrt{\widetilde{\Delta k}^2 - (g/2)^2 + ig^2\Delta_B/2}.$$
 (5)

For small $\Delta_B \neq 0$, the EP singularity cannot be reached using pump waves of equal powers, but when the pump power P_p and probe pair detuning $\Delta \nu$ satisfy the EP condition of the unperturbed system (3), the difference between the two eigen-values is proportional to $\sqrt{\Delta_B}$:

$$\Delta \sigma(\Delta \nu_B) \equiv (\sigma_+ - \sigma_-)/2 \approx \sqrt{i/2} g \sqrt{\Delta_B}.$$
 (6)

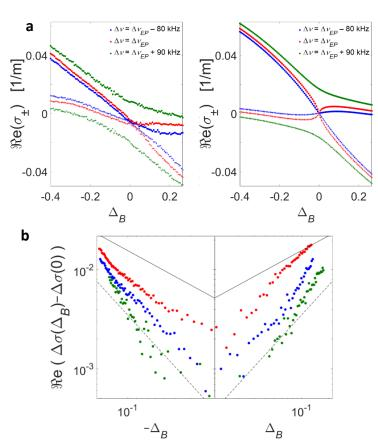


Figure 3. Enhanced sensitivity of the eigen-values to deviations from the BFS at the EP. (a) Measured (left) and calculated (right) \Re of the eigen-values σ_{\pm} as a function of small offsets from the BFS. The frequency detuning between the two probe tones was adjusted above the EP (green, anti-PT-symmetric regime), at the EP (red), or below the EP (blue, broken-symmetry regime), see legends. The real parts of the eigen-values repel each other at the anti-PT-symmetric regime and coalesce at the Brillouin resonance when the symmetry is broken. (b) Measured changes in the splitting of eigen-values as a function of detuning from the BFS: $\Re[\Delta\sigma(\Delta\nu_B) - \Delta\sigma(0)]$ (logarithmic scale). The colors follow the same legend as in (a). The response is the largest when $\Delta\nu$ approaches $\Delta\nu_{EP}$ (red dots). The logarithmic slope at the EP is smaller than the slopes obtained for $\Delta\nu$ below (blue dots) or above (green dots) the EP. The solid and dotted black lines mark the square root and linear dependence of the splitting on $\Delta_B/2$, respectively.

Therefore, the system in the vicinity of its EP is extremely sensitive not only to small changes in $\Delta\nu$, but also to changes in the BFS $\Delta\nu_B$, with similar square-root dependence. The splitting also scales with

the Brillouin gain coefficient, in similarity to the SBS gain in uncoupled interactions. Changes to the BFS would be easier to observe in systems with larger Brillouin gain, such as highly nonlinear waveguides^{26,27,30,48}. Even greater sensitivity may be obtained with higher-order EPs, arising when considering a larger number of probe tones within the same experimental platform.

Figure 3 shows our observation of enhanced sensitivity to BFS variations in the vicinity of the EP, for a pump power $P_P = 28$ dBm. The system eigen-values σ_{\pm} were retrieved for different values of $\Delta \nu$ and of the frequency separation between pump and probe pairs, yielding maximum sensitivity for $\nu_B = 10.7583$ GHz ± 50 kHz and probe detuning $\Delta \nu_{EP} = 1.31\pm0.01$ MHz. The residual uncertainty in the estimate of ν_B corresponds to variations in temperature of ± 0.05 degrees Kelvin³⁵. The uncontrolled laboratory temperature may well have changed over a comparable range during the data acquisition time of about 5 minutes, hence even smaller changes in BFS may be observed in a thermally stable environment. Likewise, a reduction of experimental uncertainty in $\Delta \nu_{EP}$ below 10 kHz would require stabilization of the SBS gain within 0.1%. This condition is difficultly met in the open-loop operation of our platform. The observed precision of BFS measurements shown here therefore represents a lower bound on the attainable sensitivity in better controlled environments.

Figure 3(a) shows measured (left) and calculated (right) real parts of σ_{\pm} as a function of a small offset Δv_B from the estimated BFS at three different settings of probe pair detuning Δv . In all traces, the minimum separation $\Re(\Delta\sigma)$ is observed near $\Delta\nu_B=0$. In the anti-PT-symmetric regime ($\Delta\nu=\Delta\nu_{EP}$ + 90 kHz, green trace), we observe an avoided crossing for the real parts of the two eigen-values with a nonzero separation even with $\Delta v_B = 0$ (see also Fig. 1(c)). In the broken-symmetry regime ($\Delta v =$ Δv_{EP} – 80 kHz, blue trace), and at the EP ($\Delta v = \Delta v_{EP}$, red trace), the real parts of the two eigen-values do coalesce at $\Delta v_B = 0$. The slopes of the eigen-values at the crossing point are higher when the system is at the EP, highlighting the enhanced sensitivity to Δv_B . This property is further illustrated in Fig. 3(b), which shows on a logarithmic scale the effect of Δv_B on the splitting $\Re [\Delta \sigma(\Delta v_B) - \Delta \sigma(0)]$. The experimental uncertainty in the eigen-values splitting is in the order of 0.0015 m⁻¹, hence smaller differences can be disregarded. The measured slope of the trace at $\Delta v = \Delta v_{EP}$ is smaller than the slopes obtained for $\Delta \nu$ below or above the EP, as expected. Enhanced response to small $\Delta \nu_B$ in the EP proximity was also found for the imaginary parts of the eigen-values. However, a complete quantitative description of the imaginary parts of σ_+ on such a fine scale requires that our model is extended to account for BE-FWM generation of additional probe sidebands, beyond the zero-th order sidebands considered in our analysis.

Adiabatic encircling of the EP and its topological nature

Deviations from the BFS also allow exploring the topological features associated with the EP supported by our platform. Figure 4(a) shows the calculated Reimann sheets of our Hamiltonian as a function of the relative probe pair detuning $2\widetilde{\Delta k}/g$ and offset Δ_B from the BFS. The surfaces representing the imaginary parts of the two eigen-values intersect each other in the plane $\Delta_B = 0$, whereas the real parts avoid crossing. This difference between real and imaginary parts is introduced by the offset Δ_B . As seen in Eq. (4), the perturbation due to Δ_B introduces real-valued coupling to the modified system Hamiltonian \mathcal{H} , whereas the coupling term between the tones in \mathcal{H}_0 is purely imaginary. As a result, the real part of the splitting between the roots of $\det(\mathcal{H} - \sigma I) = 0$ [Eq. (5)] is an even function of Δ_B , while the imaginary part is odd. In addition, the imaginary part has a discontinuity at $\{\widetilde{\Delta k} < g/2, \Delta_B = 0\}$, but the real parts are equal on this line. Hence, for the eigen-values to continuously change across this line, they have to switch their values (red surface to blue surface). These considerations do not apply for $\{\widetilde{\Delta k} > g/2, \Delta_B = 0\}$, so for one turn around the EP in parameter space of Fig. 4(a) we expect one swap of the eigen-values (see the rectangular-spring-shaped black curves in the figure).

This observation is consistent with the topological nature of exceptional points, which manifests itself in the swapping of eigen-modes under an adiabatic encircling of the EP in parameter space^{39–42}. This

encircling can be achieved in our system by varying $\Delta \nu$ and $\Delta \nu_B$. From our experimentally recovered eigen-values, we clearly observe this topological feature in Fig. 4(b). As we track the eigen-values around the EP, we are able to experimentally observe the swap. This observation confirms that robust topological modal transfer may be possible in our fibre platform. Note that in our setup we cannot continuously change the parameters under a single excitation, as in ref.^{41,42}, but we retrieve the eigenvalues as we modify the driving conditions. We therefore do not directly observe handedness-dependent energy transfer, but, as evident in Fig. 4, our system nonetheless provides all the knobs to observe such a phenomenon. For instance, by introducing variations of backward SBS pumps as a function of z along the fibre, probe pulses may find different pump conditions as they propagate, enabling a direct observation of topological modal transfer.

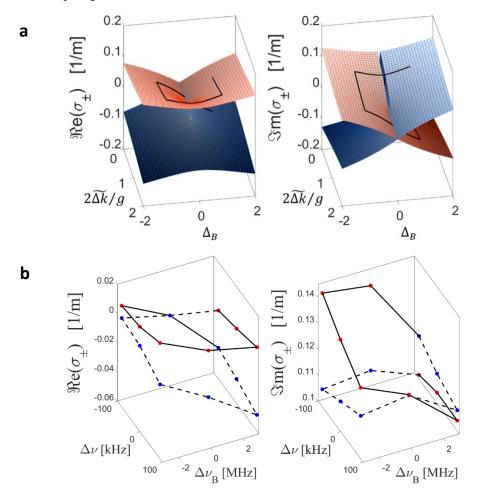


Figure 4. **Topological encircling of EP by detuning from the BFS.** (a) \Re e (left) and \Im m (right) parts of the eigen-values of the system σ_+ (red) and σ_- (blue), as a function of the offset Δ_B from the BFS and the ratio between detuning and coupling $2\widetilde{\Delta k}/g$. The means of the two eigen-values have been subtracted for convenience. The solid black line denotes the clockwise trajectory of σ_+ , showing the swap with σ_- after one round trip. (b) Traces of real and imaginary parts of the experimentally measured eigen-values as the frequency difference between probes $\Delta \nu$ and offset of the probes from the Brillouin resonance $\Delta \nu_B$ are varied around the EP. The solid and dotted black lines denote the clockwise trajectories of σ_+ and σ_- , respectively. The eigen-values swap after one round trip.

Narrowing of Brillouin gain spectra near the EP

The enhanced response of our platform to small-scale deviations from the BFS around the EP may be also leveraged in exploring their effect on modifications of the Brillouin gain spectra. In the anti-PT-

symmetric region ($\Delta\nu\gg\Delta\nu_{EP}$), the output response is Lorentzian with linewidth Γ_B . As we approach and cross the EP, however, the spectral response changes dramatically. Fig. 5 shows measurements and calculations of the output probe vector $\vec{A}(L)$, projected onto the basis spanned by the eigen-modes of the system (see Supplementary Information). We considered three distinct realizations, with $\Delta\nu=\Delta\nu_{EP}+90~\rm kHz$, $\Delta\nu=\Delta\nu_{EP}$ and $\Delta\nu=\Delta\nu_{EP}-80~\rm kHz$, as above. In each of them, the detuning Δ_B was scanned within the range $\pm 0.23~(\Delta\nu_B$ between $\pm 3.5~\rm MHz$), and the input probe vector was scanned over N=18 states of the form $\vec{A}(0)=[1~\exp(j\varphi_m)]^T$, $\varphi_m=2\pi m/N$, m=1~...N. All input states were chosen with equal magnitudes of the two tones to reduce detrimental effects of residual nonlinearities in the optical modulators. This choice also addresses constructive and destructive interference between the two tones. The figure shows the squared moduli of the two output probe wave components $\left|A_{1,2}(L)\right|^2$ in the eigen-vector basis of $\mathcal{H}(\Delta\nu,\Delta_B)$, as a function of φ_m and Δ_B .

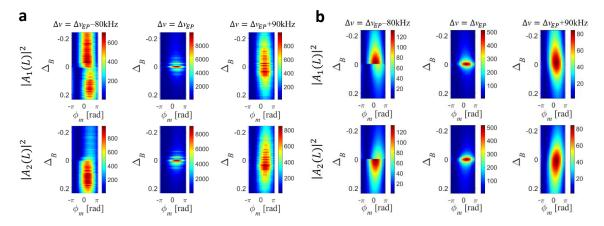


Figure 5. Enhanced response to small-scale variations from the BFS in the propagation of individual input states. (a) Measured and (b) calculated squared moduli of the output probe wave components as a function of the relative phase φ_m between the input tones and Δ_B , in the eigen-vector basis of $\mathcal{H}(\Delta \nu, \Delta_B)$. The top (bottom) row presents projection on the first (second) eigen-vector. The frequency detuning between the two probe tones $\Delta \nu$ was fixed above the EP (right, anti-PT-symmetric regime), at the EP (centre), or below the EP (left, broken-symmetry regime). The two output projections exhibit significant squeezing of the Brillouin spectrum when the system approaches the EP from the anti-PT-symmetric regime. Past the EP, asymmetry appears between the two output projections with respect to Δ_B , with discontinuity at the BFS.

In the anti-PT-symmetric regime ($\Delta \nu = \Delta \nu_{EP} + 90 \, \text{kHz}$), the linewidth of SBS amplification is reduced to 4.4 MHz due to the coupling between the probe tones. Unlike the uncoupled case, the output tones become strongly dependent on the choice of φ_m : projections on the two eigen-vectors may vary by two orders of magnitude, implying constructive or destructive interference. When the system operates at the EP (with experimental uncertainty of $\pm 10 \, \text{kHz}$ as discussed above), the output probe tones exhibit even more pronounced spectral squeezing, with a linewidth of only 400 kHz. Furthermore, the projections on the eigen-values vary by three orders of magnitude among different input phases φ_m . Below the EP ($\Delta \nu = \Delta \nu_{EP} - 80 \, \text{kHz}$), asymmetry appears between the two output projections with respect to Δ_B , with discontinuity at the BFS. These observations are well supported by the predictions of our model and confirm the EP singularity and its effect on the output spectra. They also provide evidence of the phase transition in the propagation of the eigen-mode input states, and not only in the spectra of the eigen-values. These results may offer an interesting opportunity for robust mode conversion and sensing.

Discussion

In this work, we have implemented a non-Hermitian platform in a standard single-mode telecommunication fibre based on the propagation of two continuous probe waves, amplified and

coupled through a backward SBS process. The eigen-values of the system depend on the frequency separation between the tones and the SBS pump power. In precisely controlling these two parameters, the system can be brought from an anti-PT-symmetric to a broken-symmetry regime, through an EP. The uncertainty in measurements of the system eigen-values is on the order of 0.001 m⁻¹, ten orders of magnitude smaller than the optical wavenumber. The small uncertainty enables very careful observation of the phase transition and the singularities associated with the EP, beyond the limitations of other previously considered platforms for non-Hermitian physics. In particular, our experiments convincingly demonstrate enhanced response to changes in frequency detuning near the EP, and that the response of the eigen-values to changes in the BFS increases near the EP as well. Our results represent the first realization of non-Hermitian physics, including phase transition and EP singularity, in standard fibre-optics platform entirely based on off-the-shelf components. Its precision, robustness and flexibility in tailoring gain and coupling enables the precise observation of the unusual phenomena associated with EPs and non-Hermitian physics in optics.

The two-level system model used in this work disregards the cascaded buildup of additional sidebands beyond the zero-th order ones during propagation. While the contributions of higher-order sidebands are negligible near the input end of the fibre, they may become appreciable as SBS amplification accumulates. In our experiments, the average SBS gain of the probe tones was in the order of 5-6 dB. At this gain level, the output probe waves are expected to deviate from the predictions of our basic two-level Hamiltonian. For example, our model somewhat underestimates the experimentally observed average SBS gain. Furthermore, the additional sidebands induce differences between the imaginary parts of the eigen-values for $\Delta \nu_B < 0$ and those observed when $\Delta \nu_B > 0$. Despite these approximations, our simplified model can fully predict all key experimental observations in our work: the transition between anti-PT-symmetric and broken-symmetry regimes through an EP and its dynamics and dispersion in parameter space. Detailed study of a four-level Hamiltonian may reveal more accurate estimations of the EP features of this fibre-optic implementation. On the other hand, a more complicated model would also make the interpretation of the results less immediate.

We have shown that the Brillouin gain spectra of the two eigen-vectors near the EP are drastically narrowed, from a linewidth of 30 MHz to the order of only 400 kHz. The proposed setup therefore opens interesting opportunities for Brillouin sensing applications. Measurements may be extended to a spatially-distributed analysis of the BFS, using established Brillouin fibre sensing protocols^{34,37,50,51}. It should be noted, however, that the enhanced response prevails only within a limited dynamic range of BFS variations, below 1 MHz. Potential sensing applications would therefore have to incorporate a closed-loop mechanism for tracking changes in the environment and in system parameters. In addition, the analysis of noise due to amplified spontaneous Brillouin scattering at the EP condition⁵² leaves open questions on whether this sensing mechanism is necessarily superior to other available platforms for Brillouin sensors. The sensitivity of parameter estimation near EPs has been extensively studied in recent years in numerous non-Hermitian physical platforms^{53–60}, exploring their fundamental and practical limitations.

We have also observed interesting topological features around the EP, in terms of the dependence of the eigen-values on frequency detuning and on deviations from the BFS. The imaginary parts of the eigen-values cross each other when the frequency difference between pumps and probes is scanned through the BFS, whereas the real parts avoid such crossing. These features may enable asymmetric energy transfer⁴¹, mode-switching⁴² and accumulation of geometrical phase⁴³, which are now available for study over a basic fibre setup. Overall, our experiments show how the fibre-optics platform may serve as an excellent tool to explore the exotic physics of non-Hermitian systems, PT-symmetry and EP singularities, leveraging this established platform to access and demonstrate exotic new phenomena of great interest for basic research and a plethora of applications.

Methods

Experimental setup and procedures

The experimental setup is illustrated in Fig. 6. All optical signals were drawn from a single narrow-band laser diode of frequency v_0 in the 1550 nm wavelength range. In the input probe path, the laser light passed through a single-sideband, suppressed-carrier electro-optic modulator (SSB-SC EOM) that was driven by the output voltage of an arbitrary waveform generator (AWG). The modulation voltage consisted of two sine waves of radio frequencies $f_{IF} \mp \Delta v/2$, where $f_{IF} = 5.332$ GHz is a fixed intermediate frequency. The SSB-SC EOM was adjusted to transmit the lower modulation sideband only, so that the optical frequencies of the two probe tones were $v_0 - f_{IF} \pm \Delta v/2$. The magnitudes and phases of the two input probe tones could be controlled independently by the AWG. The optical power level of each probe wave component was 3 dBm. The probe tones were launched into one end of a standard single-mode fibre under test of length L = 10 m.

The two pump wave components were generated in two stages. Light in the pump branch passed first through a double-sideband suppressed-carrier electro-optic modulator (DSB-SC EOM), driven by a sine-wave voltage of frequency $\Delta \nu/2$. The modulated waveform consisted of two tones of equal amplitudes and phases, at optical frequencies $\nu_0 \pm \Delta \nu/2$. The pump waves then passed through a second SSB-SC-EOM, driven by a sine-wave voltage of frequency $\nu_B - f_{IF}$. The BFS ν_B in the fibre under test was 10.762 GHz. That modulator was biased to transmit the upper modulation sideband only. The optical frequencies of the two pump waves were therefore upshifted to $\nu_0 + \nu_B - f_{IF} \pm \Delta \nu/2$. The difference between the optical frequency of the upper (lower) pump wave and that of the upper (lower) probe wave equaled the BFS ν_B . The pump wave was amplified by an erbium-doped fibre amplifier and launched into the opposite end of the fibre under test through a fibre-optic circulator. The power of each pump tone was varied between 27 and 28 dBm.

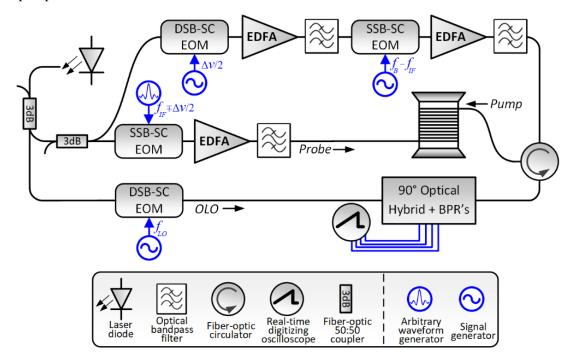


Figure 6: **Simplified schematic illustration of the experimental setup.** S/DSB-SC EOM: single/double-sideband suppressed-carrier electro-optic modulator; EDFA: erbium-doped fibre amplifier; BPR: balanced photo-receiver; OLO: optical local oscillator.

Following the BE-FWM process, the output probe wave was mixed with an optical local oscillator (OLO) in a coherent photo-receiver. The OLO was drawn from the same laser diode source, and down-

shifted in frequency by an offset $f_{LO} = 5.181$ GHz in another DSB-SC EOM (see Fig. 6). The polarization of the OLO was aligned for maximum interference with the output probe. The mixed signal at the coherent receiver output was detected by a balanced photo-detector of 1.6 GHz bandwidth. The coherent detection recovered the complex envelope of the output probe wave: amplitude and phase⁶¹. The output voltage of the receiver was sampled by a real-time digitizing oscilloscope at 2 giga-samples per second rate, and the Fourier transform of the collected trace was calculated digitally. The Fourier components at frequencies $f_{IF} - f_{LO} \mp \Delta v/2$ were proportional to the complex envelopes $A_{1,2}(L)$ of the two probe tones at the output of the fibre under test. All waveform generators and the sampling oscilloscope were synchronized to a common 10 MHz reference clock signal. The relative radio-frequency phases between the waveform sources and sampling oscilloscope were calibrated and adjusted.

Data analysis protocol

The transfer of the probe waves through the Brillouin-amplified fibre under test was characterized using the following protocol. First, the pump power P_P and probe tones detuning $\Delta \nu$ were chosen and fixed. Next, the input probe vector $\vec{A}(0)$ was scanned through N known states, between 8 and 18, depending on the specific experiment. The output probe vector $\vec{A}(L)$ was recorded for each input state as explained above. The 2×2 transfer matrix $\overline{M} \equiv [\mu_{11} \ \mu_{12}; \mu_{21} \ \mu_{22}]$ between z=0 and z=L was estimated based on a least-squares solution to the following system of equations:

$$\begin{bmatrix} A_{1,m}(L) \\ A_{2,m}(L) \\ \vdots \end{bmatrix} = \begin{bmatrix} A_{1,m}(0) & A_{2,m}(0) & 0 & 0 \\ 0 & 0 & A_{1,m}(0) & A_{2,m}(0) \end{bmatrix} \begin{bmatrix} \mu_{11} \\ \mu_{12} \\ \mu_{21} \\ \mu_{22} \end{bmatrix} , m = 1 \dots N$$
 (7)

Next, the matrix $\overline{\overline{M}}$ was brought to a diagonal form $\overline{\overline{D}}$. In a uniform fibre, the two eigen-values of $\overline{\overline{D}}$ are related to those of \mathcal{H} by $\exp(-i\sigma_{\pm}L)$. The procedure was repeated for different settings of $\{\Delta v, \Delta v_B, P_P\}$.

References

- 1. Bender, C. M. & Boettcher, S. Real spectra in non-hermitian hamiltonians having PT symmetry. *Phys. Rev. Lett.* **80**, 5243–5246 (1998).
- 2. Heiss, W. D. Exceptional points of non-Hermitian operators. *J. Phys. A. Math. Gen.* **37**, 2455 (2004).
- 3. Christodoulides, D. & Yang, J. *Parity-time Symmetry and its Applications*. vol. 280 (Springer, 2018).
- 4. El-Ganainy, R. et al. Non-Hermitian physics and PT symmetry. Nat. Phys. 14, 11–19 (2018).
- 5. Benisty, H. *et al.* Implementation of PT symmetric devices using plasmonics: principle and applications. *Opt. Express* **19**, 18004 (2011).
- 6. Regensburger, A. et al. Parity-time synthetic photonic lattices. *Nature* **488**, 167–171 (2012).
- 7. Miri, M. A. & Alù, A. Exceptional points in optics and photonics. *Science* (80-.). **363**, (2019).
- 8. Zhang, Z. *et al.* Observation of Parity-Time Symmetry in Optically Induced Atomic Lattices. *Phys. Rev. Lett.* **117**, 1–5 (2016).
- 9. Peng, P. et al. Anti-parity-time symmetry with flying atoms. Nat. Phys. 12, 1139–1145 (2016).
- 10. Jiang, Y. et al. Anti-Parity-Time Symmetric Optical Four-Wave Mixing in Cold Atoms. Phys.

- Rev. Lett. 123, 1-6 (2019).
- 11. Zhang, X., Ding, K., Zhou, X., Xu, J. & Jin, D. Experimental Observation of an Exceptional Surface in Synthetic Dimensions with Magnon Polaritons. *Phys. Rev. Lett.* **123**, 237202 (2019).
- 12. Sakhdari, M. *et al.* Experimental Observation of PT Symmetry Breaking near Divergent Exceptional Points. *Phys. Rev. Lett.* **123**, 193901 (2019).
- 13. Shi, C. *et al.* Accessing the exceptional points of parity-time symmetric acoustics. *Nat. Commun.* **7**, 1–5 (2016).
- 14. Lustig, B., Elbaz, G., Muhafra, A. & Shmuel, G. Anomalous energy transport in laminates with exceptional points. *J. Mech. Phys. Solids* **133**, 103719 (2019).
- 15. Özdemir, K., Rotter, S., Nori, F. & Yang, L. Parity–time symmetry and exceptional points in photonics. *Nat. Mater.* **18**, 783–798 (2019).
- 16. Rüter, C. E. *et al.* Observation of parity-time symmetry in optics. *Nat. Phys.* **6**, 192–195 (2010).
- 17. Hodaei, H., Miri, M.-A., Heinrich, M., Christodoulides, D. N. & Khajavikhan, M. Parity-time–symmetric microring lasers. *Science* (80-.). **346**, 975–978 (2014).
- 18. Feng, L., Wong, Z. J., Ma, R.-M., Wang, Y. & Zhang, X. Single-mode laser by parity-time symmetry breaking. *Science* (80-.). **346**, 972–975 (2014).
- 19. Feng, L. *et al.* Demonstration of a large-scale optical exceptional point structure. *Opt. Express* **22**, 1760 (2014).
- 20. Peng, B. *et al.* Chiral modes and directional lasing at exceptional points. *Proc. Natl. Acad. Sci. U. S. A.* **113**, 6845–6850 (2016).
- 21. Hodaei, H. *et al.* Enhanced sensitivity at higher-order exceptional points. *Nature* **548**, 187–191 (2017).
- 22. Lai, Y. H., Lu, Y. K., Suh, M. G., Yuan, Z. & Vahala, K. Observation of the exceptional-point-enhanced Sagnac effect. *Nature* **576**, 65–69 (2019).
- 23. Chiao, R. Y., Townes, C. H. & Stoicheff, B. P. Stimulated brillouin scattering and coherent generation of intense hypersonic waves. *Phys. Rev. Lett.* **12**, 592–595 (1964).
- 24. Scott, A. M. & Ridley, K. D. A Review of Brillouin-Enhanced Four-wave Mixing. *IEEE J. Quantum Electron.* **25**, 438–459 (1989).
- 25. Song, K. Y., Zou, W., He, Z. & Hotate, K. All-optical dynamic grating generation based on Brillouin scattering in polarization-maintaining fiber. *Opt. Lett.* **33**, 926 (2008).
- 26. Pant, R. *et al.* Observation of Brillouin dynamic grating in a photonic chip. *Opt. Lett.* **38**, 305–307 (2013).
- 27. Kittlaus, E. A., Otterstrom, N. T., Kharel, P., Gertler, S. & Rakich, P. T. Non-reciprocal interband Brillouin modulation. *Nat. Photonics* **12**, 613–619 (2018).
- 28. Basov, N. *et al.* Inversion of wavefront in SMBS of a depolarized pump. *Sov. J. Exp. Theor. Phys. Lett.* **28**, 197 (1978).
- 29. Santagiustina, M., Chin, S., Primerov, N., Ursini, L. & Thévenaz, L. All-optical signal processing using dynamic Brillouin gratings. *Sci. Rep.* **3**, (2013).
- 30. Merklein, M., Stiller, B., Vu, K., Madden, S. J. & Eggleton, B. J. A chip-integrated coherent photonic-phononic memory. *Nat. Commun.* **8**, 1–6 (2017).

- 31. Dong, Y. *et al.* Sub-MHz ultrahigh-resolution optical spectrometry based on Brillouin dynamic gratings. *Opt. Lett.* **39**, 2967 (2014).
- 32. Zou, W., He, Z. & Hotate, K. Complete discrimination of strain and temperature using Brillouin frequency shift and birefringence in a polarization-maintaining fiber. *Opt. Express* **17**, 1248 (2009).
- 33. Chin, S., Primerov, N. & Thévenaz, L. Sub-centimeter spatial resolution in distributed fiber sensing based on dynamic brillouin grating in optical fibers. *IEEE Sens. J.* **12**, 189–194 (2012).
- 34. Bergman, A. & Tur, M. Brillouin dynamic gratings—a practical form of brillouin enhanced four wave mixing in waveguides: The first decade and beyond. *Sensors (Switzerland)* **18**, (2018).
- 35. Kurashima, T., Horiguchi, T. & Tateda, M. Distributed-temperature sensing using stimulated Brillouin scattering in optical silica fibers. *Opt. Lett.* **15**, 1038 (1990).
- 36. Horiguchi, T., Kurashima, T. & Tateda, M. Tensile strain dependence of Brillouin frequency shift in silica optical fibers. *IEEE Photonics Technol. Lett.* **1**, 107–108 (1989).
- 37. Thevenaz, L. *Advanced fiber optics: concepts and technology.* (EPFL press, 2011).
- 38. Gong, Z. et al. Topological Phases of Non-Hermitian Systems. Phys. Rev. X 8, 31079 (2018).
- 39. Dembowski, C. *et al.* Experimental observation of the topological structure of exceptional points. *Phys. Rev. Lett.* **86**, 787–790 (2001).
- 40. Dembowski, C. *et al.* Encircling an exceptional point. *Phys. Rev. E Stat. Physics, Plasmas, Fluids, Relat. Interdiscip. Top.* **69**, 7 (2004).
- 41. Xu, H., Mason, D., Jiang, L. & Harris, J. G. E. Topological energy transfer in an optomechanical system with exceptional points. *Nature* **537**, 80–83 (2016).
- 42. Doppler, J. *et al.* Dynamically encircling an exceptional point for asymmetric mode switching. *Nature* **537**, 76–79 (2016).
- 43. Gao, T. *et al.* Observation of non-Hermitian degeneracies in a chaotic exciton-polariton billiard. *Nature* **526**, 554–558 (2015).
- 44. Brodsky, M., Frigo, N. J. & Tur, M. Polarization mode dispersion. in *Optical Fiber Telecommunications VA* 605–669 (Elsevier, 2008).
- 45. Zhang, F., Feng, Y., Chen, X., Ge, L. & Wan, W. Synthetic Anti-PT Symmetry in a Single Microcavity. *Phys. Rev. Lett.* **124**, 1–6 (2020).
- 46. Choi, Y., Hahn, C., Yoon, J. W. & Song, S. H. Observation of an anti-PT-symmetric exceptional point and energy-difference conserving dynamics in electrical circuit resonators. *Nat. Commun.* **9**, (2018).
- 47. Li, Y. *et al.* Anti-parity-time symmetry in diffusive systems. *Science* (80-.). **364**, 170–173 (2019).
- 48. Büttner, T. F. S. *et al.* Phase-locked, chip-based, cascaded stimulated Brillouin scattering. *Optica* **1**, 311–314 (2014).
- 49. Behunin, R. O., Otterstrom, N. T., Rakich, P. T., Gundavarapu, S. & Blumenthal, D. J. Fundamental noise dynamics in cascaded-order Brillouin lasers. *Phys. Rev. A* **98**, 23832 (2018).
- 50. Motil, A., Bergman, A. & Tur, M. [INVITED] State of the art of Brillouin fiber-optic distributed sensing. *Opt. Laser Technol.* **78**, (2016).

- 51. Bergman, A., Langer, T. & Tur, M. Phase-based, high spatial resolution and distributed, static and dynamic strain sensing using Brillouin dynamic gratings in optical fibers. *Opt. Express* **25**, (2017).
- 52. Pick, A. *et al.* General theory of spontaneous emission near exceptional points. *Opt. Express* **25**, 12325 (2017).
- 53. Chen, W., Özdemir, Ş. K., Zhao, G., Wiersig, J. & Yang, L. Exceptional points enhance sensing in an optical microcavity. *Nature* **548**, 192–195 (2017).
- 54. Langbein, W. No exceptional precision of exceptional-point sensors. *Phys. Rev. A* **98**, 1–8 (2018).
- 55. Lau, H. K. & Clerk, A. A. Fundamental limits and non-reciprocal approaches in non-Hermitian quantum sensing. *Nat. Commun.* **9**, 1–13 (2018).
- 56. Zhang, M. *et al.* Quantum Noise Theory of Exceptional Point Amplifying Sensors. *Phys. Rev. Lett.* **123**, 1–6 (2019).
- 57. Chen, C., Jin, L. & Liu, R. B. Sensitivity of parameter estimation near the exceptional point of a non-Hermitian system. *New J. Phys.* **21**, 83002 (2019).
- 58. Xiao, Z., Li, H., Kottos, T. & Alù, A. Enhanced Sensing and Nondegraded Thermal Noise Performance Based on P T-Symmetric Electronic Circuits with a Sixth-Order Exceptional Point. *Phys. Rev. Lett.* **123**, 213901 (2019).
- 59. Djorwe, P., Pennec, Y. & Djafari-Rouhani, B. Exceptional Point Enhances Sensitivity of Optomechanical Mass Sensors. *Phys. Rev. Appl.* **12**, 1 (2019).
- 60. Wang, H., Lai, Y.-H., Yuan, Z., Suh, M.-G. & Vahala, K. Petermann-factor sensitivity limit near an exceptional point in a Brillouin ring laser gyroscope. *Nat. Commun.* **11**, 1–6 (2020).
- 61. Kaminow, I., Li, T. & Willner, A. E. *Optical fiber telecommunications VB: systems and networks.* (Elsevier, 2010).