Geodesic Geometry on Graphs

Daniel Cizma^{*} Nati Linial[†]

December 15, 2021

Abstract

We investigate a graph theoretic analog of geodesic geometry. In a graph G = (V, E) we consider a system of paths $\mathcal{P} = \{P_{u,v} | u, v \in V\}$ where $P_{u,v}$ connects vertices u and v. This system is *consistent* in that if vertices y, z are in $P_{u,v}$, then the sub-path of $P_{u,v}$ between them coincides with $P_{y,z}$. A map $w : E \to (0, \infty)$ is said to *induce* \mathcal{P} if for every $u, v \in V$ the path $P_{u,v}$ is w-geodesic. We say that G is *metrizable* if every consistent path system is induced by some such w. As we show, metrizable graphs are very rare, whereas there exist infinitely many 2-connected metrizable graphs.

1 Introduction

The idea of viewing graphs from a geometric perspective has been immensely fruitful. We refer the reader to Lovász' recent book [Lo] for a beautiful exposition of many of these success stories. Most of the existing connections between graph theory and differential geometry concern the eigenvalues of graphs. Here we study graphs from the perspective of *geodesic geometry*. Our main discovery is that for the vast majority of graphs the geodesic theory is way richer than the metric one. The relevant literature seems rather sparse. Ore [Ore] defines a graph to be *geodetic* if between any two vertices in it there is a unique shortest path. He sought to characterize geodetic graphs, and notwithstanding a considerable body of work on this problem (e.g., [BKZ; Br; BlBr; PS]) no definitive solution is in sight. Bodwin's beautiful recent work [Bo] is somewhat relevant, but as we explain below, his problems and results differ from ours.

In this work we introduce and study the notion of graph metrizability. A graph G is said to be *metrizable* if every consistent path system \mathcal{P} in G is induced by a graph metric d, in that every path in \mathcal{P} is d-geodetic. Graph metrics are defined in terms of positive edge weights. Here a path system is a collection of paths in G which contains a unique path $P_{u,v}$ between every pair of vertices u, v. Consistency means that if vertices y, z are in $P_{u,v}$, then the sub-path of $P_{u,v}$ between them coincides with $P_{y,z}$. Strict metrizability means that d makes every $P_{u,v}$ the unique shortest uv path.

Here are our main findings:

- Metrizability is rare: E.g., (i) Every large 2-connected metrizable graph is planar, Theorem 6.2, (ii) No large 3-connected graph is metrizable, Corollary 6.10.
- However, arbitrarily large 2-connected metrizable graphs do exist: E.g., every outerplanar graph is metrizable, Corollary 7.5.
- We reveal some of the structural underpinnings of metrizability. The class of metrizable graphs is closed under the topological minor relation and is characterized by finitely many forbidden topological minors, Theorem 8.1.

^{*}Department of Mathematics, Hebrew University, Jerusalem 91904, Israel. e-mail: daniel.cizma@mail.huji.ac.il.

[†]School of Computer Science and Engineering, Hebrew University, Jerusalem 91904, Israel. e-mail: nati@cs.huji.ac.il . Supported by BSF US-Israel Grant 2018313 "Between Topology and Combinatorics"

• On the computational side, metrizability can be decided in polynomial time, Theorem 10.3.

Our main focus is on metrizability as a property of graphs. In contrast, Bodwin [Bo] investigates metrizability as a property of path systems. His main question is which *partial* path systems are strictly¹ induced by a metric. A partial path system is a collection of paths such that if the vertices u and v are in two of these paths, then their uv subpaths must coincide. Bodwin has found an infinite family of intersection patterns such that a partial path system is strictly metrizable if and only if no such pattern occurs within the system. The difference between his work and ours goes deeper, since, as we show in Section 4, not every partial path system can be extended to a full path system. Moreover, it is possible for a graph to be strictly metrizable and yet contain a partial path system which is not strictly metrizable.

The role of computers in this work:

Everything in here can be verified by hand, although this paper would not exist without our use of the computer. Although we are initially able to prove by hand that Petersen's graph Figure 1a is non-metrizable, it quickly transpired that we need a larger supply of such graphs. To this end we wrote a brute-force search program that found eleven such graphs (Figure 21) and gave certificates that they are indeed non-metrizable. These certificates, see Appendix A, are easily verifiable by hand.

2 Definitions

Unless explicitly stated otherwise, paths that are mentioned throughout are simple.

Let G = (V, E) be a connected graph.

- A path system \mathcal{P} in G is a collection of simple paths in G such that for every $u, v \in V$ there is exactly one member $P_{u,v} \in \mathcal{P}$ that connects between u and v.
- A tree system \mathcal{T} in G is a collection of spanning trees in G such that for every $u \in V$ there is exactly one member $T_u \in \mathcal{T}$ which we think of as rooted at u.
- Let \mathcal{P} be a path system in G. We say that it is *consistent* if for every $P \in \mathcal{P}$ and two vertices x, y in P, the xy subpath of P coincides with $P_{x,y}$.
- Let \mathcal{T} be a tree system in G. We say that it is *consistent* if for every two vertices $u, v \in V$ the uv paths in T_u and in T_v are identical.

As we observe next, consistent path systems \mathcal{P} and consistent tree systems \mathcal{T} in the same graph G are in a simple one-to-one correspondence:

Given \mathcal{P} , we define the tree T_u for every $u \in V$ via $E(T_u) := \bigcup_v E(P_{u,v})$. This is clearly a spanning subgraph of G and it is acyclic due to the consistency of \mathcal{P} .

Given \mathcal{T} , we let $P_{u,v}$ be the vu path in T_u , or, what is the same, the uv path in T_v . This yields a consistent path system, because the path between any two vertices in a tree is unique.

Therefore we can and will interchangeably talk of consistent path systems and consistent tree systems. Unless otherwise stated, all path systems and tree systems mentioned henceforth are assumed to be consistent.

Given a weight function $w : E(G) \to \mathbb{R}$, we assign to every subgraph H of G the weight $w(H) = \sum_{e \in E(H)} w(e)$.

Definition 2.1. A path system \mathcal{P} in G = (V, E) is induced by $w : E(G) \to (0, \infty)$ if for each $u, v \in V$, $P_{u,v}$ is a uv geodesic, i.e., $w(P_{u,v}) \leq w(Q)$ for every uv path Q. A path system that is induced by a

¹In his terminology *strongly metrizable*

positive weight function is said to be metrizable

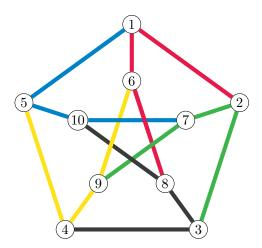
A map $w : E(G) \to (0, \infty)$ strictly induces a path system \mathcal{P} if for each $u, v \in V$, $P_{u,v}$ is the unique uv geodesic, i.e., $w(P_{u,v}) < w(Q)$ for every uv path $Q \neq P_{u,v}$. A path system that is strictly induced by some positive weigh function is said to be strictly metrizable.

A graph G is (strictly) metrizable if every path system in G is (strictly) metrizable.

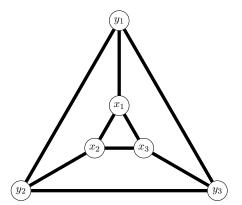
Remark 2.2. It clearly suffices to consider connected graphs. In a disconnected graph, we deal with each connected component separately. In fact, it suffices to consider only to 2-connected graphs. If vertex a separates a connected graph G, then $G \setminus \{a\}$ is the disjoint union of two (not necessarily connected) graphs H_1 and H_2 , where $G_1 := H_1 \cup \{a\}, G_2 := H_2 \cup \{a\}$ are connected graphs, and any path system in G is uniquely defined by its restrictions to G_1, G_2 . Indeed, if u and v belong to the same G_i , then any simple uv path is contained in G_i , while if $u \in G_1$ and $v \in G_2$, then any uv path is the concatenation of a ua path and an av path.

3 Some Examples

Not all path systems are metrizable. Figure 1a exhibits a non-metrizable path system in the Petersen graph Π . If $uv \in E(\Pi)$, then the path P_{uv} is comprised of the single edge uv. Between any two



(a) Non-metrizable path system in the Petersen Graph



(b) A graph which has path system which is a metrizable but not strictly metrizable



nonadjacent vertices $x, y \in V(\Pi)$ there is a unique path of length 2. For most such pairs this is taken to be $P_{x,y}$. There are 5 exceptional pairs of nonadjacent vertices, those which are connected by a colored path in Figure 1a. For example, $P_{1,7} = 1, 5, 10, 7$. It is easily verified that this path system is consistent, and as we show next, this path system is nonmetrizable. If w is a weight function that induces it, then by considering the colored paths, the following inequalities must hold:

$$w_{1,2} + w_{1,6} + w_{6,8} \le w_{2,3} + w_{3,8}$$

$$w_{2,3} + w_{2,7} + w_{7,9} \le w_{3,4} + w_{4,9}$$

$$w_{3,4} + w_{3,8} + w_{8,10} \le w_{4,5} + w_{5,10}$$

$$w_{4,5} + w_{4,9} + w_{6,9} \le w_{1,5} + w_{1,6}$$

$$w_{1,5} + w_{5,10} + w_{7,10} \le w_{1,2} + w_{2,7}$$

which implies

$$w_{6,8} + w_{7,9} + w_{8,10} + w_{6,9} + w_{7,10} \le 0,$$

showing a weight function inducing these paths cannot be strictly positive.

Figure 1b shows a metrizable path system which is not strictly metrizable. Namely, every edge is the chosen path between its two vertices. For i = 1, 2, 3, let $P_{x_i,y_{i+1}} = x_i y_i y_{i+1}$ and $P_{y_i,x_{i+1}} = y_i x_i x_{i+1}$, with incides taken mod 3. It is easy to see that the constant weight function induces this path system. If a weight function w strictly induces this system, then for i = 1, 2, 3 the following inequalities must hold:

$$w(x_iy_i) + w(y_iy_{i+1}) < w(x_ix_{i+1}) + w(x_{i+1}y_{i+1})$$

and

$$w(y_i x_i) + w(x_i x_{i+1}) < w(y_i y_{i+1}) + w(y_{i+1} x_{i+1})$$

Summing the first inequality for i = 1, 2, 3 and canceling identical terms yields

$$\sum_{i=1}^{3} w(y_i y_{i+1}) < \sum_{i=1}^{3} w(x_i x_{i+1}).$$

Similarly, adding up the second inequality gives

$$\sum_{i=1}^{3} w(x_i x_{i+1}) < \sum_{i=1}^{3} w(y_i y_{i+1}),$$

a contradiction.

4 Basic Properties of Path and Tree Systems

Before getting into graph metrizability we establish some basic properties of path and tree systems. The notion of consistency makes sense also for a partial system of paths and we ask when a consistent system of paths can be extended to a full consistent path system. We give an example of a consistent partial collection of paths for which this is impossible. We then go on to prove some conditions under which the answer is positive. Next we establish certain lemmas which help us better elucidate the structure of path systems. Aside of the inherent interest in these lemmas, they help us to fully describe path systems in cycles. Path systems in cycles play a key role in the study of metrizability (Theorem 7.2).

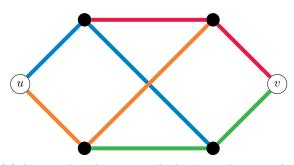
We start with the following easy observation.

Proposition 4.1. Let G = (V, E) be a connected graph. Then every weight function $w : E \to (0, \infty)$ induces a consistent path system on G.

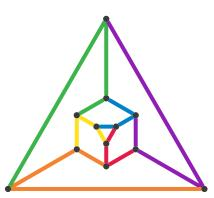
Proof. If the *w*-shortest u, v-path is unique, then there is nothing to prove. What we need is a rule to break ties between u, v-paths of the same w length. To this end fix some ordering e_1, e_1, \ldots on the edges of G and break ties between two such paths by lexicographic comparison. It is easy to see that this guarantees consistency.

A partial path system Π in a connected graph G = (V, E) is a collection of paths between some pairs $u, v \in V$. We say Π is a consistent partial path system, if for all paths $P, Q \in \Pi$ and vertices $u, v \in V(P) \cap V(Q)$, the uv subpaths of P and Q coincide. As Figure 2a shows, not every consistent partial path system can be extended to a full consistent path system. Here, the partial path system consists of the colored paths. It easy to see that the addition of any uv path to this system makes it inconsistent. Another example of a non-extendable partial path system is given by Figure 2b. Here again the colored paths form our partial path system. It is not difficult to see that any path which connects the two triangles in this graph is inconsistent with this partial system.

A partial path system Π is said to be *strictly metrizable* if there exists a weight function w such every path in Π is the unique geodesic w.r.t. w between its end vertices. We observe:



(a) A partial path system which cannot be extended to a full system



(b) Another partial path system which cannot be extended to a full system



Observation 4.2. A consistent partial path system Π that cannot be extended to a full consistent path system is not strictly metrizable.

Proof. Suppose that Π is strictly induced by some weight function w. By Proposition 4.1 w induces some full path system \mathcal{P} . Moreover, necessarily $\Pi \subseteq \mathcal{P}$ since every path in Π is assumed to be a unique shortest path w.r.t. to w. It follows that Π can be extended to a full system.

We take this opportunity to explain how our work differs from Bodwin's. Although the basic concepts may seem similar, the difference is substantial. Thus, a path system in the language of [Bo], is what we call a partial path system. By Observation 4.2 the partial path system in Figure 2a is not strictly metrizable. Therefore, from the point of view [Bo] (e.g., his Figure 6) Figure 2a shows a path system which is not strictly metrizable. From our perspective, since we only consider full path systems, the graph in Figure 2a is in fact an example of a strictly metrizable graph. (We use a computer to prove this claim. For more on this, see Section 10.1.) Bodwin lays out an infinite family of intersection patterns and proves that a consistent partial path system is strictly metrizable if and only if it does not contain any of these patterns. The above example illustrates that a graph may admit one of these intersection patterns, and still be strictly metrizable according to our definitions.

We discuss next some cases where an extension of a partial path system is possible. A path-system is called *neighborly* if the path between any two adjacent vertices is the edge between them.

Proposition 4.3. Let \mathcal{P}' be a consistent neighborly path system in G' = (V', E'), an induced subgraph of G = (V, E). Then \mathcal{P}' can be extended to a consistent neighborly path system in G.

Proof. We may and will assume that G is connected. Also, by induction it suffices to consider the case where $G' = G \setminus \{v\}$ for some $v \in V$. Of course, we only need to specify the paths $P_{x,v}$ for all $x \neq v$.

Let us start with the case where G' is connected. We set $P_{v,u} \coloneqq vu$ for every neighbor u of v. Now fix some $u_0 \in N_G(v)$ and set the paths $P_{x,v}$ for $x \notin N_G(v)$ according to the following intuitive rule: Seek a way from x to v via u_0 , but if this path visits another neighbor of v, then hop to v as early as possible. More formally, $P_{x,v} \coloneqq P'_{x,u_x}v$ where u_x is the first neighbor of v on the path P'_{x,u_0} . Since \mathcal{P}' is consistent, it suffices to show that $P_{y,v}$ is a subpath of $P_{x,v}$ whenever $y \in P_{x,v}$. By construction $P_{x,v} = P'_{x,u_x}v$ and therefore $y \in P'_{x,u_x}$. But P'_{y,u_x} is a subpath of P'_{y,u_0} , since \mathcal{P}' is consistent. It follows that $u_x = u_y$ is the first neighbor of v along P'_{y,u_0} . Therefore $P_{y,v} = P_{y,u_x}v$ is a subpath of $P_{x,v}$, as claimed.

If G' is disconnected, then v is a cut-vertex. We apply the above procedure to every component $C = (V_C, E_C)$ of G' with $V = V_C \cup \{v\}$ and $V' = V_C$, yielding a consistent system of paths \mathcal{P}_C for the graph $G[V_C \cup \{v\}]$. For vertices u and w are in two distinct components C_1 and C_2 , we let $P_{u,w} = P_{u,v}P_{v,w}$ with $P_{u,v} \in \mathcal{P}_{C_1}, P_{v,w} \in \mathcal{P}_{C_2}$ to determine a consistent system in G.

We turn our attention to tree systems and draw significant structural consequences from the assumption that two trees in the system coincide.

Lemma 4.4. Let \mathcal{T} be a tree system in a graph G = (V, E), and \mathcal{P} its corresponding path system. For $u, v \in V$, the following are equivalent:

- 1. $T_u = T_v$
- 2. Every tree $T_w \in \mathcal{T}$ contains the path $P_{u,v}$.
- 3. $T_z = T_u$ for every $z \in P_{u,v}$.

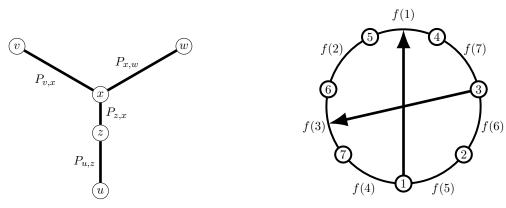
Proof. We recall the following standard fact: Every three (not necessarily distinct) vertices a, b, c in a tree T have a *median*. This is a vertex μ which is uniquely characterized by the property that every vertex other than μ is in at most one of the paths μ -a, μ -b, μ -c in T.

Recall that for any two vertices $\gamma, \delta \in V$ the $\gamma \delta$ path in T_{γ} is $P_{\gamma,\delta}$.

(3) \implies (1). This is obvious.

(1) \implies (2). $P_{u,v}$ is clearly contained in $T = T_u = T_v$. We wish to show that it is contained in T_w for some $w \neq u, v$. Let x be the median in T of u, v, w. Note that $P_{u,w} = P_{u,x}P_{x,w}$ and $P_{v,w} = P_{v,x}P_{x,w}$ are both paths in T_w . Together with the fact that $T_u = T_v$ this implies that the paths $P_{u,x}$, $P_{v,x}$ are contained in T_u, T_v and T_w . Therefore, $P_{u,v}$, the uv path in $T_u = T_v$, is precisely the path $P_{u,x}P_{x,v}$. It follows $P_{u,v} = P_{u,x}P_{x,v}$ is contained in T_w as well.

(2) \implies (3). When are two trees on the same vertex set V (in our case T_z and T_u) identical? Fix some $\alpha \in V$. Then two trees on V are identical iff the $\alpha\beta$ paths in both trees coincide for every $\beta \in V$. We use this criterion with $\alpha = z$ and show that for every $w \in V$ the zw paths in T_z and T_u are identical. When w = u this is clearly true as the zu path in both trees is uz subpath of $P_{u,v}$. The situation is similar when w = v. For other vertices w, by assumption, the path $P_{u,v}$ is contained in T_w . Therefore, the wu path in T_w is $P_{w,u} = P_{w,x}P_{x,u}$, where x is the median in T_w of the vertices u, v, w, see Figure 3a. Likewise the wv path in T_w is $P_{w,v} = P_{w,x}P_{x,v}$. Since $x \in P_{u,v}$ it follows that $P_{u,v} = P_{u,x}P_{x,v}$. Also $z \in P_{u,v}$ so z must belong to either $P_{u,x}$ or $P_{x,v}$ (or both, when z = x). In either case it we have that the wz path in T_z is $P_{w,z} = P_{w,x}P_{x,z}$. Notice that $P_{w,x}$, a subpath of $P_{w,u}$, and $P_{x,z}$, a subpath of $P_{u,v}$, are both contained in T_u . It follows that $P_{w,z} = P_{w,x}P_{x,z}$ is also the wz path in T_u .



(a) The paths $P_{v,x}$, $P_{x,w}$ and $P_{u,x}$ intersect only at x, the median of v, u and w in T_w .

(b) A crossing function f in the 7-Cycle.

We denote by G/e the graph obtained from G by contracting the edge e. Let \mathcal{P} be a consistent path system in G. If e = uv and u, v are as in Lemma 4.4, then \mathcal{P}/e is a consistent path system in G/e.

An edge e is said to be \mathcal{T} -persistent if it belongs to every tree in the tree system \mathcal{T} . It is \mathcal{P} -persistent for a path system \mathcal{P} if for every vertex u there is a vertex v with $e \in P_{uv}$. It is easily verified that for a corresponding pair \mathcal{T} and \mathcal{P} , as described above, the two conditions are equivalent.

Proposition 4.5. Let G = (V, E) be a connected graph, \mathcal{T} be a consistent tree system in G and e a \mathcal{T} -persistent edge. Then $\mathcal{T}/e := \{T/e : T \in \mathcal{T}\}$ is a consistent tree system in G/e.

Proof. Trees are closed under edge contraction, and so \mathcal{T}/e is a collection of trees. Write e = uv and let z be the vertex obtained from contracting uv. By Lemma 4.4, $T_u = T_v$ so that $T_u/e = T_v/e$. For $w \in V \setminus \{u, v\}$ the tree rooted at w is then T_w/e and the tree rooted at z is $T_u/e = T_v/e$. The consistency of such a system follows from the consistency of \mathcal{T} .

Lemma 4.6. Let \mathcal{P} be a path system in a connected graph G = (V, E), and let $e \in E$ be a \mathcal{P} -persistent edge. If \mathcal{P}/e is strictly metrizable then so is \mathcal{P} .

Proof. Let $\tilde{w}: E/e \to (0, \infty)$ be a weight function that strictly induces \mathcal{P}/e . Fix some small $\delta > 0$ and large N > 0. Define $w: E \to (0, \infty)$ by

$$w(e') \coloneqq \begin{cases} \tilde{w}(e'/e) & e' \neq e \text{ participates in some paths of } \mathcal{P} \\ N & e' \neq e \text{ does not participate in any path of } \mathcal{P} \\ \delta & e' = e \end{cases}$$

We argue that w strictly induces \mathcal{P} . Let $P_{u,v} \in \mathcal{P}$ and Q some other uv path. We first consider the case where $P_{u,v}/e \neq Q/e$. By construction of \mathcal{P}/e , $P_{u,v}/e \in \mathcal{P}/e$, so that $\tilde{w}(Q/e) - \tilde{w}(P/e) > 0$. We take $\delta > 0$ to be small small enough so that $w(Q) - w(P) \geq \tilde{w}(Q/e) - (\tilde{w}(P/e) + \delta) > 0$.

Now suppose $P_{u,v}/e = Q/e$. We argue that Q contains an edge not contained in \mathcal{P} . Indeed, first note that since $P_{u,v}$ and Q are distinct uv paths the set $E(P_{u,v}) \triangle E(Q)$ contains a cycle. Moreover, all the edges in the set $E(P_{u,v}) \triangle E(Q)$ must be incident to the edge e. To see this note that if $e', e'' \in E$ are edges which are not incident to e then e'/e = e''/e implies e = e''. Since $P_{u,v}/e = Q/e$, it follows that for any edge e' not incident with $e, e' \in P_{u,v}$ iff $e' \in Q$. Let \mathcal{T} be the tree system corresponding to \mathcal{P} and write e = xy. If \mathcal{P} contains all the edges in $E(P_{u,v}) \triangle E(Q)$ then these edges are either in T_x or T_y . Since e is a persistent edge, $T_x = T_y$, implying T_x contains a cycle, a contradiction. Therefore Q contains an edge not in \mathcal{P} and $w(Q) - w(P_{u,v}) \ge N - w(P_{u,v}) > 0$.

We note that the condition of strict metrizability cannot be removed from the statement of Lemma 4.6, see Figure 4.



Figure 4: This non-metrizable path system becomes metrizable by contracting the persistent edge 12.

Let F be the set of \mathcal{P} -persistent edges. It is possible to contract the edges in F either sequentially or in parallel. It is easy to check that the resulting path system \mathcal{P}/F is *reduced*, i.e., it is a path system with no persistent edges. If every edge in \mathcal{P} is persistent then all trees in the corresponding tree system are identical, and \mathcal{P} is the path system of a tree. We call such a path system *trivial*, and observe that this happens if and only if G/F is a single vertex.

Trees are geodetic graphs, so the simplest non-trivial graphs for us are cycles. We turn to investigate path systems in cycles. For odd n the n-cycle C_n is a geodetic graph. We denote by S_n the geodesics

in C_n w.r.t. unit weight edges and note that S_n is a consistent path system. We show that these are essentially the only consistent path systems of cycles.

Proposition 4.7. Let \mathcal{P} be a path system in the cycle C_n , $n \geq 3$, and let $F \subseteq E(C_n)$ be the set of all \mathcal{P} -persistent edges. Then either \mathcal{P} is trivial or $\mathcal{P}/F = \mathcal{S}_m$, for some odd $3 \leq m \leq n$.

A spanning tree T in $G = C_n$ has the form $E(C_n) \setminus \{e\}$ for some edge $e \in E(C_n)$. Therefore a tree system in C_n is completely specified by a map $f : V(C_n) \to E(C_n)$ where $T_v = G \setminus f(v)$ for all $v \in V$. The following lemma says for which $f : V \to E$ the resulting path system is consistent:

Lemma 4.8. Let $C_n = (V, E)$, $n \ge 3$. A mapping $f : V \to E$ defines a consistent path system in C_n if and only if for each $x, y \in C_n$ either f(x) = f(y) or x and f(x) separate y from f(y).

A look at Figure 3b shows why it is called the *crossing* condition. This is further elaborated in Section 9.

Proof. Suppose that f defines a consistent system \mathcal{P}, \mathcal{T} as above. If f(v) = wz, the the spanning tree T_v is comprised of two path $P_{v,w}, P_{v,z}$ whose intersection is the vertex v. Thus any $x \neq v$ is in either $P_{v,z}$ or $P_{v,w}$. Suppose the latter and moreover $f(x) \neq wz$. We wish to show that $f(x) \notin P_{v,w}$ which implies that v and f(v) separate x from f(x). But $P_{v,w} = P_{v,x} \cup P_{x,w}$ and by the consistency of \mathcal{P} both $P_{v,x}$ and $P_{x,w}$ are paths in T_x . However, if $f(x) \in P_{v,w}$ then $f(x) \in T_x$, contrary to the definition of f and we conclude that f is indeed crossing.

Now we show that when f is crossing the uv path in T_v and T_u coincide for all $u, v \in C_n$. As before $T_v = C_n \setminus f(v)$ is the union of two paths P_1 , P_2 that share v as an endpoint. The uv path of T_v is contained in either P_1 or P_2 , say $u \in P_1$. By the crossing condition $f(u) \notin P_1$ and we see that P_1 is a subpath of T_u implying the uv paths of T_u and T_v coincide.

Proof. [Proposition 4.7] Let \mathcal{T} be the tree system corresponding to \mathcal{P} and $f: V \to E$ its crossing function. By Lemma 4.4 an edge e is persistent iff it belongs to every tree in \mathcal{T} , i.e., the set of persistent edges of \mathcal{T} is precisely $F = E(C_n) \setminus \text{Im} f$. But $|V(C_n)| = |E(C_n)| = n$, so \mathcal{P} is reduced if and only if f is a bijection. If \mathcal{P} is not trivial, the graph C_n/F is a cycle and \mathcal{P}/F is a reduced path system over C_n/F .

We now argue if \mathcal{P} is a reduced system then $\mathcal{P} = \mathcal{S}_n$. As before, T_v is the union of the paths $P_{v,w}$ and $P_{v,z}$ with $V(P_{v,w}) \cap V(P_{v,z}) = \{v\}$, where f(v) = wz. Consider $x \in P_{v,w}, v \neq x$. As \mathcal{P} is reduced f is a bijection and therefore $f(x) \neq f(v)$, and by the crossing condition $f(x) \in P_{v,z}$. This gives an injection from $V(P_{v,w}) \setminus \{v\}$ into $E(P_{v,z})$. By symmetry there is also an injection from $V(P_{v,z}) \setminus \{v\}$ into $E(P_{v,w})$. This implies $|E(P_{v,w})| = |E(P_{v,z})| = k$ and n = 2k + 1. Moreover, for each $v \in C_n$ the edge f(v) is the the edge antipodal to v in C_n . This is the precisely the path system \mathcal{S}_n .

5 Metrizable Graphs

In this section we seek to to improve our understanding of (strictly) metrizable graphs. Recall that a graph H is a topological minor of a graph G if G contains a subgraph which is a subdivision of H. For more on this, see Section 7 and Section 8.

Proposition 5.1. A topological minor of a (strictly) metrizable graph G = (V, E) is (strictly) metrizable.

Proof. We start with edge removals. Let G' be a graph obtained by removing an edge from G. By remark 2.2, we can assume that G is 2-connected, whence G' is connected. Every path system in G' is also a path system of G, and since G is metrizable, so is G'. This applies verbatim to the strict case as well.

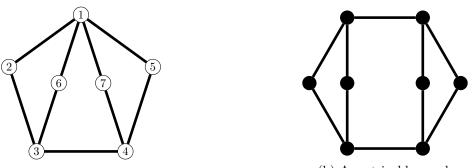
Consider next what happens when we suppress a vertex z of degree 2 in G. Let u, v be the two neighbors of z. We can assume w.l.o.g. that $uv \notin E$, or else we first delete this edge from G to obtain another metrizable graph. Let G' be the graph obtained from G by suppressing the vertex z. Given any path system \mathcal{P}' in G', we construct the following path system \mathcal{P} in G. For $x, y \in V(G) \setminus \{z\}$, if $P'_{x,y}$ does not contain the edge uv then $P_{x,y} := P'_{x,y}$. Otherwise, and if $P'_{x,y} = P'_{x,u}uvP'_{v,y}$, then $P_{x,y} := P'_{x,u}uzvP'_{v,y}$. Ditto when $P'_{x,y} = P'_{x,v}vuP'_{u,y}$. Next we need to define the paths $P_{z,w}$ for all $w \neq z$. If $P'_{u,w}$ does not contain the vertex v, set $P_{z,w} = zP'_{u,w}$. Otherwise, set $P_{z,w} \coloneqq zP'_{v,w}$.

Note that \mathcal{P} contains exactly one path between any two vertices, and we turn to show its consistency: I.e., that for every $P \in \mathcal{P}$ and every two vertices $x, y \in P$ the subpath of P between x and y is also a member of \mathcal{P} . Since \mathcal{P}' is consistent, it suffices to prove this when $z \in P$, i.e., when $P = P_1 z P_2$ where P_1 is either empty or a path in \mathcal{P}' that ends in u, and P_2 is either empty or a path in \mathcal{P}' starting with v. If $x, y \in P_1$ or $x, y \in P_2$ then the consistency of \mathcal{P}' implies that the xy subpath of P is in \mathcal{P} . If $x \in P_1$, $y \in P_2$ then both P_1 and P_2 are non-empty and the path $P'_{x,y}$ contains the edge uv. By construction $P_{x,y} = P'_{x,u}zP'_{v,y}$ and $P_{x,y}$ is a subpath of P. If $x \in P_1$ then $P'_{u,x}$ is a subpath of P_1 not containing v so that $P_{z,x} = zP'_{u,x}$ is a subpath of P. Finally if $x \in P_2$ this means that the path $P'_{u,x} = P'_{u,v}P'_{v,x}$ contains v and therefore $P_{z,x} = zP'_{v,x}$ is again a subpath of P. Since G is metrizable, there exists a weight function $w: E(G) \to (0, \infty)$ inducing \mathcal{P} . The weight function $w': E(G') \to (0, \infty)$ defined by w'(uv) = w(uz) + w(zv) and $w'(e) = w(e), e \neq uv$, induces \mathcal{P}' . Indeed, let $P' \in \mathcal{P}'$ be an xy path and Q another xy path. If P' contains the edge uv, then we can write $P' = R_1 uv R_2$, for some subpaths R_1 and R_2 of P', and we set $\tilde{P}' = R_1 uzvR_2$. If $uv \notin P'$ we set $\tilde{P}' = P'$. We define \tilde{Q} similarly. Notice that by construction of $\mathcal{P}, \tilde{\mathcal{P}}' \in \mathcal{P}$. Since w induces \mathcal{P} , by definition of w' it follows, $w'(P') = w(\tilde{P}') \leq w(\tilde{Q}) = w'(Q)$. Moreover, if the original path system is strictly metrizable then $w'(P') = w(\tilde{P}') < w(\tilde{Q}) = w'(Q).$

A subgraph is also a topological minor, so

Corollary 5.2. If a graph G contains a subdivision of a non-metrizable graph then G is non-metrizable. In particular, if G has non-metrizable subgraph, then it is non-metrizable.

While the property of graph metrizability is closed under topological minors it is not closed under minors. In general, the graph obtained by contracting an edge of a metrizable graph is not necessarily metrizable. An example of this is given by Figure 5.



(a) A non-metrizable graph

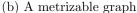


Figure 5: Contracting an edge of the metrizable graph in (b) yields the non-metrizable graph in (a).

Here is a non-metrizable path system in the graph Figure 5a. Paths $P_{u,v}$ with u < v are listed in lexicographic order.

(12); (163); (174); (15); (16); (17); (23); (234); (2345); (216); (217); (34); (345); (36); (347); (45); (436); (47); (5436); (517); (6347)

A weight function w that induces this system must satisfy:

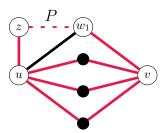
$$w_{2,3} + w_{3,4} + w_{4,5} \le w_{1,2} + w_{1,5}$$
$$w_{1,2} + w_{1,6} \le w_{2,3} + w_{3,6}$$
$$w_{1,5} + w_{1,7} \le w_{4,5} + w_{4,7}$$
$$w_{3,6} + w_{3,4} + w_{4,7} \le w_{1,6} + w_{1,7}$$

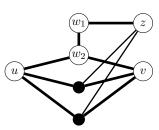
Adding these inequalities and cancelling terms yields $w_{3,4} \leq 0$. At present, we can only verify that Figure 5b is metrizable by using a computer program to check that all of the possible path systems in this graph is metrizable. For more on this, see Section 10.1.

6 Metrizable Graphs are Rare

By Proposition 5.1 metrizability can be characterized by a set of forbidden topological minors. Of course it suffices to consider the minimal such forbidden graphs. As we will see (Theorem 8.1), there are only finitely many such graphs. With the help of a computer we found several such graphs, Figure 21, but we suspect that this list is not exhaustive. For a discussion on how these graphs were found see Section 10.1. Proposition 5.1 and the graphs in Figure 21 already imply that metrizability is a rare property of graphs.

Theorem 6.1. Every 4-connected metrizable graph has at most 6 vertices.



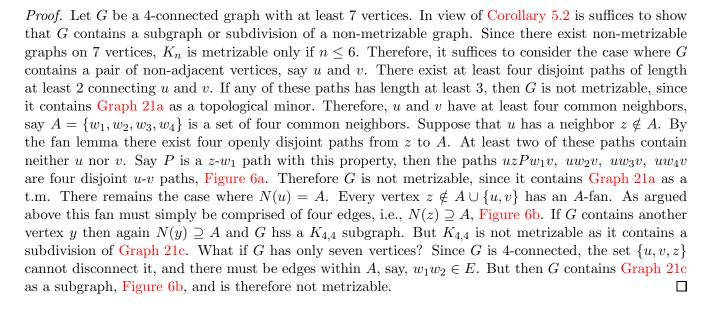


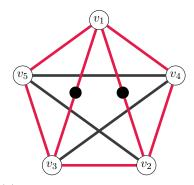
(c) This graph is a copy of Graph 21c.

(a) The red edges form a subdivision of Graph 21a.

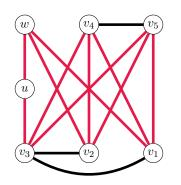
(b) If u and v, as in the proof of Theorem 6.1, are both of degree 4 then G contains a $K_{3,4}$ subgraph.

Figure 6

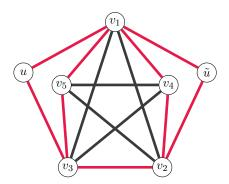




(a) If H, as in the proof of Theorem 6.2, contains two incident subdivided edges then G contains a subdivision of Graph 21b.



(b) This graph is not metrizable since it contains a Graph 21c sub-graph.



(c) The red edges form a copy of Graph 21b.

Figure 7

Next we show most non-planar graphs are not metrizable.

Theorem 6.2. Every metrizable 2-connected non-planar graph has at most 7 vertices.

Proof. Let G be a 2-connected non-planar graph with at least 8 vertices. By Kuratowski's theorem G contains a subgraph H that is a subdivision of either K_5 or $K_{3,3}$. Consider first the case where H is a subdivision of K_5 . Let v_1, v_2, v_3, v_4, v_5 be the vertices of H with degree 4 and P_{ij} the $v_i v_j$ path in H that is the subdivided edge $v_i v_j$.

Comment: Below we arbitrarily and without further notice break symmetries between v_1, \ldots, v_5 .

We may assume that every P_{ij} has length 1 or 2, for if, say, P_{12} , has length at least 3, then the union of paths P_{12} , $[P_{13}P_{32}]$, $[P_{14}P_{42}]$, $[P_{15}P_{52}]$ is a subdivision of Graph 21a. If, say, P_{12} and P_{13} have length 2, then the union of the paths P_{12} , P_{13} , $P_{14}P_{42}$, $P_{15}P_{53}$, P_{23} is a subdivision of Graph 21b, see Figure 7a. Henceforth we can and will assume that distinct paths P_{ij} of length 2 are disjoint. This, in particular means that H has at most seven vertices and there is some vertex, say $u \in V(G) \setminus V(H)$. Next we show that some specific conditions imply that G is not metrizable.

(1) There is an edge $uw \in E(G)$, where w is a degree 2 vertex in H.

Proof. W.l.o.g. w is the middle vertex of P_{12} . Since G is 2-connected there is another path from u to H which doesn't contain w. It suffices to consider the case where this other path is also an edge $e = u\tilde{w}$. If $d_H(\tilde{w}) = 2$, say it is the middle vertex of P_{34} , then $\tilde{w}v_4v_2v_5v_1w_1u\tilde{w}$ is a 7-cycle in G. Along with the edges $v_3\tilde{w}$, v_3v_1 and v_3v_2 this gives a copy of Graph 21f, see Figure 8a. Now suppose that $e = uv_i$. If i = 1, 2, say i = 1, then we redefine P_{12} to be the path v_1uwv_2 , yielding a subdivision of K_5 where P_{12} has length 3. It follows that G is not metrizable. So we can assume i = 3, 4, 5, say i = 3. In this case, the union of the paths $wuv_3, wv_1, wv_2, P_{14}, P_{24}, P_{34}, P_{15}, P_{25}, P_{35}$ forms a subdivision of Graph 21c, see Figure 7b.

(2) $uv_1, uv_2 \in E(G)$ and some path P_{1k} has length 2.

Proof. If k = 2 then the paths v_1uv_2 , P_{12} , $P_{13}P_{23}$, $P_{14}P_{45}P_{25}$ form a subdivision of Graph 21a. Otherwise, say k = 3. The paths v_1uv_3 , $P_{12}P_{23}$, $P_{14}P_{34}$, $P_{15}P_{35}$ form a subdivision of Graph 21a.

(3) $\tilde{u} \neq u \in V(G) \setminus V(H)$ and $uv_1, uv_2, \tilde{u}v_1, \tilde{u}v_k \in E(G)$, and $k \neq 1$.

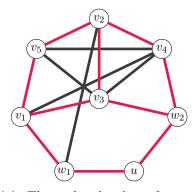
Proof. If k = 2, then the paths v_1uv_2 , $v_1\tilde{u}v_2$, $P_{13}P_{23}$, $P_{14}P_{45}P_{25}$ form a subdivision of Graph 21a. Otherwise, say k = 3 and the paths v_1uv_2 , $v_1\tilde{u}v_3$, $P_{14}P_{24}$, $P_{15}P_{35}$, $P_{2,3}$ form a subdivision of Graph 21b, see Figure 7c.

(4) There is an edge $e = u_1 u_2$ in G that is disjoint from H

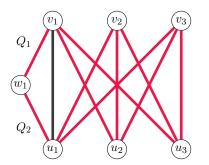
Proof. By Menger's theorem there are disjoint $u_1 - H$, $u_2 - H$ paths Q_1 , Q_2 . By (1), we can assume that Q_1, Q_2 end at $v_i \neq v_j$ respectively. Replacing the path P_{ij} with $v_i Q_1 u_1 u_2 Q_2 v_j$ we get another subdision of K_5 with P_{ij} having length 3.

Our analysis of the general case is based on the above conditions and is parametrized by |V(H)|. Since G is 2-connected for every $u \in V(G) \setminus V(H)$ there are two disjoint u - H paths in G. By condition (4) we can assume that these paths are in fact edges.

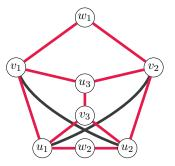
We have previously dealt with the case $|V(H)| \ge 8$ and move now to assume |V(H)| = 7. This means that two paths, say P_{12} and P_{34} , have length 2 and there is a vertex $u \in V(G) \setminus V(H)$ with two neighbors in H. We may assume that these two neighbors are v_i and v_j for some $i \ne j$. For if u has a neighbor in H whose degree in H is 2, then case (1) applies. Therefore the neighbors of u must be v_i and v_j , $i \ne j$. Since $\{i, j\} \cap \{1, 2, 3, 4\} \ne \emptyset$, G is not metrizable by condition (2).



(a) The colored edges form a Graph 21f subgraph.



(b) A proper subdivision of $K_{3,3}$ is a subdivision of Graph 21c.



(c) This graph contains a Graph 21e subgraph and is therefore not metrizable.

Figure 8

We next assume |V(H)| = 6 in which case $P_{12} = v_1 w v_2$ is a path of length 2 and there are two vertices $u_1, u_2 \notin V(H)$. Again by (1) we can assume that w is neither a neighbor of u_1 nor u_2 . If u_1 or u_2 share a neighbor in H then condition (3) holds. Otherwise the neighbors of u_1 and u_2 in H are all distinct. This implies at least one of these neighbors is either v_1 or v_2 and G is not metrizable by (2).

The last case to check is |V(H)| = 5. Then there exists three vertices $u_1, u_2, u_3 \in V(G) \setminus V(H)$, each having at least 2 neighbors in H. But |V(H)| = 5, so these neighbors cannot all be distinct and condition (3) applies.

Now we consider the case where G contains a subdivision H of $K_{3,3}$. If H contains any vertices of degree 2 then G contains a subdivision of Graph 21c. Therefore we can assume that $H = K_{3,3}$ with vertex bipartition $A = \{v_1, v_2, v_3\}$, $B = \{u_1, u_2, u_3\}$ and $w_1, w_2 \in V(G) \setminus V(H)$. By the fan lemma there exists two disjoint $w_1 - H$ paths Q_1 and Q_2 . If Q_1 is a $w_1 - A$ path and Q_2 a $w_1 - B$ path then G again contains a subdivision of Graph 21c, see Figure 8b. So we can assume that Q_1 and Q_2 are both $u_1 - A$ paths and have endpoints v_1 and v_2 , respectively. If either Q_1 or Q_2 have length greater than 1 then the paths $v_1Q_1w_1Q_2v_2$, $v_1u_1v_2$, $v_1u_2v_2$, $v_1u_3v_2$ form a subdivision of Graph 21a. Therefore $Q_1 = w_1v_1$ and $Q_2 = w_1v_2$. Likewise w_2 has two neighbors in H which both belong to either A or B. Say both are in A. If the neighbors of w_1 and w_2 coincide then the paths $v_1w_1v_2$, $v_1w_2v_2$, $v_1u_1v_2$, $v_1u_2v_3u_3v_2$ form

a subdivision of Graph 21a. Otherwise, w_2 shares only one neighbor with w_1 , say v_2 . Again, the paths $v_1w_1v_2w_2v_3$, $v_1u_1v_3$, $v_1u_2v_3$, $v_1u_3v_3$ form a subdivision of Graph 21a. Now suppose the neighbors of w_2 are u_1 , $u_2 \in B$. Then the graph $H' = (H - \{v_1u_2, v_2u_1\}) \cup \{w_1v_1, w_1v_2, w_2u_1, w_2u_2\}$ is a subdivision of Graph 21e, see Figure 8c.

Next we consider the planar case, starting with some technical lemmas. Recall the *n*-wheel W_n , which is the graph obtained by joining an *n*-cycle with a single vertex called its *pivot*.

Lemma 6.3. The only minimally 3-connected graph on 5 vertices is W_4 . The minimally 3-connected planar graphs on 6 vertices are precisely W_5 and the 3-prism Y_3 , Figure 9. The minimally 3-connected planar graphs on 7 vertices are precisely those in Figure 10.

Proof. This can be shown using the procedure outlined in [Da]. Explicitly, if $G \neq K_4$ is a minimally 3-connected graph then there exists a minimally 3-connected graph G', of order strictly less than G, such that G can be obtained from G' by applying one of the following operations:

- 1. Take a vertex u and a non-incident edge e and subdivide e to include a new vertex z. Then add the new edge uz.
- 2. Subdivide two edges e_1 and e_2 with new vertices u_1 and u_2 , respectively, and add the new edge u_1u_2 .
- 3. Introduce a new vertex v and make it a neighbor of three distinct vertices x, y and z.

Dawes [Da] gives a sufficient and necessary condition for when one the above operations, applied to minimally 3-connected, yields another minimally 3-connected graph. Moreover, any of the above operations yields a planar graph iff all the involved vertices and/or edges lie in the same face. Therefore, starting with K_4 one can generate all the 3-minimally connected planar graphs.




Figure 9: Minimally 3-connected planar graphs on 6 vertices.

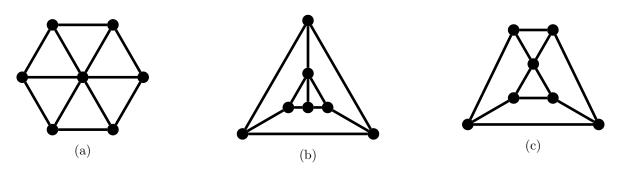


Figure 10: Minimally 3-connected planar graphs on 7 vertices.

Lemma 6.4. A metrizable 2-connected graph G which contains a subdivision of W_5 has at most 7 vertices.

Proof. Let H be a subdivision of W_5 that is a subgraph of G, where u is H's pivot, and v_1, v_2, v_3, v_4, v_5 its degree 3 vertices in cyclic order. Let P_i be the path that is the possibly subdivided edge $v_i v_{i+1}$ and Q_i the uv_i path which is the possibly subdivided edge uv_i . We first prove that G is not metrizable under certain conditions.

(1) H has exactly two vertices of degree 2.

Proof. We consider all the possible cases up to symmetries.

- Q_1 has length 3. The graph $H \{uv_5, u_3\}$ is a copy of Graph 21h.
- Q_1 and Q_2 have length 2. The graph $H \{uv_3, uv_5\}$ is a copy of Graph 21i.
- Q_1 and Q_3 have length 2. The graph $H \{uv_4, uv_5\}$ is a copy of Graph 21f.
- P_1 has length 3. The graph $H \{uv_3, uv_5\}$ is a copy of Graph 21f.
- P_1 and P_2 have length 2. The graph $H \{uv_4, uv_5\}$ is a copy of Graph 21f.
- P_1 and P_3 have length 2. The graph $H \{uv_3, uv_5\}$ is a copy of Graph 21f.
- P_1 and Q_1 have length 2. The graph $H \{uv_3, uv_5\}$ is a copy of Graph 21g.
- P_1 and Q_2 have length 2. The graph $H \{uv_3, uv_5\}$ is a copy of Graph 21g.
- P_1 and Q_3 have length 2. The graph $H \{uv_2, uv_4\}$ is a copy of Graph 21h.

(2) *H* has exactly one vertex of degree 2, *w*, and $wz \in E(G)$ for some $z \in V(G) \setminus V(H)$

Proof. Since G is 2-connected there exists another z - H path not containing w. It suffices to consider the case where this path is a single edge. We go through all the possibilities up to symmetries.

- w in on the path P_1
 - $-v_1 \in N(z)$. Redefine P_1 to be $v_1 z w v_2$ a path of length 3, and return to case (1) above.
 - $-v_5 \in N(z)$. The paths $v_5 z w$, $v_5 v_1 w$, $v_5 u v_2$, $v_5 v_4 v_3 v_2$, $v_2 w$ form a subdivision of Graph 21b, Figure 11a.
 - $-v_4 \in N(z)$. The paths $v_4 z w$, $v_4 v_5 v_1 w$, $v_4 u v_2$, $v_4 v_3 v_2$, $w v_2$ form a subdivision of Graph 21b.
 - $u \in N(z)$. The cycle $v_1wv_2v_3v_4v_5v_1$ along with the paths uzw, uv_3 , uv_5 form a copy of Graph 21g, Figure 11b
- w in on the path Q_1
 - $-v_1 \in N(z)$. Redefine Q_1 to be the path of length 3 $uwzv_1$, and return to case (1) above.
 - $u \in N(z)$. Again redefine Q_1 to be the path of length 3 $uzwv_1$.
 - $-v_2 \in N(z)$. The cycle $v_1v_2v_3v_4v_5v_1$, along with the paths $uwzv_2$, uv_4 , uv_5 form a copy of Graph 21h, Figure 11c.
 - $-v_3 \in N(z)$. Then the graph $(H \{uv_2, uv_3\}) \cup \{zw, zv_3\}$ is a subdivision of Graph 21e, Figure 12a.
- (3) $z \in V(G) \setminus V(H)$ and $zv_i, zv_j \in E(G)$ for some non-adjacent v_i, v_j , say i = 2 and j = 5.

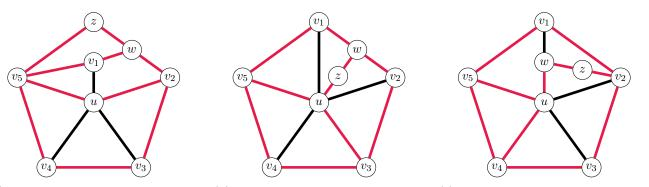
Proof. The paths $v_5 z v_2$, $P_5 P_1$, $Q_5 Q_3$, $P_4 P_3$, P_2 form a subdivision of Graph 21b, Figure 12b.

(4) P_1 has length 2 and v_1, v_2 are both neighbors of some $z \in V(G) \setminus V(H)$.

Proof. The path P_1 , $v_1 z v_2$, $Q_1 Q_2$, $P_5 P_4 P_3 P_2$ form a subdivison of Graph 21a.

(5) Q_1 has length 2 and v_1, u are both neighbors of some $z \in V(G) \setminus V(H)$.

Proof. The paths Q_1 , uzv_1 , P_5Q_5 , $P_1P_2P_3P_4Q_4$ form a subdivision of Graph 21a.



(a) This graph contains the nonmetrizable Graph 21b.

(b) The graph W_7 with a subdivided (c) A graph which contains a copy of spoke contains Graph 21b. Graph 21h.

Figure 11

We show G is not metrizable using the above conditions. Our analysis is split to cases according to the number of vertices in H. We show first that G is not metrizable when |V(H)| = 8, and derive the same conclusion whenever $|V(H)| \ge 8$, using Corollary 5.2. When |V(H)| = 8 there are exactly two vertices of degree 2 in H and this is dealt with in case (1).

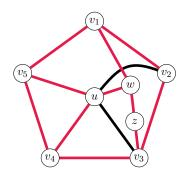
Next assume |V(H)| = 7. Then there exists $w \in V(H)$, $\deg_H(w) = 2$, and $z \in V(G) \setminus V(H)$. Since G is 2-connected there exist two openly disjoint z - H paths. It is enough to assume that these paths are edges in G. If one of these edges is zw then by condition (2) G is not metrizable. Suppose these edges are zv_i , zv_j . If v_i and v_j are not adjacent then G is not metrizable by case (3). If v_i and v_j are adjacent with j = i + 1, then either P_i has length 2 and case (4) applies or we can redefine P_i to be $v_i zv_{i+1}$ and case (1) applies. Suppose these edges are zv_i , zu. If Q_i has length 2 then G is not metrizable by case (5). Otherwise we can redefine Q_i to be uzv_i and condition (1) applies.

Lastly assume |V(H)| = 6. Then there exists $z \in V(G) \setminus V(H)$. Since G is 2-connected there exists two openly disjoint z - H paths, R_1 and R_2 . If the ends of R_1 and R_2 are not adjacent then G is not metrizable by condition (3). So we can assume that ends of these paths are adjacent and we can replace one of the edges in H by the path R_1R_2 so that $|V(H)| \ge 7$. In this case G was already shown to be not metrizable.

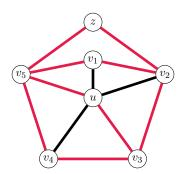
Lemma 6.5. A 2-connected graph which contains a subdivision of Y_3 and has at least 7 vertices is not metrizable.

Proof. Let G be a graph with at least 7 vertices containing a subdivision of Y_3 . Subdividing any edge in Y_3 we either get a copy of Graph 21d or Graph 21e. So we need only consider the case where there is path of length 2 between two non-adjacent vertices of Y_3 . In this case G contains a subdivision of Graph 21b, see Figure 12c.

We use the following lemma from [Di]:

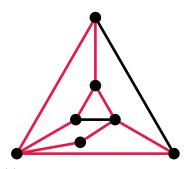


(a) A graph which contains a subdivision of Graph 21e.



(b) The red edges form a subgraph isomorphic to Graph 21b.





(c) A path which connects two non-adjacent vertices in Y_3 creates a subdivision of Graph 21b.

Lemma 6.6. Every 3-connected graph $G \neq K_4$ contains an edge e such that the graph G-e is 3-connected after suppressing any vertices of degree 2.

An immediate consequence of Lemma 6.6 is

Lemma 6.7. Every 3-connected graph G on n > 4 vertices contains a subdivision of a 3-connected graph H on either n-1 or n-2 vertices.

Lemma 6.8. Let G be 3-connected (planar) graph on n > 4 vertices. Then G contains a subdivision of a graph H, where H is a 3-connected (planar) graph which has either n-1 or n-2 vertices.

We can now prove the following:

Theorem 6.9. If G is a 2-connected graph of order at least 8 which contains a subdivision of a 3-connected graph other than K_4 , W_4 and $K_5 - e$, then G is not metrizable.

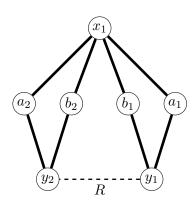
Proof. By Theorem 6.2 it suffices to prove the planar case. By Lemma 6.8 if the theorem holds for 3connected planar graphs on 6 and 7 vertices then it holds for all such graphs with at least 6 vertices. Moreover, it suffices to consider minimally 3-connected graphs as a subdivision of a 3-connected graph always contains a subdivision of a minimally 3-connected graph. It follows from Lemma 6.3, Lemma 6.4, Lemma 6.5 that the theorem holds for 3-connected planar graphs on 6 vertices. The theorem is also true for minimally 3-connected planar graph on 7 vertices as it is easy to see from Lemma 6.3 that such graphs contain a subdivision of W_5 or Y_3 . Lastly we note that the only 3-connected planar graphs on less than 6 vertices are K_4 , W_4 and $K_5 - e$.

Corollary 6.10. A 3-connected graph with at least 8 vertices is not metrizable.

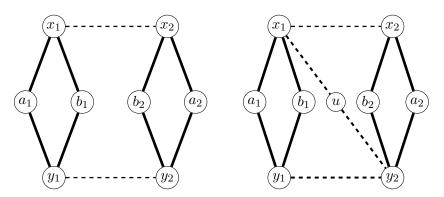
We now state and prove more results regarding the non-metrizability of certain graphs that will be useful to us later. A vertex in a graph is called *essential* if its degree is greater than 2.

Lemma 6.11. Let G = (V, E) be a 2-connected graph which contains internally disjoint paths $P_1, Q_1,$ P_2 , and Q_2 , each of length at least 2. Suppose that for each $i = 1, 2, P_i$ and Q_i share endpoints $x_i, y_i \in V$ such that x_i and y_i separate the vertices of P_i and Q_i from the rest of G. If G contains an essential vertex not contained in P_1 , Q_1 , P_2 , or Q_2 then G is not metrizable.

Proof. It suffices to prove this when all these paths have length 2. If some path is longer, we can suppress a vertex of degree 2 in it and refer to Corollary 5.2. We write $P_i = x_i a_i y_i$ and $Q_i = x_i b_i y_i$, and let $A = \{x_1, a_1, b_1, y_1, x_2, a_2, b_2, y_2\}$, and take $u \notin A$ a vertex of degree at least 3. There are several cases to consider.



(a) A subdivision of Graph 21b.



(b) Disjoint paths between x_1 and x_2 (c) This graph contains a subdivision and y_1 and y_2 . of Graph 21b.



• $x_1 = x_2$ and $y_1 = y_2$.

By the fan lemma there exist u - A paths R_1 and R_2 which intersect only at u. As x_1 and y_1 separate A from the rest of G these paths must terminate at x_1 and y_1 . If either R_1 or R_2 has length 2 or more, then the graph comprised of the x_1y_1 paths P_1 , Q_1 , P_2 and R_1R_2 is a subdivision of Graph 21a. So we can assume these paths are the edges ux_1 and uy_1 . Since u has degree at least 3 it has another neighbor v. We now apply to v the same argument previously applied to u and conclude that v is a neighbour of both x_1 and y_1 . But then the x_1y_1 paths P_1 , Q_1 , P_2 and x_1uvy_2 form a subdivision of Graph 21a.

• $x_1 = x_2$ and $y_1 \neq y_2$.

Let R be a y_1y_2 path not containing x_1 . Note that R contains none of the vertices in $\{a_1, b_1, a_2, b_2\}$. This is because x_1 and y_1 separate $\{a_1, b_1\}$ from y_2 while x_1 and y_2 separate $\{a_2, b_2\}$ from y_1 . Therefore the paths P_1 , Q_1 , P_2 , Q_2 and R form a subdivision of Graph 21b, see Figure 13a

• $\{x_1, y_1\} \cap \{x_2, y_2\} = \emptyset.$

By Menger's theorem there are disjoint paths between $\{x_1, y_1\}$ and $\{x_2, y_2\}$, say, from x_1 to x_2 and y_1 to y_2 , see Figure 13c. Again these paths contain none of the vertices in $\{a_1, b_1, a_2, b_2\}$. Therefore, if either the x_1x_2 path or the y_1y_2 path have length greater than 1 we obtain a subdivision of Graph 21j by taking the union of these two paths along with P_1 , P_2 , Q_1 , Q_2 . So we can assume these paths are the edges x_1x_2 and y_1y_2 .

Again, by the fan lemma there are two u - A paths R_1 , R_2 which only intersect at u. Since the vertices $\{x_1, y_1, x_2, y_2\}$ separate A from the rest of G the endpoints of these paths must be in the set $\{x_1, y_1, x_2, y_2\}$. If the endpoint are x_1 and x_2 then replacing the edge x_1x_2 with the path R_1R_2 we get a subdivision of Graph 21j, as above. If the endpoints are x_1 and y_1 then the four x_1y_1 paths P_1 , Q_1 , R_1R_2 and $x_1x_2P_2y_2y_1$ form a subdivision of Graph 21a. If the endpoints are x_1 and y_2 then the paths P_1 , Q_1 , R_1R_2 , P_2 and y_1y_2 form a subdivision of Graph 21b, see Figure 13c. Every other case is identical to one of the previous ones.

As shown by Dirac [Dir] a 2-connected graph with minimum degree 3 contains a subdivision of K_4 . We need the following variation of this result.

Lemma 6.12. Let G = (V, E) be a graph of connectivity 2 and $S \subseteq V$, |S| = 2, a separating set. If C is a component of $G \setminus S$ such that that each vertex in C is essential in G then there is a set $V' \subseteq V(C)$ and

two vertices $u, v \in (V(C) \cup S) \setminus V'$ such that the graph $G[V' \cup \{u, v\}] + uv$ is 3-connected and G[V'] is a component of the graph $G \setminus \{u, v\}$.

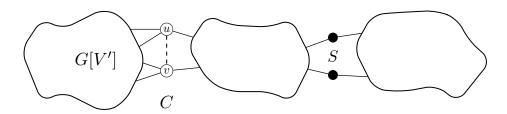


Figure 14: An illustration of a graph satisfying the conditions of Lemma 6.12.

Proof. We choose $u, v \in V(C) \cup S$ so as to minimize the size of the smallest component, C', of $G \setminus \{u, v\}$ such that $V(C') \subseteq V(C)$. Such pairs of vertices exist, e.g., the two vertices of S. Set V' = V(C') and $\tilde{V} = V' \cup \{u, v\}$. We argue that the graph $G[\tilde{V}] + uv$ is 3-connected. First we show that $|\tilde{V}| \geq 4$. Indeed, both u and v have at least two neighbors in C'. To see this we note that since G is 2-connected both uand v must have at least one neighbor in C' for otherwise the removal of only one vertex disconnects G. Suppose that u has only one neighbor in C', say w. Since $d_G(w) \ge 3$, it has at least one neighbor $z \in C'$ so that $C' - \{w\}$ is not empty. Then removing w and v from G separates $C' - \{w\}$ from u. Moreover, $C' - \{w\}$ has a component that is strictly contained in C', contradicting our choice of u and v. Now suppose $H = G[V] \cup \{uv\}$ is not 3-connected. Then there exists x and y whose removal disconnects H. If $\{x,y\} = \{u,v\}$ then $H \setminus \{x,y\} = C'$, which is a connected graph. If $\{x,y\} \cap \{u,v\} = \emptyset$ then both u and v are in the same connected component since they are connected by an edge. Let C'' be the component $H \setminus \{x, y\}$ which does not contain u and v. Then any path from u or v to C'' must contain either x or y. Since any path connecting a vertex in $V \setminus \tilde{V}$ to C' must contain either u or v, it follows that x and y disconnects C'' from the rest of G. This implies C'' is a component of $G \setminus \{x, y\}$ which is strictly contained in C', a contradiction. Lastly suppose that w.l.o.g. x = u and $y \neq v$. Then again we have that removing x and y disconnects G. Indeed, if C'' is a component of $H \setminus \{x, y\}$ which does not contain v then removing x and y from G we find there is no path connecting C'' to $V \setminus \tilde{V}$. Therefore C'' is a component of $G \setminus \{x, y\}$ which is strictly contained in C', a contradiction.

Using Lemma 6.12 we prove this next metrizability lemma.

Lemma 6.13. Let G = (V, E) be a graph of connectivity 2 containing two internally disjoint paths P_1 and P_2 , each of length at least 2, which share endpoints x and y such that x and y separate P_1 and P_2 from the rest of G. If $|V \setminus (V(P_1) \cup V(P_2))| \ge 6$ and every vertex in $V \setminus (V(P_1) \cup V(P_2))$ is essential in G then G is not metrizable.

Proof. This graph conforms with the assumptions of Lemma 6.12. Indeed, the set $\{x, y\}$ separates G, and every vertex in every connected component C of $G \setminus (V(P_1) \cup V(P_2))$ has degree at least 3 in G. Using Lemma 6.12 we find some $V' \subseteq V(C)$ and vertices $u, v \in V(C) \cup \{x, y\}$ such that $H \coloneqq G[V' \cup \{u, v\}] + uv$ is 3-connected and G[V'] is a component of $G \setminus \{u, v\}$. If $H \notin \{K_4, W_4, K_5 - e\}$ then G is non-metrizable by Theorem 6.9. Otherwise $H \in \{K_4, W_4, K_5 - e\}$ and H has at most 5 vertices. As $|V \setminus (V(P_1) \cup V(P_2))| \ge 6$, there exists at least one more vertex $u \notin P_1 \cup P_2 \cup H$ of degree at least 3. Since H is 3-connected, there exists two disjoint uv paths Q_1 and Q_2 of length at least 2. These paths are also paths in G since they do not contain the edge uv. Thus P_1, P_2, Q_1 and Q_2 are internally disjoint paths of length at least 2, where P_1, P_2 share endpoints, Q_1, Q_2 share endpoints and some vertex not in any of these paths has degree at least 3. By Lemma 6.11 G is not metrizable .

Theorem 6.14. A metrizable 2-connected graph with all vertex degrees at least 3 has at most 12 vertices.

With some more work the upper bound on the number of vertices can be reduced from 12 to 8.

Proof. Let G = (V, E) be a 2-connected graph with $\delta(G) \geq 3$ and at least 13 vertices. Corollary 6.10 allows us to assume that that G has connectivity 2. If $\{x, y\}$ is a cut set of G and C is the smallest connected component of $G \setminus \{x, y\}$, then $|V \setminus (\{x, y\} \cup V(C))| \geq 6$. Let $V' \subseteq V(C)$ and $u, v \in (V(C) \cup$ $\{x, y\}) \setminus V'$ be as in Lemma 6.12. Namely, $G[V' \cup \{u, v\}] + uv$ is 3-connected and G[V'] is a component of $G \setminus \{u, v\}$. Since $G[V' \cup \{u, v\}] + uv$ is 3-connected there are two disjoint uv paths of length at least 2. Fix two such paths P_1 and P_2 . Let E' denote all the edges in $G[V' \cup \{u, v\}] + uv$ which do not appear in P_1 or P_2 . After deleting every edge in E' from G we get a subgraph G' which satisfies all the requirements of Lemma 6.13. Therefore G' and hence G is not metrizable.

7 Establishing Metrizability

Up until this point we have shown that metrizable graphs are rare. Can we find a large class graphs which *are* metrizable? Trivially, trees are strictly metrizable. As we show next:

Proposition 7.1. Cycles are strictly metrizable.

Proof. Let \mathcal{P} be path system in C_n for some $n \geq 3$. If \mathcal{P} is trivial in the sense of Section 4, it is strictly metrizable. As Proposition 4.7 shows $\mathcal{P}/F = \mathcal{S}_m$ for some odd $m \geq 3$, where F is the set of persistent edges of \mathcal{P} . But \mathcal{S}_m is strictly metrizable, and by Lemma 4.6 so is \mathcal{P} .

Our next goal is to show, moreover that all outerplanar graphs are strictly metrizable. Recall that a graph is outerplanar if it can be drawn in the plane with all vertices residing in the outer face. Equivalently, a graph is outerplanar iff it contains no subdivision of $K_{2,3}$ or K_4 . We start with some preparations before we can embark on the proof.

A path in a graph G is said to be *suspended* if all the vertices, except possibly the endpoints, have degree 2 in G.

Theorem 7.2. If a metrizable graph G has a suspended path with endpoints x and y, then G + xy is also metrizable. Similarly, if G is strictly metrizable then so is G + xy.

We start with some easy lemmas.

Lemma 7.3. Let \mathcal{P} be a path system in an n-vertex graph G = (V, E). If \mathcal{P} is strictly induced by a weight function $w : E(G) \to [0, \infty)$, then there exists $\varepsilon > 0$ such that for any function $\delta : E(G) \to [0, \varepsilon]$, $w + \delta$ also strictly induces \mathcal{P}

Proof. Since w strictly induces \mathcal{P} there is some $\varepsilon' > 0$ such that $w(Q) - w(P_{u,v}) > \varepsilon'$ for every $u, v \in V$ and every uv path $Q \neq P_{u,v}$. The claim clearly holds with $\varepsilon = \frac{\varepsilon'}{2n}$, since for $w' = w + \delta$, $w(P) \leq w'(P) < w(P) + n\varepsilon = w(P) + \frac{\varepsilon'}{2}$ for any path P in G. Consequently, $w'(Q) - w'(P_{u,v}) > w(Q) - w(P_{u,v}) - \frac{\varepsilon'}{2} \geq \frac{\varepsilon'}{2} > 0$ for every two vertices u, v and every uv path $Q \neq P_{u,v}$.

Lemma 7.4. Let $f : V \to E$ be a crossing function corresponding to a path system \mathcal{P} in the cycle $C_n = (V, E), n \geq 3$, as in Lemma 4.8. Then $w : E \to [0, \infty)$ strictly induces \mathcal{P} if and only if for every $x \in V, |w(P_{x,a_x}) - w(P_{x,b_x})| < w(a_x b_x), where f(x) = a_x b_x.$

Proof. Suppose that w strictly induces \mathcal{P} . Then for any $x \in V$,

$$0 < w(P_{x,b_x}b_xa_x) - w(P_{x,a_x}) = w(P_{x,b_x}) - w(P_{x,a_x}) + w(a_xb_x)$$

and

$$0 < w(P_{x,a_x}a_xb_x) - w(P_{x,b_x}) = w(P_{x,a_x}) - w(P_{x,b_x}) + w(a_xb_x),$$

implying

$$|w(P_{x,a_x}) - w(P_{x,b_x})| < w(a_x b_x)$$

Now suppose that $|w(P_{x,a_x})-w(P_{x,b_x})| < w(a_xb_x)$ for all $x \in V$. We need to show that $w(Q)-w(P_{u,v}) > 0$, where $P_{u,v} \in \mathcal{P}$ and Q the other uv path in C_n . W.l.o.g. $v \in P_{u,a_u}$, where $f(u) = a_ub_u$. By definition of f, it must be that $P_{u,v}$ is a subpath of P_{u,a_u} and that $P_{u,b_u}b_ua_u$ is a subpath of Q. As $|w(P_{u,a_u})-w(P_{u,b_u})| < w(a_ub_u)$, this implies

$$w(Q) - w(P_{u,v}) \ge w(P_{u,b_u}b_u a_u) - w(P_{u,a_u}) = w(P_{u,b_u}) - w(P_{u,a_u}) + w(a_u b_u) > 0.$$

Let \mathcal{P} a path system in a graph G and let H be a subgraph of G. We say \mathcal{P} restricts to H if for every two vertices $u, v \in H$ the path $P_{u,v}$ is contained in H. We now prove Theorem 7.2.

Proof. [Theorem 7.2] We only deal with the metrizable case, since essentially the same arguments applies to the strictly metrizable case as well. We can assume $xy \notin G$, otherwise there is nothing to show. Let Q be a suspended path between x and y and let C = Q + xy be the cycle formed by Q and the edge xy. Let $H := G \setminus E(Q) + xy$ be the graph obtained by removing Q's edges from G and adding the edge xy. By Proposition 5.1 H is metrizable, being a topological minor of G.

We need to show that every path system \mathcal{P} in G + xy is metrizable. We first reduce the problem to the case where \mathcal{P} includes every edge in C. If $xy \notin \mathcal{P}$ then \mathcal{P} is just a path system of G and is metrizable by assumption. On the other hand, if $e' \notin \mathcal{P}$ for some edge $e' \in Q$, then \mathcal{P} is a path system of a graph whose biconnected components include those of H and the rest of the edges of Q. The metrizability of G then follows from Remark 2.2.

Next we claim that if \mathcal{P} contains every edge in C, then it restricts to both H and C. Indeed, if the path $P_{u,v}$ is not contained in H for some $u, v \in H$, then it must contain vertices from $V(Q) \setminus \{x, y\}$. But Q is a suspended path, and is separated from H by x and y. Therefore any path between two vertices in H which meets $V(Q) \setminus \{x, y\}$ must contain all of Q. Since \mathcal{P} is consistent, this implies $P_{x,y} = Q$, contradicting that $xy \in \mathcal{P}$. In the same way \mathcal{P} restricts to a path system in C.

Let the restrictions of \mathcal{P} to H and C be called path systems \mathcal{P}_H and \mathcal{P}_C , respectively. By Lemma 4.8, there corresponds to the path system \mathcal{P}_C a crossing function $f: V(C) \to E(C)$. Namely, for each $z \in C$, f(z) = uv is the unique edge such that $V(P_{z,u}) \cap V(P_{z,v}) = \{z\}$.

We take a closer look at the path system \mathcal{P}_C . In Proposition 4.7 we saw that by contracting each set $f^{-1}(e)$, $e \in \mathrm{Im} f$, to a vertex we obtain an odd cycle equipped with its canonical path system. It follows that for some $n \ge 1$, $|\mathrm{Im} f| = 2n + 1$ and that there exists an ordering of the edges $\mathrm{Im} f = \{e_1, \dots, e_{2n+1}\}$ so that $U_i = C[f^{-1}(e_i)]$ satisfy the following, for $1 \le i \le 2n + 1$,

- U_i is a subpath of C
- U_i and U_{i+1} are connected by the edge e_{n+i+1} , with indices taken mod 2n+1, and $e_{n+1} = xy$, with $y \in U_1$ and $x \in U_{2n+1}$.
- For $1 \le i \le 2n+1$, $f(u) = e_i$ for all $u \in U_i$

This means we can express C as $C = yU_1U_2\cdots U_{2n}U_{2n+1}xy$, Figure 15. Let α and β denote the end vertices of the path U_{n+1} so that e_1 is incident with β and e_{2n+1} is incident with α . Also, we set $U := U_{n+1}$.

Let $\tilde{w} : E(G + xy) \to [0, \infty)$ any non-negative weight function. If a uv geodesic contains a vertex z, then clearly if R_1 is a uz geodesic and R_2 is a zv geodesic then the path R_1R_2 is also a uv geodesic. We make the following simple observation:

Suppose that $P_{u,x}$, $P_{u,y}$, $P_{x,v}$ and $P_{y,v}$ are \tilde{w} -geodesics, where $u \in C, v \in H$. If, w.r.t. \tilde{w} , some uv geodesic contains x, resp. y, then $P_{u,x}P_{x,v}$, resp. $P_{u,y}P_{y,v}$, is a \tilde{w} -geodesic. Consequently, (*1) either $P_{u,x}P_{x,v}$ or $P_{u,y}P_{y,v}$ is a uv geodesic w.r.t. \tilde{w} .

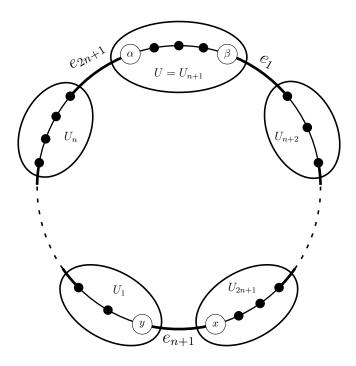


Figure 15: The path system \mathcal{P}_C partitions C.

The last part follows from the fact that x and y separates C from H so that every uv path contains either x or y. Next we prove an important claim which roughly says that a weight function which induces both \mathcal{P}_C and \mathcal{P}_H almost induces \mathcal{P} .

Suppose that \tilde{w} induces both \mathcal{P}_C and \mathcal{P}_H . Then every path in \mathcal{P} is a \tilde{w} -geodesic, with the $(*_2)$ possible exception of those uv paths where $v \in H$ and $u \in U$, (whence f(u) = xy).

Paths in \mathcal{P} with both endpoints in C or both endpoints in H are clearly \tilde{w} -geodetic, since \tilde{w} induces both \mathcal{P}_C and \mathcal{P}_H . An exceptional path must connect some $u \in C$ to some $v \in H$. Let $P_{u,v}$ be such an exceptional path. Since the paths $P_{u,x}$ and $P_{u,y}$ are in \mathcal{P}_C these paths are \tilde{w} -geodesics. Similarly, $P_{x,v}$ and $P_{y,v}$ are path in \mathcal{P}_H and therefore also \tilde{w} -geodesics. As x and y separate C from H we can assume w.l.o.g. $y \in P_{u,v}$. By consistency we get $P_{u,v} = P_{u,y}P_{y,v}$. Since $P_{u,v} = P_{u,y}P_{y,v}$ is not \tilde{w} geodetic, by $(*_1)$ it follows that $P_{u,x}P_{x,v}$ is a \tilde{w} -geodesic. Note that this implies $x \notin P_{u,v}$, for otherwise by consistency $P_{u,v} = P_{u,x}P_{x,v}$, which contradicts that $P_{u,v}$ is not a geodesic. Similarly, $y \notin P_{u,x}P_{x,v}$ or else $P_{u,y}P_{y,v} = P_{u,v}$ is a \tilde{w} -geodesic by $(*_1)$. It follows that $y \notin P_{u,x}$ and $x \notin P_{u,y}$. Since these are two paths in C it must be that $V(P_{u,y}) \cap V(P_{u,x}) = \{u\}$, which, by definition of f, yields f(u) = xy.

Since both C and H are metrizable, there exist weight functions $w_C : E(C) \to (0, \infty)$ and $w_H : E(H) \to (0, \infty)$ which induce \mathcal{P}_C and \mathcal{P}_H , respectively. Clearly $E(H) \cap E(C) = \{xy\}$, and we rescale these weight functions if necessary to guarantee that $w_C(xy) = w_H(xy)$. With this normalization there is a uniquely defined $\tilde{w} : E(G + xy) \to (0, \infty)$ such that $\tilde{w}|_{E(C)} = w_C$ and $\tilde{w}|_{E(H)} = w_H$. If $f^{-1}(xy) = \emptyset$ then by $(*_2)$ this weight function actually induces \mathcal{P} . Therefore, we can and will henceforth assume $f^{-1}(xy) \neq \emptyset$.

To construct our desired weight function we first find a function which induces those paths in \mathcal{P} which have endpoints in H and U. After acquiring such a function, we see from $(*_2)$ that it is then enough to focus all our attention more locally on C and to adjust this weight function so that it also induces the path system \mathcal{P}_C . More concretely, we construct in three steps a weight function $w : E(G + xy) \to (0, \infty)$ that induces \mathcal{P} .

1. Find a weight function $w_1 : E(G + xy) \to [0, \infty)$ that induces \mathcal{P}_H , as well as every $P_{u,v} \in \mathcal{P}$ with $u \in U$ and $v \in H$.

- 2. Modify w_1 to a weight function $w_2: E(G + xy) \to [0, \infty)$ that induces \mathcal{P}_C as well.
- 3. Alter w_2 into a strictly positive $w: E(G + xy) \to (0, \infty)$ while maintaining the above properties.

The resulting positive weight function w induces both \mathcal{P}_C and \mathcal{P}_H and in addition every path $P_{u,v} \in \mathcal{P}$ with $u \in U$ and $v \in H$ is w-geodetic. By $(*_2)$ this weight function induces \mathcal{P} .

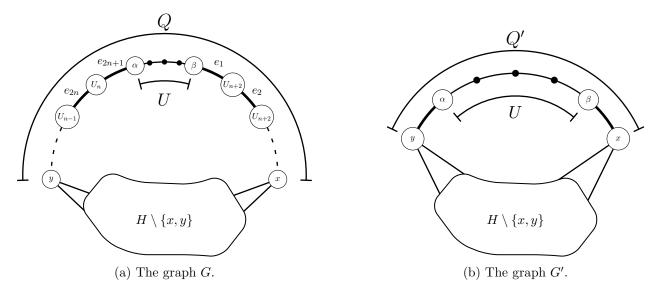


Figure 16: The graph G vs. G'.

Before getting into the construction of w_1 , we make the following simple observation concerning paths between U and H

If $u \in U$ and $v \in H$ then exactly one of the vertices x and y is in $P_{u,v}$. (*3)

It is clear that such a path $P_{u,v}$ contains at least one of x or y since these vertices separate U from H. We argue that if $P \in \mathcal{P}$ is a path containing some $u \in U$ then it cannot also contain both x and y. Otherwise, by the consistency of \mathcal{P} , the xy subpath of P is the edge xy, while the ux and uy subpaths of P are $P_{u,x}$ and $P_{u,y}$, respectively. Therefore one of the paths $P_{u,x}$ or $P_{u,y}$ contains the edge xy, which contradicts that $u \in U$, with f(u) = xy.

From $(*_3)$ we see that the paths $P_{u,v}$, with $u \in U$ and $v \in H$, actually form a partial path system in G, since none of these paths use the edge xy. This may suggest that we extend this partial system to a full system in G in a way that mirrors \mathcal{P} . Our approach is similar, but rather than working with a path system in G we construct a path system in G', a topological minor of G.

We wish for w_1 to induce \mathcal{P}_H , as well as the paths $P_{u,v} \in \mathcal{P}$ with $u \in U$ and $v \in H$. But since the other vertices in Q do not concern us at the moment, we take G' to be the graph obtained from G by suppressing the vertices in $\left(\bigcup_{i=1,i\neq n+1}^{2n+1} U_i\right) \setminus \{x,y\}$, Figure 16. Equivalently, G' is obtained from G by replacing the path Q with the path $Q' := y\alpha U\beta x$.

To obtain w_1 we equip G' with a path system \mathcal{P}' . Since G' is metrizable (Proposition 5.1), there exists some $w' : E(G') \to (0, \infty)$ which induces \mathcal{P}' . We then extend w' to a function in G + xy to get our desired w_1 .

The path system \mathcal{P}' in G', that we seek to define should be analogous to \mathcal{P} . The analog in G' of $P_{u,v}$ for $u \in U$ and $v \in H$ naturally suggests itself. Namely, the path obtained from $P_{u,v}$ by suppressing the vertices in $\left(\bigcup_{i=1,i\neq n+1}^{2n+1} U_i\right) \setminus \{x,y\}$. For $u,v \in U$ the path $P_{u,v}$ is just a subpath of U and is therefore a path in G'. For $u,v \in H$ then there are two cases to consider. If $xy \notin P_{u,v}$ then $P_{u,v}$ is also a path in G'. If $xy \in P_{u,v}$ the G'-analog of $P_{u,v}$ is the path obtained from $P_{u,v}$ by replacing the

edge xy by Q'. In particular, whereas the xy geodesic in \mathcal{P} is the edge xy, in \mathcal{P}' this geodesic is the path Q'. Thus in constructing \mathcal{P}' we take every path in \mathcal{P} with endpoints in G', suppress all vertices in $\left(\bigcup_{i=1,i\neq n+1}^{2n+1} U_i\right) \setminus \{x,y\}$ and replace every occurrence of the edge xy with the path Q'. The formal definition of \mathcal{P}' follows:

Case 1. $u, v \in G' \setminus U$.

- (i) If $xy \in P_{u,v}$, i.e., $P_{u,v} = P_{u,x}xyP_{y,v}$, we set $P'_{u,v} \coloneqq P_{u,x}Q'P_{y,v}$.
- (*ii*) If $xy \notin P_{u,v}$ then $P'_{u,v} \coloneqq P_{u,v}$

Case 2. $u, v \in U$. We set $P'_{u,v} \coloneqq P_{u,v}$.

Case 3. $u \in U$ and $v \in G' \setminus U$.

- (i) If $x \in P_{u,v}$ then $P'_{u,v} \coloneqq P_{u,\beta}\beta x P_{x,v}$.
- (*ii*) If $y \in P_{u,v}$ then $P'_{u,v} \coloneqq P_{u,\alpha} \alpha y P_{y,v}$.

We claim that this definition is valid. We need only elaborate on paths from case 3, whose definition is valid by $(*_3)$. Namely, $x \in P_{u,v}$ iff $y \notin P_{u,v}$ for all $u \in U_{n+1}$ and $v \in G' \setminus U$.

We now prove that \mathcal{P}' is consistent, i.e., that if $a, b \in P'_{u,v}$ for some path $P'_{u,v} \in \mathcal{P}'$, then $P'_{a,b}$ is a subpath of $P'_{u,v}$. Our analysis follows the various cases in the definition of \mathcal{P}' . In most cases this property is a simple consequence of the definition of \mathcal{P}' and the consistency of \mathcal{P} . We only need to elaborate on case 1(i) where $u, v \in G' \setminus U$ and $P_{u,v}$ traverses the edge xy, namely $P_{u,v} = P_{u,x}xyP_{y,v}$, whereas by construction, $P'_{u,v} = P_{u,x}Q'P_{y,v}$. Let $a, b \in P'_{u,v}$. If either $a, b \in G' \setminus U$ or $a, b \in U$, then the definition of \mathcal{P}' and the consistency of \mathcal{P} readily imply that $P'_{a,b}$ is subpath of $P'_{u,v}$. So let us assume that $a \in U$ and $b \in G' \setminus U$. W.l.o.g. $b \in P_{u,x}$ so that $P_{u,v} = P_{u,b}P_{b,x}xyP_{y,v}$ and $P'_{u,v} = P_{u,b}P_{b,x}Q'P_{y,v}$. By construction of \mathcal{P}' , the path $P'_{a,b}$ is either $P_{a,\beta}\beta xP_{x,b}$ or $P_{a,\alpha}\alpha yP_{y,b}$. We claim that $P'_{a,b}$ is in fact $P_{a,\beta}\beta xP_{x,b}$, which is the *ab* subpath of $P'_{u,v}$. Otherwise $P'_{a,b} = P_{a,\alpha}\alpha yP_{y,b}$ which, by the construction of \mathcal{P}' , implies $y \in P_{a,b}$ and $P_{a,b} = P_{a,y}P_{y,b}$. As $P_{u,v} = P_{u,b}P_{b,x}xyP_{y,v}$ and \mathcal{P} is consistent, the yb subpath $yxP_{x,b}$ of $P_{u,v}$ coincides with the path $P_{y,b}$, Figure 17. It follows that $P_{a,b} = P_{a,y}P_{y,b} = P_{a,y}yxP_{x,b}$, and the path $P_{a,b}$ contains the edge xy. From (*3) we see this contradicts the fact that $a \in U$, with f(a) = xy. It follows that \mathcal{P}' is consistent and there exists some $w' : E(G') \to (0, \infty)$ which induces it.

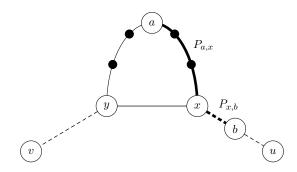


Figure 17: The path $P_{a,b} = P_{a,x}P_{x,b}$ contains x but not y.

Using w' we wish to construct a weight function $w_1 : E(G + xy) \to [0, \infty)$ that induces \mathcal{P}_H and every path $P_{u,v} \in \mathcal{P}$, with $u \in U$, $v \in H$. To motivate our definition of w_1 , consider what happens when $\left(\bigcup_{i=1,i\neq n+1}^{2n+1} U_i\right) \setminus \{x,y\} = \emptyset$ so that G' coincides with G and Q' coincides with Q. In this case, w' is a weight function on G and to define w_1 we need only extend this function to the edge xy. Also, in this scenario, the path system \mathcal{P}' is obtained by taking the paths in \mathcal{P} and replacing any occurrence of the edge xy with Q. It is not too difficult to see that if we take $w_1(xy) \coloneqq w'(Q)$ and $w_1(e) \coloneqq w'(e), e \neq xy$, then this weight function w_1 induces \mathcal{P} . Indeed, since Q is a geodesic w.r.t. w' the edge xy is also a geodesic w.r.t. w_1 . Thus, taking a w_1 -geodesic and replacing any occurrence of the path Q with the edge xy yields another w_1 -geodesic. The general definition of w_1 is similar, but slightly more care is needed.

Set K = w'(Q) and fix some $0 < r < \min(w'(x\beta), w'(y\alpha)) \le \frac{K}{2}$. We define $w_1 : E(G + xy) \to [0, \infty)$ as follows:

- For $e \in H$, $e \neq xy$, $w_1(e) \coloneqq w'(e)$
- $w_1(xy) \coloneqq K$
- $w_1(e_1) \coloneqq w'(x\beta) + r$
- $w_1(e_{2n+1}) \coloneqq w'(y\alpha) + r$
- For $e \in U$, $w_1(e) \coloneqq w'(e)$
- For all other $e \in C$, $w_1(e) \coloneqq 0$

Consider the subpath $L := e_{2n+1}Ue_1$ of Q. Observe that

$$w_1(L) = w_1(e_{2n+1}) + w_1(U) + w_1(e_1)$$

= $(w'(y\alpha) + r) + w'(U) + (w'(x\beta) + r)$
= $w'(Q) + 2r$
= $K + 2r$.

In some sense, we identify the path L in G with the path Q' in G'. Note that the edges in L and xy are the only edges of C with positive weight. Also, we could take r = 0 in the definition of w_1 and maintain its desired properties, but then we would have $w_1(Q) = w_1(xy)$. The choice of r > 0 will make it so that $w_1(xy) < w_1(Q)$ and will allow us to construct a weight function where the paths in \mathcal{P}_C are strictly induced. This will in turn give us more flexibility in defining w.

We show that w_1 induces \mathcal{P}_H . Any w_1 -geodesic between two vertices in H contains no vertices in Q. Otherwise, it contains all of Q and, since $w_1(xy) = K < K + 2r = w_1(L) = w_1(Q)$, replacing Q with the edge xy gives a path of strictly smaller weight. For a path P in H let P' be the path in G' obtained by replacing any occurrence of the edge xy with the path Q'. The mapping $P \mapsto P'$ is a one-to-one correspondence between the paths in H and the paths in G' with endpoints in V(H). Since $w_1(xy) = w'(Q)$ these two paths have the same weight, i.e. $w_1(P) = w'(P')$. It follows that P is a w_1 -geodesic iff P' is a w'-geodesic. By construction of \mathcal{P} , for any path P in H we have $P \in \mathcal{P}$ iff $P' \in \mathcal{P}'$. Since w' induces \mathcal{P}' the claim follows.

Next we show that for $u \in U$ and $v \in H$, the path $P_{u,v} \in \mathcal{P}$ is a w_1 -geodesic. Since \mathcal{P} is consistent, then either $P_{u,v} = P_{u,x}P_{x,v}$ or $P_{u,v} = P_{u,y}P_{y,v}$. We first check that both $P_{u,y}$ and $P_{u,x}$ are w_1 -geodesics. As u, x and y are all in the cycle C it suffices to show the inequality $|w_1(P_{u,y}) - w_1(P_{u,x})| < w_1(xy)$ holds. The only edges in C with non-zero weight are the edges in $L = e_{2n+1}P_{\alpha,u}P_{u,\beta}e_1$ and xy so that,

$$w_1(P_{u,y}) = w_1(P_{u,\alpha} \ e_{2n+1}) = w'(P'_{u,y}) + r, \qquad w_1(P_{u,x}) = w_1(P_{u,\beta} \ e_1) = w'(P'_{u,x}) + r, \qquad (*_4)$$

where $w'(P'_{u,y}) + w'(P'_{u,x}) = w(Q') = K$. Therefore,

$$|w_1(P_{u,y}) - w_1(P_{u,x})| = |w_1(P_{u,\alpha} \ e_{2n+1}) - w_1(P_{u,\beta} \ e_1)| = |w'(P'_{u,y}) - w'(P'_{u,x})| < K = w_1(xy)$$
(*5)

and both $P_{u,y}$ and $P_{u,x}$ are w_1 -geodetic. Since the paths $P_{x,v}$ and $P_{y,v}$ are in \mathcal{P}_H they are also w_1 -geodesics. So by $(*_1)$ either $P_{u,x}P_{x,v}$ or $P_{u,y}P_{y,v}$ is a uv geodesic w.r.t. w_1 . Also, as $P_{x,v} \in \mathcal{P}_H$, from what we saw before, $w_1(P_{x,v}) = w'(P'_{x,v})$ and so

$$w_1(P_{u,x}P_{x,v}) = w_1(P_{u,x}) + w_1(P_{x,v}) = w'(P'_{u,x}) + w'(P'_{x,v}) + r = w'(P'_{u,x}P'_{x,v}) + r.$$

Similarly, $w_1(P_{y,v}) = w'(P'_{y,v})$ and

$$w_1(P_{u,y}P_{y,v}) = w_1(P_{u,y}) + w_1(P_{y,v}) = w'(P'_{u,y}) + w'(P'_{y,v}) + r = w'(P'_{u,y}P'_{y,v}) + r.$$

Suppose $P_{u,v} = P_{u,x}P_{x,v}$. By construction of \mathcal{P}' , $P'_{u,v} = P'_{u,x}P'_{x,v}$ and since $P'_{u,v}$ is a w'-geodesic, $w'(P'_{u,x}P'_{x,v}) = w'(P_{u,v}) \leq w'(P'_{u,y}P'_{y,v})$, which implies

$$w_1(P_{u,v}) = w_1(P_{u,x}P_{x,v}) = w'(P'_{u,x}P'_{x,v}) + r \le w'(P'_{u,y}P'_{y,v}) + r \le w_1(P_{u,y}P_{y,v})$$

and $P_{u,v}$ is a w_1 -geodesic. The argument when $P_{u,v} = P_{u,y}P_{y,v}$ is identical.

We next establish some inequalities that we will need below. By construction $r < \min(w'(x\beta), w'(y\alpha))$, and $w_1(e_1) = w'(x\beta) + r$ and $w_1(e_{2n+1}) = w'(y\alpha) + r$ so that

$$|w_1(e_1) - 2r| = w'(x\beta) - r < w_1(e_1), \qquad |w_1(e_{2n+1}) - 2r| = w'(y\alpha) - r < w_1(e_{2n+1}) \qquad (*_6)$$

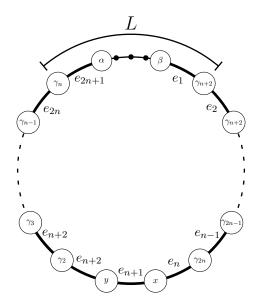


Figure 18: The cycle C, with $U_i = \{\gamma_i\}, i \neq n+1$.

The next step is to modify w_1 to $w_2 : E(G + xy) \to [0, \infty)$. At this point we only need to find appropriate weights for each e_i , $i \neq 1, n+1, 2n+1$, so that w_2 strictly induces \mathcal{P}_C . The canonical path system of an odd cycle is induced by uniform edge weights. So, in search of a weight function which strictly induces \mathcal{P}_C , it is suggestive to assign the same positive weight to every edge e_i , and zero weight to all edges in U_i for $1 \leq i \leq 2n+1$. However, we need to deal with the fact that $w_1(e_1), w_1(e_{n+1})$, and $w_1(e_{2n+1})$ are already defined and not necessarily equal. To solve the problem we use the fact that these three edge weights roughly equal $\frac{K}{2} + r$.

We define w_2 as follows:

- For $i \neq 1, n+1, 2n+1, w_2(e_i) := \frac{K}{2} + r$
- Otherwise, $w_2(e) \coloneqq w_1(e)$

We recall that for $u \in U_i$, $f(u) = e_i$. To prove that w_2 strictly induces \mathcal{P}_C , by Lemma 7.4, it suffices to show that $|w_2(P_{u,\alpha_i}) - w_2(P_{u,\beta_i})| < w_2(e_i)$ for every $u \in U_i$, where $e_i = \alpha_i\beta_i$. Moreover, for $i \neq n+1$ the edges in U_i have zero w_2 -weight. So if the inequality holds for some vertex in U_i , it holds for all of them. It therefore suffices to show that \mathcal{P}_C is strictly induced by w_2 in the case where $U_i = \{\gamma_i\}$ is a singleton, $i \neq n+1$ with $\gamma_1 = y$ and $\gamma_{2n+1} = x$, Figure 18. In this scenario, $L = e_{2n+1}U_{n+1}e_1 = \gamma_n \alpha U_{n+1}\beta \gamma_{n+2} = \gamma_n P_{\alpha,\beta}\gamma_{n+2}$. We start with the range $1 < i \le n$, so $e_i = \gamma_{n+i}\gamma_{n+i+1}$. To calculate $w_2(P_{\gamma_i,\gamma_{n+i}})$ and $w_2(P_{\gamma_i,\gamma_{n+i+1}})$ we write

$$P_{\gamma_i,\gamma_{n+i}} = \gamma_i \gamma_{i+1} \cdots \gamma_n L \gamma_{n+2} \cdots \gamma_{n+i}, \qquad P_{\gamma_i,\gamma_{n+i+1}} = \gamma_i \gamma_{i-1} \cdots \gamma_1 \gamma_{2n+1} \cdots \gamma_{n+i+2} \gamma_{n+i+1}.$$

In $E(P_{\gamma_i,\gamma_{n+i}}) \setminus E(L)$ there are n-2 edges, and each such edge e satisfies $w_2(e) = \frac{K}{2} + r$. Therefore, $w_2(P_{\gamma_i,\gamma_{n+i}}) = (n-2)(\frac{K}{2}+r) + w_2(L)$. Similarly, $w_2(e) = \frac{K}{2} + r$ for every edge $e \in P_{\gamma_i,\gamma_{n+i+1}}$, where $e \neq \gamma_1\gamma_{2n+1} = xy$. The number of such edges is n-1, and therefore $w_2(P_{\gamma_i,\gamma_{n+i+1}}) = (n-1)(\frac{K}{2}+r) + w_2(xy)$. Also, by construction $w_2(L) = w_1(L) = K + 2r$ and $w_2(xy) = w_1(xy) = K$. Since $0 < r < \frac{K}{2}$, there holds

$$|w_2(P_{\gamma_i,\gamma_{n+i}}) - w_2(P_{\gamma_i,\gamma_{n+i+1}})| = \frac{K}{2} - r < \frac{K}{2} + r = w_2(e_i).$$

Now we consider the case $i = 1, e_1 = \beta \gamma_{n+2}$. Since $\gamma_1 = y$ we can write

$$P_{y,\beta} = y\gamma_2 \cdots \gamma_n P_{\alpha,\beta}, \qquad P_{y,\gamma_{n+2}} = yx\gamma_{2n} \cdots \gamma_{n+3}\gamma_{n+2}.$$

Clearly,

$$w_2(P_{y,\gamma_{n+2}}) = (n+1)\frac{K}{2} + (n-1)r,$$

since every edge in $P_{y,\gamma_{n+2}}$ other than xy weighs $\frac{K}{2} + r$. We turn to calculate $w_2(P_{y,\beta})$. We first observe:

$$w_2(\gamma_n P_{\alpha,\beta}) = w_2(\gamma_n P_{\alpha,\beta}\gamma_{n+2}) - w_2(\beta\gamma_{n+2}) = w_2(L) - w_2(\beta\gamma_{n+2}) = K + 2r - w_2(e_1).$$

But aside of the edges in $\gamma_n P_{\alpha,\beta}$ there are n-1 edges in $P_{y,\beta}$ with weight $\frac{K}{2} + r$. Therefore:

$$w_2(P_{y,\beta}) = (n+1)\frac{K}{2} + (n+1)r - w_2(e_1).$$

Since $w_2(e_1) = w_1(e_1)$, from (*₆) we get

$$|w_2(P_{y,\beta}) - w_2(P_{y,\gamma_{n+2}})| = |w_2(e_1) - 2r| = |w_1(e_1) - 2r| < w_1(e_1) = w_2(e_1)$$

The argument when $n + 2 \le i \le 2n + 1$ is similar. There remains the case i = n + 1, $e_{n+1} = xy$. For $u \in U_{n+1}$ we can write

$$P_{u,x} = P_{u,\beta}\gamma_{n+2}\gamma_{n+3}\cdots\gamma_{2n}x \qquad \text{and} \qquad P_{u,y} = P_{u,\alpha}\gamma_n\gamma_{n-1}\cdots\gamma_2y.$$

Note that

$$w_2(P_{u,x}) = (n-1)\left(\frac{K}{2} + r\right) + w_2(P_{u,\beta}\gamma_{n+2}),$$

since $P_{u,x}$ has n-1 edges of weight $\frac{K}{2} + r$ in addition to the edges contains in $P_{u,\beta}\gamma_{n+2}$. Similarly, $w_2(P_{u,y}) = (n-1)(\frac{K}{2}+r) + w_2(P_{u,\alpha}\gamma_n)$. Since $w_2(P_{u,\beta}\gamma_{n+2}) = w_1(P_{u,\beta}e_1)$ and $w_2(P_{u,\alpha}\gamma_n) = w_1(P_{u,\alpha}e_{2n+1})$, by (*5) it follows

$$|w_2(P_{u,x}) - w_2(P_{u,y})| = |w_1(P_{u,\alpha}e_{2n+1}) - w_1(P_{u,\beta}e_1)| < w_1(xy) = w_2(xy).$$

Finally, we construct a strictly positive $w : E(G+xy) \to (0, \infty)$ which induces \mathcal{P} . This is accomplished by perturbing w_2 . Using $(*_2)$, we see that w_2 is a non-negative weight function which induces \mathcal{P} . The strictly metrizable version of Theorem 7.2 already follows now, using Lemma 7.3. However, the nonstrictly metrizable statement requires a bit more work.

Set $N_1 := \sum_{i=1}^n |E(U_i)|$ and $N_2 := \sum_{i=n+2}^{2n+1} |E(U_i)|$ and fix some small $\delta > 0$. We construct w as follows:

- For $e \in U_i$, $i \neq n+1$, $w(e) \coloneqq \delta$
- $w(e_1) \coloneqq w_2(e_1) + N_1\delta$
- $w(e_{2n+1}) \coloneqq w_2(e_{2n+1}) + N_2\delta$
- Otherwise, $w(e) \coloneqq w_2(e)$

Since w_2 strictly induces \mathcal{P}_C , by Lemma 7.3, w also strictly induces \mathcal{P}_C . Moreover, as w_1 induces \mathcal{P}_H and w and w_1 agree over H, this implies that w also induces \mathcal{P}_H . If every path in \mathcal{P} between U_i and H is w-geodetic then by $(*_2)$, w induces \mathcal{P} . Let $u \in U_i$ and $v \in H$. By $(*_1)$, either $P_{u,x}P_{x,v}$ or $P_{u,y}P_{y,v}$ is a w-geodesic. From $(*_4)$, $w_2(P_{u,\beta} e_1) = w_1(P_{u,\beta} e_1) = w_1(P_{u,x})$. Also, we saw that $w_2(P_{u,x}) = (n-1)(\frac{K}{2}+r) + w_2(P_{u,\beta} e_1)$. The definition of w yields

$$w(P_{u,x}) = w_2(P_{u,x}) + N_1\delta + N_2\delta = w_1(P_{u,x}) + (n-1)\left(\frac{K}{2} + r\right) + N_1\delta + N_2\delta = w_1(P_{u,x}) + \tilde{K}_{x,x}$$

where $\tilde{K} = (n-1)(\frac{K}{2}+r) + N_1\delta + N_2\delta$. Since w and w_1 agree on H

$$w(P_{u,x}P_{x,v}) = w(P_{u,x}) + w(P_{x,v}) = w_1(P_{u,x}) + \tilde{K} + w_1(P_{x,v}) = w_1(P_{u,x}P_{x,v}) + \tilde{K}.$$

In the same way,

$$w(P_{u,y}P_{y,v}) = w_1(P_{u,y}P_{y,v}) + \tilde{K}$$

Since either $P_{u,v} = P_{u,x}P_{x,v}$ or $P_{u,v} = P_{u,y}P_{y,v}$, this implies $P_{u,v}$ is w-geodetic if it is w_1 -geodetic. But it was already shown that $P_{u,v}$ is w_1 -geodetic.

Based on Theorem 7.2 we conclude:

Corollary 7.5. Every outerplanar graph G is strictly metrizable.

Proof. As usual we can assume w.l.o.g. that G is 2-connected. We argue by induction on |E(G)| - |V(G)|. In the base case G is a cycle. For the induction step we apply Theorem 7.2 to $G \setminus e$, where e = uv is an internal edge such that u and v are connected by a suspended path.

Next we show that all small graphs are metrizable.

Proposition 7.6. Every graph of order at most 4 is strictly metrizable.

Proof. Every graph other than K_4 with at most four vertices is outerplanar and therefore strictly metrizable by Corollary 7.5. There remains the neighborly path systems of K_4 which is strictly induced by unit edge weights.

Corollary 7.7. Every (strictly) non-metrizable graph contains a subdivision of $K_{2,3}$.

Proof. Every 2-connected non-outerplanar graph other than K_4 contains a subdivision of $K_{2,3}$.

We next introduce infinitely many graphs which are metrizable but not strictly metrizable.

Proposition 7.8. The graph $K_{2,n}$, $n \ge 4$, is metrizable but not strictly metrizable.

Proof. Let a_1, a_2 ; b_1, \ldots, b_n be the vertex bipartition of $K_{2,n}$. We show that $K_{2,n}$ is metrizable by induction on n. The base case $K_{2,2}$ coincides with the 4-cycle which we already know to be metrizable. Let \mathcal{P} be a path system in $K_{2,n+1}$, $n \geq 2$. If \mathcal{P} is not neighborly, then some edge, say a_1b_{n+1} is not in \mathcal{P} , and \mathcal{P} can be considered a path system in $K_{2,n+1} \setminus a_1b_{n+1}$. But $K_{2,n+1} \setminus a_1b_{n+1}$ has two biconnected components, namely, $K_{2,n}$ and the edge a_2b_{n+1} . By induction $K_{2,n}$ is metrizable, and since both its biconnected components are metrizable so is $K_{2,n+1} \setminus a_1b_{n+1}$. If \mathcal{P} is neighborly it is easily verified that in this case every path in \mathcal{P} has length 1 or 2 and is induced by constant edge weights.

Next we show that $K_{2,4}$ is not strictly metrizable. Again we write $V(K_{2,4}) = (a_1, a_2; b_1, b_2, b_3, b_4)$ and consider the path system that includes all the edges of $K_{2,4}$ and the paths

 $\begin{array}{ll} P_{b_1,b_2} = b_1 a_2 b_2 & P_{b_3,b_4} = b_3 a_2 b_4 & P_{b_1,b_3} = b_1 a_1 b_3 & P_{b_2,b_4} = b_2 a_1 b_4 \\ P_{b_2,b_3} = b_2 a_2 b_3 & P_{b_1,b_4} = b_1 a_1 b_4 & P_{a_1,a_2} = a_1 b_1 a_2 \end{array}$

Assume towards a contradiction that this system is strictly metrizable under some weight function w. The first row of paths yields the following inequalities

$$w(a_{2}b_{1}) + w(a_{2}b_{2}) < w(a_{1}b_{1}) + w(a_{1}b_{2})$$

$$w(a_{2}b_{3}) + w(a_{2}b_{4}) < w(a_{1}b_{3}) + w(a_{1}b_{4})$$

$$w(a_{1}b_{1}) + w(a_{1}b_{3}) < w(a_{2}b_{1}) + w(a_{2}b_{3})$$

$$w(a_{1}b_{2}) + w(a_{1}b_{4}) < w(a_{2}b_{2}) + w(a_{2}b_{4})$$

Adding these inequalities and canceling terms we find 0 < 0, a contradiction.

8 Structural Description of Metrizability

As shown above Proposition 5.1, the sets of metrizable and strictly metrizable graphs are closed under taking a topological minor. It follows that there is a minimal set of graphs \mathcal{F}_M such that a graph G is metrizable if and only if no graph in \mathcal{F}_M is a topological minor of G. This set is minimal in the sense that if $H_1 \neq H_2$ belong to \mathcal{F}_M , then H_1 is not a topological minor of H_2 . Likewise, there is a minimal set \mathcal{F}_{SM} such that G is strictly if and only if no graph from \mathcal{F}_{SM} is a topological minor of G.

Theorem 8.1. Both \mathcal{F}_M and \mathcal{F}_{SM} are finite.

We start with some preliminary comments. In *each* of our proofs in Section 6 where we show that some graph G is non-metrizable we find some subgraph of G that is a subdivision of a graph in Figure 21. But all graphs in Figure 21 have 9 or fewer vertices, so that if G is a graph of order 10 or above, and G is shown to be non-metrizable by invoking one these theorems, it necessarily follows that G is not minimal, i.e. $G \notin \mathcal{F}_M$. Similarly, it follows that $G \notin \mathcal{F}_{SM}$ since a graph which is not metrizable is clearly also not strictly metrizable. We make the following crucial observation which is an easy consequence of Theorem 7.2:

Observation 8.2. If $G \in \mathcal{F}_M$ or $G \in \mathcal{F}_{SM}$, and if $xy \in E(G)$, then G cannot contain a suspended path of length greater than 1 with endpoints x and y.

Proof. If $G \in \mathcal{F}_M$, then G is non-metrizable. By Theorem 7.2 the graph $G \setminus xy$ is non-metrizable as well. An identical argument works when $G \in \mathcal{F}_{SM}$

Recall that we call a vertex essential if it has degree at least 3. We prove next an upper bound on the number of essential vertices in a minimal graph.

Proposition 8.3. Every graph G in \mathcal{F}_M or in \mathcal{F}_{SM} has at most 12 essential vertices.

Proof. Let G be a 2-connected graph with at least 13 essential vertices and let G' be the multigraph obtained by suppressing all vertices of degree 2. Clearly, G' has at least 13 vertices and it contains no loops, since G is 2-connected. If G' is actually a simple graph then it is not metrizable by Theorem 6.14 and therefore not minimal, implying that neither is G.

Suppose that G' has a set of four distinct edges $\{e_1, e'_1, e_2, e'_2\}$, where e_1, e'_1 connect the same two vertices u_1, v_1 and likewise for e_2, e'_2 and u_2, v_2 . These edges correspond to suspended u_1v_1 paths P_1, P'_1 and suspended u_2v_2 paths P_2, P'_2 , respectively. By Observation 8.2 all these paths have length bigger than 1. These paths are suspended in G which contains at least 13 essential vertices, so there is an essential vertex outside of P_1, P'_1, Q_1 or Q'_1 . By Lemma 6.11 G is not metrizable and therefore not minimal.

In the only remaining case there is exactly one pair of essential vertices u and v in G' with two or three parallel edges between them. These edges correspond to suspended paths in G between u and v, of length bigger than 1 (again, by Observation 8.2). By eliminating one of these paths, if necessary, we can assume that there are precisely two suspended paths between u and v. Replacing these parallel edges in G' by the corresponding suspended paths yields a graph G'' which is a subdivision of G. It is easily verified that G'' has at least 11 essential vertices outside these two suspended paths. By Lemma 6.13 G'' is not metrizable. Consequently G'' and hence G is not minimal.

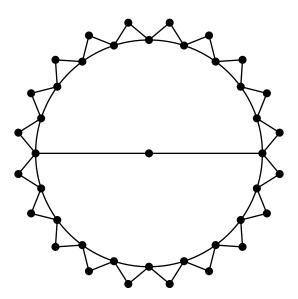


Figure 19: This graph is not in \mathcal{F}_M by Observation 8.2.

We note that Observation 8.2, and therefore Theorem 7.2, is crucial in the proof of Proposition 8.3. It allows us discount graphs we would otherwise be unsure how to deal with, see for example Figure 19.

A quasi-order is a binary relation which is reflexive and transitive. We say that X is a well-quasiordered set (wqo for short) if there a quasi-order \leq on X such that for any sequence x_1, x_2, x_3, \ldots in X there exists i < j satisfying $x_i \leq x_j$. The set of all finite graphs is well-quasi-ordered with respect to the topological minor relation. We note that Theorem 8.1 can be derived from deep results of Thomas and Liu, [LT], who characterized collections of graphs which are well-quasi-ordered with respect to the topological minor relation. However, there is a much a more elementary route to the same goal.

Proposition 8.4. Fix $n \ge 0$. If G_1, G_2, G_2, \ldots is an infinite sequence of graphs, each with at most n essential vertices, then there exists $1 \le i' < i$ such that G_i contains a subdivision of $G_{i'}$.

Proof. We start with some general observations: Let $M = (a_k \ge a_{k-1} \ge \ldots a_1 \ge 1)$ and $M' = (b_\ell \ge b_{\ell-1} \ge \ldots b_1 \ge 1)$ be multisets of positive integers. We say that $M \succ M'$ if there is an injection $\sigma : [\ell] \to [k]$ such that $b_i \le a_{\sigma(i)}$ for all *i*. We recall that multisets of positive integers are well-quasi-ordered by the relation \succ , and that work are closed under Cartesian product, [Hig].

We turn to prove the proposition. By passing to a subsequence, if necessary we can assume that each G_i , $i \ge 1$, has precisely $n' \le n$ essential vertices. Assume w.l.o.g. that n' = n. For each i we label G_i 's essential vertices i.e., we fix a bijection from these n vertices to $\{1, 2, \ldots, n\}$. For $1 \le j < k \le n$ let $N_{i,j,k}$ be the multiset consisting of the lengths of all the suspended jk paths in G_i . Let $N_i = \prod_{1 \le j < k \le n} N_{i,j,k}$. Clearly G_i contains a subdivision of $G_{i'}$ iff $N_i \succ N_{i'}$. The conclusion follows from the general comments on wqo sets.

With these results the proof of Theorem 8.1 is clear.

Proof. [Theorem 8.1] By Proposition 8.3 the set \mathcal{F}_M consists of graphs with at most 12 essential vertices. Since each graph in \mathcal{F}_M is a minimal element with respect to the topological minor relation, from Proposition 8.4 this implies that there can only be finitely many such graphs. The proof dealing with \mathcal{F}_{SM} is identical.

9 A Continuous Perspective

The metrizability problem for the cycle can be stated in an appealing continuous form. We remark that it is very possible that the results in this section have been previously studied under a different setting, but nonetheless, we think it is worthwhile to examine them through the lens of metrizability. We say that a map $T: S^1 \to S^1$ is crossing if for any $x, y \in S^1$ the segments [x, T(x)], [y, T(y)] intersect. We say a crossing map T is metrizable if T has a compatible non-atomic probability measure μ over S^1 . Namely for every $x \in S^1$, the points x and T(x) split S^1 into two arcs of μ -measure of $\frac{1}{2}$ each.

Proposition 9.1. A crossing map $T: S^1 \to S^1$ is metrizable if and only if there exists a T-invariant non-atomic probability measure.

We start with two simple observations.

Observation 9.2. If $T: S^1 \to S^1$ is crossing, then for any $w \in S^1$ the set $T^{-1}(w)$ is either empty, a single point or a connected arc of S^1 .

Proof. Say that T(x) = T(y) = w for some $x \neq y$. The points x, y, w split S^1 into three arcs A_{xy}, A_{yw}, A_{wx} . We claim that f(z) = w for every $z \in A_{xy}$. Indeed, if $f(z) \neq w$ then f(z) is in either $A_{xy}, A_{yw}, or A_{wx}$. But then y, z (resp. x, z, resp. both) fails the crossing condition.

Observation 9.3. If μ is compatible with T then $\mu(T^{-1}(x)) = 0$ for all $x \in S^1$.

Proof. in view of Observation 9.2 and the fact that μ is atom-free it suffices to consider the case where $T^{-1}(x) = A$ is an arc. But if $\mu(A) > 0$, we can find some $x' \neq x''$ in A so that the (x', x'') sub-arc of A has a positive μ measure. The partitions of S^1 that x, x' induce and the one induced by x, x'' cannot both satisfy the compatibility requirement.

Proof. [Proposition 9.1] We first show that every T-invariant measure μ is compatible. We need to show that $\mu(A_1) = \mu(A_2)$, where A_1 and A_2 be the two arcs defined by x and T(x) for an arbitrary $x \in S^1$. Since T is crossing, for every $y \in A_2$ there holds $T(y) \in A_1 \cup \{T(x), x\}$, whence $T(A_2) \subseteq A_1 \cup \{T(x), x\}$. By Observation 9.3 both $T^{-1}(T(x))$ and $T^{-1}(x)$ are μ zero-sets, implying

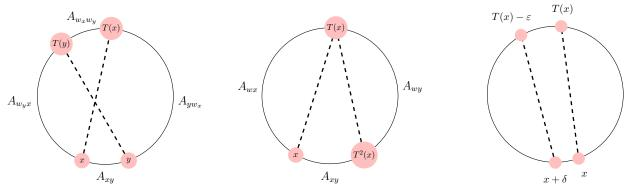
$$\mu(A_2) \le \mu(T^{-1}A_1) + \mu(T^{-1}T(x)) + \mu(T^{-1}(x)) = \mu(T^{-1}A_1) = \mu(A_1).$$

By symmetry we also have $\mu(A_1) \leq \mu(A_2)$.

The reverse statement says that if μ is compatible with T, then for every arc A there holds

$$\mu(T^{-1}A) = \mu(A).$$

This statement for A and for its complement A^c are equivalent, since $\mu(T^{-1}(A^c)) = \mu((T^{-1}A)^c) = 1 - \mu(T^{-1}A)$ and $\mu(A^c) = 1 - \mu(A)$. Also by Observation 9.3 this holds for A a singleton. So consider an arc with endpoints $x \neq y$, where $T(x) = w_x$, $T(y) = w_y$ and $w_x \neq w_y$. The points x, y, w_x, w_y split S^1 into four arcs A_{xy} , A_{yw_x} , $A_{w_xw_y}$ and A_{w_yx} , Figure 20a. By the crossing condition we must have,



(a) The points x, y, T(x), T(y) partition S^1 into fours arcs.

(b) The crossing function T has a point of discontinuity at T(x).

(c) A transformation which is not locally monotonic at points of continuity is not crossing.

Figure 20

$$A_{w_x w_y} \subseteq T^{-1}(A_{xy} \setminus \{x, y\}) \subseteq A_{w_x w_y} \cup \{T(x), T(y)\},$$

which implies

$$\mu(A_{w_x w_y}) = \mu(T^{-1}A_{xy}).$$

Moreover, since μ is *T*-compatible we have

$$\mu(A_{xy}) + \mu(A_{yw_x}) = \frac{1}{2} = \mu(A_{w_yx} + \mu(A_{w_xw_y}))$$

and

$$\mu(A_{w_yx}) + \mu(A_{xy}) = \frac{1}{2} = \mu(A_{yw_x}) + \mu(A_{w_xw_y})$$

which implies $\mu(A_{xy}) = \mu(A_{w_x w_y}) = \mu(T^{-1}A_{xy}).$

Observation 9.4. Every continuous crossing mapping $T: S^1 \to S^1$ is an involution.

Proof. Suppose towards a contradiction that $y = T \circ T(x) \neq x$ for some $x \in S^{-1}$. We show that T is not continuous at w = T(x). The points x, y and w split S^1 into three arcs A_{xy}, A_{yw} and A_{wx} , Figure 20b. By the crossing condition, $T(z) \in A_{wx}$ for every $z \in A_{yw}$. Consider a sequence of points in A_{yw} which converges to w to conclude that T is discontinuous at w.

Identifying, S^1 with $[0,1]/(0 \sim 1)$, we say a function $f: S^1 \to S^1$ is locally monotonic increasing at $x \in S^1$, if for all $\varepsilon > 0$ there exists $\delta > 0$ s.t. $f([x, x + \delta)) \subseteq [f(x), f(x) + \varepsilon)$.

Observation 9.5. Let $T: S^1 \to S^1$ be a crossing function and suppose that T is continuous at $x \in S^1$. Then T is locally monotonic increasing at x.

Proof. Suppose that T is not locally monotonic increasing at x. Since T is continuous at x this means we can find small $\varepsilon > 0$, $\delta > 0$ such that $f(x + \delta) = f(x) - \varepsilon$. But this implies that T is not crossing, see Figure 20c

Proposition 9.6. Let $T: S^1 \to S^1$ be a C^1 crossing map and $f: S^1 \to [0, \infty)$ a continuous map. The measure defined by $d\mu(x) = f(x)dx$, where dx denotes the Lebesgue measure, is T-compatible if and only if for all $y \in S^1$

$$(f \circ T(y)) \cdot T'(y) = f(y).$$

Proof. First we note, since T is continuous and crossing for all $x, y \in S^1$, T([x, y]) = [T(x), T(y)]. Now assume that μ is T-compatible. Then by Proposition 9.1 μ is T invariant. Therefore,

$$\int_{y}^{y+\delta} f(x)dx = \mu([y, y+\delta])$$
$$= \mu(T^{-1}([y, y+\delta]))$$
$$= \mu(T([y, y+\delta]))$$
$$= \mu([T(y), T(y+\delta]))$$
$$= \int_{T(y)}^{T(y+\delta)} f(x)dx$$

Since T is C^1 , $T(y + \delta) = T(y) + \delta T'(y) + o(\delta)$. Moreover, we are dealing with continuous functions and therefore

$$\int_{y}^{y+\delta} f(x)dx = f(y)\delta + o(\delta)$$

and

$$\int_{T(y)}^{T(y+\delta)} f(x) dx = \int_{T(y)}^{T(y)+\delta T'(y)+o(\delta)} f(x) dx = f \circ T(y) \cdot T'(y) \delta + o(\delta).$$

Taking $\delta \to 0$ we find

$$f(y) = f \circ T(y) \cdot T'(y).$$

Now assume $f(y) = f \circ T(y) \cdot T'(y)$ for all $y \in S^1$, and let $a, b \in S^1$. Then

$$\mu(T^{-1}([a, b])) = \mu(T([a, b])) = \mu([T(a), T(b)]) = \int_{T(a)}^{T(b)} f(x) dx \stackrel{x \to T(x)}{=} \int_{T^{2}(a)}^{T^{2}(b)} f \circ T(x) \cdot T'(x) dx = \int_{a}^{b} f(x) dx = \mu([a, b])$$

The second to last line follows from the fact that T is an involution and $f(y) = f \circ T(y) \cdot T'(y)$. That μ is T-compatible follows from Proposition 9.1.

Corollary 9.7. Let $T: S^1 \to S^1$ be a C^1 crossing map. Then the measure μ defined by $d\mu = (T'(x))^{1/2} dx$ is *T*-compatible.

Proof. Observe that

$$1 = [x]' = [T \circ T(x)]' = T'(x) \cdot T' \circ T(x) \implies T'(x) = \frac{1}{T' \circ T(x)}$$

so that T' is non-zero. Since by Observation 9.5 $T' \ge 0$, T' is strictly positive and μ is a well defined positive measure. Moreover,

$$(T'(x))^{1/2} = (T'(x))^{-1/2} \cdot T'(x) = (T' \circ T(x))^{1/2} \cdot T'(x).$$

The rest follows Proposition 9.6, taking $f(x) = (T'(x))^{1/2}$.

10 The Computational Perspective

In this section we discuss the computational complexity of the following decision problems:

- (Path System Metrizability) Decide if a given path system \mathcal{P} in a graph G is metrizable.
- (Graph Metrizability) Decide if a given graph G is metrizable.

It is also of interest to determine if a path system/graph is *strictly* metrizable.

Theorem 10.1. Path System Metrizability and Strict Path System Metrizability can be decided in polynomial time.

The strict case of Theorem 10.1 is already proven in [Bo]. In that paper, Bodwin characterizes strict metrizability in terms of flow and uses that characterization to obtain a procedure which decides whether or not a path system is strictly metrizable by solving a linear program with only polynomially many constraints. Moreover, it seems likely that a similar approach can be used to deal with the non-strict version of the problem. However, our approach is different and builds on the classical theory of Grötschel, Lovász and Schrijver [GLS]. Let us recall some basic definitions from that theory. A strong separation oracle for a polyhedron $K \subseteq \mathbb{R}^n$ receives as input a point $x \in \mathbb{Q}^n$ and either asserts that $x \in K$ or returns a vector $c \in \mathbb{Q}^n$ s.t. $c^T x < c^T y$ for all $y \in K$. The encoding length of an integer s or a simplified fraction $q = \frac{s}{t}$ is the least number of bits needed to express s resp. q. The encoding length of a vector or a matrix the is the sum over their entries. Here is our main tool:

Theorem 10.2 ([GLS]). Suppose that the polyhedron $K = \{x \in \mathbb{R}^n : Ax \leq b\}$ has a strong separation oracle, where $A \in M_{m \times n}(\mathbb{Q}), b \in \mathbb{Q}^m$. If each of K's defining inequalities $\langle a_i, x \rangle \leq b_i$ has encoding length $\leq \varphi$, then it is possible to determine whether or not K is empty in time $poly(n, \varphi)$, using the ellipsoid algorithm.

Proof. [Theorem 10.1] We first deal with non-strict metrizability. Let \mathcal{P} be a path system in G, and let $\mathcal{Q}_{u,v}$ denote the collection of all the simple uv-paths in G not equal to $P_{u,v} \in \mathcal{P}$. Then

$$A_{u,v} \coloneqq \left\{ x \in \mathbb{R}^E : \ x > 0, \ \forall Q \in \mathcal{Q}_{u,v}, \ \sum_{e \in P_{u,v}} x_e - \sum_{e \in Q} x_e \le 0 \right\}$$

is the collection of all positive edge weights which induce $P_{u,v}$ as a uv geodesic. But clearly $x \in \mathbb{R}^E$ and αx induce the same path system for any $\alpha > 0$. So \mathcal{P} is metrizable iff it is induced by some $x \ge 1$. Let $B := \{x \in \mathbb{R}^E : x_e \ge 1 \text{ for every } e \in E\}$. Therefore \mathcal{P} is metrizable if and only if the polyhedron

$$K = \bigcap_{u,v \in V} A_{u,v} \cap B$$

is not empty. Also, $\varphi \leq O(n)$ since all the coefficients in K's defining inequalities are 1,0,-1 and each such inequality is supported on at most 2(n-1) coordinates. By Theorem 10.2 all that remains is to find a poly-time strong separation oracle for K. On input $w \in \mathbb{Q}^E$ we need to decide whether $w \in K$, and if not, provide a violated inequality. If $w \notin B$ then one of the inequalities $x_e \geq 1$ is violated,

so let us assume $w \in B$. We calculate the distance $d_w(u, v)$ for each pair of vertices $u, v \in V$. If $w(P_{u,v}) = d_w(u, v)$ for each $u, v \in V$ then $w \in K$. Otherwise there exists $u, v \in V$ and a uv path Q in G s.t. $w(Q) = d_w(u, v) < w(P_{u,v})$, which means that the inequality $\sum_{e \in P_{u,v}} x_e - \sum_{e \in Q} x_e \leq 0$ is violated. For the strict case define K in the same way except for $u, v \in V$ we set

$$A_{u,v} := \left\{ x \in \mathbb{R}^E : \forall Q \in \mathcal{Q}_{u,v}, \sum_{e \in P_{u,v}} x_e - \sum_{e \in Q} x_e \leq -1 \right\}.$$

But now we need to verify, given $w \in \mathbb{Q}^E$ not only that $w(P_{u,v}) = d_w(u,v)$ but that $P_{u,v}$ is the unique shortest path between u and v. If this is not the case, and $w(P_{u,v}) = d_w(u,v) = w(Q)$ for some uv path $Q \neq P_{u,v}$, then the inequality $\sum_{e \in P_{u,v}} x_e - \sum_{e \in Q} x_e \leq -1$ is violated. To find such Q if one exists, we calculate min $d_w(u,z) + d_w(z,v)$ over all vertices $z \notin P_{u,v}$.

It follows from Robertson and Seymour's forbidden minor theory that the metrizability of graphs can be efficiently decided.

Theorem 10.3. Graph Metrizability and Strict Graph Metrizability can be decided in polynomial time.

Here is what we need from the graph minors theory.

Theorem 10.4 ([RS]). Fix a graph H. It can be decided in polynomial time whether a given graph G contains a subdivision of H.

Proof. [Theorem 10.3] This follows immediately from Theorem 10.4: The graph G is not metrizable if and only if it contains a subdivision of some $H \in \mathcal{F}_M$, and the set \mathcal{F}_M is finite, by Theorem 8.1.

10.1 Poly-time vs. practical algorithms

While Theorem 10.3 proves the existence of a polynomial time algorithm to decide graph metrizability, we still lack a practical algorithm that achieves this. There are several reasons for this lacuna. While we know that \mathcal{F}_M and \mathcal{F}_{SM} are both finite, we are far from having the complete catalog. Even if we get to know the entire list of these minimal graphs, it is not inconceivable that the sheer size of these sets makes the algorithm in the proof of Theorem 10.3 impractical. Thus, the search of a viable algorithm to decide metrizability is still on. There are really two problems at hand. It is reasonable to expect (but we do not know whether or not this is the case) that current LP solvers can practically find a certificate for the non-metrizability of a given non-metrizable path system. In some cases reported throughout the paper such a certificate was found by hand. In contrast, we have only a brute force algorithm² to prove that a given graph *G* is metrizable. Namely it generates all possible consistent path systems in *G* and checks each for metrizability using a linear program as in the proof of Theorem 10.1. Needless to say, this is practical only with small graphs. Indeed, this is how we found the non-metrizable graphs in Figure 21 as well as path systems realizing their non-metrizability. Note, however, that we do have humanly verifiable proofs that all the graph in Figure 21 are non-metrizable. These proofs can be found in Appendix A.

11 Open problems

This paper suggests numerous open problems and new avenues of research. Below we list some of those.

Here is the issue that we consider most pressing. We have seen throughout the paper several certificates that certain graphs are non-metrizable. These proofs proceed by comparing the weights of chosen paths to alternative ones. These inequalities are then combined to conclude that certain edge weights are non-positive.

²https://github.com/dcizma1/testing-graph-metrizability

Open Problem 11.1. Do there exist humanly verifiable certificates that certain graphs are metrizable?

Open Problem 11.2. Can it be decided in polynomial time whether a given consistent partial path system can be extended to a full consistent path system?

Open Problem 11.3. The graph $\Theta_{a,b,c}$ has two vertices of degree 3 that are connected by three openly disjoint paths of a, b, c edges respectively. By Corollary 7.5 $\Theta_{a,b,c}$ is metrizable when $\min\{a, b, c\} = 1$. Also, $\Theta_{3,3,4} \in \mathcal{F}_M$ (see Graph 21k). However, we do not know whether $\Theta_{a,b,c}$ is metrizable or not when $\min\{a, b, c\} = 2$ or a = b = c = 3.

Can we quantify the level of a graph's non-metrizability? Let Π_G be the collection of all consistent path systems in G, and let $\mathcal{M}_G \subseteq \Pi_G$ be the collection of all those which are metrizable. Whether or not G is metrizable is expressed by this inclusion being proper or not.

Open Problem 11.4. We suspect that there exist n-vertex graphs G for which $|\mathcal{M}_G| = o_n(|\Pi_G|)$. Actually we even believe that this is the case for most graphs.

Open Problem 11.5. Associated with every connected graph G is $\mathcal{A}_{\mathcal{G}}$, a hyperplane arrangement in $\mathbb{R}^{E(G)}$ which encodes a lot of information on metrizable path systems in G. If P and Q are openly disjoint paths between the same two vertices in G, then the hyperplane $\{\sum_{e \in P} x_e = \sum_{f \in Q} x_f\}$ is in $\mathcal{A}_{\mathcal{G}}$. It would be interesting to investigate the basic features of such arrangements.

Open Problem 11.6. Find a complete list of the graphs in \mathcal{F}_M and \mathcal{F}_{SM} .

Open Problem 11.7. It makes sense to speak of consistent path systems in 1-dimensional CW complexes. The case of S^1 viewed as a 1-dimensional CW complex with a single vertex and a single edge is considered in Section 9. Is there an interesting theory of metrizability in this broader context?

Open Problem 11.8. Which graphs G = (V, E) have the property that every neighborly consistent path system is metrizable? I.e., we assume that for every $xy \in E$, this edge is the chosen xy-geodesic.

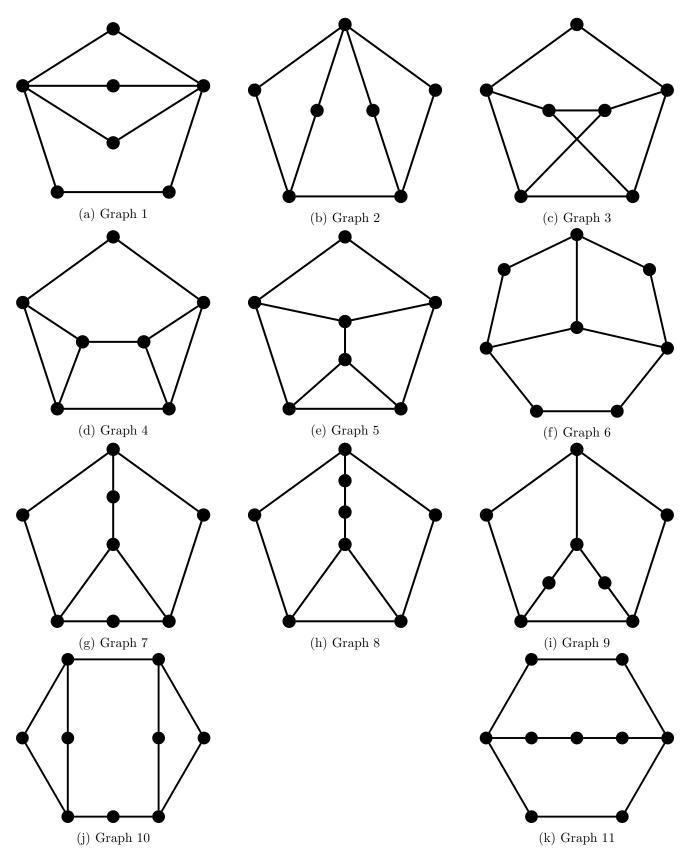
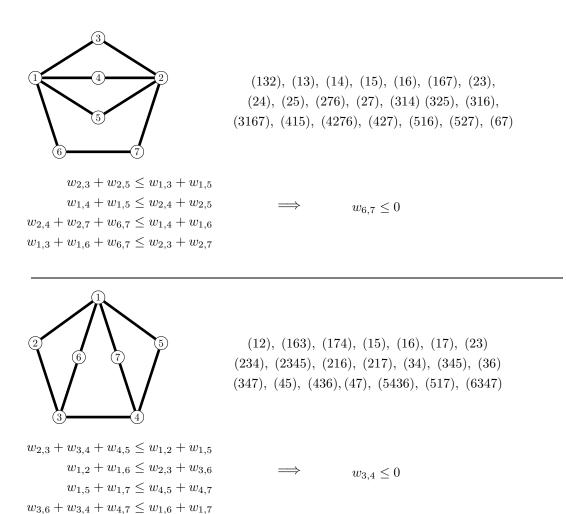
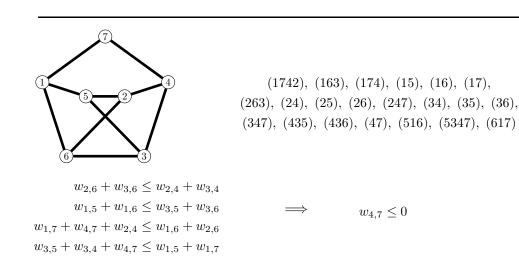


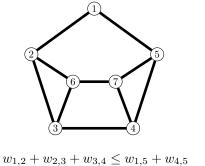
Figure 21: Currently known topologically minimal non-metrizable graphs

A Certificates of non-metrizability

For each graph G in Figure 21 we give a path system in G along with a system of inequalities a weight function inducing this path system must satisfy. In each case, these inequalities imply at least one edge in the graph must have a non-positive weight, showing the graph in not metrizable.

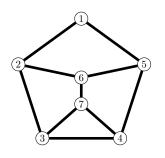






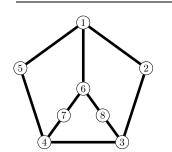
$$\begin{split} & w_{1,2} + w_{2,3} + w_{3,4} \leq w_{1,5} + w_{4,5} \\ & w_{1,2} + w_{1,5} + w_{5,7} \leq w_{2,6} + w_{6,7} \\ & w_{1,5} + w_{1,2} + w_{2,6} \leq w_{5,7} + w_{6,7} \\ & w_{3,6} + w_{6,7} \leq w_{3,4} + w_{4,7} \\ & w_{4,7} + w_{6,7} \leq w_{3,4} + w_{3,6} \\ & w_{3,4} + w_{4,5} \leq w_{1,5} + w_{1,2} + w_{2,3} \end{split}$$

 $w_{1,2} \le 0$



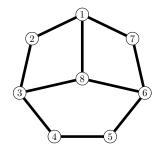
$$\begin{split} w_{1,5} + w_{4,5} + w_{3,4} &\leq w_{1,2} + w_{2,3} \\ w_{1,2} + w_{1,5} + w_{4,5} &\leq w_{2,3} + w_{3,4} \\ w_{2,3} + w_{3,7} &\leq w_{2,6} + w_{6,7} \\ w_{2,3} + w_{2,6} &\leq w_{3,7} + w_{6,7} \\ w_{5,6} + w_{6,7} &\leq w_{4,5} + w_{4,7} \\ w_{4,7} + w_{6,7} &\leq w_{4,5} + w_{5,6} \end{split}$$

 $w_{1,5} \le 0$



$$\begin{split} & w_{4,7} + w_{3,4} + w_{3,8} \leq w_{6,7} + w_{6,8} \\ & w_{2,3} + w_{3,4} + w_{4,5} \leq w_{1,2} + w_{1,5} \\ & w_{1,5} + w_{1,6} + w_{6,8} \leq w_{4,5} + w_{3,4} + w_{3,8} \\ & w_{1,2} + w_{1,6} + w_{6,7} \leq w_{2,3} + w_{3,4} + w_{4,7} \end{split}$$

 $w_{1,6} \le 0$



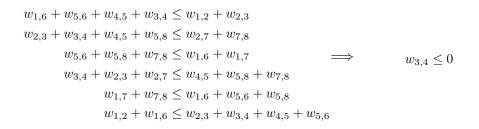
 $w_{4,5} \leq 0$

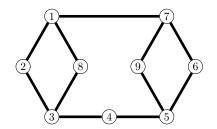
$$\begin{split} w_{4,5} + w_{3,4} + w_{3,8} &\leq w_{5,6} + w_{6,8} \\ w_{1,2} + w_{1,8} &\leq w_{2,3} + w_{3,8} \\ w_{6,7} + w_{6,8} &\leq w_{1,7} + w_{1,8} \\ \end{split}$$

$$\begin{split} w_{1,7} + w_{6,7} + w_{5,6} + w_{4,5} &\leq w_{1,2} + w_{2,3} + w_{3,4} \\ w_{2,3} + w_{3,4} + w_{4,5} + w_{5,6} &\leq w_{1,2} + w_{1,7} + w_{6,7} \\ w_{2,3} + w_{1,2} + w_{1,7} &\leq w_{3,4} + w_{4,5} + w_{5,6} + w_{6,7} \\ \end{split}$$

 $w_{7,8} \le 0$

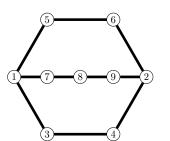
$$\begin{split} w_{1,6} + w_{6,8} + w_{7,8} &\leq w_{1,2} + w_{2,7} \\ w_{2,3} + w_{2,7} + w_{7,8} &\leq w_{3,4} + w_{4,8} \\ & w_{4,5} + w_{4,8} &\leq w_{5,6} + w_{6,8} \\ w_{1,2} + w_{2,3} + w_{3,4} &\leq w_{1,6} + w_{5,6} + w_{4,5} \\ w_{1,2} + w_{1,6} + w_{5,6} &\leq w_{2,3} + w_{3,4} + w_{4,5} \\ w_{3,4} + w_{4,5} + w_{5,6} &\leq w_{2,3} + w_{1,2} + w_{1,6} \end{split}$$





$$\begin{split} w_{2,3} + w_{3,4} + w_{4,5} + w_{5,6} &\leq w_{1,2} + w_{1,7} + w_{6,7} \\ w_{3,4} + w_{3,8} + w_{1,8} + w_{1,7} &\leq w_{4,5} + w_{5,6} + w_{6,7} \\ w_{3,8} + w_{3,4} + w_{4,5} + w_{5,9} &\leq w_{1,8} + w_{1,7} + w_{7,9} \\ w_{1,7} + w_{6,7} + w_{5,6} &\leq w_{1,8} + w_{3,8} + w_{3,4} + w_{4,5} \\ w_{1,2} + w_{1,8} &\leq w_{2,3} + w_{3,8} \\ w_{6,7} + w_{7,9} &\leq w_{5,6} + w_{5,9} \end{split}$$

 $w_{3,4} \le 0$



$$\begin{split} & w_{2,6} + w_{2,9} + w_{8,9} + w_{7,8} \leq w_{5,6} + w_{1,5} + w_{1,7} \\ & w_{3,4} + w_{1,3} + w_{1,7} + w_{7,8} \leq w_{2,4} + w_{2,9} + w_{8,9} \\ & w_{1,5} + w_{1,7} + w_{7,8} + w_{8,9} \leq w_{5,6} + w_{2,6} + w_{2,9} \\ & w_{2,4} + w_{2,6} + w_{5,6} \leq w_{3,4} + w_{1,3} + w_{1,5} \\ & w_{1,3} + w_{1,5} + w_{5,6} \leq w_{3,4} + w_{2,4} + w_{2,6} \\ & w_{3,4} + w_{2,4} + w_{2,9} \leq w_{1,3} + w_{1,7} + w_{7,8} + w_{8,9} \end{split}$$

 $w_{7,8} \le 0$

References

- [BKZ] Juraj Bosák, Anton Kotzig, and Štefan Znám. "Strongly geodetic graphs". Journal of Combinatorial Theory 5.2 (1968), pp. 170–176.
- [BlBr] A. Blokhuis and A. E. Brouwer. "Geodetic graphs of diameter two". *Geometriae Dedicata* 25.1-3 (1988), pp. 527–533.
- [Bo] Greg Bodwin. "On the structure of unique shortest paths in graphs". Proceedings of the Annual ACM-SIAM Symposium on Discrete Algorithms (2019), pp. 2071–2089. arXiv: 1804.09745.
- [Br] Michael Franklyn Bridgland. "Geodetic Graphs and Convexity". PhD thesis. Louisiana State University, Agricultural, and Mechanical College, 1983.
- [Da] Robin W. Dawes. "Minimally 3-connected graphs". Journal of Combinatorial Theory, Series B 40.2 (1986), pp. 159–168.
- [Di] Reinhard Diestel. Graph Theory (Graduate Texts in Mathematics). 5th ed. Springer, 2016.
- [Dir] G. A. Dirac. "A Propert of 4-Chromatic Graphs and Some Remarks on Crtical Graphs". Journal of the London Mathematical Society s1-27.1 (1952), pp. 85–92.
- [GLS] Martin Grötschel, László Lovász, and Alexander Schrijver. Geometric Algorithms and Combinatorial Optimization. Springer, 1988, pp. 174–178.
- [Hig] Graham Higman. "Ordering by Divisibility in Abstract Algebras". Proceedings of the London Mathematical Society s3-2.1 (1952), pp. 326–336.
- [Lo] László Lovász. Graphs and Geometry. American Mathematical Society, 2019.
- [LT] Chun-Hung Liu and Robin Thomas. "Robertson's conjecture I. Well-quasi-ordering bounded tree-width graphs by the topological minor relation" (2020), pp. 1–72. arXiv: 2006.00192. URL: http://arxiv.org/abs/2006.00192.
- [Ore] Oystein Ore. Theory of graphs. AMS, 1962.
- [PS] K. R. Parthasarathy and N. Srinivasan. "Geodetic Blocks of Diameter Three". Combinatorica 4 (1984), pp. 197–206.
- [RS] Neil Robertson and Paul D. Seymour. "Graph minors. XIII. The Disjoint Path Problems". Journal of Combinatorial Theory. Series B 65 (1990), pp. 65–110.