An integer program and new lower bounds for computing the strong rainbow connection numbers of graphs

Logan A. Smith, David T. Mildebrath, and Illya V. Hicks

Department of Computational and Applied Mathematics Rice University Houston, TX 77005

March 18, 2022

Abstract

We present an integer programming model to compute the strong rainbow connection number, src(G), of any simple graph G. We introduce several enhancements to the proposed model, including a fast heuristic, and a variable elimination scheme. Moreover, we present a novel lower bound for src(G) which may be of independent research interest. We solve the integer program both directly and using an alternative method based on iterative lower bound improvement, the latter of which we show to be highly effective in practice. To our knowledge, these are the first computational methods for the strong rainbow connection problem. We demonstrate the efficacy of our methods by computing the strong rainbow connection numbers of graphs containing up to 379 vertices.

1. Background and Motivation

Let G be a non-empty simple connected graph with unweighted edges, and let $c : E(G) \to \{1, \ldots, k\}$ for $k \in \mathbb{N}$ be a k-coloring of the edges of G. Note that c is not necessarily a proper coloring, as adjacent edges may be the same color; throughout the paper we will consider colorings in this sense unless otherwise specified. We say that edge e is color k' if c(e) = k'. A path P contained in G is rainbow if c maps each edge in E(P) to a distinct color (i.e., for $e_1, e_2 \in E(P), e_1 \neq e_2$ implies $c(e_1) \neq c(e_2)$). The graph G is (strongly) rainbow connected with respect to c if, for every pair of vertices $u, v \in V(G)$, there exists a (shortest) (u, v)-path P contained in G which is rainbow. The (strong) rainbow connection number rc(G) (src(G)) is the minimum number of colors k for which there exists a (strong) rainbow k-coloring of G. It is known that in general, $diam(G) \leq rc(G) \leq src(G) \leq m$, where m = |E(G)| and diam(G) is the diameter of G.

The concept of (strong) rainbow connection was first introduced by Chartrand et al. [8], and was originally intended to model the flow of classified information between government agencies in the aftermath of the terrorist attacks of September 11, 2001 [9]. Such agencies must communicate in a secure manner due to the sensitivity of their information, but messages must also traverse a complex network of intermediaries with established security protocols. Furthermore, while it is important to have enough security protocols to keep information secure, it is also desirable to have few enough

to maintain reasonable simplicity. To address this concern, Chartrand et al. [8] originally posed rainbow connection as the following optimization problem: "What is the minimum number of passwords or firewalls needed that allows one or more secure paths between every two agencies so that the passwords along each path are distinct?" Rainbow connection has since been applied in other areas, including the routing of information over secure computer networks (e.g. rainbow paths arise in "onion routing" [32]). In addition to these applications, rainbow connection is of theoretical interest, and has recently garnered significant attention (see Li et al. [23] for a broad survey of rainbow connection and its many variants).

In spite of this growing attention, there does not currently exist a method for computing src(G) in general graphs G. Previous works have proposed heuristic methods to produce rainbow colorings for variants of the strong rainbow connection problem [5, 11, 37]. However, none of these methods apply to the strong rainbow connection problem itself. Moreover, even in the event that these methods find an optimal solution, they are unable to provide certificates of optimality. In this work, we present the first exact solution method for computing src(G) for general graphs. Our method relies on integer programming, which has a long history of solving difficult combinatorial problems (see, e.g., Nemhauser and Wolsey [25]). The critical component of our method is a practical technique for computing a strong lower bound for src(G). In addition to its computational value, we believe this lower bound is also of theoretical interest.

The problem of computing src(G) is known to be theoretically challenging. For certain classes of graphs—including trees, cycles, wheels, complete multipartite graphs [8], fan and sun graphs [35], stellar graphs [34] and block clique graphs [18]— src(G) may be computed in polynomial time. However, in general, determining whether $src(G) \leq k$ for $k \geq 3$ is \mathcal{NP} -hard, even when G is bipartite [1] (the same is true of rc(G) [6]). Moreover, simply determining whether or not a given edge coloring strongly rainbow connects a graph is known to be \mathcal{NP} -complete in general graphs [36].

In this paper we make the following contributions:

- We present the first exact solution method for computing src(G) for general graphs G.
- We derive a novel lower bound for src(G) for general graphs G. In addition to its value for computing the strong rainbow connection number, we believe that this bound may be of independent research interest.
- We introduce a series of computational enhancements, including a fast combinatorial heuristic and a variable elimination scheme, which significantly improve the performance of our method.
- We demonstrate the efficacy of our method by applying it to a collection of graphs containing up to 379 vertices.

The remainder of this paper is organized as follows. Section 2 presents notation and preliminaries used throughout the paper. Section 3 introduces a novel lower bound for the strong rainbow connection numbers of general graphs. Section 4 proposes an integer programming model to compute the strong rainbow connection numbers of general graphs, as well as a series of computational enhancements to improve the tractability of the integer programming model. Section 5 contains the results of several computational experiments, and concluding remarks are given in Section 6.

2. Notation and Preliminaries

Let G be a graph with vertex set V(G) and edge set E(G). An edge $e = uv \in E(G)$ is said to be *incident* upon the vertices u, v. A graph G is *connected* if there exists a path between every pair of vertices in G, and *simple* if both no vertex is adjacent to itself and no two distinct edges are incident upon the same pair of vertices. For the remainder of the paper, we assume that all considered graphs are simple, connected, and have at least one edge. If every pair of vertices are adjacent in G, then G is called *complete*. The complete graph on n vertices is denoted K_n . Additionally, a set of vertices which induces a complete graph is called a *clique*. The cardinality of the largest clique contained in a graph G is called the *clique number* of G, and is denoted $\omega(G)$. A function $f: V(G) \to \mathbb{N}$ is called a *proper coloring of the vertices* of G, or simply a *proper coloring* of G, if for every pair of adjacent vertices $u, v \in V(G), f(u) \neq f(v)$. The smallest $k \in \mathbb{N}$ for which there exists a proper coloring $f: V(G) \to \{1, \ldots, k\}$ is called the *chromatic number* of G and is denoted $\chi(G)$. It is well known that $\chi(G) \geq \omega(G)$ holds in general graphs.

A graph G with $\chi(G) \leq 2$ is called *bipartite*, and a *complete bipartite graph* is a graph whose vertices can be partitioned into two vertex sets V_1, V_2 such that no edge is incident upon two vertices within the same partition and no edge can be added to G that is incident upon vertices in different partitions. The graph K_{n_1,n_2} denotes the complete bipartite graph for which $|V_1| = n_1$ and $|V_2| = n_2$. The distance between vertices u, v, denoted d(u, v), is the the number of edges in any shortest (u, v)-path in G. A graph is called geodetic if every pair of distinct vertices in that graph are connected by a unique shortest length path. The union of two graphs G_1, G_2 is the graph whose vertex set and edge set are $V(G_1) \cup V(G_2)$ and $E(G_1) \cup E(G_2)$, respectively. Unless otherwise stated, the vertex and edge sets of G_1, G_2 are not necessarily assumed to be disjoint. Similarly, we define the intersection of G_1, G_2 as the graph with the vertex set $V(G_1) \cap V(G_2)$ and the edge set $E(G_1) \cap E(G_2)$.

Additional notation and well known results in graph theory are provided by Bondy and Murty [4].

3. New Lower Bounds for Strong Rainbow Connection

In this section, we introduce a novel lower bound for the strong rainbow connection number src(G). This lower bound and its construction will play a critical role in the computational methods introduced later. Additionally, we believe that this bound may be of independent theoretical interest.

By definition, a strong rainbow coloring connects each pair of vertices in G with a rainbow shortest path. Consequently, we begin by studying the set \mathcal{P} of shortest paths in G. For each pair of vertices $u \neq v \in V(G)$, let \mathcal{P}_{uv} denote the set of shortest (u, v)-paths in G. To analyze the structure of the set \mathcal{P} , it is useful to consider a set of directed graphs, $\mathcal{D}(G) = \{D_{uv} : u \neq v \in V(G)\}$ where D_{uv} is obtained by taking the graph union of each directed shortest (u, v)-path in G. This set of directed graphs will be used to construct an auxiliary graph which will provide a lower bound for the strong rainbow connection numbers of general graphs.

Additionally, we introduce a notion of separation to indicate edges and vertices which are always present in certain shortest paths. Vertices $u_1, u_2 \in V(G)$ are separated by a vertex $v \in V(G) \setminus \{u_1, u_2\}$ if $v \in V(P)$ for all $P \in \mathcal{P}_{u_1 u_2}$. Vertices $u_1, u_2 \in V(G)$ are separated by an edge $e \in E(G)$ if $e \in E(P)$ for all $P \in \mathcal{P}_{u_1 u_2}$. Equivalently, an edge $v_1 v_2$ separates vertices u_1, u_2 in G if and only if there is a directed edge e between v_1, v_2 in $D_{u_1 u_2}$ and no directed (u_1, u_2) -path

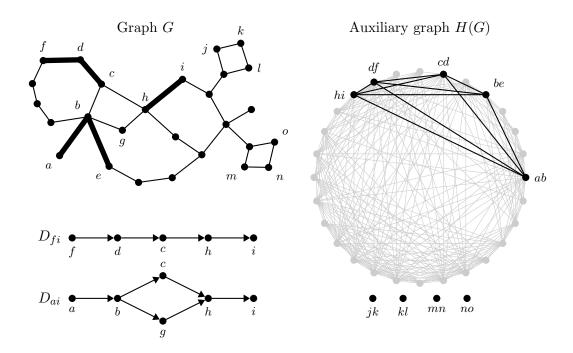


Figure 1: Sample graph G (top left) and its auxiliary graph H = H(G) (right). The bold edges ab, be, cd, df and hi in E(G) correspond to the highlighted clique in H, and thus must be different colors in any edge coloring that strongly rainbow connects G (Corollary 3). Two example directed graphs from $\mathcal{D}(G)$ for the vertex pairs (f, i) and (a, i) are shown at bottom left. From the directed graph D_{ai} we see that the edges ab and hi each separate vertices a and i, and thus ab and hi are adjacent in H. Note that the four edges jk, kl, mn, and no each fail to separate any pairs of vertices in G. Their corresponding vertices in H are thus each isolated.

in $D_{u_1u_2} \setminus e$. Similarly, a vertex v separates vertices u_1, u_2 in G if and only if there is no directed (u_1, u_2) -path in $D_{u_1u_2} - v$.

Proposition 1. Let G be a graph and f be an edge coloring of E(G). Let $v_1, v_2, u \in V(G)$ such that u separates v_1 and v_2 . If there exists a rainbow shortest path from v_1 to v_2 in G with respect to f, then there exist rainbow shortest paths in G from v_1 to u and from u to v_2 with respect to f.

Proof. Let $P \in \mathcal{P}_{v_1v_2}$ be rainbow with respect to f. Because u separates v_1, v_2 , by definition $u \in V(P)$. Let P' be the (v_1, u) -subpath contained in P, and let P'' be the (u, v_2) -subpath contained in P. Because P', P'' are each subpaths of a shortest path, they must themselves be shortest paths between their respective ends. Additionally, because P is rainbow with respect to f, f maps each of the edges in E(P') and E(P'') to distinct colors. Thus, there exist rainbow shortest paths in G from v_1 to u and u to v_2 .

We now define an auxiliary graph H(G) which encodes information about the set of separating edges in G. Let $H(G) = (V_H, E_H)$, where $V_H = E(G)$ and $E_H = \{e_1e_2 \in E(G) :$ there exists a pair of vertices $v_1, v_2 \in V(G)$ which are separated by both e_1 and $e_2\}$. An example of a graph G and its auxiliary graph H(G) is shown is Figure 1. To ease notation we will often denote H(G) as simply H. Additionally, define $\omega'(G) := \omega(H)$ and $\chi'(G) := \chi(H)$. Theorem 2 shows how H can be used to provide lower bounds on the strong rainbow connection number of the graph G.

Theorem 2. For any graph G, $src(G) \ge \chi'(G) \ge \omega'(G)$. Additionally, if an edge coloring f strongly rainbow connects G, then f is a proper coloring of the vertices of H.

Proof. We first verify that the second statement of the theorem holds via its contrapositive. Let G be a graph with edge coloring f and assume that f is not a proper coloring of the vertices of the auxiliary graph H. Since f is not a proper coloring of the vertices of H, there must exist $e_1, e_2 \in V(H)$ such that e_1, e_2 are adjacent in H and $f(e_1) = f(e_2)$. Since e_1 and e_2 are adjacent in H, there must exist a pair of vertices $v_1, v_2 \in V(G)$ such that e_1 and e_2 each separate v_1 and v_2 in G—that is, each (v_1, v_2) -shortest-path in G must include both edges e_1 and e_2 . Because $f(e_1) = f(e_2)$, we conclude that no shortest (v_1, v_2) -path in G is rainbow. Thus, the edge coloring f cannot strongly rainbow connect G.

Having established that any strong rainbow edge coloring f of a graph G must also be a proper coloring of the vertices of H, it follows that no edge coloring f' of G that uses fewer than $\chi'(G)$ colors can strongly rainbow connect G as then f' would also be a proper coloring of the vertices of H despite having fewer than $\chi'(G)$ colors. We conclude then that $src(G) \geq \chi'(G)$. Additionally as $\chi'(G) \geq \omega'(G)$, the full statement $src(G) \geq \chi'(G) \geq \omega'(G)$ holds.

Corollary 3. Let G be a graph and f be a strong rainbow edge coloring of G. If $U \subseteq V(H) = E(G)$ is a clique in H, then $f(e_1) \neq f(e_2)$ for any $e_1, e_2 \in U$.

Proof. By Theorem 2, if f strongly rainbow connects G then f must also be a proper coloring of V(H). Let $U \subseteq V(H) = E(G)$ be a clique in H. Then every pair of edges $e_1, e_2 \in U$ are adjacent in H, and so $f(e_1) \neq f(e_2)$.

An illustration of Corollary 3 is shown in Figure 1.

Theorem 4. For any geodetic graph G, $src(G) = \chi'(G)$. Additionally, an edge coloring f strongly rainbow connects G if and only if f is a proper coloring of the vertices of H.

Proof. From Theorem 2, if f strongly rainbow connects G then f must be a proper coloring of the vertices of H and $src(G) \ge \chi'(G)$. To verify the other direction of the theorem, we now assume that f is a proper coloring of the vertices of H. Consider any pair of distinct vertices u, v in V(G). Because G is geodetic, there exists a unique (u, v)-shortest-path in G—call it P_{uv} . Because P_{uv} is unique, it follows that each edge $e \in E(P_{uv})$ separates u from v, and thus every pair of edges in $E(P_{uv})$ are adjacent in H. Since f is a proper coloring of V(H), f must map each pair of edges in $E(P_{uv})$ to different colors, thus the unique (u, v)-shortest-path in G must be rainbow with respect to f. Because u, v were chosen arbitrarily in V(G) it follows that every pair of vertices in G are connected by a rainbow shortest path, and thus that f strongly rainbow connects G.

Because every proper coloring of the vertices of H must strongly rainbow connect G, there must exist a proper vertex coloring f' which colors the vertices of H using exactly $\chi(H)$ colors. Since the function f' is also a strong rainbow coloring of G we conclude that $src(G) \leq \chi'(G)$. Combining this with the earlier inequality given in Theorem 2, we have $src(G) = \chi'(G)$.

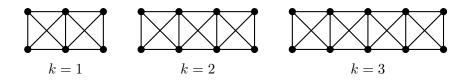


Figure 2: Sequence of graphs for which $\operatorname{diam}(G) - \omega'(G) = k$, shown for k = 1, 2, 3. Note that the k^{th} graph has diameter k + 1.

Despite the fact that $\chi'(G)$ is a theoretically tighter bound than $\omega'(G)$, in Section 5, we compute only $\omega'(G)$, not $\chi'(G)$. The reason for this choice is two-fold. First, for many of the graphs we consider—particularly those describing social and infrastructure networks—the clique bound satisfies $\omega'(G) = src(G)$. In such situations, Theorem 2 implies that $\chi'(G) = \omega'(G)$, and thus computing $\chi'(G)$ is not necessary. Second, computing $\chi'(G)$ requires computing the chromatic number of H, while computing $\omega'(G)$ requires computing the clique number of H. Although computing both of these values is \mathcal{NP} -hard in general, computational experiments performed by Verma et al. [38] suggest that in sparse graphs, clique numbers can often be computed much more quickly than chromatic numbers. Verma et al. also propose and consider several lower bounds [10] for the chromatic numbers of sparse graphs, and found that the clique number provides the best lower bound in 45 of the 53 instances they consider. In all, we observe that computing $\omega'(G)$ sacrifices very little in terms of bound quality and is relatively inexpensive in terms of overall runtime.

Because of this observation, we devote the remainder of this section to studying the lower bound $\omega'(G)$. Specifically, we show that the lower bounds diam(G) and $\omega'(G)$ for src(G) are incomparable (Proposition 5) and may be simultaneously arbitrarily far from src(G) (Proposition 6). In spite of these results, we demonstrate in Section 5 that the bound provided by $\omega'(G)$ is stronger than that of diam(G) in many random graphs distributed by the Erdős-Rényi random graph model [12], as well as many graphs commonly used to describe infrastructure networks or social networks.

Proposition 5. For any $k \in \mathbb{N}$, there exist graphs G and G' such that $\operatorname{diam}(G) - \omega'(G) = k$ and $\omega'(G') - \operatorname{diam}(G') = k$.

Proof. We first show that for any $k \in \mathbb{N}$ there exists a graph G such that $\operatorname{diam}(G) - \omega'(G) = k$. Fix $k \in \mathbb{N}$, and let G be the graph obtained by taking the union of k + 1 distinct K_4 graphs, where the vertices the i^{th} K_4 are labeled $v_{2(i-1)+j}$ for j = 1, 2, 3, 4. The first few graphs in this sequence are illustrated in Figure 2. It can be observed that $\operatorname{diam}(G) = k + 1$. Additionally, each pair of non-adjacent vertices in V(G) are connected by at least two edge disjoint shortest paths, thus no pair of non-adjacent vertices in V(G) are separated by an edge. Since a pair of vertices in V(G) can only be separated by an edge which is incident upon both of them, no pair of edges can separate the same pair of vertices. $E(H(G)) = \emptyset$, so $\omega'(G) = 1$ and $\operatorname{diam}(G) - \omega'(G) = k$ as desired.

To see that for any $k \in \mathbb{N}$ there also exists a graph G' such that $\omega'(G') - \operatorname{diam}(G') = k$, fix some k and let $G' = K_{1,k+2}$. Additionally, let H' = H(G') and note that |E(G')| = k + 2. Since each pair of edges in E(G') form the unique shortest path between the leaves those edges are incident upon, $H' = K_{k+2}$. Thus $\omega'(G') = k + 2$. Since diam(G') = 2, we have that $\omega'(G') - \operatorname{diam}(G') = k$. \Box

In the following proposition we make use of a formula shown by Chartrand et al. [8]: for integers

s, t such that $1 \le s \le t, src(K_{s,t}) = \lceil \sqrt[s]{t} \rceil$.

Proposition 6. For any $k \in \mathbb{N}$, there exist a graph G such that $src(G) - max(diam(G), \omega'(G)) \ge k$.

Proof. Fix $k \in \mathbb{N}$, and let $G = K_{2,(k+2)^2}$. Then diam(G) = 2, and since there are at least two edge disjoint shortest paths between each pair of vertices in V(G), no pair of vertices in H(G) are adjacent and so $\omega'(G) = 1$. Thus $src(G) - max(diam(G), \omega'(G)) = \left\lceil \sqrt[2]{(k+2)^2} \right\rceil - 2 = k$.

4. Model and Enhancements

In this section, we introduce an integer program for computing src(G) for general graphs G. We then describe a series of enhancements which leverage the results of Section 3 in order to improve the efficiency of the model in practice.

The remainder of the section is organized as follows. We present the integer programming model in Section 4.1. Section 4.2 describes a practical method for constructing the auxiliary graph H introduced in Section 3. Section 4.3 explains a method which uses the auxiliary graph H to eliminate both variables and constraints from the integer programming model. In Section 4.4, we present the first heuristic for the (strong) rainbow connection problem, and explain how to use the heuristic to further reduce the size of the integer programming formulation. Section 4.5 describes a novel iterative scheme for computing src(G) by combining our integer programming formulation with the lower bound of Section 3. Finally, in Section 4.6 we propose several extensions of our model to different variants of the strong rainbow connection problem.

4.1. An Integer Programming Model

Let $K = \{1, ..., K_0\}$ be a set of colors for some $K_0 \leq m$. We introduce the following binary variables:

- $x_{ek} = 1$ if and only if edge $e \in E(G)$ is color $k \in K$.
- $y_P = 1$ if and only if path $P \in \mathcal{P}$ is rainbow (i.e. all edges $e \in E(P)$ are different colors).
- $z_k = 1$ if and only if there exists an edge $e \in E(G)$ of color $k \in K$.

The following integer program computes the strong rainbow connection number of G, and a corresponding strong rainbow coloring.

$$z^*(G) = \min \sum_{k \in K} z_k \tag{IP-1a}$$

s.t.
$$\sum_{k \in K} x_{ek} = 1$$
 $\forall e \in E(G)$ (IP-1b)

$$\sum_{e \in E(P)} x_{ek} + (|P| - 1)y_P \le |P| \qquad \forall P \in \mathcal{P}, \ \forall k \in K$$
(IP-1c)

$$\sum_{P \in \mathcal{P}_{uv}} y_P \ge 1 \qquad \qquad \forall \ u \neq v \in V(G) \qquad (\text{IP-1d})$$

$$x_{ek} \le z_k \qquad \qquad \forall \ e \in E(G), \ \forall \ k \in K \qquad (\text{IP-1e})$$

$$\forall k \in K \setminus \{K_0\} \tag{IP-1f}$$

$$x_{ek}, y_P, z_k \in \{0, 1\} \qquad \forall e \in E(G), \forall k \in K, \forall P \in \mathcal{P} \qquad (\text{IP-1g})$$

The objective (IP-1a) minimizes the total number of colors used in the strong rainbow coloring. The constraints (IP-1b) through (IP-1f) are summarized as follows:

- The constraints (IP-1b) require that each edge $e \in E(G)$ is assigned exactly one color.
- The constraints (IP-1c) enforce the logical requirement that if $y_P = 1$ for some path $P \in \mathcal{P}$, then at most one edge in path P is assigned color $k \in K$.
- The constraints (IP-1d) require that, for each pair of distinct vertices $u, v \in V(G)$, there exists a (u, v)-shortest-path P such that $y_P = 1$.
- The constraints (IP-1e) enforce that if there exists an edge $e \in E(G)$ of color $k \in K$, then $z_k = 1$ (i.e. color $k \in K$ is counted in the objective value (IP-1a)).
- Constraints (IP-1f) are symmetry breaking constraints which require the number of colors used in the strong rainbow coloring to be consecutive starting at k = 1. While these constraints are not necessary to ensure a correct model, we find that they have significant computational benefits.

The following proposition certifies the correctness of the model (IP-1).

 $z_k \ge z_{k+1}$

Proposition 7. For any graph G, $z^*(G) = src(G)$. Moreover, if (x, y, z) is a feasible solution to (IP-1), then the coloring $f : E \to K$ with $f(e) = \sum_{k \in K} kx_{ek}$ (i.e., which maps an edge e to the unique k with $x_{ek} = 1$) strongly rainbow connects G.

We note two relevant features of the integer program (IP-1). First, (IP-1) utilizes a total of $|\mathcal{P}| + (m+1)|K|$ binary variables and $(|\mathcal{P}| + m + 1)|K| + \binom{n}{2} + m - 1$ constraints. Unfortunately, $O(2^n)$ is a tight upper bound for $|\mathcal{P}|$ in general graphs. Thus at worst, the integer program (IP-1) may have an exponential number of rows and columns. In spite of the potentially large size of (IP-1), we demonstrate in Section 5 that for graphs appearing in several applications, the cardinality of the set \mathcal{P} is sufficiently small as to render (IP-1) computationally tractable. Second, (IP-1) is feasible if and only if $K_0 \geq src(G)$. Consequently, building a feasible model requires a valid upper bound

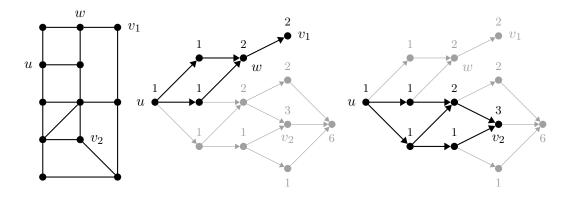


Figure 3: An example of a graph G (left), the directed graph D_u (center and right), D_{uv_1} (center, bold), and D_{uv_2} (right, bold). Each vertex $v \in V(D_u)$ corresponds to a vertex in V(G), and is labeled with r_{uv} , the number of shortest (u, v)-paths in G. For this example, passing u and v_1 to Algorithm 1 returns $V_{sep} = \{w\}$, $E_{sep} = \{wv_1\}$ and $r_{uv_1} = 2$.

on the strong rainbow connection number src(G). While the naïve choice of $K_0 = m$ is valid for any graph G, we introduce a heuristic in Section 4.4 which computes a much tighter upper bound, thus reducing the size of integer program (IP-1) and improving its computational performance.

In addition, by replacing \mathcal{P} with the set of *all* paths in G (rather than the set of *shortest* paths), (IP-1) can be used to compute the rainbow connection number rc(G). In general, the total number of paths in a graph G is much larger than the number of shortest paths in G. Moreover, as we discuss throughout the paper, the set \mathcal{P} of shortest paths contains structure which can be exploited for computation. Consequently, we do not consider the computation of rc(G) any further.

4.2. Constructing the Auxiliary Graph

In this section, we explain how to construct the auxiliary graph H introduced in Section 3. The techniques described in this section will be used throughout the remainder of the paper to improve the computational performance of the model (IP-1). The construction of H proceeds in three steps. First, for each $u \in V(G)$ we construct a directed graph D_u , which is related to the directed graph D_{uv} introduced in Section 3. Second, we use the set directed graphs $\{D_u : u \in V(G)\}$ to compute the set of separating edges in G. Third, we use the set of separating edges to construct the auxiliary graph H. We will show how this construction also allows us to compute the set of separating vertices in G, as well as $r_{uv} = |\mathcal{P}_{uv}|$, the number distinct shortest (u, v)-paths in G. These objects will be used in the computational enhancements introduced in Section 4.3 and Section 4.4, respectively.

Although they play a helpful role in the analysis of Section 3, it is not necessary to explicitly compute all n(n-1) directed graphs D_{uv} . Instead, we compute a single auxiliary directed graph D_u for each $u \in V(G)$, defined as follows. Let $D_u = (V(G), E_D)$ where the set of directed edges $E_D = \{(v_1, v_2) : v_1v_2 \in E(G) \text{ and } d(u, v_1) + 1 = d(u, v_2)\}$. For fixed u, the directed graph D_u can be constructed in O(n+m) time by modifying the breadth first search algorithm to allow a vertex to be discovered by multiple vertices of the previous depth. An example of the directed graphs D_u and their relation to the directed graphs D_{uv} is shown in Figure 3.

Given the directed graph D_u for some $u \in V(G)$, Algorithm 1 computes the set of edges E_{sep} which

Data: Distinct, non-adjacent vertices $u, v \in V(G)$, and the directed graph D_u . **Result:** E_{sep} (the set of edges separating u and v); V_{sep} (the set of vertices separating u and v); r_{uv} (the number of distinct shortest (u, v)-paths in G). 1 $L \leftarrow \{v\}$ $\mathbf{2} r_v \leftarrow 1$ 3 $V_{\text{sep}} \leftarrow \emptyset$ 4 $E_{sep} \leftarrow \emptyset$ 5 while $u \not\in L$ $N \leftarrow \bigcup N^+(j)$ 6 $i \in L$ for each $j \in N$ 7 $r_j \leftarrow \sum_{i \in L \cap N^-(j)}^{-} r_i$ 8 9 if |L| = |N| = 1 $e' \leftarrow$ the directed edge in $E(D_u)$ connecting the unique element of N to the unique 10 element of L $E_{\text{sep}} \leftarrow E_{\text{sep}} \cup \{e'\}$ 11 if |N| = 1 and $u \notin N$ $\mathbf{12}$ $V_{\text{sep}} \leftarrow V_{\text{sep}} \cup N$ $\mathbf{13}$ $L \leftarrow N$ 14 15 return $V_{\text{sep}}, E_{\text{sep}}, r_u$

Algorithm 1: Algorithm to compute the separating edges and vertices for a fixed pair of distinct, non-adjacent vertices u and v. If lines 7 and 8 are included, the algorithm also counts r_{uv} , the number of distinct shortest (u, v)-paths in G. Upon termination, for each $j \in V(G)$, the value r_j equals the number of shortest (j, v)-paths in G. For each $j \in V(G)$, the set $N^+(j)$ (resp. $N^-(j)$) is the set of in-neighbors (resp. out-neighbors) of j in the directed graph D_u .

separate u from any non-adjacent vertex $v \in V(G) \setminus \{u\}$. As a byproduct, the algorithm also computes the set of separating vertices V_{sep} , and the number $r_{uv} = |\mathcal{P}_{uv}|$ of shortest (u, v)-paths in G. For a fixed pair of vertices u and v, the sets E_{sep} and V_{sep} can be computed in O(n + m) time using Algorithm 1 with lines 7 and 8 removed. Computing r_{uv} by adding lines 7 and 8 increases the time complexity of Algorithm 1 to $O(n^2 + nm)$.

Finally, we construct the graph H. For all $v_1 \neq v_2 \in V(G)$, let $E'_{v_1v_2}$ denote the set of edges which separate v_1, v_2 in G (computed using Algorithm 1 in O(n+m) time). For each pair e_1, e_2 of distinct elements of $E'_{v_1v_2}$, we add the undirected edge e_1e_2 to H. For a fixed pair of vertices v_1, v_2 , $|E'_{v_1v_2}| = O(m^2)$, and thus H can be constructed in $O(n^2(n+m^2))$ time.

4.3. Variable and Constraint Elimination

The results introduced in Section 3 suggest two methods by which we can eliminate variables and constraints from the model (IP-1). First, by Corollary 3, for any single $U \subseteq V(H) = E(G)$ that is a clique in H, we may enforce a priori that each edge in U is a different color—i.e., we fix the variables x_{ek} for all $e \in U$ and $k \in K$. Naturally, this technique eliminates the largest number of

variables when U is a maximum clique in H, corresponding to the bound $\omega'(G)$. In addition, this choice also helps to break symmetry inherent to the model.

Second, per Proposition 1, if a vertex u separates a pair of vertices v_1, v_2 and at least one (v_1, v_2) shortest-path is rainbow with respect to an edge coloring f, then there must exist shortest paths connecting both v_1, u and u, v_2 which are rainbow with respect to f. Thus as long as it is enforced that the edge coloring indicated by the x_{ek} variables strongly rainbow connects vertices v_1, v_2 , it is not necessary to explicitly enforce that v_1, u and u, v_2 are connected by rainbow shortest paths. Hence, we may eliminate the variables y_P and constraints (IP-1c) corresponding to paths $P \in \mathcal{P}_{v_1u} \cup \mathcal{P}_{uv_2}$, as well as the constraints (IP-1d) corresponding to the vertex pairs v_1, u and u, v_2 . In Section 5 we provide empirical evidence that this step substantially reduces the size of the formulation (IP-1) for some classes of graphs.

4.4. A Fast Random Heuristic for (Strong) Rainbow Connection

To the best knowledge of the authors, no heuristic method has been proposed for strong rainbow connection in general graphs. Polynomial heuristic methods have been proposed for several related problems however, including the rainbow vertex connection problem [37] and the rainbow connection problem, both in general graphs [5] and in the special case of maximal outer planer graphs [11]. Because the upper bounds provided by heuristic methods can often be used to significantly assist with computational methods, it is desirable to also have a heuristic method for strong rainbow connection. Unfortunately, since the previously mentioned heuristics either solve related problems or determine upper bounds on rc(G), which is a lower bound on src(G), they are not immediately applicable to our study. We next propose a new fast random heuristic method for computing the strong rainbow connection numbers of general graphs.

The heuristic, presented in Algorithm 2, begins by randomly selecting a single shortest (u, v)-path $P_{uv} \in \mathcal{P}_{uv}$ for all $u \neq v \in V(G)$ (in the coloring returned upon termination, each of the selected paths P_{uv} will be a strong rainbow path). Throughout execution, the heuristic counts the number of colors k used in the strong rainbow coloring (initially k = 0). The heuristic first randomly selects an uncolored edge $e \in E(G)$. It then checks whether edge e can be colored using a color that has already been used previously (i.e. one of the colors $\{1, \ldots, k\}$), without causing any selected path to use the same color twice. If so, then e is colored with such a color. Otherwise, e is colored with a new color, and k is increased by one. A new uncolored edge $e \in E(G)$ is selected, and the process repeats until all edges in E(G) are colored. In order to produce better solutions, the entire randomized process can be repeated multiple times (controlled by the parameter maxIter).

This heuristic requires the selection of a path $P_{v_1v_2} \in \mathcal{P}_{v_1v_2}$ for all $v_1 \neq v_2 \in V(G)$. We now describe a method to uniformly sample elements from $\mathcal{P}_{v_1v_2}$. Let $r_{v_1v_2} = |\mathcal{P}_{v_1v_2}|$ equal the number of distinct shortest (v_1, v_2) -paths in G—in Section 4.2, we explained how these values can be quickly determined in $O(n^2 + nm)$ time. To sample a shortest (v_1, v_2) -path, we begin at vertex v_2 in the directed graph D_{v_1} , and move back to vertex v_1 as follows. Set $u_0 = v_2$ to be the initial vertex in the path. For each $i = 1, \ldots, d(v_1, v_2)$, the i^{th} vertex u_i in the path is sampled from the set $N^+(u_{i-1})$, where vertex $u \in N^+(u_{i-1})$ is chosen with probability $r_{v_1u} / \sum_{u' \in N^+(u_{i-1})} r_{v_1u'}$. An example of the labels r_{uv} is shown in Figure 3.

Though not included in the provided pseudocode for readability, it is possible to improve the performance of Algorithm 2 by initially coloring an edge set $U \subseteq V(H) = E(G)$ which is a clique

Data: A simple connected graph G, and an integer maxIter. **Result:** f (a valid strong rainbow coloring of G) and best (the number of colors used by f).1 $best \leftarrow m+1$ 2 for each $i = 1, \ldots, maxIter$ $k \leftarrow 0$ 3 Fix a random shortest (u, v)-path P_{uv} for all $u \neq v$ in V(G) $\mathbf{4}$ $free \leftarrow E(G)$ $\mathbf{5}$ 6 fixed $\leftarrow \emptyset$ 7 while $free \neq \emptyset$ randomly select an edge e in free8 $free \leftarrow free \setminus \{e\}$ 9 $K' \leftarrow \{1, \ldots, k\}$ 10 for each $u \neq v \in V(G)$ 11 if $K' = \emptyset$ 12goto line 17 $\mathbf{13}$ if $e \in E(P_{uv})$ 14 for each $e' \in E(P_{uv}) \cap fixed$ $\mathbf{15}$ $K' \leftarrow K' \setminus \{f(e')\}$ 16if $K' \neq \emptyset$ $\mathbf{17}$ $f(e) \leftarrow$ randomly chosen element of K'18 else $\mathbf{19}$ $k \leftarrow k+1$ $\mathbf{20}$ if $k \geq best$ $\mathbf{21}$ goto line 25 $\mathbf{22}$ f(e) = k $\mathbf{23}$ $fixed \leftarrow fixed \cup \{e\}$ $\mathbf{24}$ $best = \min(best, k)$ $\mathbf{25}$ **26 return** f, best

Algorithm 2: Fast Random Strong Rainbow Coloring Heuristic.

in H with distinct colors and adjusting the initial values of *fixed*, *free*, k, and f accordingly. Doing so creates a larger initial set of colors, providing additional flexibility in color choice and modestly improving the quality of solutions. Because the maximum cardinality clique in H is already computed during the model preprocessing outlined in Section 4.3, it can easily be reused here. Alternatively if a worst-case polynomial time algorithm is desired, the heuristic could similarly be improved by initially coloring one of the fixed diam(G) length paths chosen in line 4 instead.

It is also possible to extend the proposed heuristic to the standard rainbow connection problem. While any coloring generated by this heuristic must strongly rainbow connect G, and thus also be a valid rainbow coloring of G, additional rainbow connecting edge colorings may be generated by fixing randomly chosen (u, v)-paths for each $u \neq v \in V(G)$ rather than fixing randomly chosen (u, v)-shortest-paths.

4.5. The Bottom-Up Approach

We now introduce a technique for computing src(G) which takes advantage of the fact that the lower bound $\omega'(G)$ presented in Section 3 is often very strong in practice and can be computed quite quickly despite its theoretical hardness. We refer to this method as the bottom-up approach. The method proceeds as follows: we first compute the lower bound $\ell b = \max(\operatorname{diam}(G), \omega'(G))$ for src(G). Next, we solve (IP-1) with $|K| = \ell b$ (i.e. with ℓb available colors). If the resulting model is infeasible, we increase |K| by 1, and repeat this process until we obtain a feasible instance. The first value of |K| for which (IP-1) is feasible equals src(G). This method clearly terminates in finite time.

The success of this method in practice relies on two factors. First, because (IP-1) has $O(|\mathcal{P}| + (m+1)|K|)$ variables, $O((|\mathcal{P}| + m+1)|K|)$ constraints, and $|\mathcal{P}|$ is relatively large, model size grows quickly with |K|. To ensure feasibility of (IP-1), we require $K_0 = |K| \ge src(G)$, at best choosing K_0 to be equal to the best known upper bound on src(G). In contrast, the bottom-up approach initializes K_0 to be equal to the best known lower bound, often formulating and solving a considerably smaller model. Second, the bound $max(diam(G), \omega'(G))$ is often very close to src(G), so the bottom-up approach requires very few iterations to converge. In Section 5 we demonstrate that this method is very effective in practice.

We note that the above technique does not require the exact computation of $\omega'(G)$ —any lower bound on src(G) is sufficient. Since $\omega'(G)$ often provides a particularly good bound on src(G) and can be quickly computed, we choose to utilize it here. Moreover, while larger cliques in H produce tighter bounds on $\omega'(G)$ and thus on src(G), a clique of any size can in fact be used. In particular, any existing max clique heuristic (e.g. [3, 29, 40]) could also be used to find a large clique in H. Due to the relatively little computational time needed to solve max clique exactly for the problem instances we consider, in Section 5, we chose to compute $\omega'(G)$ exactly.

4.6. Model Extensions for Related Problems

In this section, we describe how the integer program (IP-1) can be extended to solve several popular variants of the rainbow connection problem which have been introduced in the literature: the rainbow k-connection problem [9], rainbow vertex connection problem [20], the strong rainbow vertex connection problem [22], and the very strong rainbow connection problem [7] (see Li et al. [23] for a review of several of these variants and many of their known results).

Among these variants, perhaps most similar to the strong rainbow connection problem is the very strong rainbow connection problem. In this problem we also consider an edge coloring $f : E(G) \rightarrow$ $\{1, \ldots, k'\}$ with $k' \in \mathbb{N}$, but for each pair of distinct vertices u, v, rather than requiring that at least one shortest (u, v)-path is rainbow with respect to f, we now require that every (u, v)-shortest-path is rainbow with respect to f. The smallest $k' \in \mathbb{N}$ for which there exists an f that strongly rainbow connects G is known as the very strong rainbow connection number of G. (IP-1) can be extended to this problem by simply requiring that $y_P = 1$ for all P in \mathcal{P} . Thus all but a polynomial number of variables $(x_{e,k}, z_k, \forall e \in E(G), k \in K)$ can be eliminated, constraints (IP-1d) are necessarily satisfied and can therefore be eliminated, and constraints (IP-1c) reduce to set packing constraints.

The rainbow k-connection problem extends the standard rainbow connection problem by requiring that each pair of vertices are connected by at least k internally vertex disjoint rainbow paths, with respect to an edge coloring $f : E(G) \to \{1, \ldots, k'\}$. The rainbow k-connectivity number of G is then

the smallest k' for which there exists an edge coloring f that rainbow k-connects G. As previously indicated, (IP-1) exactly solves the rainbow connection problem when the set \mathcal{P} is extended to the set of all paths in G. (IP-1) can be further extended to the rainbow k-connection problem by expanding each \mathcal{P}_{uv} to be the set of all (u, v)-paths in G, replacing the right hand side of constraints (IP-1d) with k, and adding additional constraints of the form:

$$y_P + y_{P'} \le 1,$$
 $\forall u \ne v \in V(G), \forall P \ne P' \in \mathcal{P}_{uv} : V(P) \cap V(P') \setminus \{u, v\} \ne \emptyset.$

Finally, the rainbow vertex connection problem and the strong rainbow vertex connection problems explore the notion of rainbow coloring in the case that vertices are colored rather than edges. In these settings we consider a vertex coloring $f: V(G) \to \{1, \ldots, k'\}$ with $k' \in \mathbb{N}$. A pair of vertices $v_1 \neq v_2 \in V(G)$ are said to be rainbow vertex connected if there exists a (v_1, v_2) -path P such that for any $u_1 \neq u_2 \in V(P)$, $f(v_1) \neq f(v_2)$. If every pair of vertices in G is rainbow vertex connected, then f is said to rainbow vertex connect G. If every pair of vertices in G is rainbow vertex connected via a shortest path, then f is also said to strongly rainbow vertex connect G. (IP-1) can be modified for the strong rainbow vertex connection problem by replacing the $x_{e,k}$ variables with $x_{v,k}$ variables to indicate a vertex coloring rather than an edge coloring. The constraints (IP-1b), (IP-1c), and (IP-1e) can all be adjusted analogously to apply to vertex connection problem, the standard rainbow vertex connection problem can also be solved by extending the set \mathcal{P} to be the set of all paths in G, as in the case of the standard rainbow connection problem.

5. Computational Results

In this section, we conduct a series of computational experiments to assess the performance of the methods we have introduced for calculating src(G):

- 1. Naïve Model: In this test we directly solve the integer program (IP-1). We do not use any of the computational enhancements introduced in Section 4.3 (no variable fixing, constraint elimination, etc.). This method uses the heuristic solution (Section 4.4) as the value for K_0 .
- 2. Enhanced Model: In this test we directly solve (IP-1), this time using the computational enhancements of Section 4.3. The initial variable fixing was created with the maximum clique in H, computed using the Cliquer code [28]. This method also uses the heuristic solution (Section 4.4) as the value for K_0 .
- 3. Bottom-Up: This test computes src(G) using the bottom-up approach introduced in Section 4.5. The initial value for K_0 is equal to $max(diam(G), \omega'(G))$, where $\omega'(G)$ is again computed using Cliquer. This method also uses the computational enhancements of Section 4.3. Unlike the previous two methods, the bottom-up approach does not benefit from an initial feasible solution or upper bound, and thus the heuristic in Section 4.4 is not used.

To test these methods, we consider the following three categories of graphs:

1. Social and Infrastructure Graphs: We consider several graphs which represent real-world social and communication networks¹ [13, 15, 19, 24, 26, 27, 30, 41], and a set of standard

¹Publicly available in the Koblenz Network Collection [21] and Network Repository [33].

IEEE graphs used to represent infrastructure networks². These graphs are similar to the communication networks which motivate the applications of the strong rainbow connection problem discussed in Section 1.

- 2. Sparse Random Graphs: We also consider two popular random graph models: the Erdős-Rényi random graph model [12] and Watts-Strogatz random graph model [39]. The Watts-Strogatz model is particularly relevant to the strong rainbow connection problem as these graphs exhibit the so called 'small world' property often observed in social graphs – shortest paths are often quite short in length despite potentially large numbers of vertices.
- 3. Dense Random Bipartite Graphs: As demonstrated in Table 2 in Section 5.2, it is often the case that the lower bound given by $\max(diam(G), \omega'(G))$ is tight in the first two categories of graphs we investigate. Consequently, the bottom-up approach of Section 4.5 generally outperforms the other methods we consider. In order to assess potential limitations of the bottom-up approach when this lower bound is not tight, we also examine dense random bipartite graphs. Although these graphs do not resemble the real-world graphs which motivate the strong rainbow connection problem, this choice is motivated by Proposition 6, which shows that the bound $\max(diam(G), \omega'(G))$ can be arbitrarily poor in complete bipartite graphs of the form $K_{2,n}$.

5.1. Implementation Details

Each test was executed on the same hardware, a laptop with 32 GB of RAM running Ubuntu version 19.10 with a 2.60 GHz i7 processor. All tests were performed using a 1 hour timeout limit. We used Python 3.7.4 and the Networkx package [17] to implement the heuristic method and various preprocessing graph algorithms described in Section 4. Gurobi [16], version 9.0.2, was used to solve integer programs. Our code and the test instances we consider are publicly available at github.com/dtmildebrath/rainbow.

To compute cliques, we considered the publicly available max (weight) clique solver Cliquer [28] as well as a max weight independent set hybrid iterated local search heuristic (ILS-VND) proposed by Nogueira et al. [29]. As identifying max weight cliques is \mathcal{NP} -hard in general, we expected that exactly computing maximum cliques would be less computationally effective than using a heuristic method such as ILS-VND. In our experiments however, we found that due to the sizes of the subproblems which we encounter in our tests and the low edge densities of the corresponding auxiliary graphs, very little time is needed to solve these subproblems exactly. As such, the reported results use Cliquer to compute max cliques, and note that in the vast majority of our test instances less than 1% of the total runtime was spent on this task.

Some of the social network graphs we considered as test cases included directed edges, loops, or parallel edges. Since these were often used to indicate repeated communications, such as emails sent from one party and received by another party or messages sent from a party to back to that same party, these graphs were modified so that loops were removed, parallel edges were reduced to a single edge, and directed edges were made undirected. In the case that a graph had multiple connected components, only the component with the largest number of vertices is considered.

We also consider three random graph models. The first is the Erdős-Rényi random graph model,

²Publicly available at the Power Systems Test Case Achieve: https://labs.ece.uw.edu/pstca/.

 $G_{n,p}$, where the generated graph has *n* vertices, and each pair of vertices are adjacent with probability *p*. The test instance labeled 'ER_ $n_0_p_0_i$ ' is then the *i*th random graph generated with $n = n_0$ and $p = p_0/100$. The second model is the Watts-Strogatz random graph model with parameters *n*, *k*, *p*. In this model, *n* indicates a number of nodes initially organized into a cycle. These nodes are then connected to their *k* nearest neighbors and finally each edge is removed and replaced by an edge not in the graph, with probability *p*. These test instances are labeled such that 'WS_ $n_0_k_0_p_i$ ' is the *i*th random graph generated with $n = n_0$, $k = k_0$, and $p = p_0/100$. The third model is the bipartite analogue of the Erdős-Rényi random graph model, $G_{n_1,n_2,p}$, where the generated graph is a bipartite graph with parts containing n_1 and n_2 vertices, and each pair of vertices which are not both in the same part are adjacent with probability *p*. Test instance '*BER_n_a_n_b_p_0_i*' is the *i*th random bipartite graph generated with $n_1 = n_a, n_2 = n_b$, and probability $p = p_0/100$.

Aside from the default parameters provided by the Gurobi solver, the only tunable parameter which appears in any of our methods is maxIter, the number of iterations for which the random heuristic introduced in Section 4.4 is run. Despite its simplicity, we found that when combined with the lower bound $\omega'(G)$ the random heuristic often provides a surprisingly tight optimality gap with $maxIter = \lceil n/5 \rceil$. As expected, runtime performance benefits diminish as maxIter is increased and more search time needed for small improvements in solutions. In Table 1 we provide the solutions returned by the heuristic with $maxIter = \lceil n/5 \rceil$ and its total run time. For each test instance the heuristic was run once; the resulting solution was then used for all subsequent experiments, and the time needed for the heuristic was added to the overall runtimes reported in Table 1 as appropriate.

5.2. Results and Discussion

A comparison of all three computational methods for the social/infrastructure graphs and the sparse random graphs is given in Table 1, and additional details for these graphs are provided in Table 2. The same information for the dense bipartite random graphs is given in Table 3 and Table 4, respectively. For all instances, the reported runtimes for the naïve model and the enhanced model both include the time to compute the heuristic solution; the bottom-up approach does not require a heuristic solution, and thus the bottom-up times do not include the heuristic runtime.

When the naïve and enhanced models time out, we report the best lower and upper bounds obtained by Gurobi within the timeout period (1 hour) in brackets: [lb, ub]. In three instances (ieee300, enron-emails and ca-netscience), we fail to solve the root-node LP relaxation of the naïve model within the timeout period, and thus we report a best lower bound of "-". When the bottom-up approach times out, we report the best lower bound, i.e., the largest value of K_0 attained within the timeout period. The bottom-up method does not benefit from the use of a heuristic, and does not otherwise produce an upper bound for src(G). Consequently, we report the best upper bound for the bottom-up approach as "-". For two instances (ieee300 and football), we were able to compute src(G) using an extended time limit and additional ad hoc analysis—these values are reported for completeness in Table 1, and are given in parentheses.

Social/Infrastructure and Sparse Random Graphs We first consider social/infrastructure graphs and sparse random graphs (Table 1). In all but one of these instances (excepting those for which all three methods timed out), the bottom-up approach is the fastest method, often by a wide margin. This is likely due to the combination of strong, and often tight, lower bounds

Instance	n	src(G)	Init. LB	Heur. UB	Heur. Time	Naive	Enhanced	Bott. up
ER_80_3.2_0	80	19	19	27	0.521	[14, 21]	8.621	6.053
ER_80_3.2_1	80	16	16	27	0.525	1512.083	25.884	9.226
ER_80_3.2_2	80	21	21	26	0.510	[16, 21]	3.306	1.740
ER_80_3.2_3	80	24	24	30	0.474	[20, 24]	3.180	1.584
ER_80_3.2_4	80	25	25	29	0.489	[24, 25]	2.587	1.519
ER_80_6_0	80	8	8	18	1.310	2319.224	1887.042	210.050
ER_80_6_1	80	10	10	21	1.013	1287.704	888.659	79.950
ER 80 6 2	80	8	8	18	1.444	1688.089	636.261	92.896
ER 80 6 3	80	9	9	19	1.361	871.583	141.416	2.230
ER_80_6_4	80	8	8	17	1.689	670.346	510.330	69.112
ER_100_4_0	100	13	13	26	2.520	[13, 14]	2986.063	317.650
ER_100_4_1	100	11	11	$\frac{1}{24}$	3.004	[11, 13]	3295.713	[11, -]
ER_100_4_2	100	-	10	25	3.186	[10, 16]	[10, 16]	[10, -]
ER_100_4_3	100	-	10	$\overline{24}$	2.689	[10, 14]	[10, 16]	[11, -]
ER_100_4_4	100	-	10	24	2.959	[10, 12]	[10, 12]	[10, -]
ER_100_8_0	100	7	7	16	6.905	1827.875	[7, 8]	631.530
ER_100_8_1	100	7	7	16	8.003	747.139	663.521	4.161
ER_100_8_2	100	6	6	17	6.647	[6, 7]	[6, 7]	1072.940
ER_100_8_3	100	ő	6	15	7.576	3108.940	3361.426	4.582
ER_100_8_4	100	6	6	16	7.530	3160.943	[6, 8]	4.178
WS_100_10_1_0	100	8	8	22	10.090	[8, 10]	[8, 10]	17.050
WS_100_10_1_1	100	9	9	24	14.139	[8, 17]	[8, 24]	1612.366
WS_100_10_1_2	100	-	8	$24 \\ 25$	13.031	[8, 17]	[8, 24]	[8, -]
WS_100_10_1_3	100	9	9	20 24	12.147	[0, 10] [9, 19]	[0, 20] [9, 10]	34.599
WS_100_10_1_4	100	-	7	24	9.911	[7, 11]	[7, 10]	[7, -]
WS_100_20_1_0	100	4	4	13	16.986	673.842	475.729	9.915
WS_100_20_1_0	100	4	4	14	19.463	3068.778	879.595	11.697
WS_100_20_1_2	100	5	5	14	18.251	[3, 5]	[4, 5]	13.542
WS_100_20_1_3	100	5	5	14	16.291 16.293	[4, 5]	1773.939	12.433
WS_100_20_1_4	100	5	5	14	17.357	[4, 6]	[4, 5]	14.775
WS_150_30_1_0	150	4	4	14	123.940	[3, 9]	[3, 5]	43.778
WS_150_30_1_1	150	4	4	15	129.283	[3, 5] [3, 7]	[4, 15]	49.698
WS_150_30_1_2	150	4	4	14	120.381	[3, 9]	[4, 10] [4, 14]	35.356
WS_150_30_1_3	150	4	4	15	120.001 122.179	[3, 8]	[4, 14] [4, 15]	46.268
WS_150_30_1_4	150	4	4	15	132.295	[4, 12]	[4, 10] [4, 15]	37.361
ieee30	30	10	10	10	0.019	0.252	0.106	0.090
ieee57	57	10	10	22	0.115	54.571	4.893	1.470
ieee118	118	25	25	42	2.705	[25, 32]	269.386	225.037
ieee300	300	(107)	106	125	127.574	[25, 52] [-, 125]	[106, 108]	[107, -]
karate	34	6	6	120	0.069	3.001	0.798	0.282
surfers	43	3	3	6	0.401	1.470	1.145	0.394
dolphins	43 62	10	10	17	0.524	[9, 10]	6.444	1.265
lesmis	77	10 21	10 21	27	1.741	138.235	5.694	3.150
adjnoun	112	11	11	25	8.723	[11, 12]	1000.355	7.827
football	112	(5)	5	25 16	14.334	[5, 8]	[5, 8]	[5, -]
enron-emails	$113 \\ 143$	(3) 10	10	27	26.735	[9, 18]	[10, 17]	16.389
rado-emails	145	24	24	24	214.839	[4, 24]	309.058	58.173
jazz-musicians	198	-	24 6	$\frac{24}{22}$	416.739	[4, 24] [5, 22]	[6, 22]	[6, -]
ca-netscience	379	- 89	89	118	1213.924	[5, 22] [-, -]	[0, 22]	1475.184
ca-neiscience	513	09	09	110	1210.724	[-, -]	[-, -]	1410,104

Table 1: Performance comparison of proposed methods. The lower bound $\max(\operatorname{diam}(G), \omega'(G))$ is indicated as Init. LB and the upper bound obtained by Algorithm 2 is indicated as Heur. UB. A 1 hour time limit was used. If a method timed out before a solution was found, the best lower and upper bounds obtained within the timeout period (if any) are given in brackets: [lb, ub]. The bottom-up approach does not produce an upper bound, and thus ub="-" for these tests. The fastest method for each instance is indicated in bold. *src* values reported in parentheses were obtained using extended runtimes.

Instance	n	m	src(G)	$\omega'(G)$	$\operatorname{diam}(G)$	dens(H)	$ \mathcal{P} $	$ \mathcal{P} $ rem.	% rem.
ER_80_3.2_0	80	124	19	19	9	3.92	5655	2384	42.2
ER_80_3.2_1	80	124	16	16	10	3.83	5276	2004 2175	41.2
ER_80_3.2_2	80	121	21	21	10	3.92	5708	2308	40.4
ER_80_3.2_3	80	115	24	24	9	3.64	4906	1910	38.9
ER_80_3.2_4	80	115	25	$\frac{24}{25}$	11	3.64	4621	1910	41.1
ER_80_6_0	80	189	8	8	6	5.98	6670	5180	77.7
ER_80_6_1	80	163	10	10	7	5.38 5.16	6327	4132	65.3
ER_80_6_2	80	105	8	8	6	6.30	6990	5717	81.8
ER_80_6_3	80	195	9	9	5	6.04	6524	5175	79.3
ER_80_6_4	80	$\frac{131}{211}$	8	8	5	6.68	5848	5848	100.0
ER_100_4_0	100	185	13	13	7	3.74	9221	5725	62.1
ER_100_4_0 ER_100_4_1	100	206	13	13	7	4.16	9221 9571	6500	67.9
ER_100_4_1 ER_100_4_2	100	$200 \\ 208$	-	10	8	4.10	10293	6844	66.5
ER_100_4_2 ER_100_4_3	$100 \\ 100$	$208 \\ 200$	-	10	$\overset{\circ}{6}$	4.20 4.04	10293 9730	6005	61.7
	$100 \\ 100$	$200 \\ 218$		10	6	$4.04 \\ 4.40$	$9750 \\ 10580$	7580	71.6
ER_100_4_4		-	-	-	4				
ER_100_8_0	100	378	7	7		7.64	13795	13102	95.0
ER_100_8_1	100	402	7	7	4	8.12	14879	14270	95.9
ER_100_8_2	100	378	6	6	4	7.64	13503	12711	94.1
ER_100_8_3	100	409	6	6	4	8.26	15511	14896	96.0
ER_100_8_4	100	408	6	6	4	8.24	15119	14531	96.1
WS_100_10_1_0	100	500	8	8	8	10.10	51208	47253	92.3
WS_100_10_1_1	100	500	9	9	8	10.10	97045	93088	95.9
WS_100_10_1_2	100	500	-	8	8	10.10	92757	88095	95.0
WS_100_10_1_3	100	500	9	9	8	10.10	80985	77201	95.3
WS_100_10_1_4	100	500	-	7	7	10.10	40077	37174	92.8
WS_100_20_1_0	100	1000	4	4	4	20.20	45194	44518	98.5
WS_100_20_1_1	100	1000	4	4	4	20.20	52548	51895	98.8
WS_100_20_1_2	100	1000	5	3	5	20.20	59160	58435	98.8
WS_100_20_1_3	100	1000	5	4	5	20.20	57989	57291	98.8
WS_100_20_1_4	100	1000	5	4	5	20.20	67365	66527	98.8
WS_150_30_1_0	150	2250	4	3	4	20.13	179275	178655	99.7
WS_150_30_1_1	150	2250	4	4	4	20.13	197491	196563	99.5
WS_150_30_1_2	150	2250	4	4	4	20.13	147746	147186	99.6
WS_150_30_1_3	150	2250	4	4	4	20.13	186169	185445	99.6
WS_150_30_1_4	150	2250	4	4	4	20.13	154201	153663	99.7
ieee30	30	41	10	10	6	9.43	484	201	41.5
ieee57	57	78	14	14	12	4.89	2147	699	32.6
ieee118	118	179	25	25	14	2.59	15600	6237	40.0
ieee300	300	409	107	106	24	0.91	125782	36954	29.4
karate	34	78	6	6	5	13.90	1478	1315	89.0
surfers	43	336	3	3	3	37.21	3470	3470	100.0
dolphins	62	159	10	10	8	8.41	5513	3339	60.6
lesmis	77	254	21	21	5	8.68	6581	5381	81.8
adjnoun	112	425	11	11	5	6.84	23535	19083	81.1
football	115	613	5	5	4	9.35	22150	21114	95.3
enron-emails	143	623	10	10	8	6.14	42979	36048	83.9
rado-emails	167	3251	24	24	5	23.45	137009	108349	79.1
jazz-musicians	198	2742	-	6	6	14.06	186618	172595	92.5
ca-netscience	379	914	89	89	17	1.28	189790	131535	69.3

Table 2: Additional information for the graphs considered in Table 1. For each graph G (from left to right) the order, size, src(G), lower bound $\omega'(G)$, diam(G), edge density of H(G) ($dens(H) := |E(H)|/{\binom{|V(H)|}{2}}$), number of shortest paths in G, number of shortest paths in G remaining after variable elimination, and the percentage of shortest paths in G remaining after variable elimination are indicated.

Instance	n	src(G)	Init. LB	Heur. UB	Heur. Time	Naive	Enhanced	Bott. up
BER 2 25 95 0	27	6	3	9	0.028	[5, 6]	37.286	581.085
BER_2_25_95_1	27	5	2	8	0.029	77.796	23.364	40.104
BER 2 25 95 2	27	8	6	10	0.027	[7, 8]	2788.336	[7, -]
BER <u>2 25 95 3</u>	27	7	4	9	0.027	[6, 7]	44.861	[6, -]
BER <u>2</u> 25 95 4	27	7	4	10	0.027	[6, 7]	[6, 7]	114.553
BER 2 25 90 0	27	7	4	9	0.025	[6, 7]	1873.748	61.777
BER 2 25 90 1	27	7	4	9	0.025	[6, 7]	304.780	935.404
BER 2 25 90 2	27	6	4	9	0.027	111.781	2781.163	104.679
BER <u>2 25 90 3</u>	27	6	4	9	0.026	[5, 6]	124.957	196.738
BER_2_25_90_4	27	7	4	9	0.025	[6, 7]	208.203	379.667
BER 2 25 85 0	27	8	6	9	0.027	787.454	1.334	0.606
BER 2 25 85 1	27	9	8	10	0.027	14.375	0.770	0.824
BER <u>2</u> 25 85 2	27	8	6	10	0.027	[7, 8]	11.767	6.340
BER_2_25_85_3	27	8	6	10	0.027	[7, 8]	145.622	214.679
BER 2 25 85 4	27	8	7	9	0.027	23.749	1.022	0.695
BER 2 25 80 0	27	9	8	12	0.024	25.743	0.764	0.646
BER_2_25_80_1	27	9	8	13	0.025	422.235	0.817	0.734
BER 2 25 80 2	27	9	9	11	0.039	15.630	0.210	0.160
BER 2 25 80 3	27	8	6	10	0.026	2383.839	20.677	7.788
BER_2_25_80_4	27	8	7	11	0.025	25.990	0.936	0.599

Table 3: Performance comparison of proposed methods. The lower bound $\max(\operatorname{diam}(G), \omega'(G))$ is indicated as Init. LB and the upper bound obtained by Algorithm 2 is indicated as Heur. UB. A 1 hour time limit was used. If a method timed out before a solution was found, the best lower and upper bounds obtained within the timeout period (if any) are given in brackets: [lb, ub]. The bottom-up approach does not produce an upper bound, and thus ub = "-" for these tests. The fastest method for each instance is indicated in bold.

Instance	n	m	src(G)	$\omega'(G)$	$\operatorname{diam}(G)$	dens(H)	$ \mathcal{P} $	$ \mathcal{P} $ rem.	% rem.
BER 2 25 95 0	27	48	6	3	3	13.68	622	599	96.30
BER 2 25 95 1	27	50	5	2	2	14.25	625	625	100.00
BER 2 25 95 2	27	44	8	6	4	12.54	766	633	82.64
BER <u>2 25 95 3</u>	27	46	7	4	4	13.11	695	590	84.89
BER 2 25 95 4	27	47	7	4	3	13.39	619	597	96.45
BER 2 25 90 0	27	47	7	4	3	13.39	619	597	96.45
BER 2 25 90 1	27	47	7	4	3	13.39	661	573	86.69
BER_2_25_90_2	27	48	6	4	2	13.68	644	575	89.29
BER 2 25 90 3	27	48	6	4	2	13.68	644	575	89.29
BER_2_25_90_4	27	47	7	4	3	13.39	661	573	86.69
BER_2_25_85_0	27	44	8	6	4	12.54	694	561	80.84
BER <u>2</u> 25 85 1	27	42	9	8	4	11.97	781	628	80.41
BER_2_25_85_2	27	44	8	6	4	12.54	748	615	82.22
BER_2_25_85_3	27	44	8	6	4	12.54	766	633	82.64
BER 2 25 85 4	27	43	8	7	4	12.25	767	623	81.23
BER 2 25 80 0	27	42	9	8	4	11.97	781	628	80.41
BER_2_25_80_1	27	42	9	8	4	11.97	781	628	80.41
BER_2_25_80_2	27	41	9	9	4	11.68	850	690	81.18
BER_2_25_80_3	27	44	8	6	4	12.54	748	615	82.22
BER_2_25_80_4	27	44	8	7	4	12.25	767	623	81.23

Table 4: Additional information for the graphs considered in Table 3. For each graph G (from left to right) the order, size, src(G), lower bound $\omega'(G)$, diam(G), edge density of H(G) ($dens(H) := |E(H)|/{\binom{|V(H)|}{2}}$), number of shortest paths in G, number of shortest paths in G remaining after variable elimination, and the percentage of shortest paths in G remaining after variable elimination are indicated.

given by $\omega'(G)$ and a robust heuristic solution search provided by Gurobi. Because the initial lower bound max(diam(G), $\omega'(G)$) is often equal to src(G), in most cases optimality can be verified as soon as a single feasible solution is found. There are a few cases however, in which the bottomup approach proves the bound max(diam(G), $\omega'(G)$) to be slack. Because proving infeasibility is often computationally expensive, we expected the bottom-up approach to be outperformed by the enhanced model on these instances. However, none of the proposed methods are able to solve these instances within the hour timeout period, and the solution of the enhanced model often still terminates with a fairly large optimality gap.

In 21 of the 49 instances in Table 1, both the naïve model and the enhanced model timed out. In 25 of the remaining 28 instances, the enhanced model was faster than the naïve model, often by large margins. This result indicates the effectiveness of the variable and constraint elimination strategy introduced in Section 4.3 for sparse graphs. Indeed, as shown in Table 2, the variable elimination strategy is able to reduce the number of shortest paths in the formulation by as much as 70%. In general, the more sparse the auxiliary graph H is, the larger the number of paths that our method is able to eliminate.

One surprising observation is that despite its large number of shortest paths, and thus model sizes, the n = 150 Watts-Strogatz instances can often be solved quite quickly. In comparison, the n = 100, p = 0.04 Erdős-Rényi instances are much more difficult to compute despite having approximately 20 times fewer shortest paths. This result indicates that instance difficulty may be more closely tied to graph features other than $|\mathcal{P}|$, and partially justifies the exponential formulation of (IP-1). We also note that the edge density of H is often quite low, and thus the max clique subproblems used to compute $\omega'(G)$ are small and particularly easy to solve in practice.

Dense Random Bipartite Graphs Results and statistics for the dense random bipartite graphs with n = 25 are shown in Table 3 and Table 4, respectively. In contrast with the much larger instances in Table 1, we see that these instances are very challenging for their size. This is particularly pronounced for the most dense instances (first 5 rows of Table 3). As suggested by Proposition 6, these graphs have relatively large gaps between src(G) and $max(diam(G), \omega'(G))$ —in these instances the bound is off by as much as 50%, much larger than the sparse instances of Table 1.

Because of the comparatively poor quality of the bound $\max(\operatorname{diam}(G), \omega'(G))$ for these instances, we see that the bottom-up method is often bested by the enhanced model. This degradation of performance in the bottom-up method is likely due to the larger number of iterations needed to reach a value of K_0 which produces a feasible solution. This trend fades as the graphs becomes slightly less dense; even at 80% edge density (last 5 rows of Table 3) the bottom-up method uniformly outperforms the enhanced model. We note that within the context of the applications of the strong rainbow connection problem, the dense bipartite instances are somewhat artificial. They are not representative of most social/infrastructure networks which arise in practice, or even of real-world affiliation networks, as they have a part consisting of two vertices yet are highly dense. However, they do provide valuable insights into the limits of our methods when a strong lower bound on src(G) is not available—particularly for the bottom-up approach.

6. Conclusions and Future Work

In this paper we propose the first exact computational methods for strong rainbow connection in graphs as well as a novel lower bound on the strong rainbow connection numbers of general graphs. We demonstrate that the bound we provide, especially when combined with the graph diameter lower bound, is often equal to the strong rainbow connection number in sparse graphs. We illustrate this phenomenon and compare the effectiveness of our proposed method in computational experiments which consider several random graph models and real world social and infrastructure networks. The method we propose is an integer program, for which we provide several computational enhancements including a random heuristic and variable/constraint elimination strategies.

Several branches of future work remain. First, it would be desirable to find an integer program formulation for computing src(G) (or its variants) that contains fewer variables and/or constraints than the formulation (IP-1). Additionally, as observed in Section 5, the lower bound $\max(\operatorname{diam}(G), \omega'(G))$ often exactly equals src(G), in both instances generated by popular random graph models and real world networks commonly seen in the literature. As of yet, the only graphs which we have found with large $src(G) - \max(\operatorname{diam}(G), \omega'(G))$ are a set of complete bipartite graphs. It may be interesting to identify a set of graphs arising from other applications or random graph models in which $src(G) - \max(\operatorname{diam}(G), \omega'(G))$ is also large. In such graphs it is likely that the performance of the proposed bottom-up approach would be significantly degraded due to the lack of a strong initial lower bound.

Acknowledgments This work was supported by National Science Foundation grant number DMS-1720225. Additionally, D. Mildebrath was supported by the United States Department of Defense through the National Defense Science and Engineering Graduate Fellowship program. The authors would like to thank Zachary Kingston of Rice University for helpful comments and conversations.

REFERENCES

- P. Ananth and M. Nasre. New hardness results in rainbow connectivity. arXiv:1104.2074 [cs.CC], 2011.
- [2] E. Balas and M. W. Padberg. Set partitioning: A survey. SIAM Review, 18(4):710–760, 1976.
- [3] U. Benlic and J.-K. Hao. Breakout local search for maximum clique problems. Computers & Operations Research, 40(1):192–206, 2013.
- [4] J. A. Bondy and U. S. R. Murty. Graph Theory with Applications, volume 290. Macmillan London, 1976.
- [5] J. Cervantes-Ojeda, M. Gómez-Fuentes, D. González-Moreno, and M. Olsen. Rainbow connectivity using a rank genetic algorithm: Moore cages with girth six. *Journal of Applied Mathematics*, 2019, 2019.
- [6] S. Chakraborty, E. Fischer, A. Matsliah, and R. Yuster. Hardness and algorithms for rainbow connectivity. *Journal of Combinatorial Optimization*, 21:330–347, 2011.

- [7] L. S. Chandran, A. Das, D. Issac, and E. J. van Leeuwen. Algorithms and bounds for very strong rainbow coloring. In *Latin American Symposium on Theoretical Informatics*, pages 625–639. Springer, 2018.
- [8] G. Chartrand, G. L. Johns, K. A. McKeon, and P. Zhang. Rainbow connection in graphs. Mathematica Bohemica, 133(1):85–98, 2008.
- [9] G. Chartrand, G. L. Johns, K. A. McKeon, and P. Zhang. The rainbow connectivity of a graph. *Networks*, 54(2):75–81, 2009.
- [10] J. Culberson and F. Luo. Exploring the k-colorable landscape with iterated greedy. Cliques, coloring, and satisfiability: second DIMACS implementation challenge, 26:245–284, 1996.
- [11] X. C. Deng, K. N. Xiang, and B. Wu. Polynomial algorithm for sharp upper bound of rainbow connection number of maximal outerplanar graphs. *Applied Mathematics Letters*, 25(3):237– 244, 2012.
- [12] P. Erdős and A. Rényi. On the evolution of random graphs. Publications of the Mathematical Institute of the Hungarian Academy of Sciences, 5(1):17–60, 1960.
- [13] L. C. Freeman, S. C. Freeman, and A. G. Michaelson. On human social intelligence. Journal of Social and Biological Structures, 11(4):415–425, 1988.
- [14] D. R. Fulkerson. Blocking and anti-blocking pairs of polyhedra. Mathematical Programming, 1:168–194, 1971.
- [15] P. M. Gleiser and L. Danon. Community structure in jazz. Advances in Complex Systems, 6 (04):565–573, 2003.
- [16] Gurobi Optimization, LLC. Gurobi optimizer reference manual, 2020. URL http://www.gurobi.com.
- [17] A. Hagberg, P. Swart, and D. A. Chult. Exploring network structure, dynamics, and function using networkx. Technical report, Los Alamos National Lab.(LANL), Los Alamos, NM (United States), 2008.
- [18] M. Keranen and J. Lauri. Computing minimum rainbow and strong rainbow colorings of block graphs. Discrete Mathematics and Theoretical Computer Science, 20(1), 2018.
- [19] D. E. Knuth. The Stanford GraphBase: A platform for combinatorial computing. ACM Press New York, 1993.
- [20] M. Krivelevich and R. Yuster. The rainbow connection of a graph is (at most) reciprocal to its minimum degree. *Journal of Graph Theory*, 63(3):185–191, 2010.
- [21] J. Kunegis. Konect: The Koblenz network collection. In Proceedings of the 22nd International Conference on World Wide Web, pages 1343–1350, 2013.
- [22] S. Li, Y. Mao, and Y. Shi. The strong rainbow vertex-connection of graphs. arXiv:1201.1541 [math.CO], 2012.

- [23] X. Li, Y. Shi, and Y. Sun. Rainbow connection of graphs: A survey. Graphs and Combinatorics, 29:1–38, 2013.
- [24] D. Lusseau, K. Schneider, O. J. Boisseau, P. Haase, E. Slooten, and S. M. Dawson. The bottlenose dolphin community of Doubtful Sound features a large proportion of long-lasting associations. *Behavioral Ecology and Sociobiology*, 54(4):396–405, 2003.
- [25] G. L. Nemhauser and L. A. Wolsey. Integer and Combinatorial Optimization. Interscience Series in Discrete Mathematics and Optimization. Wiley, 1988.
- [26] M. E. J. Newman. Clustering and preferential attachment in growing networks. *Physical Review E*, 64(2):025102, 2001.
- [27] M. E. J. Newman. Finding community structure in networks using the eigenvectors of matrices. *Physical Review E*, 74(3):036104, 2006.
- [28] S. Niskanen and P. R. J. Östergård. Cliquer user's guide. *Helsinki University of Technology*, 2003.
- [29] B. Nogueira, R. G. S. Pinheiro, and A. Subramanian. A hybrid iterated local search heuristic for the maximum weight independent set problem. *Optimization Letters*, 12(3):567–583, 2018.
- [30] M. Nurek and R. Michalski. Combining machine learning and social network analysis to reveal the organizational structures. *Applied Sciences*, 10(5):1699, 2020.
- [31] M. W. Padberg. On the facial structure of set packing polyhedra. Mathematical Programming, 5:199–215, 1973.
- [32] M. G. Reed, P. F. Syverson, and D.M. Goldschlag. Anonymous connections and onion routing. IEEE Journal on Selected Areas in Communications, 16(4):482–494, 1998.
- [33] R. A. Rossi and N. K. Ahmed. The network data repository with interactive graph analytics and visualization. In AAAI, 2015. URL http://networkrepository.com.
- [34] M. A. Shulhany and A. N. M. Salman. The (strong) rainbow connection number of stellar graphs. In AIP Conference Proceedings, volume 1708, 2016.
- [35] S. Sy, G. H. Medika, and L. Yulianti. The rainbow connection number of fan and sun. Applied Mathematical Sciences, 7:3155–3160, 2013.
- [36] K. Uchizawa, T. Aoki, T. Ito, A. Suzuki, and X. Zhou. On the rainbow connectivity of graphs: Complexity and FPT algorithms. *Algorithmica*, 67:161–179, 2013.
- [37] O. Ugurlu and F. Nuriyeva. A new heuristic algorithm for rainbow vertex connection. In Theoretical and Applied Aspects of Cybernetics. Proceedings of the 2nd International Scientific Conference of Students and Young Scientists, page 101. Citeseer, 2012. ISBN 978-966-399-447-5.
- [38] A. Verma, A. Buchanan, and S. Butenko. Solving the maximum clique and vertex coloring problems on very large sparse networks. *INFORMS Journal on Computing*, 27(1):164–177, 2015.

- [39] D. J. Watts and S. H. Strogatz. Collective dynamics of "small-world" networks. Nature, 393 (6684):440–442, 1998.
- [40] Q. Wu, J.-K. Hao, and F. Glover. Multi-neighborhood tabu search for the maximum weight clique problem. Annals of Operations Research, 196(1):611–634, 2012.
- [41] W. W. Zachary. An information flow model for conflict and fission in small groups. Journal of Anthropological Research, 33(4):452–473, 1977.

Appendix: Valid Inequalities and Relation to Set Packing

In this appendix, we introduce a class of valid inequalities for the integer program (IP-1), based on the auxiliary graph H constructed in Section 3. In practice, these inequalities produce substantial computational benefits on only a small number of instances considered in the body of the paper. We include them here for completeness. We also prove a connection between the strong rainbow connection problem and set packing.

For any $U \subseteq V(H) = E(G)$ that is a clique in H and any color $k \in K$, it follows directly from Corollary 3 that

$$\sum_{e \in U} x_{ek} \le 1 \tag{1}$$

is valid for (IP-1). In this section, we prove that the inequalities (1) are facet-defining for a relaxation of the feasible region of (IP-1). Specifically, we replace the equality (IP-1b) with the inequality $\sum_{k \in K} x_{ek} \leq 1$, and we eliminate the linking constraint (IP-1e) (thereby uncoupling the x and y variables from the z variables), to obtain the following set:

$$X := \left\{ \begin{array}{l} x_{ek} \in \{0,1\} \ \forall \ e \in E(G), \ \forall \ k \in K \\ y_P \in \{0,1\} \ \forall \ P \in \mathcal{P} \end{array} \right. \left| \begin{array}{l} \sum_{k \in K} x_{ek} \le 1 \ \forall \ e \in E(G) \\ \sum_{k \in K} x_{ek} + (|P|-1)y_P \le |P| \ \forall \ P \in \mathcal{P}, \ \forall \ k \in K \\ \sum_{P \in \mathcal{P}_{uv}} y_P \ge 1 \ \forall \ u \neq v \in V(G) \end{array} \right\}.$$

Our main result is the following:

Theorem 8. For any $U \subseteq V(H) = E(G)$ that is a clique in H and any color $k \in K$, the inequality (1) is facet-defining for conv(X).

To prove Theorem 8, we first derive a set-packing polytope closely related to the feasible region of (IP-1), and prove that the inequalities (1) are facet-defining for the associated set-packing polytope. We now provide a very brief summary of the set-packing polytope and some of its properties—we direct the reader to [2] for a comprehensive review.

Given a matrix $A \in \{0,1\}^{m \times n}$ without a zero row, the set-packing polytope is the set $\operatorname{conv}\{x \in \{0,1\}^n : Ax \leq 1\}$, where $\mathbf{1} \in \mathbb{R}^m$ is the vector of all 1s. For any such 0-1 matrix A, define the associated graph G(A) with vertex set $V(G(A)) = \{v_1, \ldots, v_n\}$ corresponding to the columns of A. Two vertices $v_i, v_j \in V(G(A))$ are adjacent in G(A) if and only if the corresponding columns a_i and a_j of A are not orthogonal (i.e. $a_i^{\mathrm{T}}a_j \geq 1$). We will make use of the following result from [14, 31]:

Lemma 9. The inequality $\sum_{\{j:v_j \in L\}} x_j \leq 1$ is facet-defining for the set-packing polytope with matrix A if and only if $L \subseteq V(G(A))$ is a clique in the graph G(A).

In the sequel, we will require the concept of a path fixing. A set $\mathcal{F} \subseteq \mathcal{P}$ is a *path fixing of* G if $|\mathcal{F} \cap \mathcal{P}_{uv}| = 1$ for all $u \neq v \in V(G)$. Let \mathscr{F} denote the set of all path fixings of G.

Given an instance of (IP-1), and a path fixing $\mathcal{F} \in \mathscr{F}$, we define the associated set-packing polytope $S(\mathcal{F}) := \operatorname{conv}(X(\mathcal{F}))$ where

$$X(\mathcal{F}) := \left\{ x_{ek} \in \{0,1\} \ \forall \ e \in E(G), \ \forall \ k \in K \ \left| \begin{array}{c} \sum_{k \in K} x_{ek} \le 1 \ \forall \ e \in E(G) \\ \sum_{e \in E(P_{uv})} x_{ek} \le 1 \ \forall \ P_{uv} \in \mathcal{F}, \ \forall \ k \in K \end{array} \right\}.$$

By stacking the matrix variables $(x_{ek})_{e \in E(G), k \in K}$ columnwise, we can express the constraints of the set-packing polytope $S(\mathcal{F})$ in matrix form as $B_{\mathcal{F}}x \leq \mathbf{1}$ where

$$B_{\mathcal{F}} := \begin{bmatrix} I_m & I_m & \dots & I_m \\ A_{\mathcal{F}} & & & & \\ & A_{\mathcal{F}} & & & \\ & & \ddots & & \\ & & & & A_{\mathcal{F}} \end{bmatrix}.$$

Here, I_m is the $m \times m$ identity matrix, and $A_{\mathcal{F}}$ is the matrix whose rows correspond to the elements of \mathcal{F} (i.e. paths P_{uv} for $u \neq v \in V(G)$), and whose columns are edges of G. The entry of $A_{\mathcal{F}}$ corresponding to path P and edge e equals 1 if and only if edge e is contained in path P. We emphasize that each column of $B_{\mathcal{F}}$ is indexed by a pair $(e, k) \in E(G) \times K$. The graph $G(A_{\mathcal{F}})$ is closely related to the auxiliary graph H introduced in Section 3, as detailed by Proposition 10.

Proposition 10. $H = \bigcap_{\mathcal{F} \in \mathscr{F}} G(A_{\mathcal{F}}).$

Proof. Since V(H) = E(G), let the vertices of H be labeled e_1, \ldots, e_m . We assume without loss of generality that for any $\mathcal{F} \in \mathscr{F}$ the columns of $A_{\mathcal{F}}$ are ordered so that the column a_i corresponds to edge e_i in E(G) and that the vertices of $G(A_{\mathcal{F}})$ are also labeled e_1, \ldots, e_m so that e_i corresponds to column a_i for any in $e_i \in E(G(A_{\mathcal{F}}))$. Thus, H and $G(A_{\mathcal{F}})$ have the same set of vertex labels for any $\mathcal{F} \in \mathscr{F}$ and so $V(H) = V(\bigcap_{\mathcal{F} \in \mathscr{F}} G(A_{\mathcal{F}}))$. To show that in fact $H = \bigcap_{\mathcal{F} \in \mathscr{F}} G(A_{\mathcal{F}})$, we next show that $E(H) = E(\bigcap_{\mathcal{F} \in \mathscr{F}} G(A_{\mathcal{F}}))$ by inclusions.

To first prove $E(H) \subseteq E(\bigcap_{\mathcal{F} \in \mathscr{F}} G(A_{\mathcal{F}}))$, let $e_i e_j$ be an edge in E(H). By construction then, there must exist a pair of vertices $u \neq v \in V(G)$ such that $e_i, e_j \in E(G)$ both separate u and v in G. Fix some $\mathcal{F} \in \mathscr{F}$. Let k be the row of $A_{\mathcal{F}}$ corresponding to the (u, v)-path P_{uv} which is fixed in \mathcal{F} . Since e_i and e_j each separate u, v in G, both e_i and e_j must be in $E(P_{uv})$ and so elements $a_{k,i} = a_{k,j} = 1$ in $A_{\mathcal{F}}$. Since $a_i^T a_j \ge a_{k,i} a_{k,j} = 1$, we see that e_i and e_j are also adjacent in $G(A_{\mathcal{F}})$. Additionally, since \mathcal{F} was chosen arbitrarily in \mathscr{F} , e_i and e_j must be adjacent in $G(A_{\mathcal{F}})$ for every \mathcal{F} in \mathscr{F} . Thus, $e_i e_j$ is in $E(\bigcap_{\mathcal{F} \in \mathscr{F}} G(A_{\mathcal{F}}))$ so $E(H) \subseteq E(\bigcap_{\mathcal{F} \in \mathscr{F}} G(A_{\mathcal{F}}))$.

Next we show $E(H) \supseteq E(\bigcap_{\mathcal{F} \in \mathscr{F}} G(A_{\mathcal{F}}))$ by its contrapositive statement; that is, for any $e_i \neq e_j \in E(G)$ such that $e_i e_j \notin E(H)$, it must be that $e_i e_j \notin E(\bigcap_{\mathcal{F} \in \mathscr{F}} G(A_{\mathcal{F}}))$. Let $e_i \neq e_j \in E(G)$ such

that $e_i e_j \notin E(H)$. Since there does not exist a pair of vertices in G which are separated by both e_i and e_j in E(G), for each pair of vertices u, v there exists a path P_{uv} such that at most one of e_i, e_j are contained in $E(P_{uv})$. Let \mathcal{F} be a path fixing in \mathscr{F} composed entirely of these paths. Consider the k^{th} row of $A_{\mathcal{F}}$ and let P be the path in \mathcal{F} corresponding to that row. Since P was chosen so that E(P) does not contain both e_i, e_j , at least one of $a_{k,i}, a_{k,j}$ is 0. Since the index k was chosen arbitrarily within the $\binom{m}{2}$ rows of $A_{\mathcal{F}}$, this holds for each index k in $\{1, \ldots, \binom{m}{2}\}$. Thus $a_i^T a_j = \sum_{k=1}^{\binom{m}{2}} a_{k,i} a_{k,j} = 0$. Since there exists at least one $\mathcal{F} \in \mathscr{F}$ such that e_1, e_2 are not adjacent in $G(A_{\mathcal{F}})$ then, the edge $e_i e_j$ is not in $E(\bigcap_{\mathcal{F} \in \mathscr{F}} G(A_{\mathcal{F}}))$. Having now shown that both inclusions hold, we conclude that $E(H) = E(\bigcap_{\mathcal{F} \in \mathscr{F}} G(A_{\mathcal{F}}))$ and thus have shown that $H = \bigcap_{\mathcal{F} \in \mathscr{F}} G(A_{\mathcal{F}})$.

Proposition 11. For any path fixing $\mathcal{F} \in \mathscr{F}$, the inequalities (1) are facet-defining for $S(\mathcal{F})$.

Proof. By Lemma 9, it suffices to show that for any $U \subseteq V(H) = E(G)$ that is a clique in Hand $k \in K$, the set $U^k := \{(e,k) \in V(G(B_{\mathcal{F}})) : e \in U\}$ is a clique in $G(B_{\mathcal{F}})$. To that end, fix $(e_1,k), (e_2,k) \in U^k$ with $e_1 \neq e_2$. By Proposition 10, we have that $E(H) \subseteq E(G(A_{\mathcal{F}}))$ and thus $(e_1,e_2) \in E(G(A_{\mathcal{F}}))$. By inspecting the block structure of the matrix $B_{\mathcal{F}}$, we see that $(e_1,e_2) \in E(G(A_{\mathcal{F}}))$ implies $((e_1,k),(e_2,k)) \in E(G(B_{\mathcal{F}}))$, and thus U^k is a clique in $G(B_{\mathcal{F}})$.

Next, we use Proposition 11 to prove Theorem 8. We first prove that the convex hull of the relaxation X is full-dimensional. For brevity in the remainder of the section, we let E = E(G).

Proposition 12. dim $(\operatorname{conv}(X)) = m|K| + |\mathcal{P}|$, *i.e.*, conv(X) is full-dimensional.

Proof. We construct $m|K| + |\mathcal{P}| + 1$ points in X which are affinely independent. For $e \in E$ and $k \in K$, define a point with $x_{ek} = 1$, $x_{e'k'} = 0$ for all $(e', k') \in E \times K \setminus \{(e, k)\}$, and $y_P = 1$ for all $P \in \mathcal{P}$. For all $P \in \mathcal{P}$, define a point with $x_{ek} = 0$ for all $(e, k) \in E \times K$, $y_{P'} = 1$ for all $P' \in \mathcal{P} \setminus \{P\}$, and $y_P = 0$. Finally, define the single point with $x_{ek} = 0$ for all $(e, k) \in E \times K$ and $y_P = 1$ for all $P \in \mathcal{P}$. The resulting set of $m|K| + |\mathcal{P}| + 1$ points lie in X and are affinely independent.

Proof of Theorem 8. Fix a color $\hat{k} \in K$, a clique in U in H, and a path fixing $\mathcal{F} \in \mathscr{F}$. Because $\operatorname{conv}(X)$ is full-dimensional, it suffices to construct $m|K| + |\mathcal{P}|$ points in X which satisfy (1) for clique U and color \hat{k} with equality. We define these points in three sets:

- Set 1 (m|K| points): By Proposition 11, there exist m|K| points { $\hat{x}^{(e,k)} : e \in E, k \in K$ } in $X(\mathcal{F})$ which are affinely independent and satisfy (1) with equality. For each $e \in E$ and $k \in K$, define the point $z^{(e,k)} = (\hat{x}^{(e,k)}, \hat{y}^{(e,k)})$ where $\hat{y}_P^{(e,k)} \in \{0,1\}$ equals 1 if and only $P \in \mathcal{F}$. These m|K| points lie in X and satisfy (1) with equality.
- Set 2 ($|\mathcal{F}|$ points): Fix an edge $\hat{e} \in U$. For each path $P \in \mathcal{F}$ define the point $z^P = (\hat{x}^P, \hat{y}^P)$ where $\hat{x}^P_{ek} \in \{0, 1\}$ equals 1 if and only if $(e, k) = (\hat{e}, \hat{k})$, and

$$\hat{y}_{P'}^{P} = \begin{cases} 1, & P' \in \mathcal{F} \setminus \mathcal{P}_{uv} \text{ or } P' \in \mathcal{P}_{uv} \setminus \mathcal{F}, \\ 0, & \text{otherwise,} \end{cases}$$

where $u \neq v \in V(G)$ is the set of vertices such that $P \in \mathcal{P}_{uv}$. These $|\mathcal{F}|$ points lie in X and satisfy (1) with equality.

• Set 3 ($|\mathcal{P} \setminus \mathcal{F}|$ points): Fix an edge $\hat{e} \in U$. For each path $P \in \mathcal{P} \setminus \mathcal{F}$, define the point $z^P = (\hat{x}^P, \hat{y}^P)$ where $\hat{x}^P_{ek} \in \{0, 1\}$ equals 1 if and only if $(e, k) = (\hat{e}, \hat{k})$, and

$$\hat{y}_{P'}^{P} = \begin{cases} 1, & P' \in \mathcal{F} \text{ or } P = P', \\ 0, & \text{otherwise.} \end{cases}$$

The $m|K| + |\mathcal{P}|$ points $z^{(e,k)}$ for $(e,k) \in E \times K$ and z^P for $P \in \mathcal{P}$ all lie in X, and satisfy (1) with equality. We conclude the proof by demonstrating that they are affinely independent. With the points in set 1 we associate the multipliers $\mu^{(e,k)}$ for $e \in E$ and $k \in K$. With the points in sets 2 and 3 we associate the multipliers λ^P for $P \in \mathcal{P}$. Suppose that

$$\sum_{e \in E} \sum_{k \in K} \mu^{(e,k)} z^{(e,k)} + \sum_{P \in \mathcal{P}} \lambda^P z^P = 0 \quad \text{and} \quad \sum_{e \in E} \sum_{k \in K} \mu^{(e,k)} + \sum_{P \in \mathcal{P}} \lambda^P = 0. \tag{(\star)}$$

These conditions are equivalent to the linear system

$$\sum_{e \in E} \sum_{k \in K} \mu^{(e,k)} \hat{x}_{\hat{e},\hat{k}}^{(e,k)} + \sum_{P \in \mathcal{P}} \lambda^P = 0$$
(2a)

$$\sum_{e \in E} \sum_{k \in K} \mu^{(e,k)} \hat{x}_{e',k'}^{(e,k)} = 0 \qquad \forall \ (e',k') \in E \times K \setminus \{(\hat{e},\hat{k})\}$$
(2b)

$$\sum_{e \in E} \sum_{k \in K} \mu^{(e,k)} + \sum_{P \in \mathcal{P}} \lambda^P = \lambda^{P'} \qquad \forall P' \in \mathcal{F}$$
(2c)

$$\lambda^{P} + \lambda^{P'} = 0 \qquad \forall \ u \neq v \in V(G), P \in \mathcal{F}, P' \in \mathcal{P}_{uv} \setminus \{P\}$$
(2d)

$$\sum_{e \in E} \sum_{k \in K} \mu^{(e,k)} + \sum_{P \in \mathcal{P}} \lambda^P = 0$$
(2e)

Combining (2c) and (2e), we see immediately that $\lambda^P = 0$ for all $P \in \mathcal{F}$. Plugging this into (2d), we see that $\lambda^P = 0$ for all $P \in \mathcal{P} \setminus \mathcal{F}$, and thus $\lambda^P = 0$ for all $P \in \mathcal{P}$. Hence the system (2) reduces to

$$\sum_{e \in E} \sum_{k \in K} \mu^{(e,k)} \hat{x}^{(e,k)} = 0 \quad \text{and} \quad \sum_{e \in E} \sum_{k \in K} \mu^{(e,k)} = 0.$$

Because the points $\{\hat{x}^{(e,k)}\}_{e \in E, k \in K}$ are affinely independent, it follows that $\mu^{(e,k)} = 0$ for all $e \in E$, $k \in K$. We have shown that (\star) implies $\mu = 0$ and $\lambda = 0$. We conclude that the points in sets 1, 2 and 3 are affinely independent.