Non-uniform Sampled Motion Planning for Continuous-time STL

Guang Yang¹, Calin Belta² and Roberto Tron²

Abstract—This paper presents an offline motion planner for linear cyber-physical systems that satisfy a continuous-time Signal Temporal Logic (STL) specification, in which controls are applied in a Zeroth-order Hold (ZOH) manner. The motion planning problem is formulated as a Mixed-integer Program (MIP) with nonuniform control updates. We develop a novel method to obtain bounds of Control Barrier Functions (CBF) and linear predicates to render both spatial and temporal requirements. The theoretical results are validated in numerical examples.

I. INTRODUCTION

A. Motivation

The autonomous applications that involve cyber-physical systems have gained significant popularity in recent years, such as a self-driving car, perform search-and-rescue with aerial drones, and assistant robots for home or medical applications. Within these applications, motion planning is a crucial component to ensure the assigned tasks can be executed correctly and safely. There are two significant challenges to perform motion planning on these systems: First, the physical systems exist in a world in continuous time, but has to be controlled and sampled discretely with digital computers. Second, the applications often involve complex mission specifications that include temporal and spatial constraints. For example, a search and rescue mission with a drone could have the following mission specification: the drone has to eventually visit regions with deadlines, while always avoiding unsafe areas. Besides, it has to maintain its velocity within the desired range. In summary, both spatial and temporal constraints could appear in complex missions that involve autonomous systems. In this paper, we attempt to address these challenges by creating a safe and efficient motion planner.

B. Problem Overview

We consider a trajectory planning problem for a continuoustime linear system with non-uniform samplings and control updates. In this paper, a motion planning problem for a continuous-time linear system is considered. The objective is to steer a system trajectory to satisfy a continuous-time STL by formulating and solving a Mixed-integer Program (MIP).

C. Approach Overview and Contribution

In our proposed method, we formulate a MIP with constraints obtained from a Signal Temporal Logic (STL) specification in such a way that continuous-time satisfaction is guaranteed with discrete Zeroth-order Hold (ZOH) control updates. The linear STL predicates are encoded via their robustness functions into sets of linear constraints, guaranteeing satisfaction on a finite discrete set of time instants. The temporal operators, such as Always (**G**) and Eventually (**F**), can be interpret as *set invariance* and *finite time reachability*, respectively. To render *set invariance*, we use CBFs to derive constraints that guarantee the state trajectory stays within a set that is defined by the predicate for a fixed time interval. To achieve *finite time reachability*, we use the lower bound of a predicate that guarantees the state trajectory reaches the desired set in a finite time. The major contributions are listed as follows:

- We propose a novel encoding method for Eventually operator (F) in the STL by using lower bounds for predicates in time.
- We introduce a heuristic method to determine control update and sampling instants.

D. Related Work

Temporal Logic (TL)-based control has been widely used in the context of persistent surveillance [1], traffic control [2] and distributed sensing [3]. While originating from the field of formal methods [4], TLs are now used to describe specifications for a variety of system behaviors, as attested by the proliferation of many different specialized languages (such as Linear Temporal Logic[5], Computation Tree Logic[6] and Time Window Temporal Logic [7]). For applications that require the definition of real values with bounded time constraints, Signal Temporal Logic (STL) [8] and Metric Temporal Logic (MTL) [9] have been introduced.

The notion of STL robustness over real-valued signals [10], also known as space robustness, provides a quantitative semantics of how well a signal satisfies a given STL formula. There are other ways to measure STL robustness, such as average based robustness [11] that use arithmetic geometric mean to account for the frequency of satisfactions of a given STL. In this paper, we only consider space robustness as a measure of satisfaction. In discrete-time, it is possible to encode the robustness function of a formula into the constraints of a Mixed Integer Program (MIP), thus allowing for relatively efficient control synthesis [12], [13], [14]. The major drawback of this type of approach is that it is limited to the discrete-time setting for verifying the satisfaction of each predicate (since all time instants need to be represented with variables in the MIP); if the same paradigm is applied to the discretization of continuous-time systems, it does not guarantee the satisfaction of the formula in between two sampled time steps. Moreover, on the one hand, practical systems evolve in continuous time, and time intervals in the specification can also involve arbitrary (application-driven) continuous-time intervals. On the other

¹Guang Yang is with Division of Systems Engineering at Boston University, Boston, MA 02215 USA. Email: gyang101@bu.edu

²Roberto Tron,²Calin Belta are with the Department of Mechanical Engineering at Boston University, Boston, MA 02215 USA. Email: tron@bu.edu, cbelta@bu.edu

hand, there is usually a limitation on the control and actuation rates that can be achieved, and the control updates cannot be generally assumed to coincide with the time intervals in the specification.

Control Barrier Functions (CBFs, first introduced in [15]), are related to Control Lyapunov Functions (CLF), but instead of stability, they guarantee that the trajectories of a system remain in a pre-defined forward invariant set. CBFs have been extended to Exponential CBFs [16] and High Order CBF (HOCBF) [17] for systems with a relative degree higher than one. CBFs have been applied to adaptive cruise control [18], swarm manipulation [19], heterogeneous multi-robot manipulation [20], and bipedal robotic walking [21]. A typical CBF formulation involves a continuous-time system and results in a Quadratic Program (QP) that needs to be solved at every control update. For real-world systems with discretetime updates, the computed controls are applied in a Zero Order Hold (ZOH) manner, but special care needs to be taken in order to ensure that the CBF constraints hold true in between the two control updates [22],[23].

There exist some work [24] that combines TLs with CBFs using continuous dynamics in which the formulation predicates are guaranteed to be satisfied only at discrete times. A similar approach can be seen in [25], where a Model Predictive Control (MPC) approach is introduced to satisfy spatial and temporal constraints. Both works do not guarantee continuous-time satisfaction. We addressed the issue of rendering set invariance with Always (G) operator under discrete control inputs in [26]. To the best of our knowledge, there have been no attempts to address the Eventually (F) operator in continuous time.

II. PROBLEM STATEMENT

Problem 1: Given a linear system (1) with initial state $x_0 \in X \subseteq \mathbb{R}^n$ and a continuous-time STL formula φ with horizon t_f , synthesize a sequence of discrete control inputs $u[t_k], k = 1, ..., N$, that minimizes a cost function J(u) over the horizon, while the trajectory satisfies the formula φ .

III. PRELIMINARIES

A. Notation

We use \mathbb{Z} and \mathbb{R}^n to denote the set of integers and the *n*dimensional real space, respectively. A function $f : \mathbb{R}^n \mapsto \mathbb{R}^m$ is called *Lipschitz continuous* on \mathbb{R}^n if there exists a positive real constant $L \in \mathbb{R}^+$, such that $||f(y) - f(x)|| \leq L||y - x||, \forall x, y \in \mathbb{R}^n$. Given a continuously differentiable function $h : \mathbb{R} \mapsto \mathbb{R}$, we use \dot{h} to denote first order time derivative and $h^{(r)}$ to denote its *r*-th order derivative with respect to time *t*. A continuous function $\alpha : [-b, a) \mapsto [-\infty, \infty)$, for some a > 0, b > 0, is called a class *K* if α is strictly increasing, and $\alpha(0) = 0$.

B. System Dynamics

Consider a continuous-time linear system:

$$\dot{x}(t) = Ax(t) + Bu,\tag{1}$$

where system matrices are $A \in \mathbb{R}^{n \times n}$, $B \in \mathbb{R}^{n \times m}$, while $x \in \mathbb{R}^n$ and $u \in \mathbb{R}^m$ represent the state and control inputs.

We assume that we are only able to update the control inputs only at regular discrete sampling instants. We denote t_k as the k-th sampling time instant, and the time interval between control updates as $\tau = t_{k+1} - t_k$, $k = \{1, 2, ...\}$. For $t \in$ $[t_k, t_{k+1})$, we implement the Zeroth-order Hold control which holds a control signal at t_k constantly until t_{k+1} . For each update interval, the dynamics (1) can be exactly integrated as

$$x(t) = e^{A(t-t_k)} x[t_k] + \int_{t_k}^{t_{k+1}} e^{A(t-s)} \mathrm{d}s Bu[t_k], \quad (2)$$

for $t_k \leq t < t_{k+1}$. Let $V^{-1}QV$ be the Jordan decomposition of A, where V an invertible matrix, and Q a block-diagonal matrix containing κ Jordan blocks. We denote s(i) and λ_i the size and eigenvalue associated with *i*-th Jordan block, respectively, $i \in \{1, \ldots, \kappa\}$. With this decomposition, we can rewrite (2) as:

$$x(t) = e^{A(t-t_k)} x[t_k]$$

$$+ e^{A(t-t_k)} V \int_{t_k}^{t_{k+1}} e^{-Qs} \mathrm{d}s V^{-1} Bu[t_k].$$
(3)

C. Higher Order Control Barrier Function

We define an invariant set using time-varying function h: $\mathbb{R}^n \times [t_0, \infty) \mapsto \mathbb{R}$ that is r_h^{th} order differentiable in the form

$$\Psi_{0}(x,t) = h(x,t),$$

$$\Psi_{1}(x,t) = \dot{\Psi}_{0}(x,t) + \alpha_{1}(\Psi_{0}(x,t)),$$

$$\dots$$

$$\Psi_{r_{b}}(x,t) = \dot{\Psi}_{r_{b}-1} + \alpha_{r_{b}}(\Psi_{r_{b}-1}(x,t)).$$
(4)

To ensure the state trajectory remain within the set, we denote a series of sets with functions Ψ_i as

$$\mathfrak{C}_{0} = \{ x \in \mathbb{R}^{n} | \Psi_{0}(x) \geq 0 \},$$

$$\mathfrak{C}_{1} = \{ x \in \mathbb{R}^{n} | \Psi_{1}(x) \geq 0 \},$$

$$\ldots$$

$$\mathfrak{C}_{r_{b}} = \{ x \in \mathbb{R}^{n} | \Psi_{r_{b}}(x) \geq 0 \}.$$
(5)

Definition 1: [17] Given the functions defined in (4) and safety sets (5), the r_b^{th} order differentiable function h : $\mathbb{R}^n \times [t_0, \infty) \mapsto \mathbb{R}$ is a Higher Order Control Barrier Function (HOCBF) for system (1) if there exists class K functions $\alpha_1, \ldots, \alpha_{r_b}$ such that

$$\Psi_{r_b}(x(t),t) \ge 0 \tag{6}$$

for all $(x,t) \in \mathfrak{C}_0 \cap \cdots \cap \mathfrak{C}_{r_b} \times [t_0,\infty)$. The system is forward invariant.

Remark 1: In this paper, we use Exponential Control Barrier Function (ECBF) [16], which is a special case of the HOCBF [17].

D. Signal Temporal Logic

The syntax of STL is recursively defined as:

$$\varphi := \top |\mu| \neg \varphi |\varphi_1 \land \varphi_2| \varphi_1 \lor \varphi_2 |\mathbf{F}_{[a,b]} \varphi |\mathbf{G}_{[a,b]} \varphi |\varphi_1 \mathcal{U}_{[a,b]} \varphi_2$$

,where \top is the Boolean constant *true*, and μ is a predicate. We consider predicates μ_i of the form

$$\mu := h(x) \ge 0,$$

where h is a linear function over the states of (1). The *Eventually* temporal operator $\mathbf{F}_{[a,b]}\varphi$ specifies that φ holds true at some time step between [a,b]. The *Always* operator $\mathbf{G}_{[a,b]}\varphi$ states that φ must holds true $\forall t \in [a,b]$. To state that a signal y satisfies a specification (formula) φ at time t we use the notation $x(t) \models \varphi$. The STL semantics is the defined as follows:

$$\begin{aligned} (x,t) &\models \mu \Leftrightarrow h(x) \ge 0\\ (x,t) &\models \neg \mu \Leftrightarrow \neg ((x,t) \models \mu)\\ (x,t) &\models \mu_1 \land \mu_2 \Leftrightarrow (x,t) \models \mu_1 \land (x,t) \models \mu_2\\ (x,t) &\models \mathbf{F}_{[a,b]}\mu \Leftrightarrow \exists t' \in [t+a,t+b]s.t.(x,t') \models \mu \quad (7)\\ (x,t) &\models \mathbf{G}_{[a,b]}\mu \Leftrightarrow \neg \mathbf{F}_{[a,b]}(\neg \mu)\\ (x,t) &\models \varphi_1 \mathcal{U}_{[a,b]}\varphi_2 \Leftrightarrow \exists t' \in [t+a,t+b]\\ s.t.(x,t') &\models \varphi_2 \land \forall t'' \in [t,t'], (x,t'') \models \varphi_1. \end{aligned}$$

All STL temporal operators have bounded time intervals in continuous time. The *horizon* of an STL formula is the minumum time needed to decide its satisfaction.

E. Mixed Integer Formulation for STL

In this section, we review the binary encoding of STL robustness using mixed-integer constraints proposed in [14]. This encoding is based on the big-M method, where a sufficiently large number M is introduced to enforce logical constraints. For the *i*-th predicate μ_i and the corresponding binary variable $z_{\mu_i}[t_k] \in \{0, 1\}$, we use the constraints

$$h_i(x(t_k)) \le M z_\mu[t_k], \quad -h_i(x(t_k)) \le M(1 - z_\mu[t_k]),$$

to establish the relation

$$h_i(x(t_k)) \ge 0 \iff z_\mu[t_k] = 1$$

at time t_k .

For an STL formula φ with horizon N, we denote $z_{\varphi}[t_k] \in \{0, 1\}$, with $(x, t) \models \varphi \iff z_{\varphi}[t] = 1$. We also denote $z_{\varphi_i}[t]^k \in \{0, 1\}$ for the *i*-th subformula which is recursively defined based on the STL semantics (III-D).

Given an STL formula φ , we can recursively encode the rest of the logical operators by using the binary variables of subformula and predicates as shown in Table I (we dropped the k for simplicity in the table).

IV. METHOD

This section contains the main theoretical and algorithmic contributions of this paper. We introduce the notion of CBF lower bound and predicate lower bound for Always operator (**G**) and Eventually operator (**F**), respectively. We first present the CBF formulation in section IV-B. In section IV-C, we demonstrate how to obtain the lower bound of a given linear CBF constraint using mixed-integer encoding. In section IV-D, we show how certain STL formulas can be encoded as CBF constraints. In IV-E, we introduce the notation of predicate lower bound in continuous time. Finally, the MIP based motion planner is formally defined in section IV-G.

A. Predicate Sets

To ensure our planned trajectory satisfies the continuoustime property, we encode each linear predicate as a predicate set. Let us define a predicate set C

$$C = \{ x \in \mathbb{R}^n | h(x) \ge 0 \},\tag{8}$$

and use ∂C and Int(C) to denote the boundary and the interior of C. In this paper, we consider affine predicate as a smooth function in the form

$$h(x) = \nu^T x + \gamma, \tag{9}$$

where $\nu \in \mathbb{R}^n$ and $\gamma \in \mathbb{R}$. We define the Lie derivative of a smooth function h(x(t)) along the dynamics (1) as $\pounds_{Ax}h(x) := \frac{\partial h(x(t))}{\partial x(t)}Ax(t), \ \pounds_Bh(x) := \frac{\partial h(x(t))}{\partial x(t)}B$. The relative degree $r_b \ge 1$ is defined as the smallest natural number such that $\pounds_B \pounds_{Ax}^{r_b-1}h(x)u \ne 0$. The time derivatives of h can then be expressed as

$$h^{(r_b)}(x) = \pounds_{Ax}^{r_b} h(x) + \pounds_B \pounds_{Ax}^{r_b - 1} h(x) u.$$
(10)

Given the linear system (1) and the time derivative (10), we can obtain

$$h^{(r_b)}(x) = \nu^T(A)^{r_b} x + \nu^T(A)^{r_b - 1} B u, \qquad (11)$$

where $(A)^{r_b}$ is the r_b -th power of A.

	Definition	Encoding Rule
Λ	$z_{\varphi}[t] = \wedge_{i=1}^{p} z_{\psi_{i}}[t]$	$z_{\varphi}[t] \le z_{\psi_i}[t], z_{\varphi}[t] \ge 1 - p + \sum_{i=1}^p z_{\psi_i}[t]$
V	$z_{\varphi}^t = \vee_{i=1}^p z_{\psi_i}[t]$	$z_{arphi}[t] \geq z_{\psi_i}[t], z_{arphi}[t] \leq \sum\limits_{i=1}^p z_{\psi_i}[t]$
	$z_{\varphi}[t] = \neg z_{\psi}[t]$	$z_{arphi}[t] = 1 - z_{\psi}[t]$
F	$\varphi = \mathbf{F}_{[a,b]} \psi$	$z_{\varphi}[t] = \bigvee_{\tau=t+a}^{t+b} z_{\psi_i}^{\tau}$
G	$\varphi = \mathbf{G}_{[a,b]} \psi$	$z_{arphi}[t] = \bigwedge_{ au=t+a}^{t+b} z_{\psi_i}^{ au}$
U	$\varphi = \psi_1 \mathcal{U}_{[a,b]} \psi_2$	$\mathbf{G}_{[0,a]}\psi_1\wedge \mathbf{F}_{[a,b]}\psi_2\wedge \mathbf{F}_{[a,a]}\psi_1\mathcal{U}\psi_2$



B. CBFs for Linear Constraints

From the closed form solution for the dynamical system and predicate (9), we can write the CBF constraint (6) at the k-th update instant as

$$\zeta_{k}(t) = \sigma + \sum_{i=1}^{\kappa} \sum_{j=0}^{s(i)-1} c_{k,i,j}^{(x)T} x[t_{k}] e^{\lambda_{i} t} t^{j} + c_{k,i,j}^{(u)T} u[t_{k}] e^{\lambda_{i} t} t^{j}$$
$$\zeta_{k}(t) \ge 0, \forall t \in [t_{k}, t_{k+1}].$$
(12)

where $c_{k,i,j}^{(x)} \in \mathbb{R}^n$, $c_{k,i,j}^{(u)} \in \mathbb{R}^n$, and $\sigma \in \mathbb{R}$ are constants obtained by solving the matrix exponentials in (3) and carrying out the subsequent matrix-vector calculations.

From a computational standpoint, the main difficulty in enforcing (12) is the fact that inequality needs to hold on an entire interval of τ . An equivalent constraint could be obtained by taking the minimum of $\zeta(t)$ over the same interval, and then enforcing the inequality on this minimum. However, analytically computing such a minimum is not trivial. To sidestep this difficulty, we decompose the sum in (12) into the following terms:

$$\begin{aligned} \zeta_{k,i,j}^{(x)}(t) &= c_{k,i,j}^{(x)T} x[t_k] e^{\lambda_i t} t^j, \\ \zeta_{k,i,j}^{(u)}(t) &= c_{k,i,j}^{(u)T} u[t_k] e^{\lambda_i t} t^j, \\ i &= 1, \dots, \kappa, \\ j &= 0, \dots, s(i) - 1, \end{aligned}$$
(13)

and we introduce a set of slack variables $\beta_{ij}^{(x)}$, $\beta_{ij}^{(x)}$, $i = 1, \ldots, \kappa, j = 0, \ldots, s(i) - 1$ such that

$$\sum_{i=1}^{\kappa} \sum_{j=0}^{s(i)-1} \beta_{k,i,j}^{(x)} + \beta_{k,i,j}^{(u)} = \sigma.$$
(14)

We then substitute (12) with the following inequalities:

$$\zeta_{k,i,j}^{(x)}(t) + \beta_{k,i,j}^{(x)} \ge 0,$$

$$\zeta_{k,i,j}^{(u)}(t) + \beta_{k,i,j}^{(u)} \ge 0,$$

$$i = 1, \dots, \kappa,$$

$$j = 0, \dots, s(i) - 1, \forall t \in [t_k, t_{k+1}].$$
(15)

To simplify the notation, we will drop the subscript k for the remainder of this section. The transformation of the constraints is justified by the following proposition.

Proposition 1: There exist a set of $\{\beta_{i,j}^{(x)}, \beta_{i,j}^{(u)}\}$ such that (14) and (15) hold if and only if inequality (12) holds. See appendix A for a proof.

C. CBF Lower Bound for Set Invariance

As briefly anticipated in the previous section, the constraints in (15) need to hold for every time instant in a given interval, resulting in an infinite number of constraints. To include such constraints in the MIQP formulation, we need to drop the dependency on t while maintaining linearity in terms of xand u. We perform one additional transformation by defining new variables that capture lower bounds (over time) of the expressions in (15):

$$\zeta_{k,i,j,\min}^{(x)} = \min_{t \in [t_k, t_{k+1}]} \zeta_{k,i,j}^{(x)}(t), \quad (16)$$

$$\zeta_{k,i,j,\min}^{(u)} = \min_{t \in [t_k, t_{k+1}]} \zeta_{k,i,j}^{(u)}(t), \quad i \in \{1, \dots, \kappa\}, j \in \{0, \dots, s(i) - 1\}.$$

Then, (15) can be exactly replaced by

$$\begin{aligned} \zeta_{k,i,j,\min}^{(x)}(t) + \beta_{k,i,j}^{(x)} &\geq 0, \ \zeta_{k,i,j,\min}^{(u)}(t) + \beta_{k,i,j}^{(u)} &\geq 0, \\ & i \in \{1,\dots,\kappa\}, j \in \{0,\dots,s(i)-1\}. \end{aligned}$$
(17)

There is a finite number of such constraints, as they do not depend on continuous time anymore. We incorporate them into our MIP formulation in two steps.

The first step is to use the Big-*M* encoding method to remove all the terms that are either monotonically increasing or bounded below by zero, and so they cannot be active at the current solution. We define sets of binary variables $z_{k,i,j}^{(x)}, z_{k,i,j}^{(u)} \in \{0,1\}$ for each one of the inequalities in (17). We then associate desired values of $\zeta_{k,i,j}^{(x)}(t)$ or $\zeta_{k,i,j}^{(u)}(t)$ according to the following rules:

$$z_{k,i,j}^{(x)} = \begin{cases} 0, & c_{k,i,j}^{(x)T} x[t_k] \ge 0 \land \lambda_i \ge 0\\ 0, & c_{k,i,j}^{(x)T} x[t_k] \ge 0 \land \lambda_i \le 0 \land \sigma \ge 0\\ 1, & \text{otherwise} \end{cases}$$

$$z_{k,i,j}^{(u)} = \begin{cases} 0, & c_{k,i,j}^{(u)T} u[t_k] \ge 0 \land \lambda_i \ge 0\\ 0, & c_{k,i,j}^{(u)T} u[t_k] \ge 0 \land \lambda_i \le 0 \land \sigma \ge 0\\ 1, & \text{otherwise} \end{cases}$$

These rules are motivated by the fact that when $z_{k,i,j} = 0$, the corresponding inequality in (15) is automatically satisfied, and hence it can be ignored. The rules are transformed into mixed-integer linear constraints using the big-M method.

For example, if we want to enforce $c_{k,i,j}^{(x)T}x[t_k] \ge 0 \iff z_{k,i,j}^{(x)} = 0$ and $c_{k,i,j}^{(u)T}u[t_k] \ge 0 \iff z_{k,i,j}^{(u)} = 0$, the following mixed integer encodings are used:

$$\begin{split} c_{k,i,j}^{(x)T} x[t_k] &\leq M(1-z_{k,i,j}^{(x)}), \\ &- c_{k,i,j}^{(x)T} x[t_k] \leq M z_{k,i,j}^{(x)}, \\ c_{k,i,j}^{(u)T} u[t_k] &\leq M(1-z_{k,i,j}^{(u)}), \\ &- c_{k,i,j}^{(u)T} u[t_k] \leq M z_{k,i,j}^{(u)}, \end{split}$$

For $\lambda_i \ge 0 \iff z_{k,i,j}^{(x,u)} = 0$, we have the following

$$\lambda_i \le M(1 - z_{k,i,j}^{(x,u)}), \\ -\lambda_i \le M z_{k,i,j}^{(x,u)},$$

where M is a sufficiently large number.

For all terms such that $z_{k,i,j}^{(x,u)} = 1$, we need to ensure $\zeta_{k,\min}^{(x)}(x[t_k], \tau)$ and $\zeta_{k,\min}^{(u)}(u[t_k], \tau)$ are positive. Consider the

CBF lower bound (16), for $\forall t \in [t_k, t_{k+1}]$. The idea is that $\zeta_k(t)$ converges to a value monotonically when j = 0 (simple eigenvalue) and has a minimum stationary point when $j \ge 1$ (Jordan block of dimension greater than one). Thanks to their simple forms, however, we can compute such lower bounds analytically in different cases as follows:

Note that the minimum values $\zeta_{k,\min}$ are linear in the optimization variables $x[t_k]$, $u[t_k]$. Therefore, these lead to linear constraints in our optimization problem.

D. CBF Lower Bound for Always Operator

The forward invariance property from the CBF can be carried over to ensure STL satisfaction in continuous time. In short, we would like to enforce CBF constraints on all subformulae containing **G** (always) temporal operator, such that the continuous state trajectory satisfies the subformulae. More specifically, we first use the mixed-integer method from III-E to ensure the trajectory satisfies the formula at sampling instants t_k , k = 1, ..., N. Let us assume that we want to satisfy $\phi = \mathbf{G}_{[t_1,t_2]}h_1 \ge 0$ where $h_1 := x_2(t) - 3$. Based on the integer encoding method above, assuming the system starts at t = 0 and $z_{\phi}[t = 0] = 1$, we have

$$\begin{aligned} z_{\phi}[t] &\leq z_{h_1}[t_1], \\ z_{\phi}[t] &\leq z_{h_1}[t_2], \\ z_{\phi}[t] &\geq -1 + z_{h_1}[t_1] + z_{h_1}[t_2]. \end{aligned}$$

The formulation above ensures $z_{h_1}[t_1] = z_{h_1}[t_2] = 1$, which implies $x_2[t_1] \ge 3$ and $x_2[t_2] \ge 3$. However, we cannot draw a conclusion in between $[t_1, t_2]$.

To overcome this issue, we propose the following method: given a formula of the form $\varphi = G_{[a,b]}h(x) \ge 0$ for some affine predicate h(x), we can directly define the CBF constraint using the predicate. The idea is to ensure the state trajectory will stay within the set defined by predicate $h(x), \forall t \in [a, b]$.

E. Predicate Lower Bound for Finite Time Reachability

Let us recall the linear predicate h(x) and the corresponding set $C = \{x \in \mathbb{R}^n | h(x(t)) \ge 0\}$. Given a predicate with eventually operator i.e., $\mathbf{F}_{[t_k,t_f]}h(x) \ge 0$. Formally, given the system (1) and initial state $x(t_k) \notin C$, find a control u, such that there exists a t with $x(t) \in C, t_k \le t \le t_f$. To ensure finite time reachability, we denote a lower bound of h(x(t))with respect to time, such that

$$\underline{h}(t) \le h(x(t)), \forall t_k \le t \le t_f.$$
(18)

	-					
λ_i	j	$\zeta_{k,\min}^{(x)}(x[t_k], au)$	$\zeta_{k,\min}^{(u)}(u[t_k], au)$			
≥ 0	≥ 1	$\zeta_{k,i,j}^{(x)}(au)$	$\zeta_{k,i,j}^{(u)}(au)$			
> 0	= 0	$c_{k,i,j}^{(x)T}x[t_k] + \sigma + \beta_k^{(x)}$	$c_{k,i,j}^{(u)T}u[t_k] + \beta_k^{(u)}$			
< 0	≥ 1	$\zeta_{k,i,j}^{(x)}(-\frac{j}{\lambda_i})$	$\zeta_{k,i,j}^{(u)}(-\frac{j}{\lambda_i})$			
< 0	= 0	$c_{k,i,j}^{(x)T}x[t_k] + \sigma + \beta_k^{(x)}$	$c_{k,i,j}^{(u)T}u[t_k] + \beta_k^{(u)}$			
$\frac{\text{TABLE II}}{\text{CBF LOWER BOUND WITH } c_{k,i,j}^{(x)T} x[t_k] \leq 0, c_{k,i,j}^{(u)T} u[t_k] \leq 0$						

Note it is trivial to see the following implication: $\underline{h}(t) \ge 0 \implies h(x(t)) \ge 0, \forall t_k \le t \le t_f$. The main idea is to find the lower bound $\underline{h}(t)$ that linearly depends on decision variables x and u, such that we directly enforce $\underline{h}(t) \ge 0$ as a constraint in the mixed-integer program. In contrast to the CBF lower bounds, we take a less conservative approach for finding $\underline{h}(t)$ such that some positive contributing terms i.e., $c_{k,i,j}^{(x)T}x[t_k]e^{\lambda_i t}t^j, c_{k,i,j}^{(u)T}u[t_k]e^{\lambda_i t}t^j$ are not removed from the constraint.

1) Lipsthiz Constant Approach: Given the initial time t_k , we can obtain the lower bound $\underline{h}(t)$ using descent lemma [27]:

$$\underline{h}(t) = h(t_k) + (t - t_k)\dot{h}(t_k) - (t - t_k)^2 \frac{L}{2} \le h(t), \quad (19)$$

for $t \ge t_0$ and Lipshtiz constant $L := \max \ddot{h}$; see [27] for a proof.

Let us recall the linear predicate $h(t) = \nu^T x(t) + \gamma$. With an abuse of notation, we can further expand it into

$$h(t) = \sigma + \sum_{i=1}^{\kappa} \sum_{j=0}^{s(i)-1} (c_{k,i,j}^{(x)T} x[t_k] e^{\lambda_i t} t^j + c_{k,i,j}^{(u)T} u[t_k] e^{\lambda_i t} t^j),$$

which has the same form of the continuous-time CBF (12). However, the coefficients $c_{k,i,j}^{(x)}, c_{k,i,j}^{(u)}, \sigma$ are different since they depend on the predicate directly, instead of the CBF inequality constraint (6). For the simplicity of the notation, we denote $x_k := x[t_k], u_k := u[t_k]$. Assuming $\lambda_i = 0, \forall i$ and j = 0, 1, 2, we have

$$\begin{aligned} h(t) &= c_{k,2}^{(x)T} x_k t^2 + c_{k,2}^{(u)T} u_k t^2 + c_{k,1}^{(x)T} x_k t^1 + c_{k,1}^{(u)T} u_k t^2 \\ &+ c_{k,0}^{(x)T} x_k + c_{k,0}^{(u)T} u_k + \sigma \\ \dot{h}(t) &= c_{k,2}^{(x)T} x_k t + c_{k,2}^{(u)T} u_k t + c_{k,1}^{(x)T} x_k + c_{k,1}^{(u)T} u_k \\ \ddot{h}(t) &= c_{k,2}^{(x)T} x_k + c_{k,2}^{(u)T} u_k \end{aligned}$$

To find Lipshtiz constant, we could utilize state bound x_{max} and control bound u_{max} to obtain $L = \max \ddot{h} = c_{k,2}^{(x)T} x_{max} + c_{k,2}^{(u)T} u_{max}$. Note the <u>h</u>(t) is linearly dependent on both x and u, which we can later be used as a MIP constraint. For system with higher order, the rest of the terms $(\dot{h}(t), \ddot{h}(t))$ for (19) are expressed in appendix B.

Remark 2: The Lipshtiz constant approach assumes that there exists a state bound and a control bound for the system. In addition, a large x_{max} and u_{max} could introduce conservatism for <u>h(t)</u>.

2) Mixed-integer Approach: We introduce another approach to obtain the lower bound $\underline{h}(t)$, which removes the dependency of state and control bounds. The lower bounds can be obtained from the mixed-integer encoding, according to Table III. The proofs can be found in Appendix A.

F. Predicate Lower Bound for Eventually Operator

Similar to the approach from section IV-D, we can encode the lower bounds as parts of the MIP constraints. Given an STL specification $\phi = \mathbf{F}_{[a,b]}h(x(t)) \ge 0$ and predicate lower bound $\underline{h}(t)$, we have

$$\underline{h}(x(t_k)) \ge 0 \implies x(t) \models \phi, \forall k = 1, ..., N.$$
(20)

$c_{k,i,j}^{(x)T}x[t]$	$c_{k,i,j}^{(u)T}u[t_k]$	λ_i	j	Lower Bound
< 0	< 0	≥ 0	≥ 1	$\underline{h}_{k}^{(x)}(x[t_{k}]) = \frac{c_{k,i,j}^{(x)T}x[t_{k}]e^{\lambda\tau}\tau^{j}}{c_{k,i,j}x[t_{k}]e^{\lambda\tau}\tau^{j}}t$
				$\underline{\underline{h}}_{k}^{(u)}(u[t_{k}]) = \frac{\underline{c}_{k,i,j}^{(u)T} u[t_{k}] e^{\lambda \tau} \tau^{j}}{\tau} t$
< 0	< 0	≥ 0	= 0	$\frac{\underline{h}_{k}^{(x)}(x[t_{k}]) = \frac{c_{k,i,j}^{(x)T}x[t_{k}]e^{\lambda\tau}\tau^{j}}{c_{k,i,j}^{k}\tau^{j}}t + c_{k,i,j}^{(x)T}x[t_{k}]}$
				$\underline{h}_{k}^{(u)}(x[t_{k}]) = \frac{c_{k,i,j}^{(u)T} u[t_{k}] e^{\lambda \tau} \tau^{j}}{\tau} t + c_{k,i,j}^{(u)T} u[t_{k}]$
< 0	< 0	≤ 0	≥ 0	$h_{h}^{(x)}(x[t_{k}]) = c_{h,i,j}^{(x)T}t^{j} - \lambda c_{h,i,j}^{(x)T}x[t_{k}]t^{(j+1)} + \frac{\lambda^{2}}{2}c_{h,i,j}^{(x)T}x[t_{k}]t^{j+2}$
				$\underline{\underline{h}}_{k}^{(u)}(u[t_{k}]) = c_{k,i,j}^{(u)T} t^{j} - \lambda c_{k,i,j}^{(u)T} u[t_{k}] t^{(j+1)} + \frac{\lambda}{2}^{2} c_{k,i,j}^{(u)T} u[t_{k}] t^{j+2}$
> 0	> 0	≤ 0	≥ 0	$\underline{h}_{k}^{(x)}(x[t_{k}]) = c_{k,i,j}^{(x)T} x[t_{k}] \lambda t^{j+1} + c_{k,i,j}^{(x)T} x[t_{k}] t^{j}$
				$\underline{h}_{k}^{(u)}(u[t_{k}]) = c_{k,i,j}^{(u)T} u[t_{k}] \lambda t^{j+1} + c_{k,i,j}^{(u)T} u[t_{k}] t^{j}$
> 0	> 0	> 0	= 0	$h_{i}^{(x)}(x[t_{k}]) = c_{i}^{(x)T}\lambda(\lambda-1)x[t_{k}]t^{2} + c_{i}^{(x)T}x[t_{k}]t + c_{i}^{(x)T}x[t_{k}]$
				$\frac{h_{k,i,j}}{h_{k}} (u[t_{k}]) = c_{k,i,j}^{(u)T} \lambda(\lambda - 1)u[t_{k}]t^{2} + c_{k,i,j}^{(u)T} u[t_{k}]t + c_{k,i,j}^{(u)T} u[t_{k}]t + c_{k,i,j}^{(u)T} u[t_{k}]t + c_{k,i,j}^{(u)T} u[t_{k}]t = 0$
> 0	> 0	≥ 0	= 1	$\underline{h}_{k}^{(x)}(x[t_{k}]) = c_{k,i,j}^{(x)T} x[t_{k}] e^{\lambda t} t^{j}$
				$\underline{\underline{h}}_{k}^{(u)}(u[t_{k}]) = c_{k,i,j}^{(u)T} u[t_{k}] e^{\lambda t} t^{j}$
> 0	> 0	> 0	= 2	$\underline{h}_{k}^{(x)}(x[t_{k}],\tau) = c_{k,j}^{(x)T} \lambda j(j-1)x[t_{k}]t^{2}$
				$\underline{h}_{k}^{(u)}(u[t_{k}],\tau) = c_{k,i,j}^{(u)T} \lambda j(j-1)u[t_{k}]t^{2}$
•				TABLE III

PREDICATE LOWER BOUND

G. Optimization Problem

To solve Problem 1, we formulate the following MIP:

$$\min_{\mathbf{u},\mathbf{x}} \quad J(u[t])
s.t. \quad x[t_{k+1}] = A_k x[t_k] + B_k u[t_k],
\quad x(t) \models \varphi,
\quad z_{\varphi}, z_{k,i,j}^{(x)}, z_{k,i,j}^{(u)} \in \{0, 1\},
\quad u_l \le u_k \le u_u,
\quad k = 0, ..., N - 1
\quad t \in [0, t_f], i = [1, ..., \kappa], j = [1, ..., s(i)].$$
(21)

The N is the total number of controller updates and t_f is the horizon of the formula φ . The decision variables for the MIP are $x[t_k]$ and $u[t_k]$ that are evaluated active time instants t_{active} . The u_l and u_u are the lower bound and upper control bounds, respectively. To ensure $x(t) \models \varphi$, we enforce the mixed integer constraints that are defined in III-E and IV-C. A_k and B_k are defined using the discretization method in Section III-B. The cost function J(u[t]) can be selected either using quadratic cost i.e., $J(u[t]) = u[t]^T u[t]$ or L1 norm cost i.e., J(u[t]) = |u[t]|.

H. Nonuniform Control Updates

In this formulation, both the number of control updates Nand update time instants t_{active} need to be predetermined, which also effects the feasibility of 21. We propose an heuristic approach to determine these parameters. First, we initialize a minimum number of control update N_{min} based on the number of unique time instants based on time bounds from each predicates and decide the specific time instants, called active time instants,in which controls will be applied. For example, with $\varphi = \mathbf{F}_{[0,2.1]}x_1 \ge 2 \land \mathbf{G}_{[0,3.5]}x_2 \le 5$, we have N = 3 with active time bounds $\{0, 2.1\}$ for $\mathbf{F}_{[0,2.1]}x_1 \ge 2$ and time bounds $\{0, 3.5\}$ for $\mathbf{G}_{[0,3.5]}x_2 \le 5$. Therefore, we initialize active time instants $t_{active} = \{0, 2.1, 3.5\}$.

We add all the initial constraints into (21) and try to obtain a feasible solution. If the problem is not feasible, we perform bisection by adding additional update time instant in between all existing t_{active} and solve again, the process continues until we obtain the solution or reach a pre-defined maximum iterations.

Remark 3: We can promote sparsity of the output control sequence by using L1 norm cost function in (21), which reduces the required control updates in actual implementation.

Algorithm 1 Continuous STL Motion Planner				
Input: STL Formula φ				
Output: $\{x[t_k]\}, \{u[t_k]\}, k = 1,, N$,				
1: Initialize active instants t_{active} from φ				
2: Initialize control updates N				
3: Initialize MIP (21)				
4: for $N \leq N_{max}$ do				
5: Solve for MIP				
6: if MIP == feasible then				
7: return $\{x[t_k]\}, \{u[t_k]\}, k = 1,, N$				
8: end if				
9: $t_{active} = bisection(t_{active})$				
$10: \qquad N = 2N - 1$				
11: end for				

V. RESULTS

A. Example 1: Continuous-time Eventually Operator

In this example, we encode the \mathbf{F} operator with continuous predicate bound. Let us consider a one-dimensional double integrator system:

$$\begin{bmatrix} \dot{x}_1(t) \\ \dot{x}_2(t) \end{bmatrix} = \begin{bmatrix} 0 & 1 \\ 0 & 0 \end{bmatrix} \begin{bmatrix} x_1(t) \\ x_2(t) \end{bmatrix} + \begin{bmatrix} 0 \\ 1 \end{bmatrix} u,$$
(22)

where x_1 is the position and x_2 is the velocity. We would like the system to satisfy the following specification:

$$\varphi_1 := \mathbf{F}_{[0s,1.0s]}(x_1(t) \ge 3) \land \mathbf{F}_{[2.0s,4.5s]}(x_1(t) \le -2)$$

We can interpret φ_2 as a finite-time reachability problem with discrete control updates. The position has to be greater or equal to 3 in between time [0, 1.0] and less or equal to -2 in between time [2.0, 4.5]. The initial active time instants for this example are $t_{active} = \{0, 1.0, 2.0, 4.5\}$. The formulated problem is solved in 0.026s with a single iteration. The initial state $x_{(t_0)} = [0, 0]^T$ with a total horizon $t_f = 4.5$. We set the control bounds to be $[u_l, u_u] = [-10, 10]$. The result is shown in Figure 1.

Note, unlike discrete time **F**, where arbitrary number of active time instants have to be placed in time bounds [0, 1.0] and [2.0, 4.5], our continuous predicate bounds are only active at t = 0 and t = 2.0. The output trajectory $x_1(t)$ still satisfy predicates $\mathbf{F}_{[0s,1.0s]}(x_1(t) \ge 3)$ and $\mathbf{F}_{[2.0s,4.5s]}(x_1(t) \le -2)$. This approach greatly reduce the number of integers and constraints, without the need of specifying update instants.

B. Example 2: Continuous-time STL Motion Planning

In this example, we demonstrate STL motion planning with both continuous Eventually F and Always G encoding method. Consider a two-dimensional double-integrator system:

$$\begin{bmatrix} \dot{x}_1(t) \\ \dot{x}_2(t) \\ \dot{x}_3(t) \\ \dot{x}_4(t) \end{bmatrix} = \begin{bmatrix} 0 & 1 & 0 & 0 \\ 0 & 0 & 0 & 0 \\ 0 & 0 & 0 & 1 \\ 0 & 0 & 0 & 0 \end{bmatrix} \begin{bmatrix} x_1(t) \\ x_2(t) \\ x_3(t) \\ x_4(t) \end{bmatrix} + \begin{bmatrix} 0 & 0 \\ 1 & 0 \\ 0 & 0 \\ 0 & 1 \end{bmatrix} \begin{bmatrix} u_1 \\ u_2 \end{bmatrix}, \quad (23)$$

where x_1 , x_3 are positions and x_2 , x_4 are velocities. We would like to satisfy the following STL formula with horizon $t_f = 1s$:

$$\varphi_{2} := \mathbf{F}_{[0.1s, 0.6s]}(x_{1}(t) \leq -0.5 \wedge x_{3}(t) \geq 0.5) \wedge \mathbf{F}_{[0.7s, 1s]}(x_{1}(t) \geq 1 \wedge x_{3}(t) \geq 1) \wedge \mathbf{G}_{[0s, 1s]}(x_{1}(t) \geq 0 \vee x_{3}(t) \geq 0), t \in [0, t_{f}].$$

$$(24)$$

The initial state $x(t_0) = [1, 0, -0.5, 0]^T$ with CBF constants $[k_1, k_2] = [30, 30]$. We set the control bound as $[u_l, u_u] = [-40, 40]$ for both u_1 and u_2 . The MIP is solved in 0.06 seconds.

VI. CONCLUSIONS

In this paper, we proposed an optimization-motion planner under continuous-time STL. The motion planner automatically determines the appropriate sampling and control updates instants. The algorithm is validated in double integrator systems. For future works, we would like to implement MPC and perform experiments on quad-copters to simulate real-world scenarios.

APPENDIX

A. Proof for Proposition 1

Proof 1: To prove that (15) implies (12), we can simply sum all the inequalities in (15) over *i* and *j*, and then simplify the summation of the β 's using (14).

To prove that (12) implies (15), we first define the "excess" quantity

$$\delta = \sum_{i=1}^{\kappa} \sum_{j=0}^{s(i)-1} \left(\zeta_{i,j}^{(x)}(t) + \zeta_{i,j}^{(u)}(t) \right), \tag{25}$$

and then construct the β 's by splitting δ and σ evenly as follows:

$$\begin{split} \beta_{i,j}^{(x)} &= -\zeta_{i,j}^{(x)}(t) + \frac{\delta + \sigma}{2\sum_{i=1}^{n}(s(i) - 1)}, \\ \beta_{i,j}^{(u)} &= -\zeta_{i,j}^{(u)}(t) + \frac{\delta + \sigma}{2\sum_{i=1}^{n}(s(i) - 1)}. \\ &i \in \{1, \dots, \kappa\}, j \in \{0, \dots, s(i) - 1\}, \end{split}$$

We first verify that these β 's satisfy the summation constraint (14):

$$\sum_{i=1}^{\kappa} \sum_{j=0}^{s(i)-1} \beta_{i,j}^{(x)} + \beta_{i,j}^{(u)} = -\sum_{i=1}^{\kappa} \sum_{j=0}^{s(i)-1} (\zeta_{i,j}^{(x)}(t) + \zeta_{i,j}^{(u)}(t)) + 2\sum_{i=1}^{\kappa} \sum_{j=0}^{s(i)-1} \frac{\delta + \sigma}{2\sum_{i=1}^{\kappa} (s(i)-1)} = \sigma \quad (26)$$

To show that the constructed β 's also satisfy (15), first notice that by substituting (25) into (12), we have $\delta + \sigma \ge 0$; then we have

$$\zeta_{ij}^{(x)}(t) + \beta_{i,j}^{(x)} = \frac{\delta + \sigma}{2\sum_{i=1}^{n} (s(i) - 1)} \ge 0, \qquad (27)$$

for all i, j, and with an analogous expression for $\zeta_{ij}^{(u)}(t)$, $\beta_{i,j}^{(u)}$. This completes the proof.

B. Predicate Bound with Lipshtiz Approach

For the simplicity of the notation, we denote $x_k := x[t_k], u_k := u[t_k]$. The terms for (19) are expressed in the rest of the section. In the case where system has higher orders, and assuming $\lambda_i \ge 2, j \ge 2$, we have

$$\dot{h}(t_k) = \sum_{i=1}^{\kappa} \sum_{j=0}^{s(i)-1} c_{k,i,j}^{(x)T} \lambda_i x_k e^{(\lambda_i - 1)t} t^j + c_{k,i,j}^{(x)T} x_k e^{\lambda_i t} j t^{(j-1)} + c_{k,i,j}^{(u)T} u_k \lambda_i e^{(\lambda_i - 1)t} t^j + c_{k,i,j}^{(u)T} u_k e^{\lambda_i t} j t^{(j-1)},$$

$$\begin{split} \ddot{h}(t_k) &= \sum_{i=1}^{\kappa} \sum_{j=0}^{s(i)-1} c_{k,i,j}^{(x)T} \lambda_i (\lambda_i - 1) x_k e^{(\lambda_i - 2)t} t^j \\ &+ c_{k,i,j}^{(x)T} x_k \lambda_i e^{(\lambda_i - 1)t} j t^{(j-1)} + c_{k,i,j}^{(x)T} \lambda_i x_k e^{(\lambda_i - 1)t} j t^{(j-1)} \\ &+ c_{k,i,j}^{(x)T} x_k e^{\lambda_i t} j (j-1) t^{(j-2)} + c_{k,i,j}^{(u)T} \lambda_i (\lambda_i - 1) u_k e^{(\lambda_i - 2)t} t^j \\ &+ c_{k,i,j}^{(u)T} u_k \lambda_i e^{(\lambda_i - 1)t} j t^{(j-1)} + c_{k,i,j}^{(u)T} \lambda_i u_k e^{(\lambda_i - 1)t} j t^{(j-1)} \\ &+ c_{k,i,j}^{(u)T} u_k e^{\lambda_i t} j (j-1) t^{(j-2)} \end{split}$$

C. Proof for Predicate Lower Bounds

In this section, we only prove for predicate lower bound for a component that contains x_k . The same proof can be directly carried over for a component that has u_k .

carried over for a component that has u_k . Suppose $h(t) = c_{k,i,j}^{(x)T} x_k e^{\lambda t} t^j$, with $c_{k,i,j}^{(x)T} x_k \leq 0, \lambda \geq 0$ and $j \geq 1$, we can directly obtain the lower bound $\underline{h}(t) = \frac{c_{k,i,j}^{(x)T} x_k e^{\lambda \tau} \tau^j}{\tau} t$ for $t_0 \leq t \leq t_0 + \tau$ using Jenseng's inequality [28]. The same technique can be carried over for

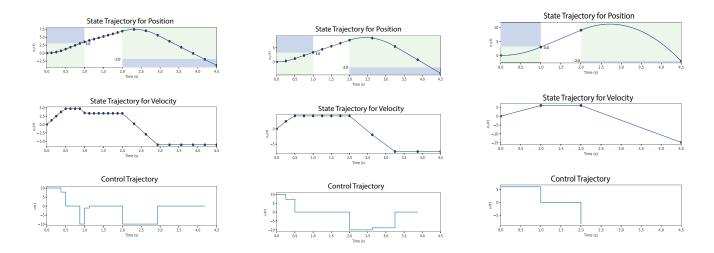


Fig. 1. Example 2: Discrete F (Left), Continuous F using Lipshtiz Constant (Center), Continuous F using mixed-integer encoding (Right)

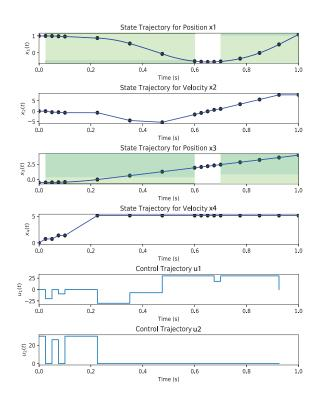


Fig. 2. Example 2: State trajectories over time

Proof 2: Without the loss of generality, we assume $\lambda = -1$ and $c_{k,i,j}^{(x)T} x_k = -1$, next we can expand out e^{-t} as

$$e^{-t} = 1 - t + \frac{1}{2}t^2 - \frac{1}{3!}t^3 + \dots$$

 $\leq 1 - t + \frac{1}{2}t^2$

given $h(t) = -e^{-t}t^j$, we have

$$h(t) = -(1 - t + \frac{1}{2}t^2 - \frac{1}{3!}t^3 + \dots)t^j$$

$$\geq -(1 - t + \frac{1}{2}t^2)t^j = \underline{h}(t)$$

In general, we have

$$h(t) \ge c_{k,i,j}^{(x)T} x_k t^j - \lambda c_{k,i,j}^{(x)T} x_k t^{(j+1)} + \frac{\lambda^2}{2} c_{k,i,j}^{(x)T} x_k t^{j+2}$$

= h(t).

For $c_{k,i,j}^{(x)T}x_k > 0$, $\lambda \leq 0$ and $j \geq 0$, the lower bound is $\underline{h}(t) = c_{k,i,j}^{(x)T}x_kt^j$. *Proof 3:* Given $c_{k,i,j}^{(x)T}x_k > 0$, $\lambda \leq 0$ and $j \geq 0$, we have

$$h(t) = c_{k,i,j}^{(x)T} x_k e^{\lambda t} t^j$$

= $c_{k,i,j}^{(x)T} x_k (1 + \lambda t + \frac{\lambda^2 t^2}{2} + \dots) t^j$
 $\geq c_{k,i,j}^{(x)T} x_k (1 + \lambda t) t^j = \underline{h}(t)$

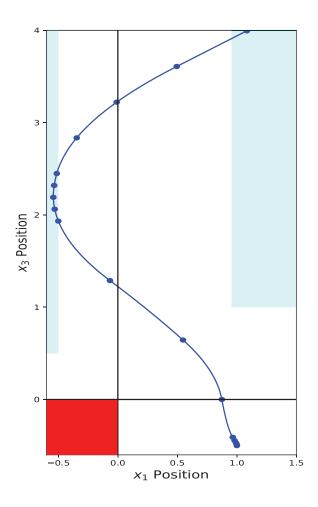


Fig. 3. Example 2: Workspace Trajectory

Proof 4: For $c_{k,i,j}^{(x)T} x_k \ge 0$, $\lambda \ge 0$ and j = 0, we have

$$h(t) = c_{k,i,j}^{(x)T} x_k e^{\lambda t}$$

= $c_{k,i,j}^{(x)T} x_k (1 + \lambda t + \frac{\lambda^2 t^2}{2} + \dots)$
 $\geq c_{k,i,j}^{(x)T} x_k (1 + \lambda t + \frac{\lambda^2 t^2}{2}) = \underline{h}(t)$

Proof 5: For $c_{k,i,j}^{(x)T}x_k \ge 0$, $\lambda \ge 0$ and j = 1, we take the time derivative

$$\dot{h}(t) = c_{k,i,j}^{(x)T} x_k e^{\lambda t} + c_{k,i,j}^{(x)T} x_k \lambda e^{\lambda t} t,$$

By taking the Taylor expansion at t_k , we have

$$h(t) \ge c_{k,i,j}^{(x)T} x_k e^{\lambda t_k} + (c_{k,i,j}^{(x)T} x_k e^{\lambda t_k} + c_{k,i,j}^{(x)T} x_k \lambda e^{\lambda t_k} t_k)t$$
$$= \underline{h}(t)$$

Assuming $t_k = 0$, we have

$$\underline{h}(t) = c_{k,i,j}^{(x)T} x_k t$$

The same method carries over for $c_{k,i,j}^{(x)T}x_k \ge 0$, $\lambda \ge 0$ and j = 2, assuming $t_k = 0$, we have $\underline{h}(t) = c_{k,i,j}^{(x)T}\lambda j(j-1)x_kt^2$.

REFERENCES

- K. Leahy, D. Zhou, C.-I. Vasile, K. Oikonomopoulos, M. Schwager, and C. Belta, "Persistent surveillance for unmanned aerial vehicles subject to charging and temporal logic constraints," *Autonomous Robots*, vol. 40, no. 8, pp. 1363–1378, 2016.
- [2] S. Sadraddini and C. Belta, "Model predictive control of urban traffic networks with temporal logic constraints," in 2016 American Control Conference (ACC). IEEE, 2016, pp. 881–881.
- [3] Z. Serlin, K. Leahy, R. Tronl, and C. Beita, "Distributed sensing subject to temporal logic constraints," in 2018 IEEE/RSJ International Conference on Intelligent Robots and Systems (IROS). IEEE, 2018, pp. 4862–4868.
- [4] C. Baier and J.-P. Katoen, *Principles of model checking*. MIT press, 2008.
- [5] A. Pnueli, "The temporal logic of programs," in 18th Annual Symposium on Foundations of Computer Science (sfcs 1977). IEEE, 1977, pp. 46– 57.
- [6] E. M. Clarke and E. A. Emerson, "Design and synthesis of synchronization skeletons using branching time temporal logic," in *Workshop* on Logic of Programs. Springer, 1981, pp. 52–71.
- "Time Vasile. D Aksaray, C Belta. [7] C.-I. and logic," Theoretical Science, window temporal Computer vol. 691, pp. 27 54, 2017. [Online]. Available: _ http://www.sciencedirect.com/science/article/pii/S0304397517305509
- [8] O. Maler and D. Nickovic, "Monitoring temporal properties of continuous signals," in *Formal Techniques, Modelling and Analysis of Timed* and Fault-Tolerant Systems. Springer, 2004, pp. 152–166.
- [9] R. Koymans, "Specifying real-time properties with metric temporal logic," *Real-time systems*, vol. 2, no. 4, pp. 255–299, 1990.
- [10] G. E. Fainekos and G. J. Pappas, "Robustness of temporal logic specifications for continuous-time signals," *Theoretical Computer Science*, vol. 410, no. 42, pp. 4262–4291, 2009.
- [11] N. Mehdipour, C.-I. Vasile, and C. Belta, "Arithmetic-geometric mean robustness for control from signal temporal logic specifications," in 2019 American Control Conference (ACC). IEEE, 2019, pp. 1690–1695.
- [12] V. Raman, A. Donzé, M. Maasoumy, R. M. Murray, A. Sangiovanni-Vincentelli, and S. A. Seshia, "Model predictive control with signal temporal logic specifications," in *53rd IEEE Conference on Decision* and Control. IEEE, 2014, pp. 81–87.
- [13] V. Raman, A. Donzé, D. Sadigh, R. M. Murray, and S. A. Seshia, "Reactive synthesis from signal temporal logic specifications," in *Proceedings* of the 18th international conference on hybrid systems: Computation and control. ACM, 2015, pp. 239–248.
- [14] S. Sadraddini and C. Belta, "Robust temporal logic model predictive control," in 2015 53rd Annual Allerton Conference on Communication, Control, and Computing (Allerton). IEEE, 2015, pp. 772–779.
- [15] P. Wieland and F. Allgöwer, "Constructive safety using control barrier functions," *IFAC Proceedings Volumes*, vol. 40, no. 12, pp. 462–467, 2007.
- [16] Q. Nguyen and K. Sreenath, "Exponential control barrier functions for enforcing high relative-degree safety-critical constraints," in *American Control Conference (ACC)*, 2016. IEEE, 2016, pp. 322–328.
- [17] W. Xiao and C. Belta, "Control barrier functions for systems with high relative degree," in *Proc. of 58th IEEE Conference on Decision and Control*, Nice, France, 2019, pp. 474–479.
- [18] A. D. Ames, J. W. Grizzle, and P. Tabuada, "Control barrier function based quadratic programs with application to adaptive cruise control," in *Decision and Control (CDC)*, 2014 IEEE 53rd Annual Conference on. IEEE, 2014, pp. 6271–6278.
- [19] U. Borrmann, L. Wang, A. D. Ames, and M. Egerstedt, "Control barrier certificates for safe swarm behavior," *IFAC-PapersOnLine*, vol. 48, no. 27, pp. 68–73, 2015.
- [20] L. Wang, A. Ames, and M. Egerstedt, "Safety barrier certificates for heterogeneous multi-robot systems," in 2016 American Control Conference (ACC). IEEE, 2016, pp. 5213–5218.
- [21] S.-C. Hsu, X. Xu, and A. D. Ames, "Control barrier function based quadratic programs with application to bipedal robotic walking," in *American Control Conference (ACC)*, 2015. IEEE, 2015, pp. 4542– 4548.

- [22] A. Ghaffari, I. Abel, D. Ricketts, S. Lerner, and M. Krstić, "Safety verification using barrier certificates with application to double integrator with input saturation and zero-order hold," in 2018 Annual American Control Conference (ACC). IEEE, 2018, pp. 4664–4669.
- [23] G. Yang, C. Belta, and R. Tron, "Self-triggered control for safety critical systems using control barrier functions," in 2019 American Control Conference (ACC), July 2019, pp. 4454–4459.
- [24] L. Lindemann and D. V. Dimarogonas, "Control barrier functions for signal temporal logic tasks," *IEEE control systems letters*, vol. 3, no. 1, pp. 96–101, 2019.
- [25] K. Garg and D. Panagou, "Control-lyapunov and control-barrier functions based quadratic program for spatio-temporal specifications," arXiv preprint arXiv:1903.06972, 2019.
- [26] G. Yang, R. Tron, and C. Belta, "Continuous-time signal temporal logic planning with control barrier function," arXiv preprint arXiv:1903.03860, 2019.
- [27] D. P. Bertsekas, *Nonlinear programming*. Athena scientific Belmont, 1999.
- [28] S. Boyd, S. P. Boyd, and L. Vandenberghe, *Convex optimization*. Cambridge university press, 2004.