# Leptogenesis in the minimal gauged $U(1)_{L_{\mu}-L_{\tau}}$ model and the sign of the cosmological baryon asymmetry

Kento Asai<sup>1</sup>, Koichi Hamaguchi<sup>1,2</sup>, Natsumi Nagata<sup>1</sup>, and Shih-Yen Tseng<sup>1</sup>

<sup>1</sup>Department of Physics, University of Tokyo, Tokyo 113–0033, Japan

<sup>2</sup>Kavli IPMU (WPI), UTIAS, The University of Tokyo, Kashiwa, Chiba 277–8583, Japan

#### Abstract

The minimal gauged  $U(1)_{L_{\mu}-L_{\tau}}$  model is a simple extension of the Standard Model and has a strong predictive power for the neutrino sector. In particular, the mass spectrum and couplings of heavy right-handed neutrinos are determined as functions of three neutrino Dirac Yukawa couplings, with which we can evaluate the baryon asymmetry of the Universe generated through their decay, *i.e.*, leptogenesis. In this letter, we study leptogenesis in the minimal gauged  $U(1)_{L_{\mu}-L_{\tau}}$  model. It turns out that the sign of the resultant baryon asymmetry for the case with the Dirac CP phase,  $\delta$ , larger than  $\pi$  is predicted to be opposite to that for  $\delta < \pi$ . In addition, if lepton asymmetry is dominantly produced by the decay of the lightest right-handed neutrino, then the correct sign of baryon asymmetry is obtained for  $\delta > \pi$ , which is favored by the current neutrino-oscillation experiments, whilst the wrong sign is obtained for  $\delta < \pi$ . We further investigate a non-thermal leptogenesis scenario where the U(1)<sub>L<sub>u</sub>-L<sub>t</sub></sub> breaking field plays the role of inflaton and decays into right-handed neutrinos, as a concrete example. It is found that this simple framework offers a successful inflation that is consistent with the CMB observation. We then show that the observed amount of baryon asymmetry can be reproduced in this scenario, with its sign predicted to be positive in most of the parameter space.

## 1 Introduction

The origin of the baryon asymmetry of the Universe is one of the fundamental puzzles in particle physics and cosmology. Leptogenesis [1] provides a simple and elegant explanation to this puzzle. In this scenario, heavy right-handed neutrinos are introduced and play a double role; they explain the small neutrino masses via the seesaw mechanism [2–5], while their CPviolating decay in the early Universe leads to a lepton asymmetry, which is then partially converted to a baryon asymmetry through the Standard Model sphaleron processes [6]. The resultant amount of baryon asymmetry depends on the structure of the neutrino sector, and a specific model for the neutrino sector could give a distinct prediction for baryon asymmetry.

In this letter, we study leptogenesis in the minimal gauged  $U(1)_{L_{\mu}-L_{\tau}}$  model [7–10], where a new U(1) gauge symmetry, called the  $U(1)_{L_{\mu}-L_{\tau}}$  gauge symmetry, is introduced to the Standard Model in addition to a scalar field that spontaneously breaks this gauge symmetry. Although this model is a simple extension of the Standard Model, it has rich phenomenological implications because of its strong predictive power for the neutrino sector [11–19]. In this model, the light neutrino mass matrix has the so-called two-zero minor structure [13–15, 17– 19], which allows us to determine the masses of light neutrinos,  $m_i$  (i = 1, 2, 3), as well as the three CP phases in the Pontecorvo-Maki-Nakagawa-Sakata (PMNS) mixing matrix [20–23] the Dirac phase  $\delta$  and the two Majorana phases  $\alpha_{2,3}$ —as functions of the neutrino mixing angles  $\theta_{ij}$  and the squared mass differences  $\Delta m_{ij}^2$  [17–19]. Moreover, the mass spectrum and couplings of heavy right-handed neutrinos are also determined as functions of three neutrino Dirac Yukawa couplings.

Because of this restrictive structure of the neutrino sector and the small number of free parameters, we can thoroughly study leptogenesis in this model. This is the aim of the present work. We find that there is a close relationship between the Dirac CP phase and the sign of baryon asymmetry predicted in this model, as pointed out in Ref. [17]. In particular, the sign of baryon asymmetry obtained for  $\delta > \pi$  is found to be opposite to that for  $\delta < \pi$ . As we will show, the Dirac CP phase favored by the current neutrino oscillation experiments,  $\delta \sim 220^{\circ}$ , naturally leads to the correct sign of baryon asymmetry in most cases.<sup>1</sup>

To see this feature with a concrete example, we investigate a non-thermal leptogenesis scenario where the  $U(1)_{L_{\mu}-L_{\tau}}$  breaking field is regarded as inflaton and it decays into righthanded neutrinos after inflation ends. These right-handed neutrinos are supposed to be out of thermal equilibrium, and their decay generates a lepton asymmetry non-thermally. It is found that this simple framework offers a successful inflation that is consistent with the CMB observation. We then show that the observed amount of baryon asymmetry can be reproduced and, in particular, its sign is predicted to be positive in a wide range of parameter space.

<sup>&</sup>lt;sup>1</sup>The sign of the baryon asymmetry of the Universe in leptogenesis has been discussed in Refs. [24–27].

## 2 Minimal gauged $U(1)_{L_{\mu}-L_{\tau}}$ model

Let us first briefly review the minimal gauged  $U(1)_{L_{\mu}-L_{\tau}}$  model [17–19, 28–30]. To successfully reproduce the neutrino mixing and be consistent with the constraints on the neutrino oscillation parameters, we introduce three heavy right-handed neutrinos and an  $SU(2)_L$  singlet field to the Standard Model, denoted by  $N_{\alpha}$  ( $\alpha = e, \mu, \tau$ ) and  $\sigma$ , respectively. The  $U(1)_{L_{\mu}-L_{\tau}}$  charges of the field content in this model are given by

$$\begin{cases} \mu_R, L_{\mu}, N_{\mu} : +1, \\ \tau_R, L_{\tau}, N_{\tau} : -1, \\ \sigma : +1, \\ \text{others} : 0, \end{cases}$$
(1)

where  $e_R, \mu_R, \tau_R$  are the right-handed charged leptons, and  $L_{\alpha}$  ( $\alpha = e, \mu, \tau$ ) are the lefthanded lepton doublets. The scalar field  $\sigma$  spontaneously breaks the U(1)<sub>L<sub>µ</sub>-L<sub>τ</sub></sub> gauge symmetry when it develops a vacuum expectation value (VEV). With these fields, the most general renormalizable interaction terms in the neutrino sector are given by

$$\mathcal{L}_{N} = -\lambda_{e} N_{e}^{c} (L_{e} \cdot H) - \lambda_{\mu} N_{\mu}^{c} (L_{\mu} \cdot H) - \lambda_{\tau} N_{\tau}^{c} (L_{\tau} \cdot H) - \frac{1}{2} M_{ee} N_{e}^{c} N_{e}^{c} - M_{\mu\tau} N_{\mu}^{c} N_{\tau}^{c} - \frac{1}{2} \sum_{\alpha,\beta=e,\mu} h_{\alpha\beta} \sigma N_{\alpha}^{c} N_{\beta}^{c} - \frac{1}{2} \sum_{\alpha,\beta=e,\tau} h_{\alpha\beta} \sigma^{*} N_{\alpha}^{c} N_{\beta}^{c} + \text{h.c.} , \quad (2)$$

where the dots between L and H indicate the contraction of the  $SU(2)_L$  indices, and  $h_{\alpha\beta}$  $(\alpha, \beta = e, \mu, \tau)$  is a symmetric matrix with  $h_{e\mu} = h_{\mu e}$ ,  $h_{e\tau} = h_{\tau e}$ , and all other elements being zero. After the Higgs field H and the scalar field  $\sigma$  acquire VEVs,  $\langle H \rangle \simeq 174 \,\text{GeV}$ and  $\langle \sigma \rangle$ , respectively, these Lagrangian terms lead to a diagonal Dirac neutrino mass matrix and a Majorana mass matrix with a special structure of two zero components:

$$\mathcal{M}_D = \begin{pmatrix} \lambda_e & 0 & 0 \\ 0 & \lambda_\mu & 0 \\ 0 & 0 & \lambda_\tau \end{pmatrix} \langle H \rangle , \qquad \mathcal{M}_R = \begin{pmatrix} M_{ee} & h_{e\mu} \langle \sigma \rangle & h_{e\tau} \langle \sigma \rangle \\ h_{e\mu} \langle \sigma \rangle & 0 & M_{\mu\tau} \\ h_{e\tau} \langle \sigma \rangle & M_{\mu\tau} & 0 \end{pmatrix} .$$
(3)

We can take  $\lambda_{\alpha}$  ( $\alpha = e, \mu, \tau$ ) and  $\langle \sigma \rangle$  to be real and positive via field redefinitions without loss of generality. The light neutrino mass matrix is then given by the seesaw formula [2–5],  $\mathcal{M}_{\nu} = -\mathcal{M}_D \mathcal{M}_R^{-1} \mathcal{M}_D^T$ , and since it is a complex symmetric matrix, it can be diagonalized with a unitary matrix as  $U^T \mathcal{M}_{\nu} U = \text{diag}(m_1, m_2, m_3)$ , where the unitary matrix U is the PMNS mixing matrix and is parametrized as

$$U = \begin{pmatrix} c_{12}c_{13} & s_{12}c_{13} & s_{13}e^{-i\delta} \\ -s_{12}c_{23} - c_{12}s_{23}s_{13}e^{i\delta} & c_{12}c_{23} - s_{12}s_{23}s_{13}e^{i\delta} & s_{23}c_{13} \\ s_{12}s_{23} - c_{12}c_{23}s_{13}e^{i\delta} & -c_{12}s_{23} - s_{12}c_{23}s_{13}e^{i\delta} & c_{23}c_{13} \end{pmatrix} \begin{pmatrix} 1 \\ e^{i\frac{\alpha_2}{2}} \\ & e^{i\frac{\alpha_3}{2}} \end{pmatrix} , \quad (4)$$

where  $c_{ij} \equiv \cos \theta_{ij}$  and  $s_{ij} \equiv \sin \theta_{ij}$  with the mixing angles  $\theta_{ij} \in [0, \pi/2]$ , and the Dirac CP phase  $\delta \in [0, 2\pi]$ , and the order  $m_1 < m_2$  is chosen without loss of generality. We

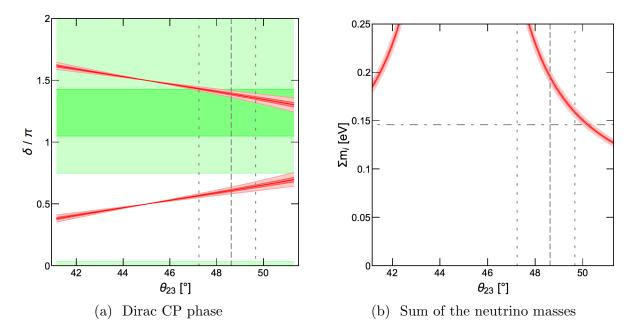


Figure 1: The Dirac CP phase  $\delta$  and the sum of the neutrino masses  $\sum_i m_i$  as a function of  $\theta_{23}$ .  $\theta_{23}$  is varied in the  $3\sigma$  range, and the  $1\sigma$  range is in between the vertical dotted lines, with the vertical dashed line showing the central value. The dark (light) red bands show the uncertainty coming from the  $1\sigma$  ( $3\sigma$ ) errors in the parameters  $\theta_{12}$ ,  $\theta_{13}$ ,  $\Delta m_{21}^2$ , and  $\Delta m_{31}^2$ . The dark (light) horizontal green band in Fig. (a) is the  $1\sigma$  ( $3\sigma$ ) favored region of  $\delta$ . The horizontal dot-dashed line in Fig. (b) is the present limit given by Ref. [34]:  $\sum_i m_i < 0.146 \text{ eV}$  (normal ordering, 95% C.L.).

follow the convention of the Particle Data Group [31], where  $0 < \Delta m_{21}^2 \ll |\Delta m_{31}^2|$  with  $\Delta m_{ij}^2 = m_i^2 - m_j^2$ .

In the minimal gauged  $U(1)_{L_{\mu}-L_{\tau}}$  model, because of the two-zero matrix structure in Eq. (3), the light neutrino mass matrix is subject to the two-zero minor conditions [32, 33]:  $[\mathcal{M}_{\nu}^{-1}]_{\mu\mu} = [\mathcal{M}_{\nu}^{-1}]_{\tau\tau} = 0.^2$  These two complex equations impose four constraints on the parameters. As a result, among the nine degrees of freedom in the light neutrino sector, the lightest neutrino mass  $m_0$  and the three CP phases  $\delta$ ,  $\alpha_2$  and  $\alpha_3$  are uniquely determined as functions of the other five parameters,  $\theta_{ij}$  and  $\Delta m_{ij}^2$ , which are observables in neutrino oscillation experiments [17]:

$$m_0 = m_0(\theta_{ij}, \Delta m_{ij}^2) , \ \delta = \delta(\theta_{ij}, \Delta m_{ij}^2) , \ \alpha_{2,3} = \alpha_{2,3}(\theta_{ij}, \Delta m_{ij}^2) .$$
 (5)

As shown in Ref. [17], the case for inverted hierarchy does not work, and hence we concentrate on the case of the normal hierarchy in the following analysis.

In Fig. 1, we show the Dirac CP phase  $\delta$  and the sum of the light neutrino masses  $\sum_{i} m_{i}$  as a function of  $\theta_{23}$ . Fig. 1a shows the Dirac CP phase, where the dark (light) red bands

<sup>&</sup>lt;sup>2</sup>This two-zero minor structure of  $\mathcal{M}_{\nu}$  is stable against the renormalization group effect, as shown in Ref. [17].

show the uncertainty coming from the other parameters,  $1\sigma$  ( $3\sigma$ ) errors in the parameters  $\theta_{12}$ ,  $\theta_{13}$ ,  $\Delta m_{21}^2$ , and  $\Delta m_{31}^2$ , adopted from the NuFIT 4.1 global analysis of neutrino oscillation measurements [35, 36]. Note that there are two solutions for Dirac CP phase,  $\delta$  and  $2\pi - \delta$ . Currently,  $\delta > \pi$  is favored experimentally; in particular, the latest result given by the T2K Collaboration sets the  $3\sigma$  confidence interval for  $\delta$  as  $[0.915\pi - 1.99\pi]$  for the normal-ordering case [37]. The prediction of the sum of the light neutrino masses is shown in Fig. 1b, together with the cosmological constraint for the normal ordering case,  $\sum_i m_i < 0.146 \text{ eV}$  (95% C.L.) [34].<sup>3</sup> As can be seen in this figure, the model is driven into a corner [18], but the region around  $\theta_{23} \sim 50^{\circ}$  is still marginally viable.

In the numerical analysis performed in the subsequent sections, as a benchmark point, we adopt the following values of the neutrino oscillation parameters for the normal ordering case:

$$\sin^2 \theta_{12} = 0.310, \quad \sin^2 \theta_{23} = 0.604, \quad \sin^2 \theta_{13} = 0.0224, \\ \Delta m_{21}^2 = 7.39 \times 10^{-5} \,\mathrm{eV}^2, \quad \Delta m_{31}^2 = 2.53 \times 10^{-3} \,\mathrm{eV}^2, \tag{6}$$

where we use the central values of  $\theta_{12}$ ,  $\theta_{13}$ , and  $\Delta m_{ij}^2$  obtained in the NuFIT 4.1 global analysis of neutrino oscillation measurements [35, 36], while for  $\theta_{23}$  we set  $\theta_{23} = 51^{\circ}$  in order to evade the cosmological constraint on the sum of light neutrino masses. At this benchmark point, the other neutrino parameters are predicted to be  $m_1 = m_0 \simeq 3.45 \times 10^{-2} \text{ eV}$ ,  $\delta \simeq 236^{\circ}$ , and  $(\alpha_1, \alpha_2) \simeq (-123^{\circ}, 84.3^{\circ})$ , where between the two-fold degenerate solutions of  $\delta$  we have chosen the one with  $\delta > \pi$ . Another interesting observable is the effective Majorana mass  $\langle m_{\beta\beta} \rangle$ , which is defined by

$$\langle m_{\beta\beta} \rangle \equiv \left| \sum_{i} U_{ei}^2 m_i \right| = \left| c_{12}^2 c_{13}^2 m_1 + s_{12}^2 c_{13}^2 e^{i\alpha_2} m_2 + s_{13}^2 e^{i(\alpha_3 - 2\delta)} m_3 \right| .$$
 (7)

The neutrinoless double-beta decay rate is proportional to  $\langle m_{\beta\beta} \rangle^2$ . For the above benchmark point, we obtain  $\langle m_{\beta\beta} \rangle = 0.021$  eV. This is well below the current constraint given by the KamLAND-Zen experiment,  $\langle m_{\beta\beta} \rangle < 0.061$ –0.165 eV [40], where the uncertainty of this upper bound is due to the error in the nuclear matrix element of <sup>136</sup>Xe. Future experiments are expected to be sensitive to  $\langle m_{\beta\beta} \rangle = \mathcal{O}(0.01)$  eV [41, 42] and thus potentially able to test this prediction.

## 3 Asymmetry parameter of the right-handed neutrino decay

Next, we discuss the CP-violating decay of heavy right-handed neutrinos in our model. As seen above, the effective light neutrino mass matrix is subject to the two-zero minor conditions, *i.e.*, the inverse of the matrix,  $\mathcal{M}_{\nu}^{-1}$ , contains two zeros among its nine components.

<sup>&</sup>lt;sup>3</sup>The analysis in Ref. [34] takes account of the neutrino mass-squared splittings, which results in a more conservative bound than that set by the Planck experiment,  $\sum_{i} m_i < 0.12 \text{ eV} (95\% \text{ C.L.})$  [38], obtained on the assumption of degenerate neutrino masses. See also Ref. [39], where a similar conclusion is drawn with a more relaxed bound:  $\sum_{i} m_i < 0.16 \text{ eV} (95\% \text{ C.L.})$ .

These two conditional equations force four free parameters to be dependent on the others, whose values are fixed in the following analysis as in Eq. (6). Still, there are several coupling constants undetermined in the Lagrangian in Eq. (2). It is then convenient to take  $\lambda_{\alpha}$  as input parameters; with this choice, all the entries in  $\mathcal{M}_D$  and  $\mathcal{M}_R$  are uniquely determined in terms of  $\lambda_{\alpha}$  and the neutrino oscillation parameters. By diagonalizing the mass matrix of the right-handed neutrinos, the Lagrangian (2) can be rewritten as

$$\Delta \mathcal{L} = -\hat{\lambda}_{i\alpha}\hat{N}_i^c(L_\alpha \cdot H) - \frac{1}{2}M_i\hat{N}_i^c\hat{N}_i^c + \text{h.c.} , \qquad (8)$$

where

$$\mathcal{M}_R = \Omega^* \operatorname{diag}(M_1, M_2, M_3) \Omega^{\dagger} , \qquad (9)$$

$$\hat{N}_i^c = \sum_{\alpha} \Omega_{\alpha i}^* N_{\alpha}^c , \qquad (10)$$

$$\hat{\lambda}_{i\alpha} = \Omega_{\alpha i} \lambda_{\alpha} \text{ (not summed)}, \qquad (11)$$

where  $\Omega$  is a unitary matrix and  $M_i$  (i = 1, 2, 3) are the mass eigenvalues of  $\mathcal{M}_R$ . These quantities are, again, uniquely determined in terms of  $\lambda_{\alpha}$ , for a given set of the neutrino oscillation parameters.

In leptogenesis, the final baryon asymmetry depends on the asymmetry parameters of the decay of right-handed neutrinos:<sup>4</sup>

$$\epsilon_i = \frac{\Gamma(\hat{N}_i \to LH) - \Gamma(\hat{N}_i \to \bar{L}H^*)}{\Gamma(\hat{N}_i \to LH) + \Gamma(\hat{N}_i \to \bar{L}H^*)} .$$
(12)

At the leading order, it is computed as [43-45]

$$\epsilon_i = \frac{1}{8\pi} \frac{1}{\left(\hat{\lambda}\hat{\lambda}^{\dagger}\right)_{ii}} \sum_{j \neq i} \operatorname{Im}\left\{\left(\hat{\lambda}\hat{\lambda}^{\dagger}\right)_{ij}^2\right\} f\left(\frac{M_j^2}{M_i^2}\right) \,, \tag{13}$$

$$f(x) = \sqrt{x} \left[ 1 - (1+x) \ln\left(\frac{1+x}{x}\right) + \frac{1}{1-x} \right] \,. \tag{14}$$

The significance of the effect of each asymmetry parameter on the resultant lepton asymmetry highly depends on the leptogenesis scenarios. In the thermal leptogenesis, for instance, the decay of the lightest right-handed neutrino tends to give the dominant contribution to the lepton asymmetry, since the asymmetry generated by the heavier right-handed neutrinos are washed out—in this case, the final baryon asymmetry,  $n_B$ , is essentially proportional to  $\epsilon_1$ . In the case discussed in the next section, we will consider the decay of all three right-handed neutrinos.

<sup>&</sup>lt;sup>4</sup> In the following analysis, we assume that the mass of the  $U(1)_{L_{\mu}-L_{\tau}}$  gauge boson, Z', is sufficiently large so that the decay modes that contain Z' in the final state, such as  $\hat{N}_i \to \hat{N}_j Z'$  and  $\hat{N}_i \to \nu_j Z'$ , are kinematically forbidden.

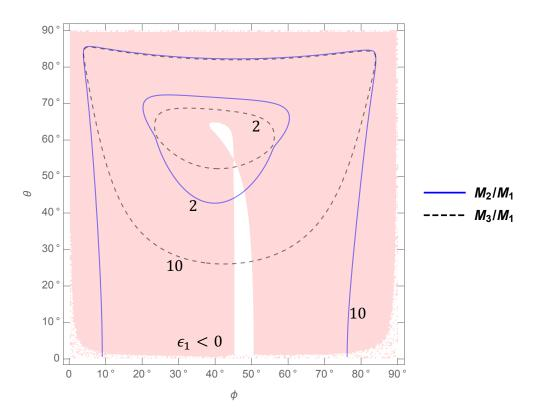


Figure 2: The sign of the asymmetry parameter for the lightest right-handed neutrino,  $\epsilon_1$ , in the  $\phi$ - $\theta$  plane for  $\delta > \pi$ . The shaded region corresponds to a negative value of  $\epsilon_1$ . For  $\delta < \pi$ , the sign of  $\epsilon_1$  is flipped. The blue solid and gray dashed contour lines show the ratios of the right-handed neutrino masses,  $M_2/M_1$  and  $M_3/M_1$ , respectively.

In the present scenario, the sign of  $\epsilon_i$ , and thus that of the resultant baryon asymmetry as well, for the case of  $\delta > \pi$  turns out to be opposite to that for  $\delta < \pi$  [17]. As can easily be seen from the analytical expressions for the Majorana CP phases  $\alpha_{2,3}$  given in Ref. [17], the transformation  $\delta \to 2\pi - \delta$  leads to  $U \to U^*$ , which then results in  $\mathcal{M}_{\nu} \to \mathcal{M}_{\nu}^*$ ,  $\mathcal{M}_R \to \mathcal{M}_R^*$ ,  $\Omega \to \Omega^*$ ,  $\hat{\lambda} \to \hat{\lambda}^*$ , and thus  $\epsilon_i \to -\epsilon_i$ . In order to obtain the correct sign (positive) for baryon asymmetry in leptogenesis, the generated lepton asymmetry  $n_L$  must be negative, because the sphaleron processes predict  $n_B/n_L < 0$  [46]. This, in particular, indicates that  $\epsilon_1$  should be negative when the decay of the lightest right-handed neutrino predominantly generates lepton asymmetry.

To see the predicted sign of  $\epsilon_1$  in our scenario, in Fig. 2, we show the sign of the asymmetry parameter for the lightest right-handed neutrino,  $\epsilon_1$ . In visualizing this, we parametrize the coupling constants  $\lambda_{\alpha}$  as

$$(\lambda_e, \lambda_\mu, \lambda_\tau) = \lambda \left( \cos \theta, \sin \theta \cos \phi, \sin \theta \sin \phi \right) , \tag{15}$$

with  $0 \le \theta, \phi \le \pi/2$ , and show sgn( $\epsilon_1$ ) in the  $\phi$ - $\theta$  plane. Here, we take  $\delta > \pi$ , as favored by the neutrino oscillation data [35, 36]. We see that the desirable sign,  $\epsilon_1 < 0$ , is obtained in almost all the parameter region, except in the the small crack around  $\phi = 45^{\circ}$ . Notice that, as discussed above, the sign of  $\epsilon_1$  is flipped under the transformation  $\delta \to -\delta + 2\pi$ . This has interesting implications for our model; the experimentally favored Dirac CP phase,  $\delta > \pi$ , generically leads to the correct sign of baryon asymmetry, whilst the experimentally disfavored one,  $\delta < \pi$ , yields the wrong sign.<sup>5</sup>

We also show in Fig. 2 the ratios of the right-handed neutrino masses,  $M_2/M_1$  and  $M_3/M_1$ , in the blue solid and gray dashed contour lines, respectively. It is found that this model predicts a moderately degenerate mass spectrum for right-handed neutrinos, except near the edge of the plane.

As can be seen from Eq. (14), the asymmetry parameters  $\epsilon_i$  are proportional to  $\lambda^2$ . We have also checked that the magnitude of the asymmetry parameter  $\epsilon_1$  is predicted to be  $|\epsilon_1|/\lambda^2 \leq \mathcal{O}(10^{-4})$  in the typical parameter region in Fig. 2, and thus the observed baryon asymmetry can be reproduced for a sufficiently large  $\lambda$ . A more detailed analysis for the thermal leptogenesis in the present scenario is beyond the scope of this letter and will be given elsewhere. In the next section, instead, we study the non-thermal leptogenesis for a minimal inflation scenario in our model.

## 4 Inflation and non-thermal leptogenesis in the minimal gauged $U(1)_{L_{\mu}-L_{\tau}}$ model

#### 4.1 Inflation model

Now we investigate the non-thermal leptogenesis that proceeds through the inflaton decay into right-handed neutrinos [48–55] in the minimal gauged  $U(1)_{L_{\mu}-L_{\tau}}$  model. We identify the  $U(1)_{L_{\mu}-L_{\tau}}$  breaking field  $\sigma$  as the inflaton field and assume the following form of the Lagrangian terms for this field [56] (see also Refs. [57–60]):

$$\mathcal{L}_{\sigma} = \frac{|D_{\mu}\sigma|^2}{(1-|\sigma|^2/\Lambda^2)^2} - \kappa(|\sigma|^2 - \langle\sigma\rangle^2)^2 , \qquad (16)$$

where  $\Lambda$  is a parameter with mass dimension one, taken such that  $\Lambda > \langle \sigma \rangle$ . By using a  $U(1)_{L_{\mu}-L_{\tau}}$  gauge transformation, we can always take the direction of the field excursion to be real; in this basis,  $\varphi \equiv \sqrt{2} \text{Re}(\sigma)$  plays the role of the inflaton. The pole of the kinetic term guarantees that the effective potential becomes very flat at large field values [61, 62]. The inflaton field is canonically normalized with a change of variable,

$$\frac{\varphi}{\sqrt{2}\Lambda} \equiv \tanh\left(\frac{\widetilde{\varphi}}{\sqrt{2}\Lambda}\right) , \qquad (17)$$

<sup>&</sup>lt;sup>5</sup>Note that the sign of  $\epsilon_1$  obtained here is opposite to that found in Ref. [17]. This difference is attributed to the different choices of the input parameters, especially  $\theta_{23}$ ; in Ref. [17], the value of  $\theta_{23}$  was taken from the global fit performed in Ref. [47], which was in the first octant—the preferred value of  $\theta_{23}$  has moved to the second octant since then, as found in Refs. [35, 36], and this change results in a sign flip in  $\epsilon_1$ .

which leads to

$$\mathcal{L}_{\sigma} = \frac{1}{2} \left( \partial_{\mu} \widetilde{\varphi} \right)^2 - V(\widetilde{\varphi}) , \qquad (18)$$

with

$$V(\tilde{\varphi}) = \kappa \Lambda^4 \left[ \tanh^2 \left( \frac{\tilde{\varphi}}{\sqrt{2}\Lambda} \right) - \left( \frac{\langle \sigma \rangle}{\Lambda} \right)^2 \right]^2 \,. \tag{19}$$

This potential becomes flat for a large field value of  $\tilde{\varphi}$ , allowing  $\tilde{\varphi}$  to behave as an inflaton field. As we see below, in the parameter region of interest,  $\langle \sigma \rangle \ll \Lambda$ ; in this case, the VEV of the canonically-normalized field  $\tilde{\varphi}$  is simply given by  $\langle \tilde{\varphi} \rangle \simeq \sqrt{2} \langle \sigma \rangle$ . Near this minimum,  $\varphi$  differs from  $\tilde{\varphi}$  by a factor of  $1 - |\langle \sigma \rangle|^2 / \Lambda^2$ , which is very close to unity when  $\langle \sigma \rangle \ll \Lambda$ —we, thus, ignore this factor in the following expressions.

The scalar potential receives quantum corrections via the couplings of the  $\sigma$  field with the right-handed neutrinos and the U(1)<sub>L<sub>µ</sub>-L<sub>τ</sub></sub> gauge field.<sup>6</sup> These corrections turn out to be negligible if

$$|h_{e\mu}|^2 + |h_{e\tau}|^2 \ll 4\pi\sqrt{\kappa}$$
, (20)

$$g_{Z'}^2 \ll 4\pi\sqrt{\kappa} , \qquad (21)$$

where  $g_{Z'}$  is the U(1)<sub>Lµ-L<sub>τ</sub></sub> gauge coupling constant. We assume these conditions to be satisfied in the following analysis.

The number of e-folds after the CMB modes left the horizon is defined by

$$N_e \equiv \ln\left(\frac{a_f}{a_k}\right) \,, \tag{22}$$

where  $a_f$  is the scale factor at the end of inflation,  $a_k \equiv k/H_{\text{inf}}$  with  $H_{\text{inf}}$  the Hubble parameter during inflation, and k is a wave-number which corresponds to the CMB scale. We set k equal to the default pivot scale adopted by the Planck collaboration [38],  $k = 0.05 \text{ Mpc}^{-1}$ , and evaluate  $N_e$  as [63]

$$N_e \simeq 62 + \frac{1}{3} \ln\left(\frac{H_{\rm inf}T_R}{M_P^2}\right) \\ \simeq 49 + \frac{1}{3} \ln\left(\frac{H_{\rm inf}}{10^{11} \,\,{\rm GeV}}\right) + \frac{1}{3} \ln\left(\frac{T_R}{10^9 \,\,{\rm GeV}}\right) \,, \tag{23}$$

where  $T_R$  is the reheating temperature and  $M_P = (8\pi G)^{-1/2} \simeq 2.4 \times 10^{18}$  GeV is the reduced Planck scale with G being the gravitational constant. On the other hand, given the inflaton potential (19), we can express  $N_e$  in terms of the inflaton field  $\tilde{\varphi}$  as

$$N_{e} \simeq \int_{\widetilde{\varphi}_{f}}^{\widetilde{\varphi}_{N}} \left(\frac{V}{M_{P}^{2}V'}\right) d\widetilde{\varphi}$$
$$= \frac{1}{8M_{P}^{2}} \left\{ \left(\Lambda^{2} - \langle\sigma\rangle^{2}\right) \cosh\left(\frac{2\widetilde{\varphi}}{\sqrt{2}\Lambda}\right) - 4\left\langle\sigma\right\rangle^{2} \ln\left[\sinh\left(\frac{\widetilde{\varphi}}{\sqrt{2}\Lambda}\right)\right] \right\} \Big|_{\widetilde{\varphi}_{f}}^{\widetilde{\varphi}_{N}}, \qquad (24)$$

<sup>6</sup>The radiative corrections by the self coupling  $\kappa$  is insignificant as long as  $\kappa$  is perturbative.

where  $\tilde{\varphi}_N$  and  $\tilde{\varphi}_f$  are the field values when the fluctuations observed in the CMB are created and inflation ends, respectively. In the present model, inflation ends when  $|V''M_P^2/V| \sim 1$ and it turns out that the corresponding field value  $\tilde{\varphi}_f$  is in general much smaller than  $\tilde{\varphi}_N$ . In this case, we can obtain an approximate solution of Eq. (24) with respect to  $\tilde{\varphi}_N$ , by noting that  $\langle \sigma \rangle \ll \Lambda$  and that the first term dominates the second term in Eq. (24) for  $\tilde{\varphi}_N > \Lambda$ :

$$\widetilde{\varphi}_N \simeq \frac{\Lambda}{\sqrt{2}} \ln\left(\frac{16N_e M_P^2}{\Lambda^2}\right).$$
(25)

We then evaluate the slow-roll parameters as

$$\epsilon \equiv \frac{M_P}{2} \left(\frac{V'}{V}\right)^2 \simeq \left(\frac{\Lambda}{2N_e M_P}\right)^2 \,, \tag{26}$$

$$\eta \equiv \frac{V''}{V} M_P^2 \simeq -\frac{1}{N_e} , \qquad (27)$$

as well as the scalar spectral index  $n_s$  and the tensor-to-scalar ratio r as

$$n_s = 1 - 6\epsilon + 2\eta \simeq 1 - \frac{2}{N_e}$$
, (28)

$$r = 16\epsilon \simeq \left(\frac{2\Lambda}{M_P N_e}\right)^2 \simeq 3 \times 10^{-8} \times \left(\frac{\Lambda}{10^{16} \text{ GeV}}\right)^2 \left(\frac{N_e}{50}\right)^{-2}.$$
 (29)

From Eq. (28), we see that  $n_s \simeq 0.96$  for  $N_e \simeq 50$ ; this is compatible with the Planck best-fit value  $n_s = 0.9649 \pm 0.0042$  [38]. On the other hand, the predicted value of the tensor-to-scalar ratio is much smaller than the Planck limit [38] and unable to be probed in the next-generation CMB experiments.

The power spectrum of the curvature perturbation  $P_{\zeta}$  is

$$P_{\zeta} = \frac{V^3}{12\pi^2 M_P^6 V'^2} \simeq \frac{\kappa N_e^2 \Lambda^2}{6\pi^2 M_P^2}$$

With the measured value of the power spectrum,  $P_{\zeta} \simeq (2.10 \pm 0.03) \times 10^{-9}$  [38], we determine the coupling  $\kappa$ :

$$\kappa \simeq 3 \times 10^{-6} \times \left(\frac{N_e}{50}\right)^{-2} \left(\frac{\Lambda}{10^{16} \text{ GeV}}\right)^{-2} . \tag{30}$$

We then obtain the Hubble parameter during inflation and the inflaton mass as

$$H_{\rm inf} \simeq \frac{\Lambda^2}{M_P} \sqrt{\frac{\kappa}{3}} \simeq 4 \times 10^{10} \ \text{GeV} \times \left(\frac{\Lambda}{10^{16} \ \text{GeV}}\right) \left(\frac{N_e}{50}\right)^{-1} , \qquad (31)$$

$$m_{\varphi} \simeq 2\sqrt{\kappa} \langle \sigma \rangle \simeq 3 \times 10^{10} \text{ GeV} \times \left(\frac{\langle \sigma \rangle}{10^{13} \text{ GeV}}\right) \left(\frac{\Lambda}{10^{16} \text{ GeV}}\right)^{-1} \left(\frac{N_e}{50}\right)^{-1}$$
. (32)

In addition, the mass of the  $U(1)_{L_{\mu}-L_{\tau}}$  gauge boson is given by

$$m_{Z'} \simeq \sqrt{2g_{Z'}} \langle \sigma \rangle$$
 (33)

For  $\Lambda \gg \langle \sigma \rangle$ , the potential height at the origin is much lower than the potential energy during inflation. In this case, the  $U(1)_{L_{\mu}-L_{\tau}}$  gauge symmetry would be restored during the (p)reheating process [64]. The subsequent symmetry breaking then leads to the formation of a cosmic-string network. Throughout cosmic history, oscillating string loops in the network emit gravitational waves, yielding a stochastic background of gravitational waves. The most stringent limits on this signature are imposed by pulsar timing arrays (PTAs), such as the Parkes PTA [65, 66], the European PTA [67], and the North American Nanohertz Observatory for Gravitational Waves [68, 69]. With these data, as well as the theoretical predictions given in Refs. [70, 71], one obtains  $G\mu \lesssim \mathcal{O}(10^{-11})$ , where  $\mu$  is the mass per unit length of the cosmic string. For the Bogomol'nyi-Prasad-Sommerfield strings, which correspond to the case with  $m_{\varphi} = m_{Z'}$ , we have  $\mu = 2\pi \langle \sigma \rangle^2$ , for which the above limit leads to  $\langle \sigma \rangle \lesssim 2 \times 10^{13}$  GeV. This bound slightly depends on the choice of parameters,  $\kappa$  and  $g_{Z'}$ , through the change in  $\mu$ . For example, in the limit  $m_{Z'} \gg m_{\varphi}$ , we have  $\mu \to 2\pi \langle \sigma \rangle^2 / \ln(m_{Z'}/m_{\omega})$  [72], with which we obtain a weaker bound on  $\langle \sigma \rangle$  than the aforementioned one. Future interferometric gravitational-wave detectors are expected to be sensitive to a much smaller value of  $G\mu$ ; for example, the Laser Interferometer Space Antenna (LISA) can probe the gravitational waves emitted by cosmic strings with  $G\mu \gtrsim 10^{-17}$  [73], which corresponds to  $\langle \sigma \rangle \gtrsim 2 \times 10^{10}$  GeV.

#### 4.2 Reheating and non-thermal leptogenesis

After inflation ends, the Universe is reheated through the inflaton decay. In the following discussions, we consider the case where the inflaton decays dominantly into right-handed neutrinos; more specifically, we assume that the quartic coupling  $\lambda_{H\sigma}|H|^2|\sigma|^2$  is negligibly small and that  $m_{\varphi} < 2m_{Z'}$ .<sup>7</sup> The total decay rate of inflaton in this case is given by

$$\Gamma_{\varphi} = \sum_{i,j} \frac{m_{\varphi}}{32\pi} \left[ 1 - \frac{2(M_i^2 + M_j^2)}{m_{\varphi}^2} + \frac{(M_i^2 - M_j^2)^2}{m_{\varphi}^4} \right]^{\frac{1}{2}} \\ \times \left[ \operatorname{Re}(\hat{h}_{ij})^2 \left\{ 1 - \frac{(M_i + M_j)^2}{m_{\varphi}^2} \right\} + \operatorname{Im}(\hat{h}_{ij})^2 \left\{ 1 - \frac{(M_i - M_j)^2}{m_{\varphi}^2} \right\} \right], \quad (34)$$

where  $\hat{h}_{ij} \equiv \sum_{\alpha,\beta} h_{\alpha\beta} \Omega_{\alpha i} \Omega_{\beta j}$ . As it turns out later, the couplings  $\hat{h}_{ij}$  are perturbative and  $\Gamma_{\varphi} \ll H_{\text{inf}}$  in the parameter region of our interest. We then estimate the reheating temperature as

$$T_R \simeq \left(\frac{90}{\pi^2 g_*}\right)^{\frac{1}{4}} \sqrt{\Gamma_{\varphi} M_P} , \qquad (35)$$

<sup>&</sup>lt;sup>7</sup>We can instead assume that  $g'_Z$  is negligibly small. In either case, we can always find a value of  $g'_Z$  that satisfies the condition (21).

where  $g_* = 106.75$  is the relativistic degrees of freedom at the end of reheating.

If  $T_R \leq 0.1 M_1$ , the produced right-handed neutrinos are out of thermal equilibrium,<sup>8</sup> and their subsequent non-thermal decay generates a lepton asymmetry. In this work, we focus on such a parameter region where this condition is satisfied and leptogenesis takes place non-thermally. For a higher reheating temperature, we need to take account of the inverse decay and scattering processes with the thermal plasma; a detailed analysis for this case will be given on another occasion [76].

The baryon asymmetry generated in the non-thermal leptogenesis is computed as [48–55]

$$Y_B \equiv \frac{n_B}{s} = -\frac{28}{79} \cdot \frac{3T_R}{4m_{\varphi}} \cdot (2\epsilon_{\text{eff}}) , \qquad (36)$$

where s is the entropy density; the first factor in the right-hand side is the lepton-to-baryon conversion factor via the electroweak sphaleron processes [46]; the second one corresponds to the inflaton number per entropy;  $\epsilon_{\text{eff}}$  is the effective asymmetry parameter defined by the averaged asymmetry parameter over the right-handed neutrino decays:

$$\epsilon_{\text{eff}} \equiv \frac{1}{2} \sum_{i \le j} (\epsilon_i + \epsilon_j) \text{Br}(\varphi \to N_i N_j) .$$
(37)

As seen in Eq. (36), to obtain  $Y_B > 0$ , we need  $\epsilon_{\text{eff}} < 0$ .

Now we show the predictions of our model. Let us begin with briefly summarizing the input parameters in this model. As discussed in Sec. 2, there are nine parameters in the light neutrino sector, among which four parameters are determined as functions of the other five parameters through the two-zero minor conditions  $[\mathcal{M}_{\nu}^{-1}]_{\mu\mu} = [\mathcal{M}_{\nu}^{-1}]_{\tau\tau} = 0$  as in Eq. (5). We then fix the remaining five parameters using the neutrino oscillation data as in Eq. (6). As a result, there is no free parameter in the light neutrino sector. For the input parameters in the right-handed neutrino and inflation sectors, we take:

- $\lambda$ ,  $\theta$  and  $\phi$  in Eq. (15) for the Dirac Yukawa couplings
- VEV of the U(1)<sub>L<sub>µ</sub>-L<sub>τ</sub></sub>-breaking Higgs field,  $\langle \sigma \rangle$
- $\Lambda$  in Eq. (16)

Once the values of  $\lambda$ ,  $\theta$  and  $\phi$  are chosen, together with the neutrino oscillation parameters (6), we can uniquely determine the heavy right-handed neutrino mass matrix as discussed in Sec. 3, as well as the couplings  $h_{\alpha\beta}$  for a given value of  $\langle \sigma \rangle$ .<sup>9</sup> The parameter  $\kappa$  in Eq. (30) and the *e*-folding number  $N_e$  are determined by solving Eq. (23), Eq. (31), Eq. (32), and Eq. (35) for a given set of the above input parameters. Here, we require  $N_e \geq 46$  in order to satisfy the constraint on the spectral index  $n_s$  within  $2\sigma$ . We do not specify the value of the U(1)<sub> $L_{\mu}-L_{\tau}$ </sub> gauge coupling,  $g_{Z'}$ , as it does not affect the following analysis—we just assume that  $g_{Z'}$  is taken to be in the range  $\sqrt{\kappa/2} < g_{Z'} \ll (16\pi^2\kappa)^{1/4}$  to satisfy  $m_{\varphi} < 2m_{Z'}$ and the condition (21). We can always find such a  $g_{Z'}$  for a perturbative value of  $\kappa$ .

<sup>&</sup>lt;sup>8</sup>We, however, note that the temperature of the Universe during reheating is in general larger than  $T_R$  [74, 75] and thus right-handed neutrinos may be produced from the thermal bath even if  $T_R \leq 0.1 M_1$ . In the following analysis, we neglect their contribution just for simplicity.

<sup>&</sup>lt;sup>9</sup>We note that in this case  $h_{\alpha\beta} \propto \langle \sigma \rangle^{-1}$ .

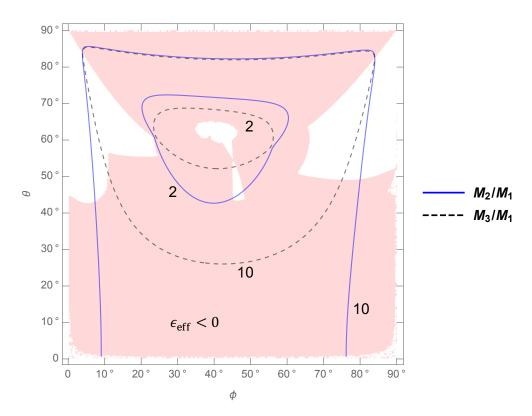


Figure 3: The  $\phi$ - $\theta$  plane for  $\lambda = 0.01$ ,  $\langle \sigma \rangle = 10^{13}$  GeV, and  $\Lambda = 10^{16}$  GeV, exhibiting the area where  $\epsilon_{\text{eff}} < 0$  in the pink shaded region. The blue solid (gray dashed) contours show the ratio  $M_2/M_1$  ( $M_3/M_1$ ).

The pink shaded region on the  $\phi$ - $\theta$  plane in Fig. 3 shows the area in which  $\epsilon_{\text{eff}}$  is predicted to be negative, corresponding to  $Y_B > 0$ , for  $\lambda = 0.01$ ,  $\langle \sigma \rangle = 10^{13}$  GeV, and  $\Lambda = 10^{16}$  GeV. We also show the ratios of the right-handed neutrino masses,  $M_2/M_1$  and  $M_3/M_1$ , by the blue solid and gray dashed contours, respectively, which are identical to the ones shown in Fig. 2. Comparing Figs. 2 and 3, we see that the contribution of the heavier right-handed neutrinos to the effective asymmetry parameter is sizable—in a part of the region on the  $\phi$ - $\theta$ plane,  $\epsilon_1 < 0$  but  $\epsilon_{\text{eff}} > 0$ , and vice versa. It is also found that  $\epsilon_{\text{eff}} < 0$  is realized in a fairly large fraction of the parameter space.

Now we show in Fig. 4 the allowed parameter region of this model on the  $\lambda$ - $\Lambda$  plane for  $\theta = 60^{\circ}$ ,  $\phi = 30^{\circ}$ , and  $\langle \sigma \rangle = 10^{13}$  GeV. This value of  $\langle \sigma \rangle$  is chosen such that the cosmic-string bound discussed in Sec. 4.1 is evaded. In the blue shaded region,  $m_{\varphi} < 2M_1$  and thus the decay of inflaton into right-handed neutrinos is kinematically forbidden. In the orange shaded region,  $T_R > 0.1M_1$ , for which our analysis for the non-thermal leptogenesis is inappropriate. The black solid curve corresponds to the observed baryon asymmetry  $Y_B \simeq 8.7 \times 10^{-11}$  [38]. We find that the latter can be reproduced within the allowed parameter region indicated by the white strip between the blue and orange areas. The mass scale of the inflaton and right-handed neutrinos in this case is found to be  $\mathcal{O}(10^{10})$  GeV, and the reheating temperature is

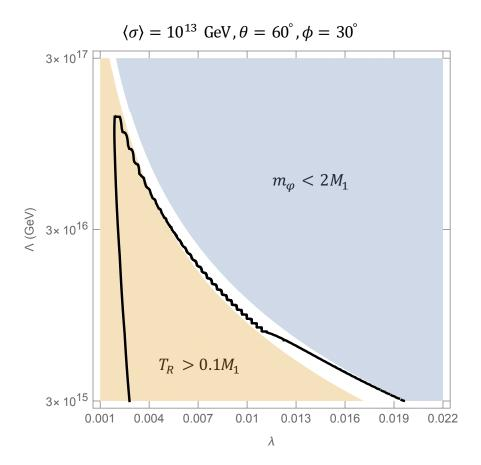


Figure 4: The  $\lambda$ - $\Lambda$  plane for  $\theta = 60^{\circ}$ ,  $\phi = 30^{\circ}$ , and  $\langle \sigma \rangle = 10^{13}$  GeV. In the blue shaded region,  $m_{\varphi} < 2M_1$  and thus the decay of inflaton into right-handed neutrinos is kinematically forbidden. In the orange shaded region,  $T_R > 0.1M_1$ , for which our analysis for the non-thermal leptogenesis is inappropriate. The black solid curve corresponds to  $Y_B \simeq 8.7 \times 10^{-11}$  [38].

 $\mathcal{O}(10^8)$  GeV. Over the parameter space shown in this figure, the couplings  $h_{\alpha\beta}$  are  $\mathcal{O}(10^{-3})$ and thus perturbative and compatible with the condition (20). The value of the spectral index,  $n_s$ , is predicted to be  $n_s \simeq 0.96$ . This prediction can be tested in future CMB experiments such as CMB-S4 [77, 78].

The shape of the black solid curve in Fig. 4 can be understood as follows. In the bulk region below this curve,  $Y_B$  is predicted to be larger than the observed value. To see the change of  $Y_B$  in this region, we first fix  $\lambda$  and examine the dependence of  $Y_B$  on  $\Lambda$ . In this case, the right-handed neutrino masses are fixed and thus the couplings  $h_{\alpha\beta}$  are also fixed. This means that the inflaton decay width,  $\Gamma_{\varphi}$ , is determined solely by the inflaton mass, and approximately goes as  $\propto m_{\varphi} \propto \Lambda^{-1}$  in the bulk region. It then follows that  $T_R/m_{\varphi}$ , and thus  $Y_B$  as well, gets larger for a larger  $\Lambda$ , roughly scales as  $\propto \Lambda^{1/2}$ . Just below the blue shaded region, however, the inflaton decay width is highly suppressed by the kinematic factor, resulting in a suppression in the reheating temperature and therefore in  $Y_B$ . As a result, we can find a correct value of  $Y_B$  below the blue shaded area. Next, we fix  $\Lambda$  and consider the dependence of  $Y_B$  on  $\lambda$ . In this case, as  $\lambda$  decreases, the right-handed neutrino masses, and thus  $h_{\alpha\beta}$  as well, get smaller. This leads to a lower reheating temperature. The asymmetric parameters  $\epsilon_i$  in Eq. (13) are also suppressed for a smaller  $\lambda$ . Hence,  $Y_B$  decreases as  $\lambda$  gets smaller ( $Y_B \sim \lambda^4$ ) and at a certain point ( $\lambda \simeq 0.002$ ) it coincides with the observed value,  $Y_B \simeq 8.7 \times 10^{-11}$  [38].

A large value of  $Y_B$  in the bulk region below the black curve would be depleted once we include the thermalization of the right-handed neutrinos and the wash-out of the lepton asymmetry by the thermal bath. This implies that we may find other parameter regions that are compatible with the observed baryon asymmetry, with the thermal effect taken into account. This possibility will be explored in the future [76].

If we take a smaller value of  $\langle \sigma \rangle$  than that in Fig. 4, we need a smaller  $\Lambda$  in order to keep  $m_{\varphi}$  larger than  $2M_1$  (see Eq. (32)). On the other hand, the reheating temperature is larger for a smaller  $\langle \sigma \rangle$  since  $h_{\alpha\beta}$  increase as  $\propto \langle \sigma \rangle^{-1}$ , as noted in footnote 9, and therefore the boundary of the  $T_R > 0.1M_1$  region gets closer to the  $m_{\varphi} < 2M_1$  region; namely, we need  $m_{\varphi} \simeq 2M_1$  to suppress the inflaton decay width kinematically so that the non-thermal condition is satisfied. As a result, the allowed parameter region is considerably narrowed down, though the observed value of the baryon asymmetry is still reproduced along the border of the kinematic bound.

All in all, we conclude that the non-thermal leptogenesis can be realized successfully in the framework of the minimal gauged  $U(1)_{L_{\mu}-L_{\tau}}$  model, though the allowed parameter space is rather restricted. Our inflation model can be tested in the future with a precise measurement of  $n_s$  in CMB experiments, as well as through the search for the cosmic string signatures in gravitational-wave experiments such as LISA.

## 5 Summary and Discussion

We have examined the non-thermal leptogenesis in the framework of the minimal gauged  $U(1)_{L_{\mu}-L_{\tau}}$  model, where we regard the  $U(1)_{L_{\mu}-L_{\tau}}$ -breaking Higgs field as inflaton. We consider the Lagrangian in Eq. (16) for this field and found that this potential can offer a successful inflation that is consistent with the CMB observation. By requiring that the measured value of the power spectrum be reproduced, we determine the value of the inflaton self coupling  $\kappa$  as a function of other input parameters, for which we take  $\Lambda$  and  $\langle \sigma \rangle$  in Eq. (16).

As found in the previous studies [13–15, 17–19], the light neutrino mass matrix in this model has the two-zero minor structure, which allows us to determine all of the parameters in the light neutrino sector from the neutrino oscillation data. The resultant neutrino mass spectrum and the Dirac CP phase are found to be compatible with the existing experimental bounds [17–19]. The sum of the light neutrino masses and the effective Majorana mass  $\langle m_{\beta\beta} \rangle$ predicted in the model will be tested in future experiments. In addition, the structure of the right-handed neutrino mass matrix is determined by fixing three parameters for the Dirac Yukawa couplings,  $\lambda_{\alpha}$  ( $\alpha = e, \mu, \tau$ ) [17]. Our model, therefore, has five free parameters,  $\Lambda$ ,  $\langle \sigma \rangle$ , and  $\lambda_{\alpha}$  ( $\alpha = e, \mu, \tau$ ). We then study the non-thermal leptogenesis in our model, focusing on the case where the inflaton decays only into right-handed neutrinos and these right-handed neutrinos are never thermalized after the Universe is reheated. The successive decay of right-handed neutrinos then generates a lepton asymmetry, which is converted to a baryon asymmetry through sphaleron processes. We find that the observed value of baryon asymmetry can be explained in this scenario. In particular, the correct sign of baryon asymmetry can be obtained in a wide range of the parameter space. We recall that our choice of  $\delta > \pi$ , which is favored by the present neutrino oscillation data [35–37], was crucial in obtaining this result; if we instead chose  $\delta < \pi$ , we would obtain a wrong sign for the baryon asymmetry in most parameter regions.

Our analysis shows that baryon asymmetry tends to be overproduced in the non-thermal leptogenesis scenario. This observation gives a strong motivation for a more detailed study on leptogenesis in this model with the effect of the thermal plasma taken into account—we shall return to this issue in future work [76].

## Acknowledgements

This work is supported in part by JSPS KAKENHI (No. JP19J13812 [KA]) and the Grantin-Aid for Innovative Areas (No.19H05810 [KH], No.19H05802 [KH], No.18H05542 [NN]), Scientific Research B (No.20H01897 [KH and NN]), and Young Scientists B (No.17K14270 [NN]).

## References

- M. Fukugita and T. Yanagida, Baryogenesis Without Grand Unification, Phys. Lett. B174 (1986) 45–47.
- [2] P. Minkowski,  $\mu \to e\gamma$  at a Rate of One Out of 10<sup>9</sup> Muon Decays?, Phys. Lett. B67 (1977) 421–428.
- [3] T. Yanagida, HORIZONTAL SYMMETRY AND MASSES OF NEUTRINOS, Conf. Proc. C7902131 (1979) 95–99.
- [4] M. Gell-Mann, P. Ramond, and R. Slansky, Complex Spinors and Unified Theories, Conf. Proc. C790927 (1979) 315–321 [arXiv:1306.4669].
- [5] R. N. Mohapatra and G. Senjanovic, Neutrino Mass and Spontaneous Parity Violation, Phys. Rev. Lett. 44 (1980) 912.
- [6] V. A. Kuzmin, V. A. Rubakov, and M. E. Shaposhnikov, On the Anomalous Electroweak Baryon Number Nonconservation in the Early Universe, Phys. Lett. 155B (1985) 36.

- [7] R. Foot, New Physics From Electric Charge Quantization?, Mod. Phys. Lett. A6 (1991) 527–530.
- [8] X. G. He, G. C. Joshi, H. Lew, and R. R. Volkas, NEW Z-prime PHENOMENOLOGY, Phys. Rev. D43 (1991) 22–24.
- [9] X.-G. He, G. C. Joshi, H. Lew, and R. R. Volkas, Simplest Z-prime model, Phys. Rev. D44 (1991) 2118–2132.
- [10] R. Foot, X. G. He, H. Lew, and R. R. Volkas, Model for a light Z-prime boson, Phys. Rev. D50 (1994) 4571–4580 [hep-ph/9401250].
- [11] G. C. Branco, W. Grimus, and L. Lavoura, The Seesaw Mechanism in the Presence of a Conserved Lepton Number, Nucl. Phys. B312 (1989) 492–508.
- [12] S. Choubey and W. Rodejohann, A Flavor symmetry for quasi-degenerate neutrinos: L(mu) - L(tau), Eur. Phys. J. C40 (2005) 259–268 [hep-ph/0411190].
- [13] T. Araki, J. Heeck, and J. Kubo, Vanishing Minors in the Neutrino Mass Matrix from Abelian Gauge Symmetries, JHEP 07 (2012) 083 [arXiv:1203.4951].
- [14] J. Heeck. PhD thesis, Heidelberg U., 2014.
- [15] A. Crivellin, G. D'Ambrosio, and J. Heeck, Addressing the LHC flavor anomalies with horizontal gauge symmetries, Phys. Rev. D91 (2015) 075006 [arXiv:1503.03477].
- [16] R. Plestid, Consequences of an Abelian Z' for neutrino oscillations and dark matter, Phys. Rev. D93 (2016) 035011 [arXiv:1602.06651].
- [17] K. Asai, K. Hamaguchi, and N. Nagata, Predictions for the neutrino parameters in the minimal gauged U(1)<sub>L<sub>μ</sub>-L<sub>τ</sub></sub> model, Eur. Phys. J. C77 (2017) 763 [arXiv:1705.00419].
- [18] K. Asai, K. Hamaguchi, N. Nagata, S.-Y. Tseng, and K. Tsumura, *Minimal Gauged*  $U(1)_{L_{\alpha}-L_{\beta}}$  Models Driven into a Corner, Phys. Rev. **D99** (2019) 055029 [arXiv:1811.07571].
- [19] K. Asai, Predictions for the neutrino parameters in the minimal model extended by linear combination of  $U(1)_{L_e-L_{\mu}}$ ,  $U(1)_{L_{\mu}-L_{\tau}}$  and  $U(1)_{B-L}$  gauge symmetries, Eur. Phys. J. C80 (2020) 76 [arXiv:1907.04042].
- [20] B. Pontecorvo, Neutrino Experiments and the Problem of Conservation of Leptonic Charge, Sov. Phys. JETP 26 (1968) 984–988. [Zh. Eksp. Teor. Fiz.53,1717(1967)].
- [21] B. Pontecorvo, Mesonium and anti-mesonium, Sov. Phys. JETP 6 (1957) 429. [Zh. Eksp. Teor. Fiz.33,549(1957)].
- [22] B. Pontecorvo, Inverse beta processes and nonconservation of lepton charge, Sov. Phys. JETP 7 (1958) 172–173. [Zh. Eksp. Teor. Fiz.34,247(1957)].

- [23] Z. Maki, M. Nakagawa, and S. Sakata, *Remarks on the unified model of elementary particles*, Prog. Theor. Phys. 28 (1962) 870–880.
- [24] P. H. Frampton, S. L. Glashow, and T. Yanagida, Cosmological sign of neutrino CP violation, Phys. Lett. B548 (2002) 119–121 [hep-ph/0208157].
- [25] M. Raidal and A. Strumia, Predictions of the most minimal seesaw model, Phys. Lett. B553 (2003) 72–78 [hep-ph/0210021].
- [26] G. C. Branco, et al., Minimal scenarios for leptogenesis and CP violation, Phys. Rev. D67 (2003) 073025 [hep-ph/0211001].
- [27] S. Pascoli, S. T. Petcov, and W. Rodejohann, On the connection of leptogenesis with low-energy CP violation and LFV charged lepton decays, Phys. Rev. D68 (2003) 093007 [hep-ph/0302054].
- [28] K. Harigaya, T. Igari, M. M. Nojiri, M. Takeuchi, and K. Tobe, Muon g-2 and LHC phenomenology in the  $L_{\mu} L_{\tau}$  gauge symmetric model, JHEP **03** (2014) 105 [arXiv:1311.0870].
- [29] Y. Kaneta and T. Shimomura, On the possibility of a search for the  $L_{\mu} L_{\tau}$  gauge boson at Belle-II and neutrino beam experiments, PTEP **2017** (2017) 053B04 [arXiv:1701.00156].
- [30] T. Nomura and T. Shimomura, Searching for scalar boson decaying into light Z' boson at collider experiments in  $U(1)_{L_{\mu}-L_{\tau}}$  model, Eur. Phys. J. C79 (2019) 594 [arXiv:1803.00842].
- [31] Particle Data Group Collaboration, Review of Particle Physics, Phys. Rev. D98 (2018) 030001.
- [32] L. Lavoura, Zeros of the inverted neutrino mass matrix, Phys. Lett. B609 (2005) 317–322 [hep-ph/0411232].
- [33] E. I. Lashin and N. Chamoun, Zero minors of the neutrino mass matrix, Phys. Rev. D78 (2008) 073002 [arXiv:0708.2423].
- [34] S. Roy Choudhury and S. Hannestad, Updated results on neutrino mass and mass hierarchy from cosmology with Planck 2018 likelihoods, arXiv:1907.12598 (2019).
- [35] I. Esteban, M. C. Gonzalez-Garcia, A. Hernandez-Cabezudo, M. Maltoni, and T. Schwetz, Global analysis of three-flavour neutrino oscillations: synergies and tensions in the determination of θ<sub>23</sub>, δ<sub>CP</sub>, and the mass ordering, JHEP **01** (2019) 106 [arXiv:1811.05487].
- [36] I. Esteban, M. C. Gonzalez-Garcia, A. Hernandez-Cabezudo, M. Maltoni, and T. Schwetz, NuFIT 4.1 (2019), www.nu-fit.org, (2019).

- [37] T2K Collaboration, Constraint on the Matter-Antimatter Symmetry-Violating Phase in Neutrino Oscillations, Nature 580 (2020) 339–344 [arXiv:1910.03887].
- [38] Planck Collaboration, Planck 2018 results. VI. Cosmological parameters, arXiv:1807.06209 (2018).
- [39] M. M. Ivanov, M. Simonović, and M. Zaldarriaga, Cosmological Parameters and Neutrino Masses from the Final Planck and Full-Shape BOSS Data, Phys. Rev. D 101 (2020) 083504 [arXiv:1912.08208].
- [40] KamLAND-Zen Collaboration, Search for Majorana Neutrinos near the Inverted Mass Hierarchy Region with KamLAND-Zen, Phys. Rev. Lett. 117 (2016) 082503 [arXiv:1605.02889]. [Addendum: Phys. Rev. Lett.117,no.10,109903(2016)].
- [41] M. Agostini, G. Benato, and J. Detwiler, Discovery probability of next-generation neutrinoless double-β decay experiments, Phys. Rev. D96 (2017) 053001 [arXiv:1705.02996].
- [42] F. Agostini et al., Sensitivity of the DARWIN observatory to the neutrinoless double beta decay of <sup>136</sup>Xe, arXiv:2003.13407 (2020).
- [43] M. Flanz, E. A. Paschos, and U. Sarkar, Baryogenesis from a lepton asymmetric universe, Phys. Lett. B345 (1995) 248–252 [hep-ph/9411366]. [Erratum: Phys. Lett.B382,447(1996)].
- [44] L. Covi, E. Roulet, and F. Vissani, CP violating decays in leptogenesis scenarios, Phys. Lett. B384 (1996) 169–174 [hep-ph/9605319].
- [45] W. Buchmuller and M. Plumacher, CP asymmetry in Majorana neutrino decays, Phys. Lett. B431 (1998) 354–362 [hep-ph/9710460].
- [46] J. A. Harvey and M. S. Turner, Cosmological baryon and lepton number in the presence of electroweak fermion number violation, Phys. Rev. D42 (1990) 3344–3349.
- [47] F. Capozzi, et al., Global constraints on absolute neutrino masses and their ordering, Phys. Rev. D95 (2017) 096014 [arXiv:1703.04471].
- [48] G. Lazarides and Q. Shafi, Origin of matter in the inflationary cosmology, Phys. Lett. B258 (1991) 305–309.
- [49] K. Kumekawa, T. Moroi, and T. Yanagida, Flat potential for inflaton with a discrete R invariance in supergravity, Prog. Theor. Phys. 92 (1994) 437–448 [hep-ph/9405337].
- [50] G. Lazarides, Leptogenesis in supersymmetric hybrid inflation, Springer Tracts Mod. Phys. 163 (2000) 227–245 [hep-ph/9904428].
- [51] G. F. Giudice, M. Peloso, A. Riotto, and I. Tkachev, Production of massive fermions at preheating and leptogenesis, JHEP 08 (1999) 014 [hep-ph/9905242].

- [52] T. Asaka, K. Hamaguchi, M. Kawasaki, and T. Yanagida, Leptogenesis in inflaton decay, Phys. Lett. B464 (1999) 12–18 [hep-ph/9906366].
- [53] T. Asaka, K. Hamaguchi, M. Kawasaki, and T. Yanagida, Leptogenesis in inflationary universe, Phys. Rev. D61 (2000) 083512 [hep-ph/9907559].
- [54] M. Kawasaki, M. Yamaguchi, and T. Yanagida, Natural chaotic inflation in supergravity and leptogenesis, Phys. Rev. D63 (2001) 103514 [hep-ph/0011104].
- [55] K. Hamaguchi. PhD thesis, Tokyo U., 2002. hep-ph/0212305.
- [56] Y. Ema, K. Hamaguchi, T. Moroi, and K. Nakayama, Flaxion: a minimal extension to solve puzzles in the standard model, JHEP 01 (2017) 096 [arXiv:1612.05492].
- [57] R. Kallosh and A. Linde, Universality Class in Conformal Inflation, JCAP 1307 (2013) 002 [arXiv:1306.5220].
- [58] S. Ferrara, R. Kallosh, A. Linde, and M. Porrati, *Minimal Supergravity Models of Inflation*, Phys. Rev. D88 (2013) 085038 [arXiv:1307.7696].
- [59] R. Kallosh, A. Linde, and D. Roest, Superconformal Inflationary α-Attractors, JHEP 11 (2013) 198 [arXiv:1311.0472].
- [60] M. Galante, R. Kallosh, A. Linde, and D. Roest, Unity of Cosmological Inflation Attractors, Phys. Rev. Lett. 114 (2015) 141302 [arXiv:1412.3797].
- [61] F. Takahashi, Linear Inflation from Running Kinetic Term in Supergravity, Phys. Lett. B693 (2010) 140–143 [arXiv:1006.2801].
- [62] K. Nakayama and F. Takahashi, Running Kinetic Inflation, JCAP 1011 (2010) 009 [arXiv:1008.2956].
- [63] A. R. Liddle and S. M. Leach, How long before the end of inflation were observable perturbations produced?, Phys. Rev. D68 (2003) 103503 [astro-ph/0305263].
- [64] L. Kofman, A. D. Linde, and A. A. Starobinsky, Nonthermal phase transitions after inflation, Phys. Rev. Lett. 76 (1996) 1011–1014 [hep-th/9510119].
- [65] R. M. Shannon et al., Gravitational waves from binary supermassive black holes missing in pulsar observations, Science 349 (2015) 1522–1525 [arXiv:1509.07320].
- [66] P. D. Lasky et al., Gravitational-wave cosmology across 29 decades in frequency, Phys. Rev. X6 (2016) 011035 [arXiv:1511.05994].
- [67] L. Lentati et al., European Pulsar Timing Array Limits On An Isotropic Stochastic Gravitational-Wave Background, Mon. Not. Roy. Astron. Soc. 453 (2015) 2576–2598 [arXiv:1504.03692].

- [68] NANOGrav Collaboration, The NANOGrav Nine-year Data Set: Limits on the Isotropic Stochastic Gravitational Wave Background, Astrophys. J. 821 (2016) 13 [arXiv:1508.03024].
- [69] NANOGRAV Collaboration, The NANOGrav 11-year Data Set: Pulsar-timing Constraints On The Stochastic Gravitational-wave Background, Astrophys. J. 859 (2018) 47 [arXiv:1801.02617].
- [70] J. J. Blanco-Pillado, K. D. Olum, and X. Siemens, New limits on cosmic strings from gravitational wave observation, Phys. Lett. B 778 (2018) 392–396 [arXiv:1709.02434].
- [71] C. Ringeval and T. Suyama, Stochastic gravitational waves from cosmic string loops in scaling, JCAP 1712 (2017) 027 [arXiv:1709.03845].
- [72] A. Yung, Vortices on the Higgs branch of the Seiberg-Witten theory, Nucl. Phys. B562 (1999) 191-209 [hep-th/9906243].
- [73] P. Auclair et al., Probing the gravitational wave background from cosmic strings with LISA, arXiv:1909.00819 (2019).
- [74] D. J. H. Chung, E. W. Kolb, and A. Riotto, Production of massive particles during reheating, Phys. Rev. D60 (1999) 063504 [hep-ph/9809453].
- [75] G. F. Giudice, E. W. Kolb, and A. Riotto, Largest temperature of the radiation era and its cosmological implications, Phys. Rev. D64 (2001) 023508 [hep-ph/0005123].
- [76] K. Asai, K. Hamaguchi, N. Nagata, and S.-Y. Tseng. In preparation.
- [77] CMB-S4 Collaboration, CMB-S4 Science Book, First Edition, arXiv:1610.02743 (2016).
- [78] K. Abazajian et al., CMB-S4 Science Case, Reference Design, and Project Plan, arXiv:1907.04473 (2019).