Multilevel coherences in quantum dots

Martin T. Maurer,¹ Jürgen König,² and Herbert Schoeller¹

¹Institut für Theorie der Statistischen Physik, RWTH Aachen, 52056 Aachen,

Germany and JARA – Fundamentals of Future Information Technology

² Theoretische Physik, Universität Duisburg-Essen and CENIDE, 47048 Duisburg, Germany

(Dated: April 9, 2024)

We study transport through strongly interacting quantum dots with N energy levels that are weakly coupled to generic multi-channel metallic leads. In the regime of coherent sequential tunneling, where level spacing and broadening are of the same order but small compared to temperature, we present a unified, SU(N)-invariant form of the kinetic equation for the reduced density matrix of the dot and the tunneling current. This is achieved by introducing the concept of *flavor polarization* for the dot and the reservoirs, and splitting the kinetic equation in terms of *flavor accumulation*, anisotropic *flavor relaxation*, as well as exchange-field- and detuning-induced *flavor rotation*. In particular, we identify the exchange field as the cause of negative differential conductance at offresonance bias voltages appearing in generic quantum-dot models. To illustrate the notion of flavor polarization, we analyze the non-linear current through a triple quantum-dot device.

I. INTRODUCTION

The spatial confinement of electrons in quantum dots gives rise to both a charging energy and a discrete spectrum of single-particle energy levels. If two or more levels are energetically close to each other compared to their tunneling-induced broadening, coherent superpositions may form and influence the electronic transport through the quantum dots. By coupling a spin- $\frac{1}{2}$ dot level to ferromagnetic leads (thereby forming a quantumdot spin valve) and applying a bias voltage, the interplay of spin accumulation, relaxation, and precession gives rise to a non-equilibrium polarization of the quantumdot spin¹⁻¹¹. Controlling transport by generating and manipulating spins is the declared goal of the field of *spintronics*.

The SU(2) framework for the spin degree of freedom is easily transferred to other 2-level systems by introducing an *isospin*. This includes the valley degree of freedom in the band structure of graphene and carbon nanotubes, studied in the field of *valleytronics*^{12,13}. Another example is given by quantum-dot Aharonov-Bohm interferometers, in which the coherent superposition of the orbital levels of two single-level quantum dots gives rise to Aharonov-Bohm oscillations of the current through the device^{14–16}. Furthermore, superconducting leads have been described in terms of an isospin defined by two quantum-dot states with different particle numbers¹⁷.

In the last decades, triple quantum dots have been realized experimentally^{18–21}. In such structures, three instead of two states can be energetically close to each other, suggesting an SU(3) framework. Even coherences between more than three levels are realized in molecules such as benzene^{22,23}. Common among these systems are coherence-induced transport signatures such as negative differential conductance (NDC) and complete current blockades, making them interesting for technological application in nanoelectronic devices. It is, therefore, of high interest to find a description of the complex nonequilibrium behavior of generic N-level dots in a unified and physically intuitive way similar to spin-valve systems.

In this paper, we seek such a description for quantum dots with an arbitrary number N of orbitals coupled to generic multi-channel metallic leads. The underlying group in this case is SU(N). We will present a unified theoretical framework for the regime where the level spacing Δ and the broadening Γ are of the same order and small compared to temperature T, which we refer to as the *coherent-sequential-tunneling regime*. It is of particular interest since it exhibits quantum coherence in weak coupling and is most easily accessible to experiments. Similar as in quantum-optics $approaches^{24}$, we represent the density matrix of the dot by a real vector, which we refer to as the *flavor polarization* of the dot. In addition, we define also a set of flavor polarizations for the reservoirs, which is crucial to understand the NDC physics induced by quantum coherence. We show that the kinetic equations governing the dot dynamics can be cast in a universal, SU(N)-invariant form containing terms that describe dot-flavor accumulation, relaxation and rotation, suggesting the term flavortronics to describe transport through N-level quantum dots. A central result of our work is the identification of flavor rotations as the generic cause of NDC at off-resonance bias voltages. We illustrate this and the general usefulness of the flavor-polarization formalism by analyzing the I-V-characteristic of a triple-dot setup.

II. MODEL

We consider N spinless quantum-dot orbitals with strong Coulomb interaction that are weakly coupled to multi-channel metallic leads. The total Hamiltonian is given by $H = H_{\rm D} + H_{\rm res} + H_{\rm T}$. For convenience, we work in a basis where the single-particle part of the dot Hamiltonian is already diagonalized. Including the interaction, the dot is described by $H_{\rm D} = H_{\rm D}^0 + H_{\rm D}^{\rm int} =$ $\sum_{i=1}^{N} \epsilon_i c_i^{\dagger} c_i + U \sum_{i < i'} c_i^{\dagger} c_i c_{i'}^{\dagger} c_{i'}$. The average level position is defined by $\epsilon = \sum_{i=1}^{N} \epsilon_i / N$, the detunings by $\Delta_{ij} = \epsilon_i - \epsilon_j$. For large Coulomb interaction, $U \to \infty$, only the empty and the singly-occupied dot configurations are allowed. The leads $H_{\rm res} = \sum_{r=1}^{N_{\rm res}} H_r$ with $H_r = \sum_{k\nu} \epsilon_{rk\nu} a^{\dagger}_{rk\nu} a_{rk\nu}$ are modeled as reservoirs of non-interacting electrons with temperature T and chemical potential μ_r . The channel index $\nu = 1, \ldots, N_{ch}$ accounts for different bands, and the quantum number k labels the energy eigenstates in each band. The reservoir density of states $\rho_r(\omega) = \rho_0 \Lambda^2 / \left[(\omega - \mu_r)^2 + \Lambda^2 \right]$ contains a high-energy cutoff Λ ensuring convergence of appearing integrals. Tunneling between dot and leads is described by $H_{\rm T} = \sum_{r\nu i} t_{\nu i}^r a_{rk\nu}^{\dagger} c_i + \text{h.c.}$, with energy-independent tunneling amplitudes $t_{\nu i}^r$. The latter enter the $N \times N$ hermitian, positive semidefinite hybridization matrices Υ^r with matrix elements $\Upsilon^r_{ij} = 2\pi\rho_0 \sum_{\nu} (t^r_{\nu i})^* t^r_{\nu j}$. The tunnel-coupling strength to reservoir r is characterized by $\Gamma^r = \operatorname{Tr} \Upsilon^r / N$, and the total tunneling strength by $\Gamma = \sum_{r} \Gamma^{r}$. We set $e = \hbar = k_{B} = 1$ throughout this paper.

III. FLAVOR REPRESENTATION OF THE QUANTUM-DOT STATE

Since the infinite charging energy limits the number N_e of electrons in the quantum dot to 0 and 1, the Hilbert space of the quantum-dot states is N+1-dimensional with basis states $|0\rangle$ for an empty quantum dot and $|i\rangle$ for an electron occupying level i = 1, 2, ..., N. As a result, the reduced density matrix $\rho = \rho_{N_e=0} + \rho_{N_e=1}$ of the quantum dot can be decomposed into a part $\rho_{N_e=0} = P_0 |0\rangle \langle 0|$ describing the empty quantum dot (with probability P_0) and a part $\rho_{N_e=1}$ for single occupation (with probability $P_1 = \operatorname{Tr} \rho_{N_e=1} = 1 - P_0$). The latter is a $N \times N$ hermitian, positive semidefinite matrix that can be decomposed into the identity matrix $\mathbb{1}_N$ and a set of $s_N = N^2 - 1$ traceless generators $\{\lambda_a\}$ of SU(N), which are normalized such that $\operatorname{Tr}(\lambda_a \lambda_b) = 2\delta_{ab}$, $[\lambda_a, \lambda_b]_- = 2i \sum_c f_{abc} \lambda_c$, and $[\lambda_a, \lambda_b]_+ = \frac{4}{N} \delta_{ab} + 2 \sum_c d_{abc} \lambda_c$, with real constants f_{abc} and d_{abc} forming a totally antisymmetric and a symmetric ric tensor, respectively²⁵. As a result^{26,27}, the density matrix for single occupation,

$$\rho_{N_e=1} = \frac{1}{N} \left(P_1 \mathbb{1}_N + c_N \, \boldsymbol{g} \cdot \boldsymbol{\lambda} \right) \,, \tag{1}$$

with $\boldsymbol{g} \cdot \boldsymbol{\lambda} = \sum_{a} g_a \lambda_a$ and $c_N = \sqrt{N(N-1)/2}$, is parametrized by the probability P_1 of single occupation and the components g_a of an s_N -dimensional real vector \boldsymbol{g} , referred to as flavor polarization of the dot. Semipositivity of $\rho_{N_e=1}$ implies $\operatorname{Tr} \rho_{N_e=1}^2 \leq P_1^2$, which yields $|\boldsymbol{g}| \leq P_1$, i.e., the normalization is chosen such that $|\boldsymbol{g}| = 1$ describes maximal flavor polarization. The s_N dimensional flavor-polarization vector \boldsymbol{g} generalizes the three-dimensional spin-polarization vector in the case of a spinful quantum-dot level for N = 2 to any number Nof quantum dot levels. We note that for N > 2, flavor polarization is fundamentally different from angular momentum (N-1)/2, as the latter is described in terms of the N-dimensional representation of the three generators of SU(2), and not of the s_N generators of SU(N).

The dot flavor polarization carries the information about the mixture and superpositions of dot states contained in the density matrix. The modulus $|\boldsymbol{g}|$ is a measure for the purity in the one-particle sector, defined as $\gamma = \text{Tr}[(\rho_{N_e=1}/P_1)^2] = [1 + (N-1)(|\boldsymbol{g}|/P_1)^2]/N^{28}.$

Thus, maximal flavor polarization $|g_1| = 1$ corresponds to a pure state in which, in a properly chosen basis, one of the N dot levels is occupied with probability 1. All mixed or pure states with this specific dot level being empty are described by flavor-polarization vectors g_2 that satisfy the condition $g_1 \cdot g_2 = -1/(N-1)$. In contrast, vanishing flavor polarization corresponds to the maximally mixed state.

The notion of an s_N -dimensional flavor polarization vector is not only needed for the dot but also for each reservoir. The reservoir flavor polarization \mathbf{n}^r (with $|\mathbf{n}^r| \leq 1$) is defined by the decomposition

$$\Upsilon^r = \Gamma^r (\mathbb{1}_N + c_N \, \boldsymbol{n}^r \cdot \boldsymbol{\lambda}) \tag{2}$$

of the hybridization matrix, i.e., Γ^r and \mathbf{n}^r contain all microscopic details of the tunnel coupling. Full polarization, $|\mathbf{n}^r| = 1$, occurs when all channels couple to the same dot state, while vanishing polarization, $\mathbf{n}^r = 0$, corresponds to N channels that are coupled with equal strength to a different one of the N dot levels each.

To determine the components of \boldsymbol{g} and \boldsymbol{n}^r for given density and hybridization matrices, we make use of the orthogonality of the generators to arrive at $g_a =$ $N \operatorname{Tr}(\rho_{N_e=1}\lambda_a)/(2c_N)$ and $\Gamma^r n_a^r = \operatorname{Tr}(\Upsilon^r \lambda_a)/(2c_N)$. Finally, we remark that only a subset of the vectors \boldsymbol{g} or \boldsymbol{n}^r in the s_N -dimensional unit sphere describe flavor polarization, i.e., correspond to a (positive semidefinite) density or hybridization matrix^{26,27,29}.

IV. KINETIC EQUATION

The quantum-dot state, including its flavor polarization, is described by the reduced density matrix ρ with matrix elements $\rho_{\chi\chi'} = \langle |\chi'\rangle \langle \chi| \rangle$. The natural basis states $|\chi\rangle$ are the empty dot $|0\rangle$ and single occupation $|i\rangle$ of level i = 1, 2, ..., N. The diagonal entries $\rho_{\chi\chi}$ are the probabilities to find the dot in state $|\chi\rangle$, while the off-diagonals ρ_{ij} describe coherences between level i and j. In the weak-coupling and Markov regime, $t^{-1}, \Gamma \ll T$, the kinetic equations of $\rho_{\chi\chi'}$ read

$$\frac{d}{dt}\rho_{\chi\chi'} = -i(\epsilon_{\chi} - \epsilon_{\chi'})\rho_{\chi\chi'} + \sum_{\eta\eta'} W_{\chi\chi',\eta\eta'}\rho_{\eta\eta'} \,.$$
(3)

The generalized transition matrix elements $W_{\chi\chi',\eta\eta'}$ in Liouville space, represented as irreducible diagrams on the Keldysh contour, are calculated up to first order in Γ employing a real-time diagrammatic technique presented in^{30,31}, see App. A for details. The current I_r from the dot into reservoir r can then be calculated from ρ and a partial selection of diagrams.

In the coherent-sequential-tunneling regime, $|\Delta_{ij}| \lesssim \Gamma$, we express the kinetic equations in terms of the flavor polarization in a coordinate-free form that makes the SU(N) invariance explicit, see App. D. This is done by reading (3) as a matrix equation, inserting the flavor decompositions (1) and (2) for each appearing density and hybridization matrix, and using the relations $P_1 = \sum_{i=1}^{N} \rho_{ii}$ and $g_a = N \operatorname{Tr}(\rho_{N_e=1}\lambda_a)/(2c_N)$. We find $\frac{dP_1}{dt} = \sum_r \Gamma^r \left[N f_r^+(\epsilon) P_0 - f_r^-(\epsilon) \left(P_1 + (N-1) \mathbf{n}^r \cdot \mathbf{g} \right) \right]$,

for the total-occupation number and

$$\frac{d\boldsymbol{g}}{dt} = \left(\frac{d\boldsymbol{g}}{dt}\right)_{\rm acc} + \left(\frac{d\boldsymbol{g}}{dt}\right)_{\rm rel} + \left(\frac{d\boldsymbol{g}}{dt}\right)_{\rm rot}, \quad (5)$$

$$\left(\frac{d\boldsymbol{g}}{dt}\right)_{\rm acc} = \sum_{r} \Gamma^{r} \left[Nf_{r}^{+}(\epsilon)P_{0} - f_{r}^{-}(\epsilon)P_{1}\right]\boldsymbol{n}^{r}, \quad (6)$$

$$\left(\frac{d\boldsymbol{g}}{dt}\right)_{\rm rel} = -\sum_{r} \Gamma^{r} f_{r}^{-}(\epsilon) (\boldsymbol{g} + \boldsymbol{n}^{r} * \boldsymbol{g}), \qquad (7)$$

$$\left(\frac{d\boldsymbol{g}}{dt}\right)_{\rm rot} = \boldsymbol{B}_{\rm tot} \wedge \boldsymbol{g} \,, \tag{8}$$

for the flavor polarization. Here, $f_r^+(\epsilon) = 1/[\exp(\beta(\epsilon - \mu_r)) + 1]$ is the Fermi function with $\beta = 1/T$, $f_r^-(\epsilon) = 1 - f_r^+(\epsilon)$, $\mathbf{B}_{\text{tot}} = \mathbf{B} + \mathbf{B}_{\text{ex}}$, $\mathbf{B} = \text{Tr}(H_{\text{D}}^0 \boldsymbol{\lambda})/c_N$, $\mathbf{B}_{\text{ex}} = \sum_r \mathbf{B}_{\text{ex}}^r$, and

$$\boldsymbol{B}_{\mathrm{ex}}^{r} = \frac{\Gamma^{r}}{\pi} \left[\Re \psi \left(\frac{\pi + i\beta(\mu_{r} - \epsilon)}{2\pi} \right) - \psi \left(\frac{\pi + \beta\Lambda}{2\pi} \right) \right] \boldsymbol{n}^{r} ,$$
(9)

with the digamma function ψ . The star/wedge products $(\boldsymbol{x} * \boldsymbol{y})_a = c_N \sum_{bc} d_{abc} x_b y_c$ and $(\boldsymbol{x} \wedge \boldsymbol{y})_a = c_N \sum_{bc} f_{abc} x_b y_c$ are straightforward generalizations of those defined for the SU(3) case in³² and respect the SU(N) invariance. The equation for P_0 follows simply from $dP_0/dt = -dP_1/dt$.

The kinetic equations essentially generalize those for the spin in a quantum-dot spin valve² to arbitrary flavor number N. The equations show that dot occupation P_1 and flavor polarization \boldsymbol{g} are coupled. The scalar product $\boldsymbol{n}^r \cdot \boldsymbol{g}$ reflects how strongly the dot electron couples to reservoir r. This affects the rate of tunneling processes from the dot into r, see Eq. (4).

We have split the equation for $d\mathbf{g}/dt$ into three parts. The first part, (6), describes *flavor accumulation* due to tunneling between dot and flavor-polarized reservoirs. For each reservoir r, the contribution to flavor accumulation is proportional to \mathbf{n}^r .

The second term, (7), describes flavor relaxation. It can be written as $(d\boldsymbol{g}/dt)_{\rm rel} = -\sum_r \Gamma^r f_r^-(\epsilon) D^r \boldsymbol{g}$ by introducing the matrix D^r with matrix elements $D_{ac}^r =$

 $\delta_{ac} + c_N \sum_b d_{abc} n_b^r$. Because D^r is positive semidefinite (see App. C), the relaxation term always reduces the modulus of the flavor polarization, $(d|\boldsymbol{g}|/dt)_{\rm rel} \leq 0$. The matrix D^r differs from the identity matrix, which makes flavor relaxation *anisotropic*³³.

The last term, (8), describes *flavor rotation*. It can be rewritten as $(d\mathbf{g}/dt)_{\rm rot} = F\mathbf{g}$ by introducing the matrix F with matrix elements $F_{ac} = c_N \sum_b f_{abc} B_{\text{tot},b}$. Due to $f_{abc} = -f_{cba}$, F is skew symmetric and, therefore, generates an s_N -dimensional rotation³⁴. Two mechanisms lead to flavor rotation. The detuning-induced part B generalizes the Zeeman-field induced spin rotation in the SU(2)case. The contribution $B_{\rm ex}$ is induced by virtual tunneling of quantum-dot electrons into the flavor-polarized reservoirs and back. We call B_{ex} an exchange field, in analogy to the one leading to Larmor precession of the spin in quantum-dot spin valves^{1,2}. Besides its dependence on the reservoir flavor polarizations, its magnitude can be controlled via bias voltage, level positions, and coupling strengths, see Eq. (9). As the term in brackets in Eq. (9) is nonzero in the wide-band limit of large Λ , the individual reservoir exchange fields are nonzero for polarized reservoirs, and the total exchange field $\boldsymbol{B}_{\mathrm{ex}}$ can only vanish in highly symmetric setups where different B_{ex}^r cancel.

The flavor polarization affects transport through the quantum dot. In the coherent-sequential-tunneling regime, $|\Delta_{ij}| \lesssim \Gamma$, the current into reservoir r is

$$I_r = \Gamma^r \left[-Nf_r^+(\epsilon)P_0 + f_r^-(\epsilon) \left(P_1 + (N-1)\boldsymbol{n}^r \cdot \boldsymbol{g} \right) \right].$$
(10)

In the special case of a singly-occupied dot, $P_1 = 1$, and a flavor polarization \boldsymbol{g} satisfying $\boldsymbol{n}^r \cdot \boldsymbol{g} = -1/(N-1)$, no current flows into the reservoir. This *flavor blockade* appears since the states corresponding to \boldsymbol{g} decouple from the reservoir.

The kinetic equations (4)-(8) and the current formula (10) are the main results of our paper. They provide an intuitive picture of the dot dynamics and the electronic transport in terms of the flavor polarization. We emphasize the special role of the exchange field (9). Its dependence on the chemical potentials is responsible for the NDC at off-resonance bias voltages, where all Fermi functions are constant. The precise mechanism is discussed below for the simple example of a triple quantum dot, but the same reasoning applies to any setup with Nlevels in the coherent-sequential-tunneling regime. While current blockades due to coherence effects and resulting NDC have been widely studied³⁵⁻⁴⁶, this intuitive explanation of off-resonance NDC for generic N-level setups closes a gap in the literature.

In the opposite incoherent-sequential-tunneling regime of large detunings, $|\Delta_{ij}| \sim T \gg \Gamma$, the coherences can be neglected, and both contributions to the rotation term drop out. In that case, the kinetic equations simplify to the standard Fermi's golden rule rate equations, $d\rho_{ii}/dt = \sum_r [\Upsilon_{ii}^r f_r^+(\epsilon_i)\rho_{00} - \Upsilon_{ii}^r f_r^-(\epsilon_i)\rho_{ii}]$

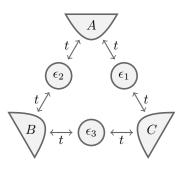


FIG. 1. Three reservoirs are coupled to two levels each. Nonzero tunnel couplings are chosen real and equal. A bias voltage V is applied such that $\mu_B = \mu_C = -\mu_A = V/2$.

and $d\rho_{00}/dt = -\sum_{i=1}^{N} d\rho_{ii}/dt$, as well as $I_r = \sum_i [-\Upsilon_{ii}^r f_r^+(\epsilon_i)\rho_{00} + \Upsilon_{ii}^r f_r^-(\epsilon_i)\rho_{ii}]$. Let us briefly consider the general case, where the lev-

Let us briefly consider the general case, where the levels are arranged in multiple groups of close-lying energies. This case can be treated straightforwardly by the formalism. All isolated levels enter the master equations via the Fermi's golden rule rate equations. Regarding groups of at least two close-lying levels, flavor equations must be set up for each group, defining adequate flavor polarizations from the projections of the density and hybridization matrices onto the subspace of states included in the group.

Finally, we remark that an additional spin degeneracy of the quantum-dot levels can be easily taken into account without doubling N. All presented formulas remain valid once $P_0 = \rho_{00}$ appearing on the r.h.s. is multiplied with a factor of 2, while ρ_{ij} is understood as $\sum_{\sigma} \rho_{i\sigma,j\sigma}$, i.e., spin affects the results only quantitatively. In the following example, we assume spin-less electrons.

V. EXAMPLE

We illustrate the usefulness of the concept of flavor polarization by analyzing the current through the triple-dot setup shown in Fig. 1. Each of the three reservoirs r = A, B, C couples symmetrically to two dot levels, such that $\Gamma^r = \Gamma/3$, and accommodates one channel only, which implies maximal flavor polarization $(|\boldsymbol{n}^r| = 1)$. We choose the standard Gell-Mann matrices⁴⁷ (see App. E for a list) as the generators of SU(3). Then, the explicit flavor-polarization vectors are given by $\mathbf{n}^A = (\sqrt{3}/2, 0, 0, 0, 0, 0, 0, 1/2),$ $\boldsymbol{n}^B = (0, 0, -\sqrt{3}/4, 0, 0, \sqrt{3}/2, 0, -1/4), \text{ and } \boldsymbol{n}^C =$ $(0, 0, \sqrt{3}/4, \sqrt{3}/2, 0, 0, 0, -1/4)$. The chemical potentials are set to $\mu_B = \mu_C = -\mu_A = V/2$, i.e., leads B and C can be combined into a single lead BC with flavor po-larization $n^{BC} = (n^B + n^C)/2$ and coupling strength $\Gamma^{BC} = 2\Gamma/3$. Using the flavor framework, we will be able to explain NDC and current blockades due to coherence effects (similar as reported in Refs.^{35–46}) in terms of flavor blockade and its lifting by flavor rotation.

In Fig. 2, we show the current into reservoir A for an

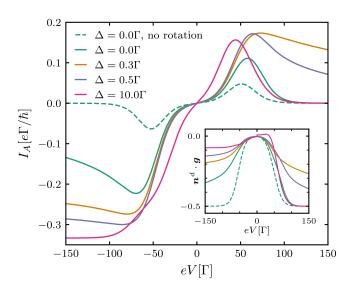


FIG. 2. Current-voltage characteristics for $\epsilon = 25\Gamma$ and detunings $\Delta_{13} = -\Delta_{23} = \Delta$ calculated with the flavor equations (4-10) (for $\Delta = 0, 0.3\Gamma, 0.5\Gamma$) and with Fermi's golden rule (for $\Delta = 10\Gamma$). For the dashed curve, the rotation term (8) has been omitted by hand. The inset shows the scalar product of drain and dot flavor polarization. Further parameters are $T = 5\Gamma$, $\Lambda = 1000\Gamma$.

average dot-level energy of $\epsilon = \epsilon_3 = 25\Gamma$ and symmetric detunings $\epsilon_{1/2} = \epsilon \pm \Delta$ as a function of bias voltage V. We find the expected increase in current as the chemical potentials approach the dot level energies. At larger voltages, the current exhibits signatures of quantum coherence for detunings of the order of Γ . For V < 0, lead *BC* is the drain electrode, $n^d = n^{BC}$. At large voltages and zero detuning, a full suppression of the current is obtained when omitting the rotation term (8) by hand (dashed line). In this case, the steady-state flavor polarization becomes $q = (1, 0, 0, -1, 0, -1, 0, 0)/\sqrt{3}$. which corresponds to the occupation of the dark state $|\psi_{123}\rangle = (|1\rangle + |2\rangle - |3\rangle)/\sqrt{3}$ that decouples from the drain, i.e., the flavor-blockade conditions $P_1 = 1$ and $\mathbf{n}^d \cdot \mathbf{g} = -1/(N-1) = -1/2$ are satisfied. The blockade is partially lifted when the exchange-field- and detuninginduced flavor rotation is taken into account (see solid lines and inset), as they rotate the flavor polarization away from the blocking orientation. The magnitude of the exchange field falls off like $\left| \ln(|V|/2\Lambda) \right|$ at large voltages, which explains the observed NDC. Since away from resonance, $|\mu_r - \epsilon| \gg T$, all Fermi functions are either 0 or 1, the voltage dependence of B_{ex} is the *sole* cause of the NDC appearing here. While the perfect blockade in the absence of flavor rotation is not a generic feature, this reasoning actually applies to NDC in any multilevel-dot model: The exchange field rotates the flavor polarization into an orientation that increases $n^d \cdot g$, i.e., couples more strongly to the drain, and an NDC appears because $|B_{ex}|$ decays with increasing voltage.

Returning to the model at hand, for large detuning

(pink line), coherences are absent. This implies that flavor rotations vanish, but as the dark state $|\psi_{123}\rangle$ is a coherent superposition, it is not occupied to begin with, and the current is not suppressed.

For V > 0, lead A becomes the drain electrode, $n^d = n^A$. Our maximally symmetric model shows (nongeneric) striking current signatures here, which can easily be explained in the flavor framework. At zero detuning (green line) the flavor polarization is q = $(-\sqrt{3}/2, 0, 0, 0, 0, 0, 0, 1/2)$, which corresponds to the occupation of the dark state $|\psi_{12}\rangle = (|1\rangle - |2\rangle)/\sqrt{2}$ and satis fies the flavor-blockade conditions $P_1 = 1$ and $n^d \cdot g =$ -1/2. In contrast to V < 0, flavor rotations do not restore the current since they cannot affect the dark state, as $\boldsymbol{n}^A \wedge \boldsymbol{g} = 0$ and $\boldsymbol{n}^{BC} \wedge \boldsymbol{g} = 0$. This changes with small $|\Delta|$, where the flavor is rotated by the detuninginduced field B. The resulting flavor is then affected by exchange-field-induced rotations, and similar as for V < 0, off-resonance NDC appears because of the Vdependence of the exchange field. For large detuning, current is suppressed again since once an electron enters level 3, it cannot leave anymore. However, compared to zero detuning, the physics involved is fundamentally different since the blockade can be understood in a simple Fermi's golden rule approach.

VI. CONCLUSION

We have introduced the concept of flavor polarization for the dynamics of N quantum-dot levels in the coherent-sequential-tunneling regime. The significance of the kinetic equations presented in this paper is threefold: Firstly, they constitute a unifying description of multilevel quantum dots. Secondly, they allow for an intuitive interpretation of the dynamics in these systems in terms of accumulation, relaxation, and rotation of a flavor-polarization vector. Thirdly, they isolate the entire bias-voltage dependence beyond the Fermi functions in a single term—the exchange field—which reveals flavor rotations as the origin of negative differential conductances in off-resonance regimes.

Our framework can straightforwardly be generalized to arbitrary occupations by introducing several dot flavor polarizations⁴⁸. Furthermore, it will be also very useful for strong dot-lead coupling by taking higherorder tunneling processes into account using, e.g., realtime renormalization group methods⁴⁹, where broadening and renormalization effects influence the resonance lineshapes⁵⁰, and the Kondo effect occurs in the cotunneling regime^{51–55}.

ACKNOWLEDGMENTS

We thank R. Harlander, C. Lindner, and S. Siccha for fruitful discussions. This work was supported by the Deutsche Forschungsgemeinschaft via RTG 1995 and CRC 1242 (Project No. 278162697). Simulations were performed with computing resources granted by RWTH Aachen University under project thes0595.

Appendix A: Diagrams

The generalized transition matrix elements $W_{\chi\chi',\eta\eta'}$ are represented as irreducible diagrams on the Keldysh contour. The physical time axis runs from left to right, while the Keldysh contour runs from left to right and then back again. The rules for the evaluation of a diagram $W_{\chi\chi',\eta\eta'}$ to first order in the tunneling strength Γ are:

- 1. Draw all topologically different diagrams with states η , η' to the left and χ , χ' to the right. Assign dot states and their energies to all Keldysh contour elements between vertices representing the tunneling Hamiltonian. Vertices are connected in pairs by directed tunneling lines that carry a reservoir index r and tunneling energy ω . A first-order diagram contains one tunneling line connecting two vertices on the far left and far right of the diagram.
- 2. Each segment between vertices gives a factor $1/(E + i0^+)$, with E being the difference of all energies going to the left minus all energies going to the right, including the tunneling line energy.
- 3. A tunneling line with index r going from a vertex where a dot state i is annihilated to a vertex where a dot state j is created implies a factor $\Upsilon_{ji}^r \bar{\rho}_r(\omega) f_r^{\pm}(\omega)/(2\pi)$, where $\bar{\rho}_r(\omega) = \rho_r(\omega)/\rho_0$, and $f_r^+(\omega)$ is to be taken if the line goes backward w.r.t. the Keldysh contour and $f_r^-(\omega)$ if it goes forward.
- 4. Assign a total prefactor (-i) and for each vertex on the lower contour a prefactor -1.
- 5. Sum over internal indices and integrate over the tunneling energy ω .

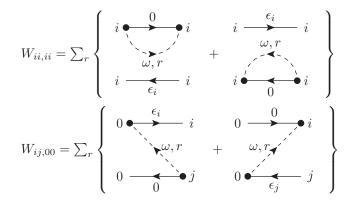


FIG. 3. Diagrams for two generalized transition matrix elements.

As an example, Fig. 3 shows the diagrams for two generalized transition matrix elements, with i, j = 1, ..., N labeling a dot level. According to the above rules, their values are in the limit of large Λ :

$$W_{ii,ii} = -i\sum_{r} \frac{\Upsilon_{ii}^{r}}{2\pi} \int d\omega \,\bar{\rho}_{r}(\omega) f_{r}^{-}(\omega) \left(\frac{1}{\epsilon_{i} - \omega + i0^{+}} + \frac{1}{\omega - \epsilon_{i} + i0^{+}}\right)$$

$$= -\sum_{r} \Upsilon_{ii}^{r} f_{r_{i}}^{-}(\epsilon_{i}), \qquad (A1)$$

$$W_{ij,00} = i\sum_{r} \frac{\Upsilon_{ij}^{r}}{2\pi} \int d\omega \,\bar{\rho}_{r}(\omega) f_{r}^{+}(\omega) \left(\frac{1}{\omega - \epsilon_{i} + i0^{+}} + \frac{1}{\epsilon_{j} - \omega + i0^{+}}\right)$$

$$= \sum_{r} \frac{\Upsilon_{ij}^{r}}{2} \left[\left(f_{r}^{+}(\epsilon_{i}) + f_{r}^{+}(\epsilon_{j}) \right) + i \left(\Omega_{r}(\epsilon_{i}) - \Omega_{r}(\epsilon_{j}) \right) \right], \qquad (A2)$$

with $\Omega_r(\epsilon_i) = \frac{1}{\pi} \left[\Re \psi \left(\frac{1}{2} + i \frac{\beta}{2\pi} (\mu_r - \epsilon_i) \right) - \psi \left(\frac{1}{2} + \frac{\beta \Lambda}{2\pi} \right) \right],$ where ψ is the digamma function.

The current into reservoir r reads to first order:

$$I_r = \sum_{\chi\eta\eta'} \sum_m m W^{rm}_{\chi\chi,\eta\eta'} \rho_{\eta\eta'} .$$
 (A3)

Here, $W_{\chi\chi,\eta\eta'}^{rm}$ are those first-order diagrams where the number of electrons entering reservoir r minus those leaving reservoir r is m.

Appendix B: Useful relations for the SU(N) generators

The generators λ_a of SU(N) fulfill the following relations

$$Tr(\lambda_a) = 0 \tag{B1}$$

$$\operatorname{Tr}(\lambda_a \lambda_b) = 2\delta_{ab} ,$$
 (B2)

$$[\lambda_a, \lambda_b]_{-} = 2i \sum_c f_{abc} \lambda_c , \qquad (B3)$$

$$[\lambda_a, \lambda_b]_+ = \frac{4}{N} \delta_{ab} + 2 \sum_c d_{abc} \lambda_c .$$
 (B4)

We can express the antisymmetric tensors f_{abc} and d_{abc} as

$$d_{abc} = \frac{1}{4} \operatorname{Tr} \left([\lambda_a, \lambda_b]_+ \lambda_c \right)$$
(B5)

$$f_{abc} = -\frac{i}{4} \operatorname{Tr} \left([\lambda_a, \lambda_b]_{-} \lambda_c \right)$$
(B6)

These relations will be used in the following proofs.

Appendix C: Semi-positivity of the relaxation matrix D^r

The relaxation matrix D^r is defined as

$$D_{ac}^r = \delta_{ac} + c_N \sum_b d_{abc} n_b^r , \qquad (C1)$$

or, equivalently,

$$D^r \boldsymbol{g} = \boldsymbol{g} + \boldsymbol{n}^r * \boldsymbol{g} \,. \tag{C2}$$

We need to show that D^r is positive semidefinite, i.e., $\boldsymbol{g} \cdot D^r \boldsymbol{g} \geq 0$ for any \boldsymbol{g} , to justify the interpretation of the corresponding term in the kinetic equation as a relaxation term. Using $\boldsymbol{g} \cdot \boldsymbol{g} = \sum_a g_a g_a$ and $\boldsymbol{g} \cdot (\boldsymbol{n}^r * \boldsymbol{g}) = c_N \sum_{abc} d_{abc} g_a n_b^r g_c = c_N \sum_{abc} d_{abc} g_a g_b n_c^r$, we get

$$\begin{split} \boldsymbol{g} \cdot \boldsymbol{D}^{r} \boldsymbol{g} &= \sum_{a} \left\{ g_{a} g_{a} + c_{N} \sum_{bc} d_{abc} g_{a} g_{b} n_{c}^{r} \right\} \\ &= \frac{1}{2} \sum_{ab} g_{a} g_{b} \operatorname{Tr}(\lambda_{a} \lambda_{b}) \\ &+ \frac{c_{N}}{4} \sum_{abc} \operatorname{Tr}\left([\lambda_{a}, \lambda_{b}]_{+} \lambda_{c}\right) g_{a} g_{b} n_{c}^{r} \\ &= \frac{1}{2} \operatorname{Tr}\left[(\boldsymbol{g} \cdot \boldsymbol{\lambda})^{2}\right] + \frac{c_{N}}{4} \operatorname{Tr}\left([\boldsymbol{g} \cdot \boldsymbol{\lambda}, \boldsymbol{g} \cdot \boldsymbol{\lambda}]_{+} \boldsymbol{n}^{r} \cdot \boldsymbol{\lambda}\right) \\ &= \frac{1}{2} \operatorname{Tr}\left[(\boldsymbol{g} \cdot \boldsymbol{\lambda})^{2}(\mathbb{1}_{N} + c_{N} \boldsymbol{n}^{r} \cdot \boldsymbol{\lambda})\right] \,. \end{split}$$

Since the hybridization matrix $\Upsilon^r = \Gamma^r (\mathbb{1}_N + c_N \, \boldsymbol{n}^r \cdot \boldsymbol{\lambda})$ is positive semidefinite and $\Gamma^r > 0$, we can use the decomposition $\mathbb{1}_N + c_N \, \boldsymbol{n}^r \cdot \boldsymbol{\lambda} = \sum_i \sigma_i |i\rangle \langle i|$, with $\sigma_i \geq 0$.

This yields

$$\boldsymbol{g} \cdot D^{r} \boldsymbol{g} = \frac{1}{2} \sum_{ij} \langle j | (\boldsymbol{g} \cdot \boldsymbol{\lambda})^{2} \sigma_{i} | i \rangle \langle i | j \rangle$$
$$= \frac{1}{2} \sum_{j} \sigma_{j} \langle j | (\boldsymbol{g} \cdot \boldsymbol{\lambda}) (\boldsymbol{g} \cdot \boldsymbol{\lambda}) | j \rangle$$
$$= \frac{1}{2} \sum_{j} \sigma_{j} \| \boldsymbol{g} \cdot \boldsymbol{\lambda} | j \rangle \|^{2} \ge 0.$$
(C3)

In the last line we have used the hermiticity of λ_a and $\sigma_j \geq 0$.

Appendix D: SU(N) invariance

Any $N \times N$ hermitian matrix M can be decomposed as $M = k \mathbb{1}_N + \boldsymbol{m} \cdot \boldsymbol{\lambda}$, with k and $m_a \in \mathbb{R}$. After a basis change $M \to \tilde{M} = U M U^{\dagger}$, we can decompose similarly $\tilde{M} = k \mathbb{1}_N + \tilde{\boldsymbol{m}} \cdot \boldsymbol{\lambda}$. The elements of $\tilde{\boldsymbol{m}}$ read:

$$\tilde{m}_{a} = \operatorname{Tr}(\tilde{M}\lambda_{a})/2$$

$$= \operatorname{Tr}(UMU^{\dagger}\lambda_{a})/2$$

$$= \sum_{b} m_{b} \operatorname{Tr}(U\lambda_{b}U^{\dagger}\lambda_{a})/2$$

$$= \sum_{b} R(U)_{ab}m_{b}, \qquad (D1)$$

or in matrix-vector notation $\tilde{\boldsymbol{m}} = R(U)\boldsymbol{m}$, where R(U) is the s_N -dimensional rotation matrix corresponding to the basis transformation U.

The kinetic equations are written in terms of P_0 and P_1 , which are obviously invariant under rotation, as well as $\boldsymbol{g}, \boldsymbol{n}^r$, and \boldsymbol{B} , which transform as vectors. To prove the form invariance of the kinetic equation under an SU(N) transformation of the basis, we need to show that the scalar product $\boldsymbol{x} \cdot \boldsymbol{y}$ transforms like a scalar and the star and wedge products $\boldsymbol{x} * \boldsymbol{y}$ and $\boldsymbol{x} \wedge \boldsymbol{y}$ like vectors.

Let us start with the invariance of the scalar product:

$$\begin{aligned} \boldsymbol{x} \cdot \boldsymbol{y} &= \sum_{a} x_{a} y_{a} \\ &= \frac{1}{2} \sum_{ab} x_{a} y_{b} \operatorname{Tr}(\lambda_{a} \lambda_{b}) \\ &= \frac{1}{2} \operatorname{Tr}\left[(\boldsymbol{x} \cdot \boldsymbol{\lambda}) (\boldsymbol{y} \cdot \boldsymbol{\lambda}) \right] \\ &= \frac{1}{2} \operatorname{Tr}\left[U(\boldsymbol{x} \cdot \boldsymbol{\lambda}) U^{\dagger} U(\boldsymbol{y} \cdot \boldsymbol{\lambda}) U^{\dagger} \right] \\ &= \frac{1}{2} \operatorname{Tr}\left[(\tilde{\boldsymbol{x}} \cdot \boldsymbol{\lambda}) (\tilde{\boldsymbol{y}} \cdot \boldsymbol{\lambda}) \right] \\ &= \tilde{\boldsymbol{x}} \cdot \tilde{\boldsymbol{y}} . \end{aligned}$$
(D2)

Next, we show the vector character of the star and wedge products by convincing ourselves that the combinations $(x * y) \cdot z$ and $(x \wedge y) \cdot z$ remain invariant under rotation. We find

$$(\boldsymbol{x} * \boldsymbol{y}) \cdot \boldsymbol{z} = c_N \sum_{abc} d_{abc} x_a y_b z_c$$

$$= \frac{c_N}{4} \sum_{abc} \operatorname{Tr} \left([\lambda_a, \lambda_b]_+ \lambda_c \right) x_a y_b z_c$$

$$= \frac{c_N}{4} \operatorname{Tr} \left\{ [(\boldsymbol{x} \cdot \boldsymbol{\lambda}), (\boldsymbol{y} \cdot \boldsymbol{\lambda})]_+ (\boldsymbol{z} \cdot \boldsymbol{\lambda}) \right\}$$

$$= \frac{c_N}{4} \operatorname{Tr} \left\{ [(\tilde{\boldsymbol{x}} \cdot \boldsymbol{\lambda}), (\tilde{\boldsymbol{y}} \cdot \boldsymbol{\lambda})]_+ (\tilde{\boldsymbol{z}} \cdot \boldsymbol{\lambda}) \right\}$$

$$= (\tilde{\boldsymbol{x}} * \tilde{\boldsymbol{y}}) \cdot \tilde{\boldsymbol{z}}, \qquad (D3)$$

as well as

$$(\boldsymbol{x} \wedge \boldsymbol{y}) \cdot \boldsymbol{z} = c_N \sum_{abc} f_{abc} x_a y_b z_c$$

= $-i \frac{c_N}{4} \sum_{abc} \operatorname{Tr} \left([\lambda_a, \lambda_b]_- \lambda_c \right) x_a y_b z_c$
= $-i \frac{c_N}{4} \operatorname{Tr} \left\{ [(\boldsymbol{x} \cdot \boldsymbol{\lambda}), (\boldsymbol{y} \cdot \boldsymbol{\lambda})]_- (\boldsymbol{z} \cdot \boldsymbol{\lambda}) \right\}$
= $-i \frac{c_N}{4} \operatorname{Tr} \left\{ [(\tilde{\boldsymbol{x}} \cdot \boldsymbol{\lambda}), (\tilde{\boldsymbol{y}} \cdot \boldsymbol{\lambda})]_- (\tilde{\boldsymbol{z}} \cdot \boldsymbol{\lambda}) \right\}$
= $(\tilde{\boldsymbol{x}} \wedge \tilde{\boldsymbol{y}}) \cdot \tilde{\boldsymbol{z}},$ (D4)

which completes the proof of the SU(N) invariance of the kinetic equations.

Appendix E: Explicit form of the Gell-Mann matrices

In the example of the triple quantum dot, we choose the standard Gell-Mann matrices for expressing the flavor-polarization vectors. These are given by:

$$\lambda_1 = \begin{pmatrix} 0 & 1 & 0 \\ 1 & 0 & 0 \\ 0 & 0 & 0 \end{pmatrix} \qquad \lambda_2 = \begin{pmatrix} 0 & -i & 0 \\ i & 0 & 0 \\ 0 & 0 & 0 \end{pmatrix} \qquad \lambda_3 = \begin{pmatrix} 1 & 0 & 0 \\ 0 & -1 & 0 \\ 0 & 0 & 0 \end{pmatrix}$$
(E1)

$$\lambda_4 = \begin{pmatrix} 0 & 0 & 1 \\ 0 & 0 & 0 \\ 1 & 0 & 0 \end{pmatrix} \qquad \lambda_5 = \begin{pmatrix} 0 & 0 & -i \\ 0 & 0 & 0 \\ i & 0 & 0 \end{pmatrix}$$
(E2)

$$\lambda_6 = \begin{pmatrix} 0 & 0 & 0 \\ 0 & 0 & 1 \\ 0 & 1 & 0 \end{pmatrix} \qquad \lambda_7 = \begin{pmatrix} 0 & 0 & 0 \\ 0 & 0 & -i \\ 0 & i & 0 \end{pmatrix} \qquad \lambda_8 = \frac{1}{\sqrt{3}} \begin{pmatrix} 1 & 0 & 0 \\ 0 & 1 & 0 \\ 0 & 0 & -2 \end{pmatrix}$$
(E3)

- ¹ Jürgen König and Jan Martinek, "Interaction-Driven Spin Precession in Quantum-Dot Spin Valves," Phys. Rev. Lett. 90, 166602 (2003).
- ² Matthias Braun, Jürgen König, and Jan Martinek, "Theory of transport through quantum-dot spin valves in the weak-coupling regime," Phys. Rev. B **70**, 195345 (2004).
- ³ Stephan Braig and Piet W. Brouwer, "Rate equations for Coulomb blockade with ferromagnetic leads," Phys. Rev. B **71**, 195324 (2005).
- ⁴ W. Rudziński, J. Barnaś, R. Świrkowicz, and M. Wilczyński, "Spin effects in electron tunneling through a quantum dot coupled to noncollinearly polarized ferromagnetic leads," Phys. Rev. B **71**, 205307 (2005).
- ⁵ Ireneusz Weymann, Jürgen König, Jan Martinek, Jozef Barnaś, and Gerd Schön, "Tunnel magnetoresistance of quantum dots coupled to ferromagnetic leads in the sequential and cotunneling regimes," Phys. Rev. B **72**, 115334 (2005).
- ⁶ R. Hornberger, S. Koller, G. Begemann, A. Donarini, and M. Grifoni, "Transport through a double-quantum-dot system with noncollinearly polarized leads," Phys. Rev. B 77, 245313 (2008).
- ⁷ M. Hell, B. Sothmann, M. Leijnse, M. R. Wegewijs, and J. König, "Spin resonance without spin splitting," Phys. Rev. B **91**, 195404 (2015).
- ⁸ N. M. Gergs, S. A. Bender, R. A. Duine, and D. Schuricht, "Spin Switching via Quantum Dot Spin Valves," Phys. Rev. Lett. **120**, 017701 (2018).
- ⁹ L. Y. Zhang, C. Y. Wang, Y. G. Wei, X. Y. Liu, and D. Davidović, "Spin-polarized electron transport through nanometer-scale Al grains," Phys. Rev. B **72**, 155445 (2005).
- ¹⁰ K. Hamaya, M. Kitabatake, K. Shibata, M. Jung, M. Kawamura, K. Hirakawa, T. Machida, T. Taniyama, S. Ishida, and Y. Arakawa, "Electric-field control of tunneling magnetoresistance effect in a Ni/InAs/Ni quantumdot spin valve," Appl. Phys. Lett. **91**, 022107 (2007).
- ¹¹ A.D. Crisan, S. Datta, J.J. Viennot, M.R. Delbecq, A. Cottet, and T. Kontos, "Harnessing spin precession with dissipation," Nature Comm. 7, 10451 (2016).
- ¹² Di Xiao, Wang Yao, and Qian Niu, "Valley-Contrasting Physics in Graphene: Magnetic Moment and Topological Transport," Phys. Rev. Lett. **99**, 236809 (2007).
- ¹³ John R. Schaibley, Hongyi Yu, Genevieve Clark, Pasqual

Rivera, Jason S. Ross, Kyle L. Seyler, Wang Yao, and Xiaodong Xu, "Valleytronics in 2D materials," Nature Reviews Materials **1**, 16055 (2016).

- ¹⁴ A. W. Holleitner, C. R. Decker, H. Qin, K. Eberl, and R. H. Blick, "Coherent Coupling of Two Quantum Dots Embedded in an Aharonov-Bohm Interferometer," Phys. Rev. Lett. 87, 256802 (2001).
- ¹⁵ Jürgen König and Yuval Gefen, "Aharonov-Bohm interferometry with interacting quantum dots: Spin configurations, asymmetric interference patterns, bias-voltageinduced Aharonov-Bohm oscillations, and symmetries of transport coefficients," Phys. Rev. B **65**, 045316 (2002).
- ¹⁶ T. Hatano, T. Kubo, Y. Tokura, S. Amaha, S. Teraoka, and S. Tarucha, "Aharonov-Bohm Oscillations Changed by Indirect Interdot Tunneling via Electrodes in Parallel-Coupled Vertical Double Quantum Dots," Phys. Rev. Lett. **106**, 076801 (2011).
- ¹⁷ Michele Governale, Marco G. Pala, and Jürgen König, "Real-time diagrammatic approach to transport through interacting quantum dots with normal and superconducting leads," Phys. Rev. B 77, 134513 (2008).
- ¹⁸ A. Vidan, R. M. Westervelt, M. Stopa, M. Hanson, and A. C. Gossard, "Triple quantum dot charging rectifier," Appl. Phys. Lett. 85, 3602–3604 (2004).
- ¹⁹ L. Gaudreau, S. A. Studenikin, A. S. Sachrajda, P. Zawadzki, A. Kam, J. Lapointe, M. Korkusinski, and P. Hawrylak, "Stability Diagram of a Few-Electron Triple Dot," Phys. Rev. Lett. **97**, 036807 (2006).
- ²⁰ D. Schröer, A. D. Greentree, L. Gaudreau, K. Eberl, L. C. L. Hollenberg, J. P. Kotthaus, and S. Ludwig, "Electrostatically defined serial triple quantum dot charged with few electrons," Phys. Rev. B **76**, 075306 (2007).
- ²¹ M. C. Rogge and R. J. Haug, "Two-path transport measurements on a triple quantum dot," Phys. Rev. B 77, 193306 (2008).
- ²² M. H. Hettler, W. Wenzel, M. R. Wegewijs, and H. Schoeller, "Current Collapse in Tunneling Transport through Benzene," Phys. Rev. Lett. **90**, 076805 (2003).
- ²³ D. Darau, G. Begemann, A. Donarini, and M. Grifoni, "Interference effects on the transport characteristics of a benzene single-electron transistor," Phys. Rev. B **79**, 235404 (2009).
- ²⁴ R. Alicki and K. Lendi, *Quantum Dynamical Semigroups* and Applications, Lecture Notes in Physics, Vol. 717

(Springer Verlag Berlin Heidelberg, 2007).

- ²⁵ The numerical values of these constants depends on the chosen set of generators. A straightforward choice are the generalized Gell-Mann matrices⁵⁶.
- ²⁶ Mark S. Byrd and Navin Khaneja, "Characterization of the positivity of the density matrix in terms of the coherence vector representation," Phys. Rev. A 68, 062322 (2003).
- ²⁷ Gen Kimura, "The Bloch Vector for N-Level Systems," Phys. Lett. A **314**, 339 – 349 (2003).
- ²⁸ The scaling by P_1 in this definition ensures that the purity takes the usual values $\gamma \in [1/N, 1]$.
- ²⁹ L. Jakóbczyk and M. Siennicki, "Geometry of Bloch vectors in two-qubit system," Phys. Lett. A **286**, 383 – 390 (2001).
- ³⁰ Jürgen König, Jörg Schmid, Herbert Schoeller, and Gerd Schön, "Resonant tunneling through ultrasmall quantum dots: Zero-bias anomalies, magnetic-field dependence, and boson-assisted transport," Phys. Rev. B 54, 16820 (1996).
- ³¹ Jürgen König, Herbert Schoeller, and Gerd Schön, "Zero-Bias Anomalies and Boson-Assisted Tunneling Through Quantum Dots," Phys. Rev. Lett. **76**, 1715 (1996).
- ³² K. S. Mallesh and N. Mukunda, "The algebra and geometry of SU(3) matrices," Pramana - J Phys 49, 371 – 383 (1997).
- ³³ An exception is the SU(2) case, where the *d*'s are vanishing, which makes spin relaxation in quantum-dot spin valves *isotropic*².
- ³⁴ Similar rotations of coherence vectors have been discussed in the context of quantum optics⁵⁶ and open quantum systems in general²⁴.
- ³⁵ J. Chen, M. A. Reed, A. M. Rawlett, and J. M. Tour, "Large On-Off Ratios and Negative Differential Resistance in a Molecular Electronic Device," Science **286**, 1550–1552 (1999).
- ³⁶ B. Michaelis, C. Emary, and C. W. J. Beenakker, "Allelectronic coherent population trapping in quantum dots," Europhys. Lett. **73**, 677–683 (2006).
- ³⁷ Clive Emary, "Dark states in the magnetotransport through triple quantum dots," Phys. Rev. B 76, 245319 (2007).
- ³⁸ C. Payette, G. Yu, J. A. Gupta, D. G. Austing, S. V. Nair, B. Partoens, S. Amaha, and S. Tarucha, "Coherent Three-Level Mixing in an Electronic Quantum Dot," Phys. Rev. Lett. **102**, 026808 (2009).
- ³⁹ Christina Pöltl, Clive Emary, and Tobias Brandes, "Twoparticle dark state in the transport through a triple quantum dot," Phys. Rev. B 80, 115313 (2009).
- ⁴⁰ Maria Busl, Rafael Sánchez, and Gloria Platero, "Control of spin blockade by ac magnetic fields in triple quantum dots," Phys. Rev. B **81**, 121306(R) (2010).
- ⁴¹ Andrea Donarini, Georg Begemann, and Milena Grifoni, "Interference effects in the Coulomb blockade regime: Current blocking and spin preparation in symmetric nanojunctions," Phys. Rev. B 82, 125451 (2010).
- 42 I. Weymann, B.R. Bułka, and J. Barnaś, "Dark states in

transport through triple quantum dots: The role of cotunneling," Phys. Rev. B 83, 195302 (2011).

- ⁴³ Bingqian Xu and Yonatan Dubi, "Negative differential conductance in molecular junctions: an overview of experiment and theory," J. Phys.: Condens. Matter 27, 263202 (2015).
- ⁴⁴ K. Wrześniewski and I. Weymann, "Dark states in spin-polarized transport through triple quantum dot molecules," Phys. Rev. B **97**, 075425 (2018).
- ⁴⁵ Andrea Donarini, Michael Niklas, Michael Schafberger, Nicola Paradiso, Christoph Strunk, and Milena Grifoni, "Coherent population trapping by dark state formation in a carbon nanotube quantum dot," Nature Communications **10**, 381 (2019).
- ⁴⁶ Michael Niklas, Andreas Trottmann, Andrea Donarini, and Milena Grifoni, "Fano stability diagram of a symmetric triple quantum dot," Phys. Rev. B **95**, 115133 (2017).
- ⁴⁷ Murray Gell-Mann, "Symmetries of Baryons and Mesons," Phys. Rev. **125**, 1067 (1962).
- ⁴⁸ Martin T. Maurer, Jürgen König, and Herbert Schoeller, unpublished.
- ⁴⁹ Herbert Schoeller, "Dynamics of open quantum systems," in Computing Solids - Models, ab-initio methods and supercomputing, Lecture Notes of the 45th IFF Spring School 2014 (Forschungszentrum Jülich GmbH, 2014).
- ⁵⁰ Carsten J. Lindner, Fabian B. Kugler, Volker Meden, and Herbert Schoeller, "Renormalization group transport theory for open quantum systems: Charge fluctuations in multilevel quantum dots in and out of equilibrium," Phys. Rev. B **99**, 205142 (2019).
- ⁵¹ Stefan Göttel, Frank Reininghaus, and Herbert Schoeller, "Generic fixed point model for pseudo-spin-¹/₂ quantum dots in nonequilibrium: Spin-valve systems with compensating spin polarizations," Phys. Rev. B **92**, 041103 (2015).
- ⁵² R. López, T. Rejec, J. Martinek, and R. Žitko, "SU(3) Kondo effect in spinless triple quantum dots," Phys. Rev. B 87, 035135 (2013).
- ⁵³ Carsten J. Lindner, Fabian B. Kugler, Herbert Schoeller, and Jan von Delft, "Flavor fluctuations in three-level quantum dots: Generic SU(3) Kondo fixed point in equilibrium and non-Kondo fixed points in nonequilibrium," Phys. Rev. B **97**, 235450 (2018).
- ⁵⁴ Michael Arnold, Tobias Langenbruch, and Johann Kroha, "Stable Two-Channel Kondo Fixed Point of an SU(3) Quantum Defect in a Metal: Renormalization-Group Analysis and Conductance Spikes," Phys. Rev. Lett. **99**, 186601 (2007).
- ⁵⁵ J. Paaske, A. Rosch, P. Wölfle, N. Mason, C. M. Marcus, and J. Nygård, "Non-equilibrium singlet-triplet Kondo effect in carbon nanotubes," Nat. Phys. 2, 460–464 (2006).
- ⁵⁶ F. T. Hioe and J. H. Eberly, "N-Level Coherence Vector and Higher Conservation Laws in Quantum Optics and Quantum Mechanics," Phys. Rev. Lett. 47, 838 (1981).