Fragility of spectral clustering for networks with an overlapping structure

Chihiro Noguchi*

Department of Mathematical and Computing Science, Tokyo Institute of Technology, 2-12-1 Ookayama, Meguro-ku, Tokyo, Japan

Tatsuro Kawamoto

Artificial Intelligence Research Center, National Institute of Advanced Industrial Science and Technology, 2-3-26 Aomi, Koto-ku, Tokyo, Japan (Dated: November 25, 2021)

Overlapping communities are commonly observed in real-world networks. This is a motivation to develop overlapping community detection methods, because methods for non-overlapping communities may not perform well. However, deterioration mechanism of the detection methods used for non-overlapping communities have rarely been investigated theoretically. Here, we analyze accuracy of spectral clustering, which does not consider overlapping structures, by using the replica method from statistical physics. Our analysis on an overlapping stochastic block model reveals how the structural information is lost from the leading eigenvector because of the overlapping structure.

I. INTRODUCTION

A graph or a network that represents related data is a common data structure in multivariate statistics, machine learning, and statistical mechanics. Identifying densely connected subgraphs—community detection—is useful for graph analysis. Such subgraphs (or the corresponding node set) are referred to as communities. Spectral clustering is a popular community detection algorithm that is efficient yet highly accurate on random graph models [1–4]. Nevertheless, spectral clustering often fails to identify plausible communities when it is applied to real-world networks. This is presumably because of specific features of real-world networks that are missing in simple random graph models. To fill this discrepancy, in this paper, we theoretically investigate how overlapping of communities affects accuracy of spectral clustering. We will give precise definitions of a community, an overlapping community, and the accuracy of clustering in Sec. II.

We denote an undirected graph as G = (V, E), where V (|V| = N) is a set of nodes and E (|E| = m) is a set of edges. The graph is represented by the $N \times N$ adjacency matrix A, where $A_{ij} = 1$ when a pair of nodes i and j is connected by an edge and $A_{ij} = 0$ otherwise. The adjacency matrix of graphs with strong (Fig. 1a) and weak (Fig. 1b) non-overlapping community structures are illustrated in Fig. 1.

To identify the community structure, spectral clustering [5] computes the leading eigenvalues and eigenvectors of a regularized adjacency matrix; in this paper, as an example, we focus on the so-called modularity matrix [6] as the regularized adjacency matrix. When the community structure can be clearly identified, the isolated leading eigenvectors have relevant information of the communities, while a bulk of eigenvalues emerges from the randomness of a graph. For example, Fig. 1c shows the spectral density of the modularity matrix corresponding to the adjacency matrix in Fig. 1a. In this case, the largest eigenvalue is clearly separated from the bulk of eigenvalues, and we can extract two communities using the isolated leading eigenvector. On the other hand, Fig. 1d shows the case corresponding to the adjacency matrix in Fig. 1b. The eigenvalue correlated to the community structure is buried in the bulk of eigenvalues, and the spectral density is no longer distinguishable from that of a uniformly random graph. The phase transition point that the eigenvalues do not exhibit community structure at all is referred to as the (algorithmic) detectability limit [1, 7, 8] of spectral clustering.

As a tool for theoretical analysis, we use the replica method that originated from statistical physics. It enables us to calculate the ensemble average over random graph instances. As a result, we obtain a detectability phase diagram that indicates the effect of overlapping on spectral clustering.

Several existing studies have investigated the fragility, i.e., lack of robustness, of spectral clustering. Owing to the fact that real-world networks have more complex structures than a simple random graph, the studies have considered the fragility in case of, e.g., adversarial perturbations [9], noise perturbations [10, 11], tangles and cliques [12], and localization of eigenvectors [7, 8, 13]. In this paper, we analyze the effect of the overlapping structure on the graph spectra. Specifically, we found that, when the size of the community overlap is increased, it is the isolated eigenvalue that is mainly affected. On the other hand, it is the bulk of eigenvalues that is mainly affected when the density of the community overlap is increased.

Noted that identifying an overlapping community structure itself is not a goal of this paper. There are in fact many algorithms for such a purpose [14–22]. To identify or to assess an overlapping community structure, one should use a suitable algorithm. Usually, however, we do not a priori know whether communities are over-

^{*} noguchi.c.aa@m.titech.ac.jp

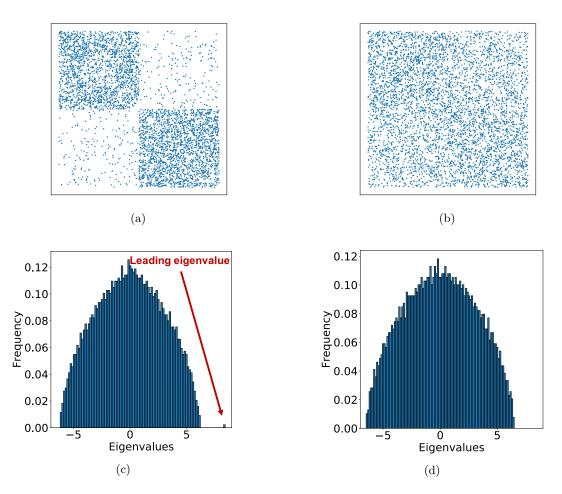


FIG. 1: Adjacency matrices of graphs with a non-overlapping structure and the corresponding histograms of the bulk of eigenvalues of the modularity matrix. (a, c) Nodes in the same communities are more densely connected internally than externally (strong community structure). (b, d) All nodes are connected with almost the same probability (weak community structure).

lapped. Moreover, even when it is the case, it is hard to imagine that the spectral clustering becomes completely useless. Thus, we investigate how the signal of structural heterogeneity remains in the spectral clustering, although it may not be the best algorithm to use.

The rest of the paper is organized as follows. In Sec. II, we introduce the overlapping random graph models that we consider. In Sec. III, we provide the replica analysis for the graph spectra of the random graph model. In Sec. IV, we show the results and their interpretation obtained by the replica analysis. Finally, Sec. V presents a discussion.

II. OVERLAPPING STOCHASTIC BLOCK MODEL

Throughout this paper, we consider a class of random graph models called the stochastic block model (SBM). It is a random graph model that has a preassigned (planted)

modular structure. Here, as a particular case of the SBM, we introduce the overlapping SBM. Although we focus only on the so-called canonical SBM in the main text, its microcanonical counterpart [23, 24] (see Appendix B for a detailed definition) is also analyzed in Appendix B 2.

A. Canonical SBM

Before considering the overlapping SBM, we first introduce the (canonical) SBM with a general structure. We define a *block* as a node set in which the nodes are statistically equivalent. A graph with K blocks is generated from the SBM as follows. For each node of the graph, we preassigned a block label $\mathbf{t} = [t_i] \ t_i \in \{1, \dots, K\} \ (i \in V)$. Then, each pair of nodes (i, j) is connected by an edge with probability $\rho_{t_i t_j}$ independently and randomly; this probability is provided as an element of the $K \times K$ affinity matrix $\boldsymbol{\rho} = [\rho_{kl}], \ 0 \le \rho_{kl} \le 1$. Therefore, the probability

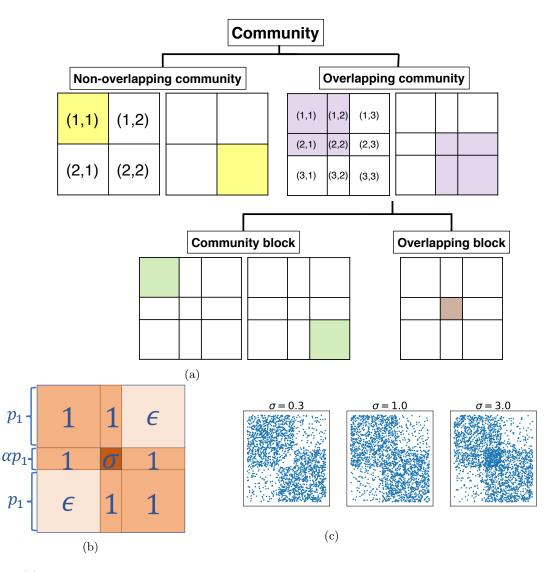


FIG. 2: (a) Classification chart of communities and blocks using schematic pictures of adjacency matrices. Communities are classified into non-overlapping and overlapping communities, and an overlapping community consists of nodes in community blocks and nodes in an overlapping block. Each matrix element represents a pair of block labels, i.e., the corresponding set of node pairs. (b) Structure of the overlapping SBM that we consider. The node sets incident on the (1, 1) and (3, 3) elements correspond to the community blocks, while the node set incident on the (2, 2) element corresponds to the overlapping block. α , ϵ , and σ are the fraction of the overlapping block size, the inverse of the community structure strength, and the density of the overlapping block, respectively. The value of each block corresponds to an element of affinity matrix (5) divided by ρ_{in} . (c) Adjacency matrices of graph instances of the overlapping SBM with $\sigma = 0.3, 1$, and 3.

of a graph instance is expressed as

$$P(A|K, t, \rho) = \prod_{i < j} \rho_{t_i t_j}^{A_{ij}} (1 - \rho_{t_i t_j})^{1 - A_{ij}}.$$
 (1)

Here, because we consider undirected simple graphs, we assume that $A_{ii} = 0$ and $A_{ij} = A_{ji}$. Moreover, we focus on sparse graphs throughout this paper; i.e., we assume $\rho_{rs} = O(1/N)$ for all r and s. When every matrix element of ρ is equal, the model becomes the so-called Erdős–Rényi random graph model. We also introduce a vector that represents the block-size distribution as

 $\boldsymbol{p} = [p_k] \ (k \in \{1, \dots, K\}),$ where $p_k = \sum_{i=1}^N \delta_{k, t_i} / N$ ($\delta_{a,b}$ represents Kronecker's delta).

For example, a two-block SBM is parameterized as

$$\boldsymbol{p} = (p_1, p_2), \tag{2}$$

$$\boldsymbol{\rho} = \begin{pmatrix} \rho_{\rm in} & \rho_{\rm out} \\ \rho_{\rm out} & \rho_{\rm in} \end{pmatrix} = \begin{pmatrix} 1 & \epsilon \\ \epsilon & 1 \end{pmatrix} \rho_{\rm in}. \tag{3}$$

Here, edges in the (1, 1) and (2, 2) elements have the same generation probability ρ_{in} . In contrast, edges in the (1, 2)and (2, 1) elements have the generation probability ρ_{out} ; $\epsilon = \rho_{\rm out}/\rho_{\rm in}$ is a parameter that controls the strength of the community structure. We define *non-overlapping* communities as node sets incident on the (1, 1) and (2, 2) elements, as illustrated in Fig. 2a.

B. Overlapping canonical SBM

We define the overlapping SBM as the three-block SBM that has parameters

$$p = (p_1, p_2, p_3),$$
 (4)

$$\boldsymbol{\rho} = \begin{pmatrix} \rho_{\rm in} & \rho_{\rm in} & \rho_{\rm out} \\ \rho_{\rm in} & \sigma \rho_{\rm in} & \rho_{\rm in} \\ \rho_{\rm out} & \rho_{\rm in} & \rho_{\rm in} \end{pmatrix} = \begin{pmatrix} 1 & 1 & \epsilon \\ 1 & \sigma & 1 \\ \epsilon & 1 & 1 \end{pmatrix} \rho_{\rm in}.$$
(5)

Here, \boldsymbol{p} and $\boldsymbol{\rho}$ are illustrated in Fig. 2b. As illustrated in Fig. 2a, we define the node sets incident on the sets of elements $\{(1,1), (1,2), (2,1), (2,2)\}$ and $\{(2,2), (2,3$ (3,2), (3,3) as overlapping communities, respectively; edges therein have the same generation probability $\rho_{\rm in}$, except for the (2,2) element. Within the overlapping communities, we define the node sets incident on the (1,1) and (3,3) elements as *community blocks* and the node set incident on the (2,2) element as an overlap*ping block.* We let the edge generation probability of the (1,3) and (3,1) elements be $\rho_{out} (= \epsilon \rho_{in})$. The edge generation probability of the (2,2) element is parametrized as $\sigma \rho_{\rm in}$; σ is a parameter that controls the density of the overlapping block. Adjacency matrices with different values of σ are exemplified in Fig. 2c (see Appendix E for the relationship between this overlapping SBM and the mixed-membership SBM [18].)

We define the average degree of each block $c = (c_1, c_2, c_3)$, where the degree of a node is the number of edges connected to the node. The ratio c_1/c_2 can also be expressed as $(1+\alpha+\epsilon)/(\sigma\alpha+2)$ using the affinity matrix elements, where we introduced $\alpha \equiv p_2/p_1$. Therefore, the parameters of the overlapping SBM are constrained as

$$c_1(\sigma\alpha + 2) = c_2(1 + \alpha + \epsilon). \tag{6}$$

For simplicity, we assume the symmetry between the community blocks, i.e., $p_1 = p_3$ and $c_1 = c_3$. We assume that the affinity matrix is symmetric, owing to the fact that we consider undirected graphs.

A technically interesting aspect of the present analysis is that this is a model-inconsistent scenario; while the overlapping SBM that we consider consists of three blocks, we consider the partitioning into two nonoverlapping communities.

How to evaluate the accuracy of the spectral clustering on the overlapping SBM is an arguable issue. In this paper, we evaluate whether the community blocks are identified correctly and neglect the partitioning with respect to the overlapping block. That is, we define an accuracy of a partition as

Accuracy
$$\equiv \max\left\{f(\hat{t}), f\left(\mathcal{P}(\hat{t})\right)\right\},\$$

$$f(\hat{t}) = \frac{1}{N(p_1 + p_3)} \left(\sum_{i \in V_1} \delta_{\hat{t}_i, 1} + \sum_{i \in V_3} \delta_{\hat{t}_i, 2}\right).$$
 (7)

Here, $\sum_{i \in V_k}$ is the sum over the node indices belonging to the *k*th block, $\hat{t} = [\hat{t}_i]$ ($\hat{t}_i \in \{1, 2\}$) is the inferred nonoverlapping community label of node *i*. The operator \mathcal{P} permutes the inferred labels; namely, $\hat{t}_i = 1$ is replaced by $\hat{t}_i = 2$ and vice versa. The maximization is required to eliminate the degrees of freedom by permutation.

III. REPLICA ANALYSIS

We now calculate the spectrum of the overlapping SBM and show that a phase transition point of the largest eigenvalue exhibits the detectability limit. It should be noted that the same result is obtained in the case of the microcanonical SBM (Appendix B 2).

A. Spectrum and the detectability limit of the overlapping SBM

As an example of a regularized adjacency matrix, we consider the modularity matrix. Each element of the matrix is defined as

$$M_{ij} = A_{ij} - \frac{d_i d_j}{2m},\tag{8}$$

where $d_i \ (= \sum_{j=1}^N A_{ij})$ is the degree of a node *i* and *m* (= |E|) is the total number of the edges. Partitioning into two non-overlapping communities can be identified by the eigenvector of the largest eigenvalue. Thus, our goal is to solve the following maximization problem.

$$\lambda(M) = \frac{1}{N} \max_{\boldsymbol{x}} \boldsymbol{x}^{\top} M \boldsymbol{x}, \quad \text{subj. to } \boldsymbol{x}^{\top} \boldsymbol{x} = N, \quad (9)$$

where $\lambda(M)$ is the largest eigenvalue of M, and \boldsymbol{x}^{\top} is the transpose of a vector \boldsymbol{x} . This problem can be expressed as

$$f(M,\beta) = -\frac{1}{\beta N} \log Z(M,\beta), \qquad (10)$$

$$\lambda(M) = -2\lim_{\beta \to \infty} f(M, \beta), \tag{11}$$

$$Z(M,\beta) = \int d\boldsymbol{x} e^{\frac{\beta}{2}\boldsymbol{x}^{\top}M\boldsymbol{x}}\delta(\boldsymbol{x}^{\top}\boldsymbol{x}-N), \qquad (12)$$

where $Z(M,\beta)$ is the partition function. The constraint (9) is imposed by the delta function in (12), and taking $\beta \to \infty$ in (11) leads to the maximization of the exponent of the exponential function in (12). Because we are

interested in the typical behavior of the graph instances, we analyze

$$[\lambda(M)]_M = 2 \lim_{\beta \to \infty} \frac{1}{\beta N} \left[\log Z(M, \beta) \right]_M, \qquad (13)$$

where $[\cdots]_M$ represents the ensemble average over graph instances. Unfortunately, it is difficult to calculate the average $[\log Z(M,\beta)]_M$ analytically. To overcome this difficulty, we use the replica trick, namely,

$$\left[\log Z(M,\beta)\right]_M = \lim_{n \to 0} \frac{\partial}{\partial n} \log[Z^n(M,\beta)]_M.$$
(14)

Here, the exponent n in $[Z^n]_M$ is a real value. However, we treat n as an integer for a moment. In the end, we perform the analytic continuation to the real value. This treatment is termed the replica method. From Eq. (12), the *n*th moment the partition function is obtained as

$$[Z^{n}(M,\beta)]_{M} = \int \left(\prod_{a=1}^{n} d\boldsymbol{x}_{a} \delta(\boldsymbol{x}_{a}^{\top} \boldsymbol{x}_{a} - N)\right) \left[\exp\left(\frac{\beta}{2} \sum_{a} \boldsymbol{x}_{a}^{\top} M \boldsymbol{x}_{a}\right)\right]_{M}$$
(15)

where $a \in \{1, \ldots, n\}$ is an index of n identical copies. For further calculations, we introduce several order parameters and approximations. Detailed calculations are described in Appendix A. As a result, the average largest eigenvalue in the limit of $N \to \infty$ is obtained by the following saddle-point (extremum) condition of nine auxiliary variables $(\phi, \Omega, \hat{\Omega}, m_{1k}, m_{2k}, \hat{m}_{1k}, \hat{m}_{2k}, a_k, \hat{a}_k)$.

$$\begin{aligned} [\lambda(M)]_{M} &= \inf_{\substack{\phi,\Omega,\hat{\Omega},m_{1k},m_{2k},\hat{m}_{1k},\hat{m}_{2k},a_{k},\hat{a}_{k}}} \left\{ \phi + 2\hat{\Omega}\Omega - \Omega^{2} \\ &+ \frac{1}{2}N\sum_{k,k'} W_{kk'} \left(\frac{a_{k'} \left(m_{2k} - \frac{2\hat{\Omega}}{\sqrt{c}} + \frac{4\hat{\Omega}^{2}}{c} \right) + 2m_{1k'} \left(m_{1k} - \frac{2\hat{\Omega}}{\sqrt{c}} \right) + a_{k}m_{2k'}}{a_{k}a_{k'} - 1} - \frac{m_{2k} - \frac{2\hat{\Omega}}{\sqrt{c}}m_{1k} + \frac{4\hat{\Omega}^{2}}{c}}{a_{k}} - \frac{m_{2k'}}{a_{k'}} \right) \\ &- \sum_{k} p_{k}c_{k} \left(\frac{m_{2k} + 2m_{1k}\hat{m}_{1k} + \hat{m}_{2k}}{a_{k} - \hat{a}_{k}} - \frac{m_{2k'}}{a_{k'}} \right) \\ &+ \frac{1}{N}\sum_{k}\sum_{i\in V_{k}}\sum_{d=0}^{\infty} \frac{\mathcal{P}_{c_{k}}(d)}{\phi - d\hat{a}_{k}} \left(d\hat{m}_{2k} + d(d-1)\hat{m}_{1k}^{2} \right) \right\}. \end{aligned}$$

$$\tag{16}$$

Here, W_{kl} and \bar{c} are defined as $W_{kl} \equiv p_k \rho_{kl} p_l$ and $\bar{c} \equiv 2m/N$, respectively. $\mathcal{P}_{c_k}(d)$ is the Poisson probability mass function of degree d of each node in block k that has expectation c_k . m_{1k} is the the mean of the largest eigenvector elements that corresponds to the kth block. m_{1k} plays an important role in the derivation of the detectability limit. Definitions and interpretations of the other auxiliary variables are omitted here, because they are not directly relevant to the detectability limit (see Appendix A for the precise definitions).

The detectability limit is derived by solving the equations of the nine auxiliary variables. In particular, m_{11} $(= -m_{13})$ plays an important role for the detectability limit. When $m_{11}^2 > 0$, the spectral clustering retains the ability to detect the community structure better than a random guess (detectable condition). On the other hand, when $m_{11}^2 = 0$, the result of spectral clustering is uncorrelated to the planted structure (undetectable condition). Accordingly, the phase transition point is derived by the condition $m_{11}^2 = 0$. This corresponds to the condition that the largest eigenvalue is buried in the bulk of the eigenvalues, as we mentioned in Introduction.

IV. ACCURACY OF THE SPECTRAL CLUSTERING ON THE OVERLAPPING SBM

In this section, using the results obtained by the replica analysis, we show how the size and density of the overlapping block affect the spectrum. We also check the validity of our analytical calculations by comparing them to the results of numerical experiments. Here, we use the microcanonical SBM in the numerical experiments instead of the canonical SBM. Here, for a technical reason that we describe in Appendix B 4, we use the microcanonical counterpart of the SBM. We used graph-tool [25] to generate graph instances of the microcanonical SBM.

A. Detectability phase diagram and the leading eigenvalue

First, to observe the overall dependency of overlapping structures, we show the detectability phase diagram. Figure 3 shows the detectability phase diagram of the (ϵ, α) plane. As mentioned above, ϵ is the parameter that controls the strength of the community structure

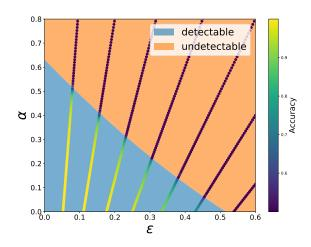


FIG. 3: Detectability phase diagram of the (ϵ, α) plane. The model parameters are set to $c_1 = 10$ and $\sigma = 2$. Along the line of the results of the numerical experiments determined by constraint (6), degree c_2 takes a fixed value. The lines in this figure, from left to right, correspond to the values of c_2 from 19 to 11.

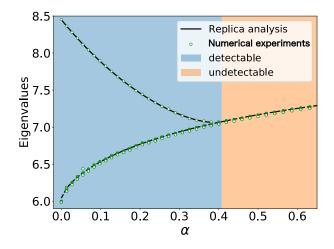


FIG. 4: Eigenvalues derived by the replica analysis as a function of α . We set $c_1 = 10$, $c_2 = 18$, and $\sigma = 2$. The solid and dashed lines represent the isolated leading eigenvalues and the bulk edges of eigenvalues, respectively. The boundary between the blue and orange regions represents the detectability limit. The green dots represent the top ten eigenvalues computed in the numerical experiments.

and $\alpha = p_2/p_1$ is the ratio of the overlapping block and a community block. The boundary between the blue and orange regions represents the detectability limit of the spectral clustering predicted by the replica analysis. The dots represent the results of the numerical experiments; the color gradient represents the accuracy defined in Eq. (7). We can see that both boundaries are in a good agreement. Note that the numerical experiment is possible only on specific curves in the parameter space because of constraint (6), and c_2 can take only natural numbers in the microcanonical SBM. In this experiment, we set $c_1 = 10$ and $\sigma = 2$. Then, the range c_2 can take is restricted between 11 and 19 because of the assortative condition $0 \le \epsilon \le 1$. This phase diagram is the result that shows how fragile the spectral clustering is against the overlapping structure.

Figure 4 shows the leading eigenvalue and the edge of the bulk of the eigenvalues¹, which are predicted by the replica analysis, and the top ten eigenvalues computed in the numerical experiments. We can confirm that the replica analysis accurately describes the behavior of numerical experiments. When α is small, the leading eigenvalue is separated from the bulk of the eigenvalues. As α increases, the leading eigenvalue approaches the bulk of the eigenvalues. As we described in Introduction, when it reaches the bulk of the eigenvalues, the spectral clustering loses ability to detect the community structure, i.e., the detectability limit. Note the value of ϵ also varies according to (6) as α varies. Thus, the horizontal axis in Fig. 4 corresponds to the line in Fig. 3 with $c_2 = 18$.

B. Effects of the size of the overlapping structure

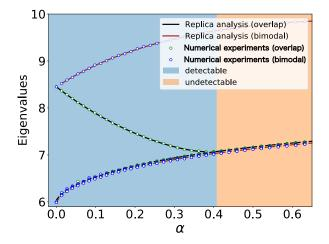
We now investigate the effect of the overlapping structure on the accuracy of the spectral clustering when we increase the size of the overlapping block. Because the overlapping block can have denser (or sparser) edge density than the other blocks, the average degree also increases (or decreases) accordingly, as the size of the overlapping block increases. This implies that the width of the bulk of the eigenvalues is trivially influenced, because the bulk is known to depend on the average degree [1].

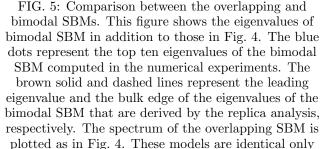
However, it is not trivial if it is the only effect. Namely, the overlapping structure may affect the isolated eigenvalue or the bulk in another way. To assess the effect of the overlapping structure rather than the effect of the average degree, we compare the overlapping SBM with the model with no overlapping structures but that has the same degree distribution as the overlapping SBM. In the case of the microcanonical overlapping SBM, the degree distribution is bimodal: all the nodes in the overlapping block have the same degree, while all the other nodes have the other degree. Therefore, we consider the nonoverlapping SBM with a bimodal degree distribution (see Appendix C for a detailed definition). We assume that the sizes of the blocks are equal. Hereafter, we refer to this model as the bimodal SBM.

Figure 5 shows the bulks of eigenvalues and the leading eigenvalues of the overlapping and bimodal SBMs.

¹ The edge of the bulk of eigenvalue is derived as the largest eigenvalue under the undetectable condition.







when $\alpha = 0$. However, their bulk edges should coincide when $\alpha = 0$ and $\alpha = 1$. For the value of ϵ of the bimodal SBM, we used the same value as the overlapping SBM,

which varies as α increases owing to constraint (6).

We can confirm that both bulk edges almost coincide. In contrast, the leading eigenvalue of the bimodal SBM is separated from the bulk in the whole space, while that of the overlapping SBM approaches to its bulk as α increases. This indicates that the increase of the size of the overlapping block mainly affects the leading eigenvalue instead of the bulk.

The fact that the bulk is not considerably affected is not very trivial. If we take a closer look, the bulk edges do not exactly coincide in Fig. 5, although the deviation is very small. This is because the models are not identical even when there is no community structure (i.e., $\epsilon = 1$). When $\alpha = 0$, the two models reduce to the c_1 -regular SBM. Thereby, their bulk edges become equal to $2\sqrt{c_1-1}$. When $\alpha = 1$, the overlapping SBM becomes a uniform (one block) model with (average) degree c_2 , while the bimodal SBM has the community structure with (average) degree c_2 . However, the bulk edge of the SBM with no overlapping blocks depends only on its average degree. Thus, although the models are not identical, their bulk edges are both $2\sqrt{c_2-1}$.

C. Effects of the density of the overlapping structure

Next, we investigate how density σ of the overlapping block affects the detectability. As mentioned in the previous subsection, the higher density of the overlapping block trivially makes the width of the bulk of the eigenvalues expand wider.

Figures 6a–6b show the detectability phase diagram derived by the replica analysis and the results of the corresponding numerical experiments for $\sigma = 0.5$ and 2. Notably, the detectable region is wider when σ is small. This indicates that the higher density deteriorates the detectability more significantly.

Let us examine σ dependency. Figure 7a shows the α dependencies derived by the replica analysis of the canonical SBM. They are the isolated leading largest eigenvalues and the bulk of the eigenvalues for $\sigma = 0, 0.5, 1, 1.5$, and 2. Interestingly, the isolated largest eigenvalue does not depend on σ considerably. In contrast, the bulk is highly dependent on σ . This indicates that the deterioration of the detectability due to σ is caused by the expansion of the bulk rather than the shrinkage of the isolated leading eigenvalue. Figure 7b similarly shows the ϵ dependencies. Again, we can see that the isolated largest eigenvalue does not depend on σ considerably while the bulk is highly dependent.

Notably, we cannot test the result of Fig. 7a directly in numerical experiments, because α cannot be varied continuously as ϵ is fixed. This is due to the constraints of the microcanonical SBM. Similarly, in Fig. 7b, ϵ cannot be varied continuously as α is fixed. Nevertheless, we can draw smooth curves in the replica analysis, because we consider the canonical SBM that is not subject to the constraints of the microcanonical SBM. Importantly, the results of the microcanonical SBM coincide with those of the canonical SBM with the regular approximation at the points where the microcanonical SBM is realizable. We also note that (Appendix B 2) the distinction between the canonical and microcanonical SBMs is invisible in infinite graph size limits.

V. SUMMARY

We investigated the effect of the size and the density of the overlapping block on the accuracy of spectral clustering using the replica method. Both larger size and higher density help the isolated eigenvalue to be buried in the bulk of the eigenvalues, i.e., deteriorate the detectability. Importantly, however, their mechanisms are strikingly different. We found that increasing the size of the overlapping block has a prominent effect on making the isolated eigenvalue smaller (Fig. 5). In contrast, increasing the density of the overlapping block makes the bulk width larger, while the isolated eigenvalue remains almost the same (Fig. 7a).

According to our findings, the results of the replica



8

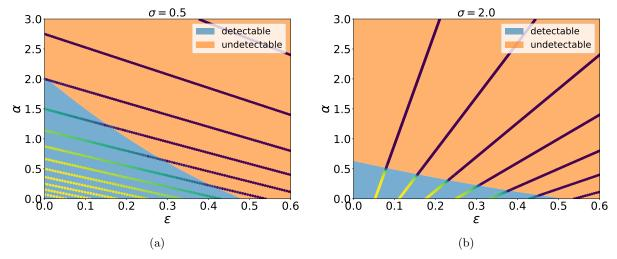


FIG. 6: Detectability phase diagram of the (ϵ, α) plane for $\sigma = 0.5$, 2 and $c_1 = 10$. A detailed explanation is provided in the caption of Fig. 3.

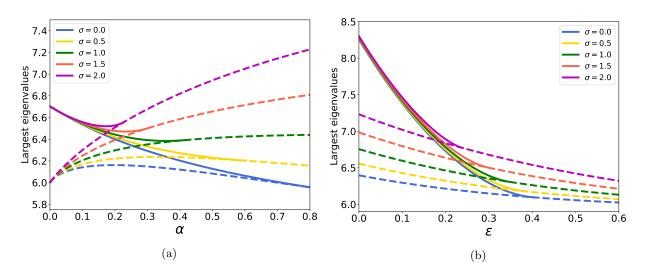


FIG. 7: (a) Isolated eigenvalues (solid lines) and bulk edges (dashed lines) as a function of α for $\sigma = 0, 0.5, 1, 1.5, 2$. Parameters are set to $c_1 = 10$ and $\epsilon = 0.3$. The value of degree c_2 varies according to (6). (b) Isolated eigenvalues (solid lines) and bulk edges (dashed lines) as a function of ϵ . α is fixed as 0.3. Other experimental conditions are identical to those of Fig. 7a.

analysis are consistent with those of the numerical experiments. This indicates that the detectability phase transition of the spectral clustering in the present setting is regarded as a phenomenon that can be understood in the scope of the mean-field theory.

Although spectral clustering typically deals with nonoverlapping structures, we showed that it is also possible to analyze the model-inconsistent case, such as the overlapping SBM. It is possible, in principle, to investigate even more complex situations using the replica method. However, for example, we would need to deal with saddlepoint equations with many variables if we were to analyze a general three-block SBM. Therefore, we believe that the present model is an extreme case where the analytical calculation is executable and the results are interpretable.

VI. ACKNOWLEDGEMENTS

This study was funded by the New Energy and Industrial Technology Development Organization (NEDO), JSPS KAKENHI No. 18K18127 (T.K.) and JST CREST Grant Number JPMJCR1912.

- R. R. Nadakuditi and M. E. J. Newman, Graph spectra and the detectability of community structure in networks, Physical review letters 108, 188701 (2012).
- [2] F. Krzakala, C. Moore, E. Mossel, J. Neeman, A. Sly, L. Zdeborová, and P. Zhang, Spectral redemption in clustering sparse networks, Proceedings of the National Academy of Sciences **110**, 20935 (2013).
- [3] E. Mossel, J. Neeman, and A. Sly, Belief propagation, robust reconstruction and optimal recovery of block models, in *Conference on Learning Theory* (2014) pp. 356– 370.
- [4] E. Abbe, J. Fan, K. Wang, and Y. Zhong, Entrywise eigenvector analysis of random matrices with low expected rank, arXiv preprint arXiv:1709.09565 (2017).
- [5] U. Von Luxburg, A tutorial on spectral clustering, Statistics and computing 17, 395 (2007).
- [6] M. E. J. Newman, Modularity and community structure in networks, Proceedings of the national academy of sciences 103, 8577 (2006).
- [7] T. Kawamoto and Y. Kabashima, Limitations in the spectral method for graph partitioning: Detectability threshold and localization of eigenvectors, Physical Review E 91, 062803 (2015).
- [8] T. Kawamoto and Y. Kabashima, Detectability of the spectral method for sparse graph partitioning, EPL (Europhysics Letters) 112, 40007 (2015).
- [9] L. Stephan and L. Massoulié, Robustness of spectral methods for community detection, arXiv preprint arXiv:1811.05808 (2018).
- [10] Z. Li, J. Liu, S. Chen, and X. Tang, Noise robust spectral clustering, in 2007 IEEE 11th International Conference on Computer Vision (IEEE, 2007) pp. 1–8.
- [11] S. Balakrishnan, M. Xu, A. Krishnamurthy, and A. Singh, Noise thresholds for spectral clustering, in Advances in Neural Information Processing Systems (2011) pp. 954–962.
- [12] E. Abbe, E. Boix, P. Ralli, and C. Sandon, Graph powering and spectral robustness, arXiv preprint arXiv:1809.04818 (2018).
- [13] P. Zhang, Robust spectral detection of global structures in the data by learning a regularization, in Advances in Neural Information Processing Systems (2016) pp. 541– 549.
- [14] G. Palla, I. Derényi, I. Farkas, and T. Vicsek, Uncovering the overlapping community structure of complex networks in nature and society, nature 435, 814 (2005).
- [15] Y.-Y. Ahn, J. P. Bagrow, and S. Lehmann, Link communities reveal multiscale complexity in networks, nature 466, 761 (2010).
- [16] A. R. Benson, D. F. Gleich, and J. Leskovec, Higherorder organization of complex networks, Science **353**, 163 (2016).
- [17] T. P. Peixoto, Model selection and hypothesis testing for large-scale network models with overlapping groups, Physical Review X 5, 011033 (2015).
- [18] E. M. Airoldi, D. M. Blei, S. E. Fienberg, and E. P. Xing, Mixed membership stochastic blockmodels, Journal of machine learning research 9, 1981 (2008).
- [19] F. Wang, T. Li, X. Wang, S. Zhu, and C. Ding, Community discovery using nonnegative matrix factorization, Data Mining and Knowledge Discovery 22, 493 (2011).

- [20] I. Psorakis, S. Roberts, M. Ebden, and B. Sheldon, Overlapping community detection using bayesian nonnegative matrix factorization, Physical Review E 83, 066114 (2011).
- [21] J. Yang and J. Leskovec, Overlapping community detection at scale: a nonnegative matrix factorization approach, in *Proceedings of the sixth ACM international conference on Web search and data mining* (2013) pp. 587–596.
- [22] M. Rosvall, A. V. Esquivel, A. Lancichinetti, J. D. West, and R. Lambiotte, Memory in network flows and its effects on spreading dynamics and community detection, Nature communications 5, 1 (2014).
- [23] T. P. Peixoto, Bayesian stochastic blockmodeling, arXiv preprint arXiv:1705.10225 (2017).
- [24] T. P. Peixoto, Nonparametric bayesian inference of the microcanonical stochastic block model, Physical Review E 95, 012317 (2017).
- [25] T. P. Peixoto, The graph-tool python library. figshare (2014), DOI: https://doi. org/10.6084/m9. figshare 1164194 (2014).
- [26] Y. Kabashima and H. Takahashi, First eigenvalue/eigenvector in sparse random symmetric matrices: influences of degree fluctuation, Journal of Physics A: Mathematical and Theoretical 45, 325001 (2012).
- [27] G. Biroli and R. Monasson, A single defect approximation for localized states on random lattices, Journal of Physics A: Mathematical and General **32**, L255 (1999).

Appendix A: Derivation of the spectrum and the detectability limit of the canonical SBM

The goal of this appendix is to derive saddle-point expression of the average largest eigenvalue (16). Note that a similar calculation using the replica method can be found in Refs. [7, 8, 26]. We start with the average of nth moment of the partition function

$$\begin{split} &[Z^{n}(M,\beta)]_{M} \\ &= \int \left(\prod_{a=1}^{n} d\boldsymbol{x}_{a} \delta(\boldsymbol{x}_{a}^{\top} \boldsymbol{x}_{a} - N)\right) \left[\exp\left(\frac{\beta}{2} \sum_{a} \boldsymbol{x}_{a}^{\top} M \boldsymbol{x}_{a}\right)\right]_{M} \\ &= \int \left(\prod_{a=1}^{n} d\boldsymbol{x}_{a} \delta(\boldsymbol{x}_{a}^{\top} \boldsymbol{x}_{a} - N)\right) \\ &\times \left[\exp\left(-\frac{\beta}{2} \sum_{a} \left(\boldsymbol{\gamma}^{\top} \boldsymbol{x}_{a}\right)^{2}\right) \exp\left(\frac{\beta}{2} \sum_{a} \boldsymbol{x}_{a}^{\top} A \boldsymbol{x}_{a}\right)\right]_{A} \\ &(A1) \end{split}$$

where $\gamma_i \equiv d_i / \sqrt{2m}$. Introducing order parameters

$$\Omega_a = \frac{1}{\sqrt{N}} \sum_i \gamma_i x_{ia}, \quad (a \in \{1, \dots, n\}), \tag{A3}$$

we can recast exponential factor $e^{-\frac{\beta}{2}\sum_{a}(\boldsymbol{\gamma}^{\top}\boldsymbol{x}_{a})^{2}}$ in (A2) as

(A9) can be approximated as

$$\exp\left(-\frac{\beta}{2}\sum_{a}\left(\gamma^{\top}\boldsymbol{x}_{a}\right)^{2}\right)$$

$$=\int\prod_{a}d\Omega_{a}\delta\left(\Omega_{a}-\frac{1}{\sqrt{N}}\sum_{i}\gamma_{i}\boldsymbol{x}_{ia}\right)\exp\left(-\frac{\beta N}{2}\sum_{a}\Omega_{a}^{2}\right)$$
(A4)
$$=\int\prod_{a}\frac{\beta N}{2\pi}d\Omega_{a}d\hat{\Omega}_{a}e^{-\frac{\beta N}{2}\sum_{a}\left(\Omega_{a}^{2}-2\Omega_{a}\hat{\Omega}_{a}\right)}e^{-\beta\sqrt{N}\sum_{ia}\hat{\Omega}_{a}\gamma_{i}\boldsymbol{x}_{ia}}$$
(A5)

$$= \int \prod_{a} \frac{\beta N}{2\pi} d\Omega_a d\hat{\Omega}_a e^{-\frac{\beta N}{2} \sum_a (\Omega_a^2 - 2\Omega_a \hat{\Omega}_a)} \prod_{ij} e^{-\frac{\beta}{\sqrt{c}} \sum_a \hat{\Omega}_a A_{ij}}$$
(A6)

We have set $\bar{c} \equiv 2m/N$. Moreover, $\hat{\Omega}_a$ is the auxiliary variable that is conjugate to Ω_a . To derive this expression, we transformed the delta function to

$$\delta\left(\sqrt{N}\Omega_a - \sum_i \gamma_i x_{ia}\right)$$
$$= \int_{-i\infty}^{+i\infty} \frac{\beta\sqrt{N}}{2\pi} d\hat{\Omega}_a e^{\beta\sqrt{N}\hat{\Omega}_a(\sqrt{N}\Omega_a - \sum_i \gamma_i x_{ia})}.$$
 (A7)

Inserting Eq. (A6) into the exponential factor in (A2), we obtain

$$\begin{bmatrix} \exp\left(\frac{\beta}{2}\sum_{a}\boldsymbol{x}_{a}^{\top}M\boldsymbol{x}_{a}\right) \end{bmatrix}_{M} \\ = \int \prod_{a} \frac{\beta N}{2\pi} d\Omega_{a} d\hat{\Omega}_{a} e^{-\frac{\beta N}{2}(\Omega_{a}^{2}-2\Omega_{a}\hat{\Omega}_{a})} \\ \times \prod_{i < j} \sum_{A_{ij} \in \{0,1\}} \rho_{t_{i}t_{j}}^{A_{ij}} (1-\rho_{t_{i}t_{j}})^{1-A_{ij}} e^{\beta \sum_{a} A_{ij} x_{ia} \left(x_{ja} - \frac{2\hat{\Omega}_{a}}{\sqrt{\varepsilon}}\right)}$$

$$(A8)$$

$$\approx \int \prod_{a} \frac{\beta N}{2\pi} d\Omega_{a} d\hat{\Omega}_{a} e^{-\frac{\beta N}{2} (\Omega_{a}^{2} - 2\Omega_{a} \hat{\Omega}_{a})} \times \prod_{i < j} \exp\left(\log(1 - \rho_{t_{i}t_{j}}) + \rho_{t_{i}t_{j}} e^{\beta \sum_{a} x_{ia} (x_{ja} - \frac{2\hat{\Omega}_{a}}{\sqrt{c}})}\right).$$
(A9)

Here, we took the configuration average over the canonical SBM (1) and approximated $\frac{\rho_{t_i t_j}}{1-\rho_{t_i t_j}} \approx \rho_{t_i t_j}$ by using the fact that $\rho_{t_i t_j} = O(N^{-1})$.

Let us now introduce the order-parameter functions

$$Q_{k}(\boldsymbol{u}) = \frac{1}{p_{k}N} \sum_{i \in V_{k}} \prod_{a} \delta(u_{a} - x_{ia}), \quad (k \in \{1, \dots, K\})$$
(A10)

where $\sum_{i \in V_k}$ is the sum over the node indices that belong to the *kth* block. Then, the last exponential factor in

$$\exp\left(\sum_{i < j} \rho_{t_i t_j} e^{\beta \sum_a x_{ia}(x_{ja} - \frac{2\hat{\Omega}_a}{\sqrt{c}})}\right)$$
$$\approx \exp\left(\frac{N^2}{2} \int \prod_a du_a dv_a e^{\beta u_a \left(v_a - \frac{2\hat{\Omega}_a}{\sqrt{c}}\right)} \times \sum_{kk'} Q_k(\boldsymbol{u}) W_{kk'} Q_{k'}(\boldsymbol{u})\right), \quad (A11)$$

 x_{ia} where we approximated that the contribution from the diagonal elements is negligible, and we defined $W_{kk'} \equiv p_k \rho_{kk'} p_{k'}$. Inserting Eq. (A11) into (A9), Eq. (A1) is now expressed as

Here, we use the expansion of the delta function

$$\delta\left(\boldsymbol{x}_{a}^{\top}\boldsymbol{x}_{a}-N\right)=\int_{-i\infty}^{+i\infty}\frac{\beta d\phi_{a}}{4\pi}e^{-\frac{\beta}{2}\phi_{a}\left(\sum_{i}x_{ia}^{2}-N\right)}$$
(A13)

and the identity

$$1 = \prod_{k} p_{k} N \int \frac{DQ_{k}}{2\pi}$$

$$\times \delta \left(\sum_{i \in V_{k}} z_{i} \prod_{a=1}^{n} \delta(x_{ia} - \mu_{a}) - p_{k} N Q_{k}(\boldsymbol{\mu}) \right) \quad (A14)$$

$$= \prod_{k} p_{k} N \int \frac{DQ_{k} D\hat{Q}_{k}}{2\pi} \exp\left(\sum_{k} \int d\boldsymbol{\mu} \hat{Q}_{k}(\boldsymbol{\mu}) \right)$$

$$\times \left(\sum_{i \in V_{k}} z_{i} \prod_{a=1}^{n} \delta(x_{ia} - \mu_{a}) - p_{k} N Q_{k}(\boldsymbol{\mu}) \right) \right). \quad (A15)$$

Here, $\int DQ_k$ is the functional integral with respect to $Q_k(\boldsymbol{\mu})$, and $\hat{Q}_k(\boldsymbol{\mu})$ was introduced as the conjugate of $Q_k(\boldsymbol{\mu})$. To derive Eq. (A15), we used the expansion of the delta function. By inserting the identity, we can focus on $Q_k(\boldsymbol{\mu})$ corresponding to the replacement in (A10). Note that without the insertion of the identity, the replacement of (A10) becomes invalid. From these, we can recast

Eq. (A12) as

$$\begin{split} &[Z^{n}(M,\beta)]_{M} \\ &= \int \prod_{a} \frac{d\phi_{a}}{4\pi} \int \prod_{a} \frac{\beta N}{2\pi} d\hat{\Omega}_{a} d\Omega_{a} \int \prod_{k} \frac{p_{k} N}{2\pi} D\hat{Q}_{k} DQ_{k} \\ &\times \exp\left(-\frac{\beta N}{2} \sum_{a} (\Omega_{a}^{2} - 2\Omega_{a}\hat{\Omega}_{a} - \phi_{a}) + \sum_{i < j} \log(1 - \rho_{t_{i}t_{j}}) \right. \\ &- \sum_{k} p_{k} N L_{k}(Q_{k}, \hat{Q}_{k}) + K(\{Q_{k}\}) \\ &+ \sum_{k} \sum_{i \in V_{k}} \log M_{i,k}(\hat{Q}_{k}, \{\phi_{a}\}) \right), \end{split}$$
(A16)

where

$$K(\{Q_k\}) = \frac{N^2}{2} \int \prod_a du_a dv_a e^{\beta u_a \left(v_a - \frac{2\Omega_a}{\sqrt{c}}\right)} \times \sum_{kk'} Q_k(\boldsymbol{u}) W_{kk'} Q_{k'}(\boldsymbol{v}), \qquad (A17)$$

$$L_k(Q_k, \hat{Q}_k) = \int d\boldsymbol{u} Q_k(\boldsymbol{u}) \hat{Q}_k(\boldsymbol{u}), \qquad (A18)$$

$$M_{i,k}(\hat{Q}_k, \{\phi_a\}) = \int \prod_a dx_a e^{\hat{Q}_k(x_i) - \frac{\beta}{2} \sum_a \phi_a x_{ia}^2}.$$
 (A19)

Here, we assume the functional form of $Q_k(\boldsymbol{u})$ and $\hat{Q}_k(\boldsymbol{u})$ are restricted to Gaussian mixtures. This indicates that $Q_k(\boldsymbol{u})$ and $\hat{Q}_k(\boldsymbol{u})$ can be expressed as

$$Q_{k}(\boldsymbol{u}) = q_{k}^{0} \int dAdH q_{k}(A, H) \left(\frac{\beta A}{2\pi}\right)^{\frac{n}{2}} \\ \times \exp\left(-\frac{\beta A}{2} \sum_{a} \left(\mu_{a} - \frac{H}{A}\right)^{2}\right), \qquad (A20)$$
$$\hat{Q}_{k}(\boldsymbol{u}) = \hat{q}_{k}^{0} \int d\hat{A}d\hat{H}\hat{q}_{k}(\hat{A}, \hat{H}) \exp\left(\frac{\beta}{2} \sum_{a} \left(\hat{A}\mu_{a}^{2} + 2\hat{H}\mu_{a}\right)\right), \qquad (A21)$$

where $q_k(A, H)$ is the weight of a Gaussian distribution with the mean and precision parameter equal to H/A and H, respectively. $\hat{q}_k(\hat{A}, \hat{H})$ is defined analogously. q_k^0 and \hat{q}_k^0 are the normalization constants; it can be deduced that $q_k^0 = 1$ and $\hat{q}_k^0 = c_k$ from the saddle-point conditions when n = 0. Inserting Eq. (A20) and (A21) into (A17)– (A19), we have

$$K(\{Q_k\}) = \frac{N^2}{2} \sum_{kk'} W_{kk'} \int dA dH q_k(A, H) \int dA' dH' q_{k'}(A', H') \left(\frac{AA'}{AA' - 1}\right)^{-\frac{n}{2}} \times \exp\left[\sum_a \frac{\beta}{2} \left(\frac{A' \left(H - \frac{2\hat{\Omega}_a}{\sqrt{c}}\right)^2 + 2 \left(H - \frac{2\hat{\Omega}}{\sqrt{c}}\right) H' + AH'^2}{AA' - 1} - \frac{\left(H - \frac{2\hat{\Omega}_a}{\sqrt{c}}\right)^2}{A} - \frac{H'^2}{A}\right)\right],$$
(A22)

$$L_{k}(Q_{k},\hat{Q}_{k}) = \int dA dH d\hat{A} \hat{H}q_{k}(A,H)\hat{q}_{k}(\hat{A},\hat{H}) \left(\frac{A}{A-\hat{A}}\right)^{\frac{n}{2}} \exp\left[\frac{n\beta}{2}\left(\frac{(H+\hat{H})^{2}}{A-\hat{A}}-\frac{H^{2}}{A}\right)\right],$$
 (A23)

$$M_{i,k}(\hat{Q}_k, \{\phi_a\}) = \left(\frac{2\pi}{\beta}\right)^{\frac{n}{2}} \sum_{d=0}^{\infty} \frac{c_k^d}{d!} \int \prod_{g=1}^d \left(d\hat{A}_g d\hat{H}_g \hat{q}_k(\hat{A}_g, \hat{H}_g)\right) \prod_a \left(\phi_a - \sum_g \hat{A}_g\right)^{-\frac{1}{2}} \exp\left(\frac{\beta}{2} \frac{\left(\sum_g \hat{H}_g\right)^2}{\phi_a - \sum_g \hat{A}_g}\right).$$
(A24)

To derive Eq. (A24), we expanded the exponential as $e^{\hat{Q}_k(\boldsymbol{x}_i)} = \sum_{d=0}^{\infty} \frac{1}{d!} \hat{Q}_k^d(\boldsymbol{x}_i).$

Hereafter, let us assume no distinction among the variables with different replica indices, i.e., $\phi_a = \phi$, $\Omega_a = \Omega$,

and $\hat{\Omega}_a = \hat{\Omega}$. This is referred to as the *replica symmet*ric assumption. We insert Eq. (A22)–(A24) into (A16) under this assumption. Then, we obtain the following saddle-point equation for the average largest eigenvalue from Eqs. (10), (11), and (14) as

$$\begin{split} [\lambda(M)]_{M} &= 2 \lim_{\beta \to \infty} \frac{1}{\beta N} \lim_{n \to 0} \frac{\partial}{\partial n} \log[Z^{n}]_{M} \end{split} \tag{A25}$$

$$&= \underset{\phi, \Omega, \hat{\Omega}, \{q_{k}, \hat{q}_{k}\}}{\operatorname{extr}} \left[\phi + 2\Omega \hat{\Omega} - \Omega^{2} + \frac{1}{2} \sum_{kk'} NW_{kk'} \int dA dH q_{k}(A, H) \int dA' dH' q_{k'}(A', H') \right.$$

$$&\times \left(\frac{A' \left(H - \frac{2\Omega}{\sqrt{c}} \right)^{2} + 2 \left(H - \frac{2\Omega}{\sqrt{c}} \right) H' + AH'^{2}}{AA' - 1} - \frac{(H - \frac{2\Omega}{\sqrt{c}})^{2}}{A} - \frac{H'^{2}}{A'} \right) \right.$$

$$&- \sum_{k} p_{k} c_{k} \int dA dH d\hat{A} d\hat{H} q_{k}(A, H) \hat{q}_{k}(\hat{A}, \hat{H}) \left(\frac{(H + \hat{H})^{2}}{A - \hat{A}} - \frac{H^{2}}{A} \right)$$

$$&+ \sum_{k} p_{k} \sum_{d=0}^{\infty} \mathcal{P}_{c_{k}}(d) \int \prod_{g=1}^{d} (d\hat{A}_{g} d\hat{H}_{g} \hat{q}_{k}(\hat{A}_{g}, \hat{H}_{g})) \frac{\left(\sum_{g} \hat{H}_{g} \right)^{2}}{\phi - \sum_{g} \hat{A}_{g}} \bigg] . \tag{A26}$$

Here, $\mathcal{P}_{c_k}(d)$ is the probability mass function of degree d of each node in block k that has expectation c_k . From the saddle-point condition in Eq. (A26), we obtain the functional equations with respect to $q_k(A, H)$ and $\hat{q}_k(\hat{A}, \hat{H})$ as

$$q_{k}(A,H) = \sum_{d=0}^{\infty} \mathcal{P}_{c_{k}}(d) d \int \prod_{g=1}^{d-1} \left(d\hat{A}_{g} d\hat{H}_{g} \hat{q}_{k}(\hat{A}_{g},\hat{H}_{g}) \right) \\ \times \delta \left(H - \sum_{g=1}^{d-1} \hat{H}_{g} \right) \delta \left(A - \phi + \sum_{g=1}^{d-1} \hat{A}_{g} \right),$$
(A27)
$$\hat{q}_{k}(\hat{A},\hat{H}) = \frac{1}{c_{k}} \sum_{k'} N \rho_{kk'} p_{k'} \int dA' dH' q_{k'}(A',H') \\ \times \delta \left(\hat{A} - \frac{1}{A'} \right) \delta \left(\hat{H} - \frac{H' - \frac{2\hat{\Omega}}{\sqrt{c}}}{A'} \right).$$
(A28)

To derive Eq. (A27), we used the fact that the expectation of H^2/A becomes 0, which is derived by substituting $\hat{H} = \hat{A} = 0$. Moreover, the saddle-point condition with respect to ϕ yields

$$\sum_{k} p_k \int dA dH \mathcal{Q}_k(A, H) \left(\frac{H}{A}\right)^2 = 1, \qquad (A29)$$

where

$$\mathcal{Q}_k(A,H) = \sum_{d=0}^{\infty} \mathcal{P}_{c_k}(d) \int \prod_{g=1}^d \left(d\hat{A}_g d\hat{H}_g \hat{q}_k(\hat{A}_g, \hat{H}_g) \right) \\ \times \delta \left(H - \sum_{g=1}^d \hat{H}_g \right) \delta \left(A - \phi + \sum_{g=1}^d \hat{A}_g \right).$$
(A30)

Equation (A29) corresponds to the normalization constraint in (9). Equations (A27) and (A28) constitute functional equations under constraint (A29), and solving these equations yields the distribution of the largest eigenvector elements. Note that $q_k(A, H)$ was introduced as the weight in the Gaussian mixture, which approximates the empirical distribution of the largest eigenvector elements in (A10). This indicates that $q_k(A, H)$ exhibits the probability density of the eigenvector-element distribution.

Unfortunately, solving the functional form of equations is still not analytically tractable. Thus, we introduce further approximations that $q_k(A) = \delta(A - a_k)$ and $\hat{q}_k(\hat{A}) = \delta(\hat{A} - \hat{a}_k)$, i.e., we ignore the fluctuation of the precision parameters. This is called the *effective medium approximation* (EMA) [26, 27]. Performing the EMA for (A26), we arrive at

$$\begin{split} [\lambda(M)]_{M} &= \underset{\phi,\Omega,\hat{\Omega},m_{1k},m_{2k},\hat{m}_{1k},\hat{m}_{2k},a_{k},\hat{a}_{k}}{\operatorname{extr}} \left\{ \phi + 2\hat{\Omega}\Omega - \Omega^{2} \\ &+ \frac{1}{2}N \sum_{k,k'} W_{kk'} \left(\frac{a_{k'} \left(m_{2k} - \frac{2\hat{\Omega}}{\sqrt{c}} + \frac{4\hat{\Omega}^{2}}{c} \right) + 2m_{1k'} \left(m_{1k} - \frac{2\hat{\Omega}}{\sqrt{c}} \right) + a_{k}m_{2k'}}{a_{k}a_{k'} - 1} - \frac{m_{2k} - \frac{2\hat{\Omega}}{\sqrt{c}}m_{1k} + \frac{4\hat{\Omega}}{c}}{a_{k}} - \frac{m_{2k'}}{a_{k'}} \right) \\ &- \sum_{k} p_{k}c_{k} \left(\frac{m_{2k} + 2m_{1k}\hat{m}_{1k} + \hat{m}_{2k}}{a_{k} - \hat{a}_{k}} - \frac{m_{2k'}}{a_{k'}} \right) + \frac{1}{N} \sum_{k} \sum_{i \in V_{k}} \sum_{d=0}^{\infty} \frac{\mathcal{P}_{c_{k}}(d)}{\phi - d\hat{a}_{k}} \left(d\hat{m}_{2k} + d(d-1)\hat{m}_{1k}^{2} \right) \right\}, \quad (A31) \end{split}$$

where $m_{\ell k}$ and $\hat{m}_{\ell k}$ stand for the ℓ th moments of H and \hat{H} , respectively, i.e., $m_{\ell k} = \int dH H^{\ell} q_k(H)$ and $\hat{m}_{\ell k} = \int d\hat{H} \hat{H}^{\ell} \hat{q}_k(\hat{H})$.

The saddle-point conditions from (A31) lead to the equations for the auxiliary variables $\phi, \Omega, \hat{\Omega}, m_{\ell k}, \hat{m}_{\ell k}, a_k$, and \hat{a}_k . Here, we focus on a model with the symmetry between the community blocks: $p_1 = p_3$ and $c_1 = c_3$. Due to this assumption, we can apply the same assumptions to the physical quantities $a_k, \hat{a}_k, m_{2k}, \hat{m}_{2k}$, that is, $a_1 = a_3, \hat{a}_1 = \hat{a}_3, m_{21} = m_{23}$, and $\hat{m}_{21} = \hat{m}_{23}$. This is because these quantities are the second-order statistics and do not depend on the signs.

Further, we assume $m_{12} = 0$. This assumption stems from the fact that the overlapping block does not contain nodes in the community blocks. Thus, the corresponding elements of the eigenvector come from a random structure of the graph. Moreover, we classify the solution into the cases of $m_{11} = 0$ and $m_{11} \neq 0$. For the solution with $m_{11} = 0$, we can assume $m_{13} = 0$ owing to the symmetry. On the other hand, for the solutions with $m_{11} \neq 0$, we can assume $m_{11} = -m_{13}$ due to the symmetry and the fact that the eigenvector elements of \boldsymbol{x} tend to have the same signs in the same block. In summary, we have two types of solutions: $m_{11} = -m_{13} \neq 0$, $m_{12} = 0$ and $m_{11} = m_{12} = m_{13} = 0$. In fact, the former corresponds to the detectable condition and the latter corresponds to the undetectable condition. The leading eigenvalue is calculated for each of the two conditions, and the detectability limit is derived as the boundary between these two conditions. We further simplify the problem using the regular approximation with respect to the degree, namely the random variables following the Poisson distribution d in (16) are fixed as their means c_k .

First, under the detectable condition, we can derive the equations for a_1, a_2, \hat{a}_1 , and \hat{a}_2 from the saddle-point conditions as

$$a_{1} + (c_{1} - 1)\hat{a}_{1} = a_{2} + (c_{2} - 1)\hat{a}_{2},$$
(A32)

$$\frac{1}{a_{1} - \hat{a}_{1}} = \frac{1 + \epsilon}{1 + \alpha + \epsilon} \frac{a_{1}}{a_{1}^{2} - 1} + \frac{\alpha}{1 + \alpha + \epsilon} \frac{a_{2}}{a_{1}a_{2} - 1},$$
(A33)

$$\frac{1}{a_{2} - \hat{a}_{2}} = \frac{\sigma\alpha}{\sigma\alpha + 2} \frac{a_{2}}{a_{2}^{2} - 1} + \frac{2}{\sigma\alpha + 2} \frac{a_{1}}{a_{1}a_{2} - 1}.$$
(A34)

$$\frac{1}{a_{1} - \hat{a}_{1}} = \frac{1 - \epsilon}{1 + \epsilon + \alpha} \frac{c_{1} - 1}{a_{1}^{2} - 1}.$$
(A35)

We let the solutions of Eq. (A32)–(A35) as a_1^{det} , a_2^{det} , \hat{a}_1^{det} , and \hat{a}_2^{det} . Then, we obtain the average leading eigenvalue as

$$[\lambda(M)]_M = \phi = a_k^{\text{det}} + (c_k - 1)\hat{a}_k^{\text{det}} \quad (k = 1, 2) \quad (A36)$$

and the condition of the detectability limit as

$$D(a_1^{\text{det}}, a_2^{\text{det}}, \hat{a}_1^{\text{det}}, \hat{a}_2^{\text{det}}) = 0, \qquad (A37)$$

where

$$D(a_1, a_2, \hat{a}_1, \hat{a}_2) = M_{11}M_{22} - M_{12}M_{21}, \qquad (A38)$$

$$M_{11} = (1+\epsilon)\frac{a_1^2+1}{(a_1^2-1)^2} + \alpha \frac{a_2^2}{(a_1a_2-1)^2} - (1+\alpha+\epsilon)\frac{1}{(a_1-\hat{a}_1)^2}\frac{c_1}{c_1-1},$$
 (A39)

$$M_{12} = \frac{\alpha}{(a_1 a_2 - 1)^2},\tag{A40}$$

$$M_{21} = \frac{2}{(a_1 a_2 - 1)^2},\tag{A41}$$

$$M_{22} = \frac{2a_1^2}{(a_1a_2 - 1)^2} + \sigma \alpha \frac{a_2^2 + 1}{(a_2^2 - 1)^2} - (\sigma \alpha + 2) \frac{1}{(a_2 - \hat{a}_2)^2} \frac{c_2}{c_2 - 1}.$$
 (A42)

The detectability limit (A37) is derived by condition $\hat{m}_{11}^2 = 0$, because $D(a_1, a_2, \hat{a}_1, \hat{a}_2)$ is proportional to \hat{m}_{11}^2 .

Second, under the undetectable condition, we can derive the equations for a_1, a_2, \hat{a}_1 , and \hat{a}_2 from the saddle-point conditions as

$$a_{1} + (c_{1} - 1)\hat{a}_{1} = a_{2} + (c_{2} - 1)\hat{a}_{2}, \qquad (A43)$$
$$\frac{1}{a_{1} - \hat{a}_{1}} = \frac{1 + \epsilon}{1 + \alpha + \epsilon} \frac{a_{1}}{a_{2}^{2} - 1} + \frac{\alpha}{1 + \alpha + \epsilon} \frac{a_{2}}{a_{1}a_{2} - 1}$$

$$\frac{1}{a_2 - \hat{a}_2} = \frac{\sigma\alpha}{\sigma\alpha + 2} \frac{a_2}{a_2^2 - 1} + \frac{2}{\sigma\alpha + 2} \frac{a_1}{a_1 a_2 - 1},$$
(A44)
(A44)
(A45)

$$D(a_1, a_2, \hat{a}_1, \hat{a}_2) = 0. \tag{A46}$$

These equations are analogous to those for the detectable conditions (A32)–(A35). A crucial difference is that we have condition $\hat{m}_{11}^2 = 0$ instead of Eq. (A35). We let the solutions of these equations be a_1^{und} , a_2^{und} , \hat{a}_1^{und} , and \hat{a}_2^{und} . Using this solution, we obtain the average leading eigenvalue in the undetectable conditions as follows.

$$[\lambda(M)]_M = \phi = a_k^{\text{und}} + (c_k - 1)\hat{a}_k^{\text{und}}. \quad (k = 1, 2) \quad (A47)$$

Appendix B: Microcanonical overlapping SBM

In this appendix, we discuss the microcanonical SBM. In Sec. B1, we introduce the definition of the microcanonical overlapping SBM. In Sec. B2, we provide the replica analysis to derive its spectrum and the detectability limit. In Sec. B3, we derive the saddle-point conditions for normalization constant \mathcal{N}_G , from which we can derive crucial relations used in Sec. B2. Finally, in Sec. B4, we discuss the distinction between the canonical and microcanonical SBMs and discuss the reason of their use in our numerical experiments.

1. Model definition

Microcanonical SBM is an SBM that is formulated on the basis of different constraints from its canonical model. Although the canonical SBM specifies the expected number of edges within the blocks, the microcanonical SBM specifies the number of edges within the blocks as well as the degree sequence as hard constraints. The microcanonical SBM generates a graph uniformly and randomly from all realizable graphs under these constraints. We denote the sequence of node degrees as $\boldsymbol{d} = [d_i]$. We let e_{kl} be the number of edges between blocks k and l; we denote the corresponding matrix as $\boldsymbol{e} = [e_{kl}]$. Moreover, $\boldsymbol{t} = [t_i] \ t_i \in \{1, \dots, K\} \ (i \in V)$ are the planted block labels of the nodes. An instance of the microcanonical SBM is generated according to the following probability distribution.

$$P(A|\boldsymbol{d}, \boldsymbol{e}, \boldsymbol{t}) = \frac{1}{\Omega(\boldsymbol{d}, \boldsymbol{e}, \boldsymbol{t})},$$
 (B1)

where $\Omega(d, e, t)$ is the number of all realizable graphs under given d, e, and t. We consider a microcanonical SBM with an overlapping structure with the following parametrization.

$$\boldsymbol{p} = (p_1, p_2, p_3) = (p_1, \alpha p_1, p_1),$$
 (B2)

$$\boldsymbol{e} = \begin{pmatrix} 1 & \alpha & \epsilon \\ \alpha & \sigma \alpha^2 & \alpha \\ \epsilon & \alpha & 1 \end{pmatrix} \boldsymbol{e}_{11}, \tag{B3}$$

$$d_i = c_{t_i}.\tag{B4}$$

Although we can provide an arbitrary degree sequence, for simplicity, we assume the nodes belonging to the same block k have equal degree c_k . As in the canonical SBM, the model parameters must satisfy constraint (6).

2. Derivation of the spectrum and the detectability limit of the microcanonical SBM

Here, we conduct an analysis analogous to Appendix A for the microcanonical SBM. As a result of the present analysis, we obtain the same average largest eigenvalues as those of the canonical case in (A36) and (A47). However, a different technique is required to impose the microcanonical constraints. The calculations in this appendix are extensions of those in Refs. [7, 8]. We start with the *n*th moment of the partition function (15)

$$[Z^{n}(M,\beta)]_{M} = \int \left(\prod_{a=1}^{n} d\boldsymbol{x}_{a}\delta(\boldsymbol{x}_{a}^{\top}\boldsymbol{x}_{a}-N)\right) \times \left[\exp\left(\frac{\beta}{2}\sum_{a}\boldsymbol{x}_{a}^{\top}M\boldsymbol{x}_{a}\right)\right]_{M}.$$
 (B5)

As defined in Appendix B1, we assume the three blocks model. Then, the exponential factor in (B5) can be recast as

$$\begin{aligned} \boldsymbol{x}_{a}^{\top} M \boldsymbol{x}_{a} \\ &= \sum_{ij \in V_{1}} u_{ij} x_{ia} x_{ja} + \sum_{ij \in V_{2}} y_{ij} x_{ia} x_{ja} + \sum_{ij \in V_{3}} u_{ij} x_{ia} x_{ja} \\ &+ 2 \sum_{i \in V_{1}} \sum_{j \in V_{2}} v_{ij} x_{ia} x_{ja} + 2 \sum_{i \in V_{2}} \sum_{j \in V_{3}} v_{ij} x_{ia} x_{ja} \\ &+ 2 \sum_{i \in V_{1}} \sum_{j \in V_{3}} w_{ij} x_{ia} x_{ja} - (\boldsymbol{\gamma}^{\top} \boldsymbol{x}_{a})^{2}, \end{aligned}$$
(B6)

where u_{ij}, y_{ij}, v_{ij} , and w_{ij} are the adjacency matrix elements. These parameters were introduced to distinguish blocks that obey different statistics. Again, the summation $\sum_{i \in V_k}$ is taken over indices of the nodes that belong to block k.

To calculate the ensemble average over the microcanonical SBM, we take the sum over all possible graph configurations as imposing the microcanonical constraints by delta functions. Thus, the configuration average of the exponential factor in (B5) is

$$\left[\exp\left(\frac{\beta}{2}\sum_{a}\boldsymbol{x}_{a}^{\top}M\boldsymbol{x}_{a}\right)\right]_{M}$$

$$=\frac{1}{\mathcal{N}_{G}}\sum_{\{u_{ij}\},\{w_{ij$$

Here, \mathcal{N}_G is the number of all realizable graphs that satisfy the constraints. The first three delta functions in (B7) represent Kronecker's deltas that impose the degree constraints, while the remaining ones represent Dirac's deltas that impose the constraints with respect to the number of edges between blocks, as specified by matrix e.

We use the integral expression of the delta functions as follows.

$$\delta(x) = \oint \frac{dz}{2\pi} z^{x-1},$$
 (B8)

$$\delta(x) = \int_{-i\infty}^{i\infty} \frac{d\eta}{2\pi} e^{-\eta x}.$$
 (B9)

Here, Eqs. (B8) and (B9) correspond to the Kronecker's and Dirac's deltas. Then, Eq. (B7) can be recast as follows.

$$\frac{1}{\mathcal{N}_{G}} \oint \prod_{k=1,2,3} \prod_{i \in V_{k}} \frac{dz_{i}}{2\pi} z_{i}^{-(1+c_{k})} \int \frac{d\zeta}{2\pi} \int \frac{d\zeta}{2\pi} \int \frac{d\tau}{2\pi} \int \frac{d\kappa}{2\pi} \int \frac{d\eta}{2\pi} \int \frac{d\theta}{2\pi} \int \frac{d\theta}{2\pi} e^{-\frac{\beta}{2} \sum_{a} (\gamma^{\top} \boldsymbol{x}_{a})^{2}} \\
\times \prod_{\substack{i < j \\ i, j \in V_{1}}} \sum_{u_{ij} \in \{0,1\}} \left(z_{i} z_{j} e^{\beta \sum_{a} x_{ia} x_{ja} - 2\tau p_{2} - 2\eta \epsilon} \right)^{u_{ij}} \prod_{\substack{i < j \\ i, j \in V_{2}}} \sum_{y_{ij} \in \{0,1\}} \left(z_{i} z_{j} e^{\beta \sum_{a} x_{ia} x_{ja} - 2\tau p_{2} - 2\theta \epsilon} \right)^{u_{ij}} \prod_{i \in V_{1}} \prod_{j \in V_{2}} \sum_{v_{ij} \in \{0,1\}} \left(z_{i} z_{j} e^{\beta \sum_{a} x_{ia} x_{ja} - 2\kappa p_{2} - 2\theta \epsilon} \right)^{v_{ij}} \\
\times \prod_{i \in V_{3}} \sum_{u_{ij} \in \{0,1\}} \left(z_{i} z_{j} e^{\beta \sum_{a} x_{ia} x_{ja} - 2\kappa p_{2} - 2\theta \epsilon} \right)^{v_{ij}} \prod_{i \in V_{1}} \prod_{j \in V_{2}} \sum_{v_{ij} \in \{0,1\}} \left(z_{i} z_{j} e^{\beta \sum_{a} x_{ia} x_{ja} - \sigma \zeta p_{2} + \tau p_{1}} \right)^{v_{ij}} \\
\times \prod_{i \in V_{2}} \prod_{j \in V_{3}} \sum_{v_{ij} \in \{0,1\}} \left(z_{i} z_{j} e^{\beta \sum_{a} x_{ia} x_{ja} - \sigma \zeta p_{2} + \kappa p_{3}} \right)^{v_{ij}} \prod_{i \in V_{1}} \prod_{j \in V_{3}} \sum_{w_{ij} \in \{0,1\}} \left(z_{i} z_{j} e^{\beta \sum_{a} x_{ia} x_{ja} + \eta + \theta} \right)^{w_{ij}}, \quad (B10)$$

where parameters $\zeta, \xi, \tau, \kappa, \eta$, and θ are the auxiliary variables provided by the integral representation of the delta function. Because variables u_{ij}, y_{ij}, v_{ij} , and w_{ij} only take binary values, their summations in (B10) can be calcu-

lated straightforwardly. For example,

$$\prod_{\substack{i < j \\ i,j \in V_1}} \sum_{\substack{u_{ij} \in \{0,1\}}} \left(z_i z_j e^{\beta \sum_a x_{ia} x_{ja}} \right)^{u_{ij}}$$
$$= \prod_{\substack{i < j \\ i,j \in V_2}} \left(1 + z_i z_j e^{\beta \sum_a x_{ia} x_{ja}} \right) \approx \prod_{\substack{i < j \\ i,j \in V_3}} \exp(z_i z_j e^{\beta \sum_a x_{ia} x_{ja}})$$
(B11)

To derive the last equation in (B11), we assume that $|z_i|$ and $|z_j|$ are sufficiently small.

Here, we introduce the order-parameter functions

$$Q_k(\boldsymbol{\mu}) = \frac{1}{p_k N} \sum_{i \in V_k} z_i \prod_{a=1}^n \delta(x_{ia} - \mu_a), \quad (k = 1, 2, 3)$$
(B12)

which is similar but not completely equivalent to (A10). Using the order-parameter functions (B12), when $N \gg 1$, Eq. (B11) can be approximated as

$$\prod_{\substack{i < j \\ i,j \in V_1}} \exp(z_i z_j e^{\beta \sum_a x_{ia} x_{ja}})$$

$$\approx \exp\left(\frac{(p_1 N)^2}{2} \int \prod_{a=1}^n d\mu_a d\nu_a Q_1(\boldsymbol{\mu}) Q_1(\boldsymbol{\nu}) e^{\beta \sum_a \mu_a \nu_a}\right),$$
(B13)

where we approximated that the contribution from the diagonal elements is negligible. Using the similar calculations, (B5) is now written as

$$[Z^n(M,\beta)]_M = e^{N\mathcal{T}_n(Q) + N\mathcal{S}_n}, \qquad (B14)$$

where

$$\begin{split} N\mathcal{T}_{n}(Q) \\ &= \frac{(p_{1}N)^{2}}{2} \int \prod_{a=1}^{n} d\mu_{a} d\nu_{a} Q_{1}(\boldsymbol{\mu}) Q_{1}(\boldsymbol{\nu}) e^{\beta \sum_{a} \mu_{a} \nu_{a} - 2\tau p_{2} - 2\eta \epsilon} \\ &+ \frac{(p_{2}N)^{2}}{2} \int \prod_{a=1}^{n} d\mu_{a} d\nu_{a} Q_{2}(\boldsymbol{\mu}) Q_{2}(\boldsymbol{\nu}) e^{\beta \sum_{a} \mu_{a} \nu_{a} + 2\xi p_{3} + 2\zeta p_{1}} \\ &+ \frac{(p_{3}N)^{2}}{2} \int \prod_{a=1}^{n} d\mu_{a} d\nu_{a} Q_{3}(\boldsymbol{\mu}) Q_{3}(\boldsymbol{\nu}) e^{\beta \sum_{a} \mu_{a} \nu_{a} - 2\kappa p_{2} - 2\theta \epsilon} \\ &+ p_{1}p_{2}N^{2} \int \prod_{a=1}^{n} d\mu_{a} d\nu_{a} Q_{1}(\boldsymbol{\mu}) Q_{2}(\boldsymbol{\nu}) e^{\beta \sum_{a} \mu_{a} \nu_{a} - \sigma \zeta p_{2} + 2\tau p_{1}} \\ &+ p_{2}p_{3}N^{2} \int \prod_{a=1}^{n} d\mu_{a} d\nu_{a} Q_{2}(\boldsymbol{\mu}) Q_{3}(\boldsymbol{\nu}) e^{\beta \sum_{a} \mu_{a} \nu_{a} - \sigma \xi p_{2} + 2\kappa p_{3}} \\ &+ p_{1}p_{3}N^{2} \int \prod_{a=1}^{n} d\mu_{a} d\nu_{a} Q_{1}(\boldsymbol{\mu}) Q_{3}(\boldsymbol{\nu}) e^{\beta \sum_{a} \mu_{a} \nu_{a} + \eta + \theta} \end{split}$$
(B15)

and

$$e^{NS_n} = \int \prod_{i=1}^N \prod_{a=1}^n dx_{ia} \prod_{a=1}^n \delta\left(\sum_{i=1}^N x_{ia}^2 - N\right)$$
$$\times \int \sqrt{N} \prod_{a=1}^n d\Omega_a \delta\left(\sqrt{N}\Omega_a - \sum_i \gamma_i x_{ia}\right) e^{-\frac{\beta}{2}\Omega_a^2}$$
$$\times \frac{1}{\mathcal{N}_G} \oint \prod_{k=1,2,3} \prod_{i \in V_k} \frac{dz_i}{2\pi} z_i^{-(1+c_k)}$$
$$\times \int \frac{d\zeta}{2\pi} \int \frac{d\xi}{2\pi} \int \frac{d\tau}{2\pi} \int \frac{d\kappa}{2\pi} \int \frac{d\eta}{2\pi} \int \frac{d\theta}{2\pi}. \quad (B16)$$

Here, Ω_a is the order parameter defined in (A3). As in the case of the canonical SBM in (A14), for Eq. (B16), we insert the identity

$$\mathbf{I} = \prod_{k=1,2,3} p_k N \int \frac{DQ_k}{2\pi} \delta \left(\sum_{i \in V_k} z_i \prod_{a=1}^n \delta(x_{ia} - \mu_a) - p_k N Q_k(\boldsymbol{\mu}) \right)^{(B17)}$$
$$= \prod_{k=1,2,3} p_k N \int \frac{DQ_k D\hat{Q}_k}{2\pi} \exp \left(\sum_{k=1,2,3} \int d\boldsymbol{\mu} \hat{Q}_k(\boldsymbol{\mu}) \right)^{(B17)}$$
$$\times \left(\sum_{i \in V_k} z_i \prod_{a=1}^n \delta(x_{ia} - \mu_a) - p_k N Q_k(\boldsymbol{\mu}) \right)^{(B18)}$$

In (B17), we perform the functional integration over the space of function $Q_k(\boldsymbol{\mu})$. It is required to insert identity (B17), because it indicates that we performed the replacement of a function in (B12) by $Q_k(\boldsymbol{\mu})$. Furthermore, using the integral representation of the delta functions (A7) and (A13), we obtain

 e^{NS_n}

$$= \int \prod_{k=1,2,3} p_k N \frac{DQ_k D\hat{Q}_k}{2\pi} \int \prod_a \frac{\beta d\phi_a}{4\pi} \int \prod_a \frac{\beta N d\Omega_a \hat{\Omega}_a}{2\pi}$$
$$\times \int \frac{d\zeta}{2\pi} \int \frac{d\xi}{2\pi} \int \frac{d\tau}{2\pi} \int \frac{d\pi}{2\pi} \int \frac{d\kappa}{2\pi} \int \frac{d\eta}{2\pi} \int \frac{d\theta}{2\pi}$$
$$\times \exp\left(-\log N_{\mathcal{G}} - N \sum_k K_k (Q_k, \hat{Q}_k)\right)$$
$$+ \frac{\beta N}{2} \sum_a (2\Omega_a \hat{\Omega}_a - \Omega_a^2 + \phi_a) - \sum_k \log c_k!$$
$$+ \sum_{k=1,2,3} \log L_k \left(\hat{Q}_k, \{\hat{\Omega}_a\}, \{\phi_a\}\right)\right), \quad (B19)$$

where

$$K_k(Q_k, \hat{Q}_k) = p_k \int d\boldsymbol{\mu} Q_k(\boldsymbol{\mu}) \hat{Q}_k(\boldsymbol{\mu}), \qquad (B20)$$

$$L_k\left(\hat{Q}_k, \{\hat{\Omega}_a\}, \{\phi_a\}\right) = \int \prod_{i \in V_k} \prod_a dx_{ia} \prod_{i \in V_k} \left(\hat{Q}_k^{c_k}(\boldsymbol{x}_i) \times \exp\left(-\beta \sum_a \left(\sqrt{N}\hat{\Omega}_a \gamma_i x_{ia} + \frac{1}{2}\phi_a x_{ia}^2\right)\right)\right).$$
(B21)

Here, we used the relation

$$\oint \frac{dz_i}{2\pi} z_i^{-(1+c_k)} e^{z_i \hat{Q}_k(\boldsymbol{x}_i)} \\
= \oint \frac{dz_i}{2\pi} z_i^{-(1+c_k)} \sum_{m=0}^{\infty} \frac{1}{m!} \left(z_i \hat{Q}_k(\boldsymbol{x}_i) \right)^m \quad (B22)$$

$$=\sum_{m=0}^{\infty} \frac{1}{m!} \hat{Q}_k(\boldsymbol{x}_i) \oint \frac{dz_i}{2\pi} z_i^{m-(1+c_k)}$$
(B23)

$$=\frac{1}{c_k!}\hat{Q}_k^{c_k}(\boldsymbol{x}_i). \tag{B24}$$

Now, the variable depending on the node index i only appears as \boldsymbol{x}_i . Hence, after the integral with respect to \boldsymbol{x}_i is carried out in $L_k\left(\hat{Q}_k, \{\hat{\Omega}_a\}, \{\phi_a\}\right)$, Eq. (B19) can be expressed only with integrals over the auxiliary variables $\phi_a, \Omega_a, \hat{\Omega}_a, \zeta, \xi, \tau, \kappa, \eta, \theta$ and functional integrals over $Q_k(\boldsymbol{\mu})$ and $\hat{Q}_k(\boldsymbol{\mu})$.

For further calculations, as in the case of the canonical SBM (Eqs. (A20) and (A21)), we assume the functional form of Q_k and \hat{Q}_k are restricted to the Gaussian mixtures as follows.

$$Q_{k}(\boldsymbol{\mu}) = T_{k} \int dAdHq_{k}(A, H) \times \left(\frac{\beta A}{2\pi}\right)^{\frac{n}{2}} \exp\left(-\frac{\beta A}{2}\sum_{a}\left(\mu_{a}-\frac{H}{A}\right)^{2}\right),$$
(B25)
$$\hat{Q}_{k}(\boldsymbol{\mu}) = \hat{T}_{k} \int d\hat{A}d\hat{H}\hat{q}_{k}(\hat{A}, \hat{H}) \exp\left(\frac{\beta}{2}\sum_{a}\left(\hat{A}\mu_{a}^{2}+2\hat{H}\mu_{a}\right)\right),$$
(B26)

where T_k and \hat{T}_k represent the normalization constants. With these functional forms, we can calculate the integrals over $\boldsymbol{\mu}$ in (B20) and \boldsymbol{x} in (B21). Then, we obtain the following expressions.

$$K_{k}(q_{k},\hat{q}_{k}) = c_{k}p_{k}\int dAdH \int d\hat{A}d\hat{H}q_{k}(A,H)\hat{q}_{k}(\hat{A},\hat{H}) \\ \times \left(\frac{A}{A-\hat{A}}\right)^{\frac{n}{2}}\exp\left(\frac{n\beta}{2}\left(\frac{(H+\hat{H})^{2}}{A-\hat{A}}-\frac{H^{2}}{A}\right)\right),$$
(B27)

$$L_k\left(\hat{q}_k, \{\hat{\Omega}_a\}, \{\phi_a\}\right) = \hat{T}_k^{c_k} \left(\frac{2\pi}{\beta}\right)^{\frac{r_k}{2}}$$
$$\times \int \prod_{g=1}^{c_k} (d\hat{A}_g d\hat{H}_g \hat{q}_k(\hat{A}_g, \hat{H}_g)) \prod_{a=1}^n \left(\phi_a - \sum_{g=1}^{c_k} \hat{A}_g\right)^{-\frac{1}{2}}$$
$$\times \exp\left(\frac{\beta}{2} \sum_{i \in V_k} \frac{(\sqrt{N}\hat{\Omega}_a \gamma_i - \sum_{g=1}^{c_k} \hat{H}_g)^2}{\phi_a - \sum_{g=1}^{c_k} \hat{A}_g}\right).$$
(B28)

In Appendix B 3, we solve for normalization constants T_k and \hat{T}_k . By using (B54), we can replace $T_k \hat{T}_k$ with c_k . This is how we eliminated the normalization constants in Eq. (B27). By inserting (B25) and (B26) in (B15), we can calculate the integrals over μ and obtain

$$\mathcal{T}_n$$

$$= N \int dAdH \int dA'dH' \left(\frac{AA'}{A-A'}\right)^{\frac{n}{2}} \exp\left(\frac{n\beta}{2}\Xi(A,A',H,H')\right)^{\frac{n}{2}} \times \left(\frac{c_1}{2}\frac{p_1^2}{p_1+p_2+\epsilon p_1}q_1(A,H)q_1(A',H')\right)^{\frac{n}{2}} + \frac{c_2}{2}\frac{\sigma p_2^2}{p_1+\sigma p_2+p_3}q_2(A,H)q_2(A',H') + \frac{c_3}{2}\frac{p_3^2}{p_3+p_2+\epsilon p_3}q_3(A,H)q_3(A',H') + c_2\frac{p_1p_2}{p_1+\sigma p_2+p_3}q_1(A,H)q_2(A',H') + c_2\frac{p_2p_3}{p_1+\sigma p_2+\sigma p_3}q_2(A,H)q_3(A',H') + c_1\frac{\epsilon p_1^2}{p_1+p_2+\epsilon p_1}q_1(A,H)q_3(A',H')\right), \quad (B29)$$

$$\Xi(A, A', H, H') = \frac{A'H^2 + AH'^2 + 2HH'}{AA' - 1} - \frac{H^2}{A} - \frac{H'^2}{A'}.$$
(B30)

Here, we used the relations between T_1 , T_2 , and T_3 (B55)– (B61). From the calculations so far, we have performed all the integrals over \boldsymbol{z} , \boldsymbol{x} , and $\boldsymbol{\mu}$. The functional integrals over $Q_k(\boldsymbol{\mu})$ and $\hat{Q}_k(\boldsymbol{\mu})$ in (B19) have been replaced by the integral over the functions $q_k(A, H)$ and $\hat{q}_k(\hat{A}, \hat{H})$. In summary, the *n*th moment of the partition function (B14) is now represented by the integrals with respect to auxiliary variables ϕ_a , Ω_a , and $\hat{\Omega}_a$ and the functional integrals over $q_k(A, H)$ and $\hat{q}_k(\hat{A}, \hat{H})$. Note that the other variables ζ , ξ , τ , κ , η , and θ can be erased when inserting the relations between the normalization constants (B55)– (B61).

Again, as we assumed in the canonical SBM, we impose the replica symmetric assumptions for the parameters ϕ_a, Ω_a , and $\hat{\Omega}_a$, i.e., $\phi_a = \phi$, $\Omega_a = \Omega$, and $\hat{\Omega}_a = \hat{\Omega}$ in Eq. (B27)–(B29). Inserting Eq. (B27)–(B29) under the assumptions into (B14) and taking the limit $N \to \infty$, the average largest eigenvalue can be expressed as follows.

$$\begin{split} &[\lambda(M)]_{M} \\ &= 2 \lim_{\beta \to \infty} \frac{1}{\beta N} \lim_{n \to 0} \frac{\partial}{\partial n} \log[Z^{n}]_{M} \end{split} \tag{B31} \\ &= \underset{q_{k}, \hat{q}_{k}, \phi, \Omega, \hat{\Omega}}{\operatorname{extr}} \left\{ \int dAdH \int dA'dH' \Xi(A, A', H, H') \right. \\ &\times \left(\frac{c_{1}}{2} \frac{p_{1}^{2}}{p_{1} + p_{2} + \epsilon p_{1}} q_{1}(A, H)q_{1}(A', H') + \frac{c_{2}}{2} \frac{\sigma p_{2}^{2}}{p_{1} + \sigma p_{2} + p_{3}} q_{2}(A, H)q_{2}(A', H') + \frac{c_{3}}{2} \frac{p_{3}^{2}}{p_{3} + p_{2} + \epsilon p_{3}} q_{3}(A, H)q_{3}(A', H') \right. \\ &+ c_{2} \frac{p_{1}p_{2}}{p_{1} + \sigma p_{2} + p_{3}} q_{1}(A, H)q_{2}(A', H') + c_{2} \frac{p_{2}p_{3}}{p_{1} + \sigma p_{2} + p_{3}} q_{2}(A, H)q_{3}(A', H') + c_{1} \frac{\epsilon p_{1}^{2}}{p_{1} + p_{2} + \epsilon p_{1}} q_{1}(A, H)q_{3}(A', H') \Big) \\ &- \sum_{k=1,2,3} c_{k}p_{k} \int dAdH \int d\hat{A}d\hat{H}q_{k}(A, H)\hat{q}_{k}(\hat{A}, \hat{H}) \left(\frac{(H + \hat{H})^{2}}{A - \hat{A}} - \frac{H^{2}}{A} \right) \\ &+ 2\Omega\hat{\Omega} - \Omega^{2} + \phi \\ &+ \frac{1}{N} \sum_{k=1,2,3} \int \prod_{g=1}^{c_{k}} \left(d\hat{A}_{g}d\hat{H}_{g}\hat{q}_{k}(\hat{A}_{g}, \hat{H}_{g}) \right) \sum_{i \in V_{k}} \frac{\left(\sqrt{N}\hat{\Omega}\gamma_{i} - \sum_{g=1}^{c_{k}} \hat{H}_{g} \right)^{2}}{\phi - \sum_{g=1}^{c_{k}} \hat{A}_{g}} \Big\}. \tag{B32}$$

From Eq. (B32), we obtain the saddle-point conditions as

$$\hat{q}_1(\hat{A}, \hat{H}) = \int dA' dH' \frac{p_1 q_1(A', H') + p_2 q_2(A', H') + \epsilon p_1 q_3(A', H')}{p_1 + p_2 + \epsilon p_1} \delta\left(\hat{A} - \frac{1}{A'}\right) \delta\left(\hat{H} - \frac{H'}{A'}\right), \quad (B33)$$

$$\hat{q}_{2}(\hat{A},\hat{H}) = \int dA' dH' \frac{p_{1}q_{1}(A',H') + \sigma p_{2}q_{2}(A',H') + p_{3}q_{3}(A',H')}{p_{1} + \sigma p_{2} + p_{3}} \delta\left(\hat{A} - \frac{1}{A'}\right) \delta\left(\hat{H} - \frac{H'}{A'}\right), \quad (B34)$$

$$\hat{q}_3(\hat{A}, \hat{H}) = \int dA' dH' \frac{p_3 q_1(A', H') + p_2 q_2(A', H') + \epsilon p_3 q_3(A', H')}{p_3 + p_2 + \epsilon p_3} \delta\left(\hat{A} - \frac{1}{A'}\right) \delta\left(\hat{H} - \frac{H'}{A'}\right), \quad (B35)$$

and

$$q_k(A,H) = \frac{1}{p_k N} \int \prod_{g=1}^{c_k-1} \left(d\hat{A}_g d\hat{H}_g \hat{q}_k(\hat{A}_g, \hat{H}_g) \right)$$
$$\times \delta \left(H - \sum_{g=1}^{c_k-1} \hat{H}_g + \sqrt{N} \hat{\Omega} \gamma_i \right) \delta \left(A - \phi + \sum_{g=1}^{c_k-1} \hat{A}_g \right). \tag{B36}$$

Moreover, the saddle-point conditions with respect to ϕ yield

$$\sum_{k} p_k \int dA dH \mathcal{Q}_k(A, H) \left(\frac{H}{A}\right)^2 = 1, \qquad (B37)$$

where

$$\mathcal{Q}_k(A,H) = \frac{1}{p_k N} \sum_{i \in V_k} \int \prod_{g=1}^{c_k} \left(d\hat{A}_g d\hat{H}_g \hat{q}_k(\hat{A}_g, \hat{H}_g) \right)$$
$$\times \delta \left(H - \sum_{g=1}^{c_k} \hat{H}_g + \sqrt{N} \hat{\Omega} \gamma_i \right) \delta \left(A - \phi + \sum_{g=1}^{c_k} \hat{A}_g \right).$$
(B38)

Equations (B33)–(B36) constitute functional equations under the constraint (B37). This constraint corresponds to the normalization constraints in (9). By solving these equations, we obtain the distribution of the largest eigenvector elements.

As in the canonical case, solving the functional form of equations is still not analytically tractable. Thus, we again introduce the EMA, i.e., the precision parameters of the Gaussian mixtures A and \hat{A} are fixed as constants, i.e., $q_k(A, H) = q(H)\delta(A - a_k)$ and $\hat{q}_k(\hat{A}, \hat{H}) =$ $\hat{q}_k(\hat{H})\delta(\hat{A} - \hat{a}_k)$. Performing the EMA for (B32), we have

$$\begin{split} [\lambda(M)]_{M} &= \underset{\phi,\Omega,\hat{\Omega},m_{1k},m_{2k},\hat{m}_{1k},\hat{m}_{2k},a_{k},\hat{a}_{k}}{\operatorname{extr}} \left[\frac{c_{1}p_{1}^{2}}{p_{1}+p_{2}+\epsilon p_{1}} \frac{a_{1}m_{21}+m_{11}^{2}}{a_{1}^{2}-1} + \frac{c_{2}\sigma p_{2}^{2}}{p_{1}+\sigma p_{2}+p_{3}} \frac{a_{2}m_{22}+m_{12}^{2}}{a_{2}^{2}-1} \right. \\ &+ \frac{c_{3}p_{3}^{2}}{p_{3}+p_{2}+\epsilon p_{3}} \frac{a_{3}m_{23}+m_{13}^{2}}{a_{3}^{2}-1} + \frac{c_{2}p_{1}p_{2}}{p_{1}+\sigma p_{2}+p_{3}} \frac{a_{2}m_{21}+a_{1}m_{22}+2m_{11}\hat{m}_{11}}{a_{1}a_{2}-1} \\ &+ \frac{c_{2}p_{2}p_{3}}{p_{1}+\sigma p_{2}+p_{3}} \frac{a_{3}m_{22}+a_{2}m_{23}+2m_{12}m_{13}}{a_{2}a_{3}-1} + \frac{c_{1}\epsilon p_{1}^{2}}{p_{1}+p_{2}+\epsilon p_{1}} \frac{a_{3}m_{21}+a_{1}m_{23}+2m_{11}m_{13}}{a_{1}a_{3}-1} \\ &- \sum_{k}c_{k}p_{k}\frac{m_{2k}+2m_{1k}\hat{m}_{1k}+\hat{m}_{2k}}{a_{k}-\hat{a}_{k}} + 2\Omega\hat{\Omega} - \Omega^{2} + \phi \\ &+ \frac{1}{N}\sum_{k}\sum_{i\in V_{k}}\frac{1}{\phi-c_{k}\hat{a}_{k}}\left((\sqrt{N}\hat{\Omega}\gamma_{i})^{2}-2\sqrt{N}\hat{\Omega}\gamma_{i}c_{k}\hat{m}_{1k}+c_{k}\hat{m}_{2k}+c_{k}(c_{k}-1)\hat{m}_{1k}^{2}\right)\right], \end{split}$$
(B39)

where $m_{\ell k}$ and $\hat{m}_{\ell k}$ represent the ℓ th moments of H and \hat{H} , respectively, i.e., $m_{\ell k} = \int dH H^{\ell} q_k(H)$ and $\hat{m}_{\ell k} = \int d\hat{H} \hat{H}^{\ell} \hat{q}_k(\hat{H})$.

As in the canonical case, we introduce further assumptions. First, we assume the symmetry between the community blocks, namely $p_1 = p_3$ and $c_1 = c_3$. Hence, $a_1 = a_3$, $\hat{a}_1 = \hat{a}_3$, $m_{21} = m_{23}$, and $\hat{m}_{21} = \hat{m}_{23}$. Second, we think of two types of solutions: $m_{11} = -m_{13}$, $m_{12} = 0$ and $m_{11} = m_{12} = m_{13} = 0$. Under these assumptions, we obtain the same solutions as those of the canonical SBM with the regular approximation. When $m_{11} = -m_{13}$ and $m_{12} = 0$, the average largest eigenvalue is obtained as in Eq. (A36). When $m_{11} = m_{12} = m_{13} = 0$, the average largest eigenvalue is contained as in Eq. (A47). The

detectability limit is given by Eq. (A37).

3. Saddle-point conditions for \mathcal{N}_G

The goal of this subsection is to derive the relations of the normalization constants of the Gaussian mixtures T_k and \hat{T}_k in (B25) and (B26). They can be derived using saddle-point conditions for the number of all realizable graphs \mathcal{N}_G . This can be calculated by taking the sum over all possible graph configurations as imposing the microcanonical constraints by delta functions. Thus, we have

$$\mathcal{N}_{G} = \sum_{\{u_{ij}\},\{w_{ij}\},\{w_{ij}\},\{w_{ij}\},\{w_{ij}\},\{w_{ij}\}\}} \prod_{i \in V_{1}} \delta\left(\sum_{l \in V_{1}} u_{il} + \sum_{m \in V_{2}} v_{im} + \sum_{n \in V_{3}} w_{in} - c_{1}\right) \\ \times \prod_{j \in V_{2}} \delta\left(\sum_{l \in V_{1}} u_{jl} + \sum_{m \in V_{2}} v_{jm} + \sum_{n \in V_{3}} w_{jn} - c_{2}\right) \prod_{k \in V_{3}} \delta\left(\sum_{l \in V_{1}} u_{kl} + \sum_{m \in V_{2}} v_{km} + \sum_{n \in V_{3}} w_{kn} - c_{3}\right) \\ \times \delta\left(\sigma p_{2} \sum_{i \in V_{1}} \sum_{j \in V_{2}} v_{ij} - p_{1} \sum_{i,j \in V_{2}} y_{ij}\right) \delta\left(\sigma p_{2} \sum_{i \in V_{2}} \sum_{j \in V_{3}} v_{ij} - p_{3} \sum_{i,j \in V_{2}} y_{ij}\right) \\ \times \delta\left(p_{2} \sum_{i,j \in V_{1}} u_{ij} - p_{1} \sum_{i \in V_{1}} \sum_{j \in V_{2}} v_{ij}\right) \delta\left(p_{2} \sum_{i,j \in V_{3}} u_{ij} - p_{3} \sum_{i \in V_{2}} \sum_{j \in V_{3}} v_{ij}\right) \\ \times \delta\left(\epsilon \sum_{i,j \in V_{1}} u_{ij} - \sum_{i \in V_{1}} \sum_{j \in V_{3}} w_{ij}\right) \delta\left(\epsilon \sum_{i,j \in V_{3}} u_{ij} - \sum_{i \in V_{2}} \sum_{j \in V_{3}} w_{ij}\right).$$
(B40)

Using the integral representation of the delta function (B8) and (B9), we have

$$\mathcal{N}_{G} = \sum_{\{u_{ij}\},\{w_{ij}\},\{w_{ij}\}} \oint \prod_{i \in V_{1}} \frac{dz_{i}}{2\pi} z_{i}^{\sum_{l \in V_{1}} u_{il} + \sum_{m \in V_{2}} v_{im} + \sum_{n \in V_{3}} w_{in} - c_{1} - 1} \\ \times \oint \prod_{i \in V_{2}} \frac{dz_{i}}{2\pi} z_{i}^{\sum_{l \in V_{1}} v_{il} + \sum_{m \in V_{2}} y_{im} + \sum_{n \in V_{3}} v_{in} - c_{2} - 1} \oint \prod_{i \in V_{3}} \frac{dz_{i}}{2\pi} z_{i}^{\sum_{l \in V_{1}} u_{il} + \sum_{m \in V_{2}} v_{im} + \sum_{n \in V_{3}} w_{in} - c_{3} - 1} \\ \times \int \frac{d\zeta}{2\pi} e^{-\zeta \left(\sigma p_{2} \sum_{i \in V_{1}} \sum_{j \in V_{2}} v_{ij} - p_{1} \sum_{i, j \in V_{2}} y_{ij}\right)} \int \frac{d\xi}{2\pi} e^{-\xi \left(\sigma p_{2} \sum_{i \in V_{2}} \sum_{j \in V_{3}} v_{ij} - p_{3} \sum_{i, j \in V_{2}} y_{ij}\right)} \\ \times \int \frac{d\tau}{2\pi} e^{-\tau \left(p_{2} \sum_{i, j \in V_{1}} u_{ij} - p_{1} \sum_{i \in V_{1}} \sum_{j \in V_{2}} v_{ij}\right)} \int \frac{d\varphi}{2\pi} e^{-\kappa \left(p_{2} \sum_{i, j \in V_{1}} u_{ij} - p_{3} \sum_{i \in V_{2}} \sum_{j \in V_{3}} v_{ij}\right)} \\ \times \int \frac{d\eta}{2\pi} e^{-\eta \left(\epsilon \sum_{i, j \in V_{1}} u_{ij} - \sum_{i \in V_{1}} \sum_{j \in V_{3}} w_{ij}\right)} \int \frac{d\theta}{2\pi} e^{-\theta \left(\epsilon \sum_{i, j \in V_{3}} u_{ij} - \sum_{i \in V_{3}} w_{ij}\right)}$$
(B41)

$$= \oint \prod_{\substack{k=1,2,3 \ i \in V_k}} \prod_{i \in V_k} \frac{dz_i}{2\pi} z_i^{-(1+c_k)} \int \frac{d\zeta}{2\pi} \int \frac{d\xi}{2\pi} \int \frac{d\tau}{2\pi} \int \frac{d\tau}{2\pi} \int \frac{d\eta}{2\pi} \int \frac{d\eta}{2\pi} \int \frac{d\theta}{2\pi}$$

$$\times \prod_{\substack{i < j \\ i,j \in V_1}} \sum_{\substack{u_{ij} \\ i,j \in V_1}} \left(z_i z_j e^{-2\tau p_2 - 2\eta \epsilon} \right)^{u_{ij}} \prod_{\substack{i < j \\ i,j \in V_2}} \sum_{y_{ij}} \left(z_i z_j e^{2\xi p_3 + 2\zeta p_1} \right)^{y_{ij}} \prod_{\substack{i < j \\ i,j \in V_2}} \sum_{y_{ij}} \left(z_i z_j e^{-2\kappa p_2 - 2\theta \epsilon} \right)^{u_{ij}}$$

$$\times \prod_{i \in V_1} \prod_{j \in V_2} \sum_{v_{ij}} \left(z_i z_j e^{-\sigma\zeta p_2 + \tau p_1} \right)^{v_{ij}} \prod_{i \in V_2} \prod_{j \in V_3} \sum_{v_{ij}} \left(z_i z_j e^{-\sigma\xi p_2 + \kappa p_3} \right)^{v_{ij}} \prod_{i \in V_1} \prod_{j \in V_3} \sum_{w_{ij}} \left(z_i z_j e^{\eta + \theta} \right)^{w_{ij}}.$$
(B42)

Here, we introduce the order parameters

relations (B9) and (B24), Eq. (B44) becomes

$$q_k = \frac{1}{p_k N} \sum_{i \in V_k} z_i. \quad (k = 1, 2, 3)$$
(B43)

Equation (B42) is now written as

$$\mathcal{N}_{G} = \prod_{k=1,2,3} \left(p_{k}N \int dq_{k} \prod_{i \in V_{k}} \oint \frac{dz_{i}}{2\pi} z_{i}^{-(1+c_{k})} \right) \\ \times \int \frac{d\zeta}{2\pi} \int \frac{d\xi}{2\pi} \int \frac{d\tau}{2\pi} \int \frac{d\pi}{2\pi} \int \frac{d\pi}{2\pi} \int \frac{d\eta}{2\pi} \int \frac{d\theta}{2\pi} \\ \times \prod_{k=1,2,3} \delta \left(p_{k}Nq_{k} - \sum_{i \in V_{k}} z_{i} \right) \\ \times \exp \left(\frac{1}{2} e^{-2\tau p_{2} - 2\epsilon\eta} (p_{1}Nq_{1})^{2} + \frac{1}{2} e^{2\zeta p_{1} + 2\xi p_{3}} (p_{2}Nq_{2}) \right) \\ + \frac{1}{2} e^{-2\kappa p_{2} - 2\xi\theta} (p_{3}Nq_{3})^{2} + e^{-\sigma\zeta p_{2} + \tau p_{1}} p_{1}p_{2}N^{2} q_{1}q_{2} \\ + e^{-\sigma\xi p_{2} + \kappa p_{3}} p_{2}p_{3}N^{2} q_{2}q_{3} + e^{\eta + \theta} p_{1}p_{3}N^{2} q_{1}q_{3}) \right).$$
(B44)

Here, we used the same approximation as in (B11). Using

$$\mathcal{N}_{G} = \prod_{k=1,2,3} \left(p_{k}N \int \frac{dq_{k}d\hat{q}_{k}}{2\pi} \right) \\ \times \int \frac{d\zeta}{2\pi} \int \frac{d\xi}{2\pi} \int \frac{d\tau}{2\pi} \int \frac{d\kappa}{2\pi} \int \frac{d\eta}{2\pi} \int \frac{d\eta}{2\pi} \int \frac{d\theta}{2\pi} \\ \times \exp\left(\frac{1}{2}e^{-2\tau p_{2}-2\epsilon\eta}(p_{1}Nq_{1})^{2} + \frac{1}{2}e^{2\zeta p_{1}+2\xi p_{3}}(p_{2}Nq_{2})^{2} + \frac{1}{2}e^{-2\kappa p_{2}-2\xi\theta}(p_{3}Nq_{3})^{2} + e^{-\sigma\zeta p_{2}+\tau p_{1}}p_{1}p_{2}N^{2}q_{1}q_{2} \\ + e^{-\sigma\xi p_{2}+\kappa p_{3}}p_{2}p_{3}N^{2}q_{2}q_{3} + e^{\eta+\theta}p_{1}p_{3}N^{2}q_{1}q_{3}) \\ + N\sum_{k=1,2,3} \left(-\hat{q}_{k}p_{k}q_{k} + p_{k}c_{k}\log\hat{q}_{k} - p_{k}\log c_{k}!\right)\right).$$
(B45)

In the limit $N \to \infty$, we have the following saddle-point $)^2$ conditions.

$$\epsilon p_1 q_1 e^{-2\tau p_2 - 2\epsilon\eta} = p_3 q_3 e^{\eta + \theta} \tag{B46}$$

$$\epsilon p_3 q_3 e^{-2\kappa p_2 - 2\epsilon\theta} = p_1 q_1 e^{\eta + \theta} \tag{B47}$$

$$q_2 e^{2\zeta p_1 + 2\xi p_3} = \sigma q_1 e^{-\sigma \zeta p_2 + \tau p_1} \tag{B48}$$

$$q_1 e^{-2\tau p_2 - 2\epsilon \eta} = q_2 e^{-\sigma \zeta p_2 + \tau p_1}$$
(B49)

$$q_3 e^{-2\kappa p_2 - 2\epsilon\theta} = q_2 e^{-\sigma\xi p_2 + \kappa p_3} \tag{B50}$$

$$\frac{\hat{q}_1}{N} = p_1 q_1 e^{-2\tau p_2 - 2\epsilon\eta} + p_2 q_2 e^{-\sigma\zeta p_2 + \tau p_1} + p_3 q_3 e^{\eta + \theta}$$
(B51)

$$\frac{q_2}{N} = p_2 q_2 e^{-2\zeta p_1 + 2\xi p_3} + p_1 q_1 e^{-\sigma\zeta p_2 + \tau p_1} + p_3 q_3 e^{-\sigma\xi p_2 + \kappa p_3}$$
(B52)

$$\frac{\hat{q}_3}{N} = p_3 q_3 e^{-2\kappa p_2 - 2\epsilon\theta} + p_2 q_2 e^{-\sigma\xi p_2 + \kappa p_3} + p_1 q_1 e^{\eta + \theta}$$
(B53)

$$q_k \hat{q}_k = c_k. \quad (k = 1, 2, 3)$$
 (B54)

From Eq. (B46)–(B54), we obtain

$$q_1^2 = \frac{1}{N} e^{2\tau p_2 + 2\epsilon\eta} \frac{c_1}{p_1 + p_2 + \epsilon p_1}, \quad (B55)$$

$$q_2^2 = \frac{1}{N} e^{-2\zeta p_1 - 2\xi p_3} \frac{c_2 \sigma}{p_1 + \sigma p_2 + p_3},$$
(B56)

$$q_3^2 = \frac{1}{N} e^{2\kappa p_2 + 2\epsilon\theta} \frac{c_3}{p_3 + p_2 + \epsilon p_3}, \quad (B57)$$

$$q_1 q_2 = \frac{1}{N} e^{\sigma \zeta p_2 - \tau p_1} \frac{c_2}{\sigma p_2 + p_1 + p_3}, \quad (B58)$$

$$q_2 q_3 = \frac{1}{N} e^{\sigma \xi p_2 - \kappa p_3} \frac{c_2}{\sigma p_2 + p_1 + p_3},$$
 (B59)

$$q_1 q_3 = \frac{1}{N} e^{-(\eta+\theta)} \frac{p_1}{p_3} \frac{c_1 \epsilon}{p_1 + p_2 + \epsilon p_1},$$
(B60)

$$c_1(\sigma p_2 + p_1 + p_3) = c_2(p_1 + p_2 + \epsilon p_3).$$
 (B61)

By substituting (B55)–(B61) into (B45), \mathcal{N}_G is expressed in terms of the model parameters. The order parameters (B43) correspond to the order-parameter functions (A10) when n = 0. This indicates that the normalization constants of the Gaussian mixtures T_k and \hat{T}_k in (B25) and (B26) are identical to q_k and \hat{q}_k , respectively. Accordingly, we obtain the relations between T_k and \hat{T}_k as Eqs. (B54)–(B60). Besides, (B61) is identical to the constraint between the model parameters (6), i.e., the same constraint is derived by both the model definition and the replica analysis.

4. Comparison between the canonical and microcanonical SBMs

In the main text, we used the canonical SBM for deriving the detectability limit, whereas we used the microcanonical SBM for conducting the numerical experiments. This is because the derivation under the canonical SBM is more straightforward and simpler, while the canonical SBM causes a problem when conducting the numerical experiments. The canonical SBM required the regular approximation as an additional approximation to calculate the average largest eigenvalue in the replica analysis. The approximation creates a large difference of the derived solutions from the original ones because of ignoring the fluctuation of the degree distribution. Thus, it becomes difficult to validate the results of the analytical calculation by comparing them to the results of the numerical experiments.

However, the microcanonical SBM does not require the regular approximation because it can be defined with an arbitrary degree sequence, and we can choose one that avoids the effects of the fluctuation. Meanwhile, as mentioned in Sec. IV A, the microcanonical SBM requires an additional constraint that c_1 and c_2 can take only natural numbers. This originates from the fact that it specifies a certain degree for each node as its model parameters. Note that the replica analysis with the microcanonical SBM (and canonical SBM) required another approximation, which is called EMA. However, the effect of this approximation can be neglected under the experimental condition in Sec. IV, as discussed in Appendix D.

In short, the canonical SBM is appropriate to explain the derivation of the detectability limit because of the simplicity. The microcanonical SBM is appropriate for conducting the numerical experiments because it does not require the regular approximation.

Appendix C: Bimodal stochastic block model

In this appendix, we explain the bimodal SBM in detail. This model is a variant of the SBM that has no overlapping structure. The bimodal SBM has a bimodal degree distribution: each node randomly takes either degree c_1 or c_2 . We denote the fraction of the nodes that have degree c_1 as b_1 and that of c_2 as b_2 ($b_1 + b_2 = 1$). Note that, because the degree assignment is independent of the group assignment, one cannot infer the planted structure based on the degree sequence.

We define the two-block bimodal SBM in the microcanonical formulation. The model is parametrized as follows.

$$\boldsymbol{e} = \begin{pmatrix} 1 & \epsilon \\ \epsilon & 1 \end{pmatrix} e_{11}, \tag{C1}$$

$$\boldsymbol{b} = (b_1, b_2) = (2p_1, p_2).$$
 (C2)

Here, as defined in Sec. II, e_{kl} is the number of edges between blocks k and l, and ϵ is the parameter that controls the strength of community structure. Moreover, p_1 and $p_2(=\alpha p_1)$ are the sizes of the community and overlapping blocks of the overlapping SBM, respectively. As mentioned in the main text, the purpose of introducing the bimodal SBM is to compare the overlapping SBM to the SBM with the non-overlapping structure and the same average degree. We can confirm that both models have the same average degree.

Subsequently, we show the average largest eigenvalue of the bimodal SBM under the detectable and undetectable conditions. As in the overlapping SBM, we can calculate it using the replica method. The detailed derivation can be found in Ref. [7]. First, under the detectable condition, we obtain the equation for a as

$$\overline{c_b}(c_2A - B)(c_1A - B) = (a^2 - 1)(\overline{c_b}A - B)B, \quad (C3)$$

where

$$A = (\overline{c_b} - 1)\Gamma - a, \tag{C4}$$

$$B = \Gamma(\overline{c^2} - \overline{c_b}) - a\overline{c_b}, \tag{C5}$$

$$\Gamma = \frac{1-\epsilon}{1+\epsilon}.$$
(C6)

Here, a is the precision parameter of the Gaussian mixture, which corresponds to a_1 and a_2 in the case of the overlapping SBM. Besides, $\overline{c_b} \equiv b_1c_1 + b_2c_2$ and $\overline{c_b^2} \equiv b_1c_1^2 + b_2c_2^2$. Note that a has no indices because of the symmetry between the two blocks. We let the solutions of Eq. (C3) be a^{det} . Using this solution, we obtain the following expression of the average largest eigenvalue.

$$[\lambda(M)]_M = \frac{c_1 c_2}{(a^{\det})^3} \frac{A}{B}.$$
 (C7)

Second, under the undetectable case, we obtain the equations for a and ϕ as follows.

$$\sum_{t=1,2} \frac{b_t c_t^2}{(\phi - c_t/a)^2} = \frac{(a^2 + 1)}{\overline{c_b}} \left(\frac{\overline{c_b}a}{a^2 - 1}\right)^2.$$
 (C8)

When we let the solutions of these equations be a^{und} and ϕ^{und} , we obtain the average largest eigenvalue as $[\lambda(M)]_M = \phi^{\text{und}}$.

Appendix D: Accuracies of the EMA and the regular approximation

For the replica analysis, we introduced two approximations: the regular approximation and EMA. Here, we investigate the dependencies of the average degree on the accuracy of each approximation. It is known that when the average degree is sufficiently large, the effect of these approximations can be asymptotically ignored. However, it is not trivial how the approximations affect the results for a graph with a low average degree.

To derive the detectability limit of the canonical SBM. we used both the EMA and the regular approximation. To derive that of the microcanonical SBM, we used the EMA only. Thus, by comparing both results, we can measure how each approximation differs from the original result. Figs. 8a and 8b show the results of the canonical and microcanonical SBMs, respectively. We can see that the results of the replica analysis and the numerical experiments are in agreement for $c_1 \geq 30$ in the canonical case. On the other hand, they are in agreement for $c_1 \geq 6$ in the microcanonical case. Therefore, we can conclude that the effect of the EMA is smaller than that of the regular approximation. Therefore, for the numerical experiments in Sec. IV, we used the microcanonical SBM and set $c_1 = 10$, so that the effect of the approximation can be ignored.

Appendix E: Relationship with the mixed-membership SBM

Mixed-membership stochastic block model (MMSBM) [18] is a popular random graph model that considers an overlapping structure. In this section, we discuss the relationship between our overlapping SBM and the MMSBM. We define a membership vector of node i as $\pi_i = [\pi_{ik}]$ $(k \in \{1, \ldots, K\}), \sum_{k=1}^{K} \pi_{ik} = 1, 0 < \pi_{ik} \leq 1$. That is, π_{ik} represents the probability that node i is assigned to block k. In the MMSBM, the edge generation probability of a pair of nodes (i, j) is expressed as

$$P(A_{ij} = 1 | \boldsymbol{\rho}, \boldsymbol{\pi}_i, \boldsymbol{\pi}_j) = \boldsymbol{\pi}_i^\top \boldsymbol{\rho} \boldsymbol{\pi}_j.$$
(E1)

To see the correspondence to our overlapping SBM, we consider a two-block MMSBM, and exclusive node sets V_1 , V_2 , and V_3 , where V_1 and V_3 represent community blocks and V_2 represents the overlapping block. For example, let us consider the following parameterization of π_i .

$$\boldsymbol{\pi}_{i} = \begin{cases} (1,0)^{\top} & (i \in V_{1}) \\ (1/2,1/2)^{\top} & (i \in V_{2}) \\ (0,1)^{\top} & (i \in V_{3}). \end{cases}$$
(E2)

We consider the same parameterization as Eq. (3) for the affinity matrix ρ . By inserting Eqs. (3) and (E2) into Eq. (E1), we obtain the edge generation probability matrix

$$\begin{pmatrix} \rho_{\rm in} & \frac{\rho_{\rm in} + \rho_{\rm out}}{2} & \rho_{\rm out} \\ \frac{\rho_{\rm in} + \rho_{\rm out}}{2} & \frac{\rho_{\rm in} + \rho_{\rm out}}{2} & \frac{\rho_{\rm in} + \rho_{\rm out}}{2} \\ \rho_{\rm out} & \frac{\rho_{\rm in} + \rho_{\rm out}}{2} & \rho_{\rm in} \end{pmatrix}.$$
 (E3)

This equation never coincides with Eq. (5). In fact, one can easily confirm that the MMSBM does not coincide with our overlapping SBM for arbitrary choices of π_i in Eq. (E2).

It is interesting to consider a variant of the standard MMSBM. We define a membership vector of node i as an unnormalized propensity vector $\mathbf{g}_i = [g_{ik}]$ ($k \in \{1, \ldots, K\}$), $g_{ik} \geq 0$. Similarly to the standard MMSBM, the edge generation probability of a pair of nodes (i, j) is expressed as

$$P(A_{ij} = 1 | \boldsymbol{\rho}, \boldsymbol{g}_i, \boldsymbol{g}_j) = \boldsymbol{g}_i^\top \boldsymbol{\rho} \boldsymbol{g}_j.$$
 (E4)

Again, we consider the case of K = 2 and the following parameterization of g_i .

$$\boldsymbol{g}_{i} = \begin{cases} (1,0)^{\top} & (i \in V_{1}) \\ (\frac{1}{1+\epsilon}, \frac{1}{1+\epsilon})^{\top} & (i \in V_{2}) \\ (0,1)^{\top} & (i \in V_{3}). \end{cases}$$
(E5)

Here, the labels of the two community blocks are exchangeable because of the permutation symmetry. By

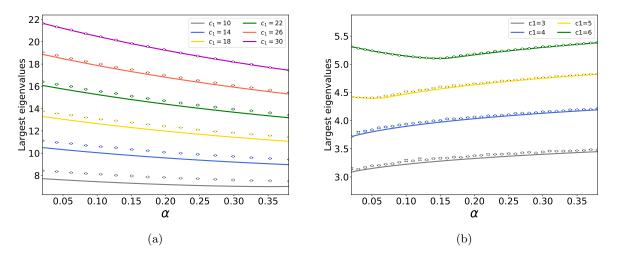


FIG. 8: Largest eigenvalues as a function of α . The lines represent the results of the replica analysis and the dots represent those of the numerical experiments. (a) The figure shows the results of the canonical SBM for $c_1 = 10, 14, 18, 22, 26, 30$. (b) The figure shows the results of the microcanonical SBM for $c_1 = 3, 4, 5, 6$.

inserting Eqs. (3) and (E5) into Eq. (E4), we obtain the edge generation probability matrix

$$\begin{pmatrix} \rho_{\rm in} & \rho_{\rm in} & \rho_{\rm out} \\ \rho_{\rm in} & \frac{2}{1+\epsilon}\rho_{\rm in} & \rho_{\rm in} \\ \rho_{\rm out} & \rho_{\rm in} & \rho_{\rm in} \end{pmatrix}.$$
 (E6)

Equation (E6) becomes identical to Eq. (5) when $\sigma =$

 $2/(1 + \epsilon)$. In fact, one can confirm that the parameterization of π_i in Eq. (E5) is the only nontrivial choice that achieves the equivalence to our overlapping SBM. Therefore, this generalized MMSBM and our overlapping SBM share the same model space in the range of $1 \le \sigma \le 2$.