BB_Evac: Fast Location-Sensitive Behavior-Based Building Evacuation

Subhra Mazumdar^a, Arindam Pal^b, Francesco Parisi^c, V.S. Subrahmanian^d

^aIndian Statistical Institute, Kolkata, India
 ^bData61, CSIRO and Cyber Security CRC, Sydney, New South Wales, Australia
 ^cDIMES - University of Calabria, Rende (CS), Italy
 ^dDartmouth College, Hanover, New Hampshire, USA

Abstract

Past work on evacuation planning assumes that evacuees will follow instructions — however, there is ample evidence that this is not the case. While some people will follow instructions, others will follow their own desires. In this paper, we present a formal definition of a behavior-based evacuation problem (BBEP) in which a human behavior model is taken into account when planning an evacuation. We show that a specific form of constraints can be used to express such behaviors. We show that BBEPs can be solved exactly via an integer program called BB_IP, and inexactly by a much faster algorithm that we call BB_Evac. We conducted a detailed experimental evaluation of both algorithms applied to buildings (though in principle the algorithms can be applied to any graphs) and show that the latter is an order of magnitude faster than BB_IP while producing results that are almost as good on one real-world building graph and as well as on several synthetically generated graphs.

1. Introduction

There have been many buildings that needed to be evacuated quickly. Prime examples, include the World Trade Center and Pentagon in 2001. Other buildings that needed evacuation during terror attacks include the Westfield Mall in Kenya, and the Taj and Oberoi Hotels in Mumbai. In November 2015, at least two major airports (London and Miami) had to be partly evacuated. These situations have led to the development of work on building evacuation models in both the operations research [1, 2, 3] and AI communities [4, 5, 6]. Yet, all of these works have been based on the assumption that in an emergency, people will do what they are told. However, if you are in a building at location L and a fire or terrorist attack or earthquake occurs and you are told to move along a given route to an exit e that you know is further away than the nearest exit e', would you do so? Often, the answer is no. Past works on building evacuations assume people will do what they are told and that they will not select mechanisms that are individually optimal, but globally sub-optimal.

There is a long history of work in fire-fighting and emergency response communities on understanding human behavior in such emergencies. [7] presents an excellent overview of this line of inquiry, describing cognitive issues that lead to some routes being preferred by individuals. For instance, [7] points out that routes with lots of turns are perceived by people to be longer as are routes involving many intersections [8]. Several studies [8] have observed that familiar paths are perceived to be shorter than unfamiliar paths. All of this suggests that different individuals make decisions that strive to find "shortest" paths according to different definitions of "shortest", not necessarily in terms of actual physical distance.

We consider the problem of evacuation planning using mobile phones to locate individuals within a building, taking such behavior models into account. For this, parts of the team of the first two authors have outfitted one floor of a building in Kolkata, India, with two types of devices [9] as part of a system called SmartEvacTrak. The "MagnetoFence" component uses electromagnets deployed on this one floor that detect entry and exit of smartphones from regions covered by the electromagnets. Assuming people's mobile phones are by and large in close proximity

to the person, this means that the individuals can be accurately tracked within the building. Second, the "ZoneWi" component of the system uses Received Signal Strength Indicator (RSSI for short) technology to identify signal strength. This method can also be used to detect people who use older (not so smart) phones. There is plenty of research (e.g. Blueeye [10], LandMarc [11], Pinpoint [12] and Horus [13]) that uses these and other similar indicators to accurately pinpoint locations of phones in buildings. This paper therefore makes two assumptions. First, we assume that such a tracking system exists within the buildings we seek to evacuate. Second, we assume that the location of a person's mobile phone is a proxy for his/her location. Because RSSI technology is very cheap, we believe that it is feasible to deploy this — in particular, SmartEvacTrak [9] explicitly avoided using RFID methods in order to provide a very cheap solution that costs about \$ 10 per door to deploy. For instance, a shopping mall with 500 stores, each with 4 doors on average (including doors to the mall) would only cost around \$ 20,000 to equip using this technology.

In this paper, we start from the assumption that (using methods such as those listed above) we know the location of individuals when an emergency occurs. Almost all past work on evacuation planning in operations research [2, 3, 7, 14, 15] and artificial intelligence [5, 16, 17, 18, 19, 20] assumes that an evacuation plan that is generated will be followed by the evacuees. However, even as far back as 1978, we know that this is not the case [21]. We make a different assumption, namely that all evacuees will act in accordance with a behavior model. We provide a very general definition of an evacuation behavior model that captures past work (i.e. the assumption that everybody does what they are told) as well as many other behaviors. We prove that the problem of deciding whether it is possible to evacuate at least *K* people by a given deadline in the presence of a behavior model is NP-hard, even in cases where various assumptions are made.

We show that we can express many (but not necessarily all) evacuation behavior models via a set of constraints and specifically show to express two behavior models: one called the "nearest exit" behavior model (NEBM for short) where evacuees try to go to the exit closest to them, and another called the "delayed" behavior model (DBM for short) where evacuees respond to an evacuation alert with a delay.

We develop the BB_IP algorithm which uses classical integer programming to compute optimal evacuation plans in the context of a behavior model. However, BB_IP takes a lot of time to solve when an emergency occurs, taking the current location of people in a building into account. We therefore also develop a heuristic algorithm, BB_Evac, which is much faster in finding an evacuation plan, but which may evacuate fewer people than an optimal evacuation plan found by BB_IP (though this latter process may take inordinately long — in many cases, people would be dead before the optimal evacuation plan is returned by BB_IP).

We ran detailed experiments with BB_IP and BB_Evac, varying several parameters such as the size of the building graph (number of nodes and edges), the deadline by which the evacuation should be achieved, the number of people in the building, and more. Our experiments show that: (i) In many cases, BB_IP cannot compute an evacuation schedule even after two hours of running, (ii) In those cases where BB_IP actually finishes computation, BB_Evac can often run in 10-20% of the time required by BB_IP, and (iii) BB_Evac computes evacuation schedules that can evacuate around 80-90% of the people evacuated by BB_IP. As BB_IP may take very long to compute a final evacuation schedule, this means that we may end up waiting an inordinate amount of time for BB_IP to find a slightly better plan than BB_Evac.

2. Related Work

One of the earliest papers on the evacuation problem was by Hoppe and Tardos [1]. Their linear programming based polynomial time algorithm uses the ellipsoid method and runs in $O(n^6T^6)$ time, where n is the number of nodes in the graph and T is the evacuation time for the given network. It uses time-expanded graphs for the network, where there are T+1 copies of each node. The expression for time-complexity shows that it is not scalable even for small networks (e.g. a small network with just 10 nodes and a very small deadline of 10 time points would be $O(10^{12})$ time units which is infeasible using their algorithm).

Lu et al. [19] proposed the Capacity Constrained Route Planner (CCRP). CCRP uses Dijkstra's generalized shortest path algorithm to find shortest paths from any source to any sink, provided that there is enough capacity

¹We note that this too is an assumption. In the real-world, each individual evacuee could behave according to his or her own personal behavior modeling. Coming up with good evacuation plans (according to some measure) is a huge challenge in the presence of this heterogeneity of individual behaviors that we do not address in this paper.

available on all nodes and edges of the path. An important feature of CCRP is that instead of a single value which does not vary with time, edge capacities and node capacities are modeled as time series. Yin et al. [14] introduced the CCRP++ algorithm. The main advantage of CCRP++ is that it runs faster than CCRP. But the quality of solution is not as good, because availability along a path may change between the times when paths are reserved and when they are actually used.

Min and Neupane [22] introduced the concept of *combined evacuation time* (*CET*) and *quickest paths*, which considers both transit time and capacity on each path and provides a fair balance between them. Gupta and Sarda [23] have given an algorithm called CCRP*, where the evacuation plan is same as that of CCRP, but it runs faster in practice. Instead of running Dijkstra's algorithm from scratch in each iteration, they resume it from the previous iteration.

Kim et al. [20] studied the contraflow network configuration problem to minimize the evacuation time. In the *contraflow* problem, the goal is to find a reconfigured network identifying the ideal direction for each edge to minimize the evacuation time, by reallocating the available capacity. They proved that this problem is NP-complete. They designed a greedy heuristic to produce high-quality solutions with significant performance. They also developed a bottleneck relief heuristic to deal with large numbers of evacuees. They evaluated the proposed approaches both analytically and experimentally using real-world data sets. Min and Lee [24] build on this idea to design a maximum throughput flow-based contraflow evacuation routing algorithm.

NICTA Evacuation Planer [16] integrates an approach to produce evacuation plans that simultaneously schedules the evacuation and selects contraflow roads. The evacuation planning problem with contraflow is decomposed in a master problem and a path generation subproblem, where the subproblem generates diverse evacuation paths while the master problem assigns paths to evacuated areas and schedules the evacuation. As one of the first systems dealing with the evacuation problem, we recall HICAP [25], a case-based tool for assisting the militarises with formulating evacuation plans. It combined a doctrine-guided task decomposition process with a case-based reasoning approach to support interactive plan formulation.

Even et al. [6] introduced the concept of *convergent evacuation plans* to produce evacuations avoiding forks that, as demonstrated by evidence collected during evacuations, lead to congestion as drivers hesitate when approaching them. Convergent evacuation plans assign an evacuation route to each residential zone and ensure that all evacuation routes converge to safe zones. To efficiently find convergent evacuation plans maximizing the number of people evacuated, a two-stage approach is proposed separating the design of the convergent evacuation routes from the scheduling of evacuees along these routes.

Min [26] proposed the idea of *synchronized flow* based evacuation route planning. Synchronized flows replace the use of time-expanded graphs and provide higher scalability in terms of the evacuation time or the number of people evacuated. The computation time only depends on the number of source nodes and the size of the graph.

Dressler et al. [15] uses a network flow based approach to solve this problem. They use two algorithms: one is based on *minimum cost transshipment* and the other is based on *earliest arrival transshipment*. To evaluate these two approaches, they used a simulation that computes the movements of evacuees when they get a certain exit assignment as input. The minimum cost approach does not consider the distances between evacuees and exits. It may fail if there are exits that are very far away. Problems also arise if a lot of exits share the same bottleneck edges. The earliest arrival approach uses an optimal flow over time and thus does not suffer from these problems. However, the exit assignment computed by the earliest arrival approach may not be optimal.

There is some prior research which considered the behavior of people in an emergency. Løvas [7] proposed different models of finding escape routes in an emergency. They assume that people often select their paths randomly, due to lack of information. They consider different way-finding models such as always turn left, random choice, directional choice, shortest local path, frequently used path. They also discuss choice in groups. Song et al. [5] collect big and heterogeneous data to capture and analyze human emergency mobility following different disasters in Japan. They try to discover knowledge from big disaster data and understand what basic laws govern human mobility following disasters. However, they do not build evacuation plans. Instead, they develop a general model of human emergency mobility using a Hidden Markov Model (HMM) for generating or simulating large amount of human emergency movements following disasters.

Other notable works include [27], [28], [29], [30], [31], [17, 32], [18]. All of these papers implicitly assume people will follow evacuation instructions. We remove this assumption.

Table 1 presents a succinct summary of past work with our BB_Evac framework.

	BB₋Evac	CCRP [19]	Hoppe & Tardos [1]	Kim [20]	Dressler et al. [15]
Considers evacuees' location					
Evacuees can ignore plan		×	×	×	×
Uses evacuee behavior model	$\sqrt{}$	×	×	×	×
Can handle large instances		√	×		

Table 1: Comparison of BB_Evac and Related Work

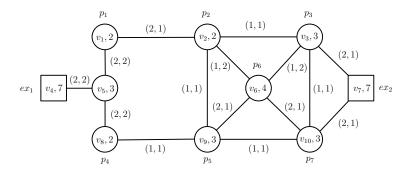


Figure 1: Sample building graph. Square nodes denote exits. Node labels denote name and capacity of a node. Edge labels denote capacity and travel time for the edge.

3. Behavior-Based Evacuation Framework

This section proposes the basic theory underlying our evacuation framework. We use P to denote the set of people in a building that must be evacuated, $T = \{0, 1, \dots, t_{\text{max}}\}$ is the set of all time points. We assume evacuation planning starts at time 0 and ends by t_{max} . We now introduce building graphs.

Definition 1 (Building Graph). A building graph G is a tuple $\langle V, E, EX, c, d \rangle$, where V is the set of vertices, $E \subseteq V \times V$ is the set of edges, $c, d : E \cup V \to \mathbb{Z}$ are the capacity function and the travel time function, respectively, and $EX \subset V$ is the set of exits.

- c(v) and c(e) represent the capacity of vertex v and edge e, respectively. d(e) is the time required to travel from one end of edge e to the other, even if the edge is at full capacity. We assume that:
- i) d(v) = 0 for all vertices $v \in V$, i.e. the time needed to traverse a vertex is negligible. If this is not the case, a location previously modeled with a vertex v can instead be modeled by means of a new edge e whose endpoints are appropriately connected with the vertices adjacent to v and such that its capacity c(e) is greater than zero.
- ii) $c(v) \ge |P|$ for all the vertices $v \in EX$, i.e. an exit has a capacity sufficient to contain all people. If a person reaches an exit, he is safe.

Example 1. Figure 1 shows a sample building graph. Vertex labels (v, c(v)) show vertex name and capacity. The capacity and travel time for edge e is shown by the pair (c(e), d(e)) next to e. Persons $p_1, p_2, p_3, p_4, p_5, p_6, p_7$ are located on the vertices $v_1, v_2, v_3, v_8, v_9, v_6, v_{10}$ respectively. The exits ex_1 and ex_2 are situated on v_4 and v_7 respectively.

П

A state is a mapping $s: P \to V \cup E$ telling us where each person is at some fixed time point. At a given time, a person can be at a vertex or on an edge connecting two vertices. While this paper does not develop a method to assess where a person is at a given time, we recall from the Introduction that there are many existing techniques to precisely pinpoint the location of a person's cell phone within a building [10, 11, 13]. Therefore, we can identify locations of people in buildings in real-time (assuming they are with their cell phones) with reasonable accuracy using these previously developed methods.

Example 2. Figure 1 shows a state s at time t = 0. This state tells us that people $p_1, p_2, p_3, p_4, p_5, p_6, p_7$ are located at vertices $v_1, v_2, v_3, v_8, v_9, v_6, v_{10}$ respectively. For instance, $s(p_1) = v_1$ and $s(p_7) = v_{10}$. Suppose p_1 starts moving from v_1 at t = 0 toward v_5 . For the edge $e = (v_1, v_5)$, travel time d(e) = 2. At t = 1 he will be on e (i.e., $s(p_1) = e$ at t = 1). At t = 2 he may reach the vertex v_5 or still stay on edge e.

3.1. Evacuation Schedules

An evacuation schedule is a sequence of states capturing positions of the people for each $t \in T$. We define two types of evacuation schedules: weak and strong. A strong evacuation schedule is one that can actually be executed — a weak evacuation schedule, on the other hand, may not be executable. The reason is that weak execution schedules do not satisfy capacity constraints that specify how many people may be present (at a given time) at either a node or an edge. Even though we wish to generate strong evacuation schedules that satisfy all such constraints, the behavior of evacuees may lead to infeasible schedules (e.g. if the evacuees' behavior causes all of them to end up at the same place at the same time, leading to over-crowding). This is the reason why weak evacuation schedules, defined below, are needed.

Definition 2 (Weak evacuation schedule (WES)). *Let ST be the set of all possible states. A* weak evacuation schedule (WES) is a mapping wes: $T \rightarrow ST$ such that:

```
1. \forall p \in P, if wes(t) = s' and s'(p) = v_1 and wes(t+1) = s'', then either:
```

- (a) $s''(p) = v_1$, or
- (b) $\exists e = (v_1, v_2) \in E \text{ such that } s''(p) = e, \text{ or }$
- (c) $\exists e = (v_1, v_2) \in E \text{ such that } s''(p) = v_2.$

This constraint says that if a person is in a vertex v_1 at time t, then at time t + 1 (s)he either stays in v_1 or moves to an edge incident on v_1 or an adjacent vertex v_2 .

- 2. $\forall p \in P$, if wes(t) = s' and $s'(p) = e = (v_1, v_2) \in E$ and wes(t+1) = s'', then either of the following is true: (a) s''(p) = e, (b) $s''(p) = v_1$, (c) $s''(p) = v_2$. That is, if a person is on an edge $e = (v_1, v_2)$ at time t, then at time t+1 (s)he either stays in e or moves to one of the vertices incident on e.
- 3. $\forall p \in P$, $\forall e = (v_1, v_2) \in E$, if wes(t) = s' and $s'(p) = v_1$ then wes(t+k) = s'' and $s''(p) = v_2$ only if $d(e) \le k$. That is, if a person is in v_1 at time t, then (s) he can reach an adjacent vertex v_2 only if travel time d(e) elapses.
- 4. $\forall p \in P, \ 0 \le t' < t'' \le t_{\text{max}}$, if wes(t') = s' and $s'(p) \in EX$ and wes(t'') = s'', then s''(p) = s'(p). That is, if a person reaches an exit at some time point, then (s)he cannot go back to other places leaving the exit.

As a WES may violate capacity constraints and not get all people to an exit by t_{max} , WESs always exist. ² We use es_p to denote the evacuation schedule es for person p, i.e. $es_p = s_1(p), \dots, s_{t_{\text{max}}}(p)$ where s_t is the state es(t) for $t \in T$. $es_p(t)$ denotes the state of person p at time t w.r.t. es.

Example 3. Table 2 shows a WES wes^1 for the building graph of Figure 1. Each column (except the leftmost) is a state. Rows report the evacuation schedule wes_p^1 for person p. Note that between t = 1 and t = 2, p_3 , p_5 and p_6 are crossing the edge (v_{10}, v_7) whose capacity is 2, thus violating a capacity constraint. Although it is not required by WESs, all evacuees reach an exit (at time point t = 4) w.r.t. wes^1 .

WES wes^2 in Table 3 differs from wes^1 . (i) p_2 as well as p_5 and p_6 move with a delay of one time point, while p_7 immediately reach exit v_7 . (ii) p_1 does not reach any exit but stops on v_9 after passing through v_2 . (iii) The capacity constraint of edge (v_{10}, v_7) is not violated as only p_5 and p_6 are crossing this edge at the same time.

A schedule is *strong* if it satisfies the capacity constraints and everyone reaches an exit by time t_{max} .

Definition 3 (Strong evacuation schedule (SES)). A WES es is said to be a strong evacuation schedule (SES) iff it satisfies the following additional constraints:

1. $\forall t \in T$, $\forall v \in V$, if es(t) = s' then $|\{p \mid p \in P, s'(p) = v\}| \le c(v)$. This constraints says that the number of people in a vertex cannot exceed its capacity at any time.

²E.g. The schedule where no one moves from their initial position is a WES.

Person p	$wes_p^1(0)$	$wes_p^1(1)$	$wes_p^1(2)$	$wes_p^1(3)$	$wes_p^1(4)$
p_1	v_1	(v_1, v_5)	v_5	(v_5, v_4)	v_4
p_2	v_2	v_3	<i>v</i> ₇	<i>v</i> ₇	v_7
p_3	v_3	v_{10}	<i>v</i> ₇	<i>v</i> ₇	v_7
p_4	v_8	(v_8, v_5)	<i>v</i> ₅	(v_5, v_4)	v_4
p_5	v ₉	v_{10}	<i>v</i> ₇	<i>v</i> ₇	v_7
p_6	v_6	v_{10}	<i>v</i> ₇	<i>v</i> ₇	v_7
p_7	v ₁₀	v_6	(v_6, v_3)	<i>v</i> ₃	v_7

Table 2: Weak evacuation schedule wes¹.

Person p	$wes_p^2(0)$	$wes_p^2(1)$	$wes_p^2(2)$	$wes_p^2(3)$	$wes_p^2(4)$
p_1	v_1	(v_1, v_2)	v_2	(v_2, v_9)	v9
p_2	v_2	v_2	<i>v</i> ₃	v ₇	v_7
p_3	<i>v</i> ₃	v_{10}	<i>v</i> ₇	v ₇	<i>v</i> ₇
p_4	v_8	(v_8, v_5)	<i>v</i> ₅	(v_5, v_4)	v_4
p_5	V9	V9	v_{10}	v ₇	<i>v</i> ₇
p_6	v_6	v_6	v_{10}	v ₇	<i>v</i> ₇
p_7	v_{10}	v_7	<i>v</i> ₇	v_7	<i>v</i> ₇

Table 3: Weak evacuation schedule wes².

Person p	$es_p(0)$	$es_p(1)$	$es_p(2)$	$es_p(3)$	$es_p(4)$
p_1	v_1	(v_1, v_5)	v_5	(v_5, v_4)	v_4
p_2	v_2	<i>v</i> ₃	<i>v</i> ₇	<i>v</i> ₇	<i>v</i> ₇
p_3	<i>v</i> ₃	<i>v</i> ₇	<i>v</i> ₇	v ₇	<i>v</i> ₇
p_4	v_8	(v_8, v_5)	<i>v</i> ₅	(v_5, v_4)	v_4
p_5	v ₉	v_{10}	<i>v</i> ₇	v ₇	v ₇
p_6	v_6	v_{10}	<i>v</i> ₇	v ₇	v ₇
p_7	v ₁₀	<i>v</i> ₇	<i>v</i> ₇	<i>v</i> ₇	<i>v</i> ₇

Table 4: Strong evacuation schedule es.

- 2. $\forall t \in T$, $\forall e \in E$, if es(t) = s' then $|\{p \mid p \in P, s'(p) = e\}| \le c(e)$, i.e. the number of people in an edge cannot exceed its capacity.
- 3. $\forall p \in P$, $es(t_{max}) = s$ such that $s(p) \in EX$, i.e. every person must reach an exit by time t_{max} .

Example 4. An SES es is shown in Table 4. Note that the capacity constraints of all vertices and edges of the building graph of Figure 1 are satisfied.

We use \mathscr{S} (resp. \mathscr{W}) to denote the set of all SESs (resp. WESs). $\mathscr{P}\mathscr{W}$ denotes the set of all probability density functions (pdfs for short)³ over \mathscr{W} . We use ω (possibly with subscripts, superscripts, and primes) to denote pdfs in $\mathscr{P}\mathscr{W}$. We use $\mathscr{W}(\omega) = \{es \mid es \in \mathscr{W}, \ \omega(es) > 0\}$ to denote the set of all WESs es s.t. $\omega(es) > 0$. We now formally define a behavior model.

Definition 4 (Behavior model). A behavior model is a function $\beta : \mathscr{S} \to \mathscr{PW}$ that associates a pdf over the set of all WESs with each SES.

³A pdf ω over a set X is a mapping $\omega: X \to [0,1]$ such that $\Sigma_{s \in X} \omega(s) = 1$.

A pair $\langle es,\beta(es)\rangle$ tells us the probability that if the system tells users to follow SES es, they will instead end up following the WESs in $\beta(es)$ with corresponding probabilities. For instance, if our BB_Evac system creates a flow sending people to certain nodes/edges in the graph at certain times, we would like this to be an SES. However, when evacuees are presented with this SES (e.g. via an app that sends messages to their mobile phone), the evacuees might behave differently. This is why a behavior model associates a pdf over the set of all WESs for each given SES. When a given SES es_1 is presented to evacuees, they may act in accordance with a pdf ω_1 that assigns one value to wes_1 , another value to wes_2 , and so forth. When a different SES es_2 is presented to evacuees, they may act in accordance with a different pdf ω' that assigns one value (possibly different) to wes_1 , another value (also possibly different) to wes_2 , and so forth. Because evacuees may act out of self-interest and without considering the overall evacuation plan (that involves other evacuees), their behavior leads to a de-facto weak evacuation schedule in general, though in special (lucky) cases, it could be a strong evacuation schedule. Thus, a behavior model tells us what the expected behavior of the evacuee population would be if they were told to follow a given strong evacuation schedule.

Example 5. Consider the SES *es* from Example 4, and the WESs wes^1 and wes^2 from Example 3. Suppose $\mathscr{S} = \{es\}$ and $\mathscr{W} = \{wes^1, wes^2\}$. A behavior model β could map *es* to the pdf $\omega = \beta(es)$ over \mathscr{W} : $\omega(wes^1) = 0.2$, $\omega(wes^2) = 0.8$.

Later in this paper, we will show how our formal definition of a behavior model allows us to express specific behavior models. In addition to the classical behavior model in which all evacuees follow the instructions given to them by the system, our framework supports other behavior models as well. We show that the "Nearest Exist Behavior Model" (NEBM) where evacuees try to head to the nearest exit as well as the "Delayed Behavior Model" in which evacuees follow the suggested evacuation route — but with a delay — can be expressed within our framework.

Definition 5 (Evacuation framework). An evacuation framework is a triple $\mathscr{EF} = \langle G, s_0, \beta \rangle$, where G is a building graph, s_0 is the state at time 0, and β is a behavior model.

Example 6. Continuing our running example, we can define the evacuation framework $\mathscr{EF} = \langle G, s_0, \beta \rangle$ where G is the building graph in Figure 1, s_0 is the initial state in Example 2, and β is the behavior model introduced in Example 5.

3.2. Behavior-Based Evacuation Problem

Before formalizing the evacuation problem addressed in this paper, we introduce some preliminary definitions.

Definition 6 (Number of people evacuated). Given a strong (or weak) evacuation schedule es and deadline $D \le t_{\text{max}}$, the number of people evacuated by D is given by

$$N_{es}(D) = |\{p \in P : es(D) = s, s(p) \in EX\}|.$$

Thus, given an evacuation schedule, this merely captures the number of people who get to an exit within the specified time period. For this, we merely need to check if the person is at an exit at time D because the last condition in our definition of a SES does not allow people to move away from an exit, once they have reached one.

Example 7. Suppose D=3. Then $N_{wes_1}(3)=4$ and $N_{wes_2}(3)=5$ (where wes_1, wes_2 are from Example 3) as p_2, p_3, p_5, p_6 reach exit v_7 according to wes_1 by time 3, and p_2, p_3, p_5, p_6, p_7 reach exit v_7 according to wes_2 by time 3. For the SES es of Example 4, $N_{es}(3)=5$. Moreover, for D=4, $N_{wes_1}(4)=7$, $N_{wes_2}(4)=6$, and $N_{es}(4)=7$.

⁴Automatically learning a behavioral model should be possible if sufficiently many evacuation drills are performed and we monitor the changing locations of cell phones. We were unable to conduct a real-world experiment for this purpose — getting permission to do so from any of our employers proved impossible. We plan instead to conduct a long-term experiment (possibly running 5 years) to infer such behavior models from true behaviors during routinely scheduled quarterly/biannual evacuation drills in a few buildings.

Given an SES es, a deadline $D \le t_{\text{max}}$, and a behavior model β , the expected number of people evacuated by D is as follows:

$$\mathbb{E}[N_{es}(D)] = \sum_{\omega = \beta(es), \ es' \in \mathcal{W}(\omega)} \omega(es') \cdot N_{es'}(D).$$

Example 8. For the SES *es* of Example 4, behavior model of Example 5, the expected number of people evacuated by deadlines D = 3 and D = 4 are as follows:

$$\mathbb{E}[N_{es}(3)] = \omega(wes^1) \cdot N_{wes_1}(3) + \omega(wes^2) \cdot N_{wes_2}(3) = 4.8.$$

$$\mathbb{E}[N_{es}(4)] = \omega(wes^1) \cdot N_{wes_1}(4) + \omega(wes^2) \cdot N_{wes_2}(4) = 6.2.$$

We now formally define an evacuation problem.

Definition 7 (Evacuation Problem (EP)). Given an evacuation framework $\mathscr{EF} = \langle G, s_0, \beta \rangle$ and a deadline $D \leq t_{\text{max}}$, find a strong evacuation schedule (SES) that maximizes the expected number of people evacuated successfully at or before time D, i.e., find es such that $\mathbb{E}[N_{es}(D)]$ is maximized.

For the evacuation framework \mathscr{EF} of our running example, assuming D=4, our goal is to find an SES that maximizes the expected number of people evacuated successfully on or before time 4. Clearly, for the very simple case that \mathscr{S} is a singleton the unique SES in \mathscr{S} is the optimum one. However, in general, several SESs es can be defined for a building graph, each of them associated with a pdf $\beta(es)$ over the set \mathscr{W} of WESs, and resulting in different expected numbers $\mathbb{E}[N_{es}(D)]$ of people evacuated successfully.

We believe that it is important that a solution to the Evacuation Problem be a strong evacuation schedule. Simply put, the system should not tell people to do something that is infeasible. We want to find an SES that maximizes the expected number of people saved before a deadline, even if the behaviors of those people leads to some weak evacuation schedules occurring because of the evacuees' behavior.

4. Complexity of the Evacuation Problem

To characterize the complexity of the optimization problem EP, we first introduce its decision version DEP and show that it is intractable in Theorem 1. The intractability of EP follows from this.

Definition 8 (Decision version of EP (DEP)). Given an evacuation framework $\mathscr{EF} = \langle G, s_0, \beta \rangle$, a deadline $D \leq t_{\text{max}}$, and number of persons $K \leq |P|$, DEP is the problem of deciding whether there is an SES es such that $\mathbb{E}[N_{es}(D)] \geq K$

The following theorem states that DEP is hard.

Theorem 1. *DEP is NP-hard.*

Proof. We show a reduction to our problem from the *Simple Undirected 2-Commodity Integral Flow* (SU2CIF) problem, which was shown to be NP-hard in [33]. Given an undirected graph $\hat{G} = \langle \hat{V}, \hat{E} \rangle$, a pair of vertices $v_{s_1}, v_{s_2} \in \hat{V}$ called the sources, a pair of vertices $v_{t_1}, v_{t_2} \in \hat{V}$ called the terminals, and requirements $R_1, R_2 \in \mathbb{Z}$, the SU2CIF problem is deciding whether there exists two flow functions $f_1, f_2 : \hat{E} \to \{-1, 0, 1\}$ (i.e., denoting an undirected edge between v and v' as e = (v, v'), $f_i(e) = 1$ represents a flow from v to v' and $f_i(e) = -1$ represents a flow in the opposite direction) such that: 1) $\forall e \in \hat{E}, |f_1(e)| + |f_2(e)| \leq 1$, i.e., the total flow in both directions is bounded by 1, which is the capacity of each edge (from this the word Simple in the problem's name); 2) for each commodity $i \in \{1, 2\}$ and vertex $v \in \hat{V} \setminus \{v_{s_i}, v_{t_i}\}$, flow f_i is conserved at v; and 3) for each commodity $i \in \{1, 2\}$, the net flow into v_{t_i} under flow f_i is at least R_i .

Given an instance $\mathscr{I} = \langle \hat{G}, v_{s_1}, v_{s_2}, v_{t_1}, v_{t_2}, R_1, R_2 \rangle$ of SU2CIF problem, we construct an instance $\mathscr{EF}(\mathscr{I}) = \langle G, s_0, \beta, D, K \rangle$ of DEP as follows. Let the set P of persons consist of two disjoint groups P_1 and P_2 whose cardinalities are the requirements R_1 and R_2 , that is, $P = P_1 \cup P_2$ where $P_1 = \{p_1, \dots, p_{R_1}\}$ and $P_2 = \{p'_1, \dots, p'_{R_2}\}$. Let $G = \langle V, E \rangle$ be a graph having the same vertices and edges as \hat{G} , and such that the set EX of exits consists of the terminals v_{t_1}, v_{t_2} . Let the capacity and travel time functions be such that c(e) = d(e) = 1 for each $e \in E$ and $c(v) = R_1 + R_2$

for each $v \in V$. We define deadline D = |V| - 1, $t_{max} = 2D$, and $K = R_1 + R_2$.

Let the initial state s_0 be such that at time 0 the persons belonging to group P_i are located at vertex v_{s_i} , that is $s_0(p_i) = v_{s_1}$ for $i = [1..R_1]$ and $s_0(p'_i) = v_{s_2}$ for $j = [1..R_2]$.

Let β be a behavior model according to which, given a SES es, each person $p \in P_i$ follows es iff p is advised to reach v_{t_i} by time D and no other person p' uses an edge used by p during the evacuation, otherwise p moves according to a D-time points delayed version of es. More formally, for an evacuation schedule es, let $es^{\Delta}(t) = es(0)$ for $0 \le t < \Delta$, and $es^{\Delta}(t) = es(t - \Delta)$ for $\Delta \le t \le t_{max}$. Then, for every SES es, it is the case that $\omega = \beta(es)$ is a pdf over $\{es\}$ (with $\omega(es) = 1$) if $es_p(D) \in v_{t_i}$ for $p \in P_i$ and $\forall t, t' \in [0..t_{max}], \forall p, p' \in P$, it is not the case that $es_p(t) = es_{p'}(t')$ and $es_p(t+1) = es_{p'}(t'+1)$; otherwise $\omega = \beta(es)$ is a pdf over $\{es^{\Delta}\}$ (with $\omega(es^{\Delta}) = 1$).

We now show that an instance $\mathscr I$ of SU2CIF problem is true iff the corresponding instance $\mathscr E\mathscr F(\mathscr I)$ of DEP is true

(⇒) Let f_1 and f_2 be two feasible flow functions. For each flow f_i , let Π_i be the set of $s_i - t_i$ paths over \hat{G} representing flow f_i , that is, $\pi = v_{s_i}, \ldots, v_{t_i}$ belongs to Π_i iff for each pair of consecutive vertices $(v, v') \in \pi$, either $f_i((v, v')) = 1$ or $f_i((v, v')) = -1$. Observe that, no pair of paths in $\Pi_1 \cup \Pi_2$ share an edge of \hat{G} (as each edge has capacity equal to one) and the number of paths in Π_i is equal to R_i , that is, there is one path in Π_i for each unit of commodity i. Given a path $\pi \in \Pi_i$, we denote with $\pi(t)$ the t-th vertex in π , and with $length(\pi)$ its length. Thus, $\pi(0) = v_{s_i}$ and $\pi(length(\pi)) = v_{t_i}$ if $\pi \in \Pi_i$. W.l.o.g. we assume that no path $\pi \in \Pi_i$ contains a cycle (if $\pi \in \Pi_i$ contains a cycle it can be replaced by its cycle-free version without affecting the feasibility of flow f_i). Thus, $length(\pi) \leq |\hat{V}| = |V|$.

We define a SES es according to which the k-th person belonging to group P_i follows the route in G entailed by the path π_k of the k-th unit of commodity i. Formally, for each commodity $i \in \{1,2\}$, for each $t \in [1..length(\pi_k)]$, $es_{p_k}(t-1) = \pi_k(t)$ with $k \in [1..R_i]$, where p_k and π_k are, respectively, the k-th person belonging to group P_i and the path in Π_i of the k-th unit of commodity i. Moreover, for each time point $t \in [length(\pi_k), t_{max}]$, $es_{p_k}(t) = \pi_k(length(\pi_k))$. Note that, no distinct persons use the same edge of G during the evacuation schedule es since no distinct paths in $\Pi_1 \cup \Pi_2$ share an edge of G. In addition, since for each commodity $i \in \{1,2\}$, the net flow into v_{t_i} under flow f_i is at least R_i , then at time point D = |V| - 1 it is the case that $es_p(D) = v_{t_i}$ for all the persons $p \in P_i$. Thus, the number $N_{es}(D)$ of people evacuated at time point D is $|P_1| + |P_2| = R_1 + R_2 = K$. Finally, by the way es is defined, the behavior model G is such that G is a pdf over the single non-zero probability evacuation schedule es, and thus it follows that $E[N_{es}(D)] = N_{es}(D) \geq K$.

(\Leftarrow) Let es be a SES such that $\mathbb{E}[N_{es}(D)] \geq K$. Due to the behavior model β , the only way to have $\mathbb{E}[N_{es}(D)] \geq K$ is that $\omega = \beta(es)$ is a pdf over the single non-zero probability evacuation schedule es such that, for each $p \in P_i$ (with $i \in \{1,2\}$), $es_p(D) \in v_{t_i}$ and no other person $p' \in P$ uses an edge used by p during the evacuation. Thus, $\mathbb{E}[N_{es}(D)] = N_{es}(D) = |P_1| + |P_2|$. Starting from es we define flows f_1 and f_2 as follows. For each commodity $i \in \{1,2\}$ and edge $e = (v,v') \in \hat{E}$, flow $f_i(e) = 1$ (resp., $f_i(e) = -1$) if there is $p \in P_i$ such that $es_p(t) = v$ and $es_p(t+1) = v'$ (resp. $es_p(t) = v'$ and $es_p(t+1) = v$) with $v' \neq v$ for some time point $t \in [0..D-1]$, otherwise $f_i(e) = 0$. It is easy to see that f_i satisfies both the capacity of each edge as well as the conservation of flow at each vertex. Moreover, as $es_p(D) \in v_{t_i}$ for each $p \in P_i$, it is the case that $\sum_{e=(v,v_{t_i})\in \hat{E}} f(e) = |P_i| = R_i$, meaning that requirement R_i is satisfied as well.

Clearly, DEP can be reduced to EP, meaning that EP is also intractable.

Corollary 1. EP is NP-hard.

We note that EP is still intractable even in the special case that all the edge's capacities and travel times are equal to one and the behavior model is a simple mapping between SESs. In fact, this follows immediately from the proof of Theorem 1.

Corollary 2. Given an evacuation framework $\mathscr{EF} = \langle G, s_0, \beta \rangle$, EP is NP-hard even if (i) c(e) = d(e) = 1 for each edge e of G; (ii) at the initial state s_0 , the people in P are located in at most two vertices of G; (iii) β is such that $\forall es \in \mathscr{S}, \beta(es)$ is a pdf ω over a singleton $\{es'\}$ where $\omega(es') = 1$.

```
1) x_{v,t+1} = x_{v,t} - \sum_{\forall e = (v,w) \in E} x_{v,e,t} - \sum_{\forall e = (v,w) \in E} x_{v,w,t} + \sum_{\forall e = (w,v) \in E} x_{e,v,t} + \sum_{\forall e = (w,v) \in E} x_{w,v,t} \quad \forall v \in V, t \in [0, t_{\text{max}} - 1]

2) x_{e',t+1} = x_{e',t} - x_{e,t} + x_{v,e,t} \quad \forall e = (v,w) \in E, \forall t \in [0, t_{\text{max}} - 1]
```

- 3) $x_{e'',t+1} = x_{e'',t} x_{e,w,t} + x_{e,t-d(e)+2} \quad \forall e = (v,w) \in E, \forall t \in [d(e)-2,t_{\max}-1]$
- 4) $x_{v,w,t} = 0 \quad \forall e = (v, w) \in E \text{ s.t. } d(e) > 1, \quad \forall t \in [0, t_{\text{max}} 1]$
- 5) $x_{e,t} = 0 \quad \forall e \in E \text{ s.t. } d(e) = 1, \quad \forall t \in [0, t_{\text{max}} 1]$
- 6) $x_{v,t_1} \ge x_{v,t_2}$, $\forall v \in EX, t_1, t_2 \in [0, t_{\text{max}}], t_1 \ge t_2$
- 7) $x_{v,t}, x_{e',t}, x_{e'',t} \in \mathbb{N}, \forall e \in E, v \in V, t \in [0, t_{\text{max}}]$
- 8) $x_{v,w,t}, x_{v,e,t}, x_{e,w,t}, x_{e,t} \in \mathbb{Z}, \forall e \in E, v \in V, t \in [0, t_{\text{max}}]$
- 9) $0 \le x_{v,t} \le c(v)$, $\forall v \in V, t \in [0, t_{\text{max}}]$
- 10) $0 \le x_{e',t} + x_{e'',t} \le c(e), \forall e \in E, t \in [0, t_{\text{max}}]$
- 11) $\sum_{v \in EX} x_{v,t_{\max}} \ge |P|$

Table 5: LPW(G) consists of constraints (1)-(8). LPS(G) consists of constraints (9)-(11).

5. Integer Linear Programs for WES and SES

Table 5 shows two sets of constraints. We use LPW(G) to denote the set of constraints (1)-(8), and LPS(G) to denote the set of constraints (9)-(11). The solutions of LPW(G) and $LPS^*(G) = LPW(G) \cup LPS(G)$, respectively, capture the set of all WESs and SESs of a building graph G.

Variables in Table 5. We now explain the variables and constraints used in LPW(G) and LPS(G). We start with a simplification of the building graph G. We can think of edges e = (v, w) with travel time d(e) > 1 as three edges by introducing 2 virtual nodes e' and e'' (cf. Fig. 2). e' is a new vertex (on edge e) that can be reached in one time unit from v. Likewise, e'' is the location on edge e that can reach w in one time unit. Thus, d((v, e')) = d((e'', w)) = 1, and d((e', e'')) = d((v, w)) - 2 (if d((v, w)) = 2 then d((e', e'')) = 0 meaning that the transition between the two virtual vertices can be instantaneous).

- We have a variable $x_{v,t}$ for each $(v,t) \in V \times T$, telling us the number of people at v at time t; similarly, we have variables $x_{e',t}$ and $x_{e'',t}$ for each $e \in E$ and $t \in T$ telling us the number of people at virtual nodes e' and e'', associated with e (cf. Fig. 2), at each time t.
- Likewise, $x_{v,w,t}$ denotes the *net* ⁵ number of people that leave v at time t and reach w at time t+1 [when d((v,w))=1].
- But when $d((v, w)) \ge 2$, we have 3 variables.
 - $x_{v,e,t}$ denotes the net number of people who have left v along edge e at time t and are "on" the edge e' (see Fig. 2) at time t+1.
 - $x_{e,t}$ denotes the net number of people who have left e' at time t and reach e'' at time t + d(e) 2.
 - $x_{e,w,t}$ is the net number of people who have left e'' at time t and are on their way toward w that will be reached at time t+1.

We now explain the constraints of Table 5. We start with the set LPW(G).

⁵Because people can move in both directions along edges (e.g. building corridors), this variable reflects the <u>net</u> number moving from v to w. This number can be zero, negative or positive. We use the word "net" to denote this total flow.

Constraints of Table 5 for WESs. We now briefly explain each of the constraints associated with WESs (i.e. Constraints (1)-(8)).

- Constraint (2) says that, for each edge e, the number of people at e' at time t+1 equals the number at e' at time t minus the number (i.e. $x_{e,t}$) who left e' for e'' at time t plus the number who arrived $(x_{v,e,t})$ from v.
- Constraint (1) looks more complicated but can be interpreted in a similar manner. It says that the number of persons at a vertex v at time t+1 equals the number of people at v at time t minus the number of people that moved from v at time t to an adjacent vertex or an edge plus the number of people that came from an adjacent vertex or an edge to v at time t.
- Constraint (3) applies to virtual vertex e'' and can be read analogously by noting that moving from e' to e'' takes d(e) 2 time. Thus it says that the number of people at e'' at time t + 1 equals the number of people at e'' at time t minus the number of people that moved from e'' to e'' at time t d(e) + 2.
- Constraint (4) says that no person can move from v to w, if the travel time of the edge e = (v, w) is greater than 1.
- Similarly, Constraint (5) says that no person can move from e' to e'' if the travel time of the edge e = (v, w) is 1.
- Constraint (6) says that the number of people that reaches an exit never decreases: if a person reaches an exit at some time t_1 , he can't move out of that exit at a later time t_2 .
- Constraints (7) and (8) ensure that $x_{v,t}$, $x_{e',t}$ and $x_{e'',t}$ are positive integers and $x_{v,w,t}$, $x_{v,e,t}$, $x_{e,w,t}$ and $x_{e,t}$ are integers.

We will discuss Constraints (9)-(11) shortly.

The following results state that the set of solutions of LPW(G) corresponds to the set of weak evacuation schedules. We use $\sigma(x)$ to denote the value assigned by a solution σ of LPW(G) to variable x.

Proposition 1. Every WES wes $\in \mathcal{W}$ corresponds to a solution σ of LPW(G) such that

- (i) $\sigma(x_{v,t})$ is equal to the number of people on vertex v at time t according to wes(t);
- (ii) $\sigma(x_{e',t}) + \sigma(x_{e'',t})$ is equal to the number of people on edge e at time t according to wes(t).

Proposition 1 says that every wes_i corresponds to a solution σ_i , while Proposition 2 below states that every solution σ_i of LPW(G) corresponds to a set of WESs that are "equivalent". We call these evacuation schedules equivalent because they give the same value of the expected number of people evacuated successfully at or before the deadline. In other words, equivalent schedules will correspond to equivalent solutions of the Evacuation Problem in terms of the objective function.

Proposition 2. Every solution σ of LPW(G) corresponds to the set of WESs $\mathcal{W}(\sigma)$ consisting of the WESs wes $\in \mathcal{W}$ such that $\forall t \in T, v \in V, e \in E$ it is the case that wes(t) = s and $|\{p \in P | s(p) = v\}| = \sigma(x_{v,t})$ and $|\{p \in P | s(p) = e\}| = \sigma(x_{e',t}) + \sigma(x_{e'',t})$.

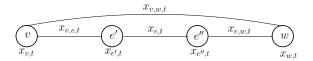


Figure 2: Variables introduced for edge $e = (v, w) \in E$.

Constraints of Table 5 for SESs. Constraints (9) and (10) respectively say that the vertex and edge capacities cannot be exceeded at any time t. Note that the number of people on edge e at time t is given by summing the number of people on the (virtual) vertices e' and e'' associated with e. Finally, Constraint (11) says that every person in P must reach some exit by time t_{max} .

The following propositions mirror those stated above for WESs, and state the correspondence between SES and solutions of $LPS^*(G) = LPW(G) \cup LPS(G)$.

Proposition 3. Every SES ses $\in \mathscr{S}$ corresponds to a solution σ of $LPS^*(G) = LPW(G) \cup LPS(G)$ such that

- (i) $\sigma(x_{v,t})$ is equal to the number of people on vertex v at time t according to es(t);
- (ii) $\sigma(x_{e',t}) + \sigma(x_{e'',t})$ is equal to the number of people on edge e at time t according to es(t).

Proposition 4. Every solution σ of $LPW(G) \cup LPS(G)$ corresponds to the set of SESs $\mathscr{S}(\sigma)$ consisting of the SESs $es \in \mathscr{S}$ such that $\forall t \in T, v \in V, e \in E$ it holds that es(t) = s and $|\{p \in P | s(p) = v\}| = \sigma(x_{v,t})$ and $|\{p \in P | s(p) = e\}| = \sigma(x_{e',t}) + \sigma(x_{e'',t})$.

6. Expressing Behavior Models with Constraints

The ILPs for finding weak/strong evacuation schedules above do not take behavior models into account. To solve the Evacuation Problem, we use constraints to express behavior models. Recall that a behavior model β maps an SES es onto a set $\{wes_1, ..., wes_k\}$ of WESs with probability $\alpha_1, ..., \alpha_k$, respectively with $\alpha_i > 0$. Note that k is the total number of possible WESs. ⁶ We associate a set of constraints F_{β} as follows.

- We first make k copies of LPW(G) and call these copies $LPW^1(G), ..., LPW^k(G)$. By Propositions 1 and 2, we know that for all $1 \le i \le k$, there is a solution σ_i of $LPW^i(G)$ that corresponds to an equivalent WES wes_i .
- We use one copy of $LPS^*(G) = LPW(G) \cup LPS(G)$. By Propositions 3 and 4, we know that there is a solution σ of $LPS^*(G)$ that corresponds to an equivalent SES es.
- Solution σ_i of LPW(G) should be expressible as a function of solution σ in $LPS^*(G)$. That is, if Y_i is a vector of the variables in $LPW^i(G)$, then $\sigma_i(Y_i) = f_i(\sigma(X))$ where X is the vector of variables in $LPS^*(G)$ and f_i is some function. Basically, f_i maps a solution of $LPS^*(G)$ corresponding to es to a solution of $LPW^i(G)$ corresponding to wes_i .

Figure 3 explains the above scenario in more detail. We see k copies of LPW in the figure — these copies generates the set $\{wes_1, \ldots, wes_k\}$ of weak evacuation schedules. LPS^* generates the set of all strong evacuation schedules. The function f_1 maps the set of all strong evacuation schedules to the first copy of weak evacuation schedules as shown via the bold red arrows in Figure 3. The function f_2 maps the set of all strong evacuation schedules to the second copy of weak evacuation schedules as shown via the violet dashed arrows. Thus, the f_i 's map the set of strong evacuation schedules to the set of weak evacuation schedules, assigning a probability in each case. Zero probability mappings are not shown in Figure 3.

Suppose we fix our interest on strong evacuation schedule ses_1 for a moment. In this case, wes_1 is the destination of the outgoing bold red arrow from ses_1 to a node in Copy 1. Likewise, wes_2 is the destination of the dashed violet arrow from ses_1 to a node in Copy 2. On the other hand, had we fixed our interest on strong evacuation schedule ses_2 , then wes_1 would be the outgoing bold red arrow from ses_2 to a node in Copy 1 and similarly for wes_2 . The lack of an edge from strong evacuation schedule ses_m to the last weak evacuation schedule in the second copy tells us that $f_2(ses_m)$ returns this last weak evacuation schedule with probability 0.

Suppose we fix a strong evacuation schedule *ses*. This schedule is mapped by each f_i onto a weak evacuation schedule wes_i in the i'th copy with some probability z_i . Clearly, the z_i 's should add up to 1 — because if strong evacuation schedule ses is chosen and communicated to all people in the building, then the eventual outcome will be one of the weak evacuation schedules. This is the rationale in the definition given below.

We thus express behavior models via a set F_{β} of constraints having the following syntax.

 $^{^6}$ WESs with zero probability can be ignored as they don't represent possible behaviors according to β .

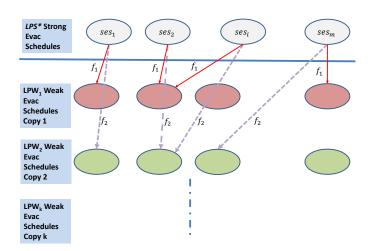


Figure 3: Visual Depiction of Interlinking Function f and Constraints

Definition 9 (Syntax for behavior models). Given a building graph G, a vector X of the variables in LPS*(G), vectors Y_i ($i \in [1..k]$) of variables in i-th copy LPW $^i(G)$ of LPW(G), and a vector z_1, \ldots, z_k of variables, F_{β} is a set of constraints having the following form:

- $Y_i = f_i(X), \forall i \in [1..k]$
- $z_i = f'_i(X), \forall i \in [1..k]$
- $\bullet \ \sum_{i=1}^k z_i = 1$
- $z_i \ge 0, \forall i \in [1..k]$

where $f_i(X)$ and $f'_i(X)$ are (possibly non-linear) combinations of variables in X.

The first constraint ensures that solutions corresponding to SESs *es* are mapped to solutions corresponding to each wes_i via some function f_i . The second constraint ensures that the probability calculation ensures that wes_i 's probability is α_i — here, the variable z_i represents α_i . The third constraint requires that the z_i 's behave like a probability distribution. The last constraint just ensures that the z_i 's are non-negative. *Note that we must write these constraints to capture the behavior model.*

Proposition 5. Let $\beta: \mathscr{S} \to \mathscr{PW}$ be a behavior model, that is, $\forall es \in \mathscr{S}$, $\omega = \beta(es)$ is a pdf over \mathscr{W} . The set F_{β} encodes behavior model β iff for each pair $\langle es, \beta(es) \rangle$ and wes $\in \mathscr{W}$, there is a solution θ of F_{β} such that

- (i) for each variable x in X, $\theta(x) = \sigma(x)$ where σ is a solution of LPS*(G) corresponding to es;
- (ii) for each variable y in Y_i , $\theta(y) = \sigma_i(y)$ where σ_i is a solution of LPWⁱ(G) corresponding to wes;
- (iii) $\theta(z_i) = \omega(wes_i)$.

Proof. We first show that if Conditions (i)–(iii) hold, then F_{β} captures the behavior model β . If $\theta(x) = \sigma(x)$ for each x in X, then there is portion of θ , say θ_{es} , that encodes SES es (Propositions 3 and 4). Analogously, as $\theta(y) = \sigma_i(y)$ for each y in Y_i , then there is a portion of θ , that we call θ_{wes_i} , that encodes WES wes_i (Propositions 1 and 2). The fact that θ is a solution of F_{β} entails that $\theta_{wes_i}(y) = f_i(\theta_{es})(x)$) due to the first constraint in Definition 9. In turns, this means that SES es is mapped to WES wes_i by f_i for each $i \in [1..k]$. If $\theta(z_i) = \omega(wes_i)$, the above mapping is such that ω assigns probability $\alpha_i = \omega(wes_i)$ to each WES wes_i , and thus F_{β} encodes behavior model β .

Now assume that one of Conditions (i)–(iii) does not hold. It is easy to check that F_{β} does not encode β as either (i) θ_{es} is not encoding $es \in \mathcal{S}$; or (ii) θ_{wes_i} is not encoding $wes_i \in \mathcal{W}$; or (iii) $\theta(z_i)$ is not the probability assignment $\omega(wes_i)$ provided by β .

Thus, every set F_{β} of constraints of the above form represents a behavior model β . We note that, because of the generality of the definition of behavior model, some behavior models may not be representable as constraints. However, constraints are still very expressive — we present two examples below.

6.1. Delayed Behavior Model (DBM)

Suppose the system communicates an SES es to all people in a building during an evacuation effort. This is a value assignment for the variables in vector X. Associated with it are k WESs wes_1, \ldots, wes_k , represented as value assignments for variables Y_1, \ldots, Y_k .

The Delayed Behavior Model (DBM) says that everyone follows WES wes_i with a delay of τ_i with probability α_i . That is, β is such that for a given es, we obtain a pdf over the k WESs wes_i assigning probability α_i , for i = 1, ..., k. Of course, in the real-world, assigning these α_i probabilities is a challenge. However, most companies and organizations have periodic evacuation drills. These statistics can be obtained from such drills.

In order to reason with DBM, we must specify constraints associated with each wes_i capturing the delay of τ_i associated with wes_i . For a given wes_i , we can divide the time interval $[0, t_{\text{max}}]$ into two parts — the part $[0, \tau_i - 1]$ and the part $[\tau_i, t_{\text{max}}]$. The first three constraints below consider the $[0, \tau_i - 1]$ time interval. For instance, the constraint $y_{v,t,i} = x_{v,0}$ for $t \in [0, \tau_i - 1]$ says that the number of people at vertex v at time t according to wes_i is the same as the number of people at vertex v according to the SES es at time 0 — this is because the delay of τ_i time units has not finished yet. The remaining constraints below consider the $[\tau_i, t_{\text{max}}]$ time interval. For instance, the constraint $y_{v,t,i} = x_{v,t-\tau_i}$ says that the number of people at vertex v at time t according to wes_i is the same as the number of people at v according to es at time $t - \tau_i$, that is τ_i time points before t. Finally, constraints $z_i = \alpha_i$ specifies the probabilities of WESs. Note that such constraints must be considered for each wes_i (of course, they can be automatically generated using our formulation below).

$$F_{\beta} \text{ for delayed behavior model} \\ y_{v,t,i} = x_{v,0} \quad \forall v \in V, t \in \{0, \dots, \tau_i - 1\}, i \in [1..k] \\ y_{e',t,i} = x_{e',0} \quad \forall e \in E, t \in \{0, \dots, \tau_i - 1\}, i \in [1..k] \\ y_{e'',t,i} = x_{e'',0} \quad \forall e \in E, t \in \{0, \dots, \tau_i - 1\}, i \in [1..k] \\ y_{v,t,i} = x_{v,t-\tau_i} \quad \forall v \in V, t \in \{\tau_i, \dots, t_{\max}\}, i \in [1..k] \\ y_{e',t,i} = x_{e',t-\tau_i} \quad \forall e \in E, t \in \{\tau_i, \dots, t_{\max}\}, i \in [1..k] \\ y_{e'',t,i} = x_{e'',t-\tau_i} \quad \forall e \in E, t \in \{\tau_i, \dots, t_{\max}\}, i \in [1..k] \\ z_i = \alpha_i \quad \forall i \in [1..k]$$

Example 9. Consider the delayed behavior model β saying that people follow any given SES with a delay of 2 and 5 time points with probability 0.4 and 0.6, respectively. Because there are two possible values of τ_i , we generate two copies of the constraints for F_{β} specified earlier — one where the $[0,t_{max}]$ interval is split into [0,1] and $[2,t_{max}]$ subintervals, and another where we split the $[0,t_{max}]$ interval into [0,4] and $[5,t_{max}]$ sub-intervals. Each of these blocks of constraints has probability 0.4 and 0.6 respectively as shown by the assignments to z_1 and z_2 below.

Then F_{β} is the following set of inequalities:

$$\begin{array}{lll} y_{v,t,1} &= x_{v,0}, & \forall t \in \{0,1\} \\ y_{v,t,1} &= x_{v,t-2}, & \forall t \in \{2,\ldots,t_{\max}\} \\ y_{e',t,1} &= x_{e',0}, & \forall t \in \{0,1\} \\ y_{e',t,1} &= x_{e',0}, & \forall t \in \{0,1\} \\ y_{e',t,1} &= x_{e',t-2}, & \forall t \in \{2,\ldots,t_{\max}\} \\ y_{e',t,1} &= x_{e',t-2}, & \forall t \in \{2,\ldots,t_{\max}\} \\ y_{e'',t,1} &= x_{e'',0}, & \forall t \in \{0,1\} \\ y_{e'',t,1} &= x_{e'',0}, & \forall t \in \{0,1\} \\ y_{e'',t,1} &= x_{e'',t-2}, & \forall t \in \{0,1\} \\ y_{e'',t,1} &= x_{e'',t-2}, & \forall t \in \{2,\ldots,t_{\max}\} \\ y_{e'',t,1} &= x_{e'',t-2}, & \forall t \in \{2,\ldots,t_{\max}\} \\ z_1 &= 0.4 \\ \end{array}$$

where v is a vertex of the building graph, and e' and e'' are the virtual vertices associated with $e \in E$.

6.2. Nearest Exit Behavior Model (NEBM)

Given a strong evacuation schedule es, the Nearest Exit Behavior Model (NEBM) says that people follow the paths suggested by es with probability α , and follow the shortest paths from the vertices on which they are present to the nearest exits with probability $1 - \alpha$. In other words, when the system generates a suggested schedule, people follow that schedule with probability α while others head for the nearest exit with probability $(1 - \alpha)$. Again, determining α can be a challenge – however, it can be obtained from a series of regular evacuation drills where we measure how many people go to the nearest exist even if they were told to go elsewhere and how many followed instructions and went to the exit they were told to go to, even if it was further away.

Before presenting the set of constraints encoding NEBM, we introduce some notation. For each vertex $v \in V$, let ex(v) denote the exit nearest to v. Furthermore, let $\Pi(v) = (v_1 \equiv v, v_2, \dots, v_{n_v-1}, v_{n_v})$ be a shortest path from a vertex $v = v_1$ to the nearest exit $ex(v_1)$. There may be several shortest paths from a given vertex v to an exit, but we assume that one of them is chosen and retuned by $\Pi(v)$. As an example of shortest path, considering vertex v_1 of Figure 1, the travel time of the path $\pi_1 = (v_1, v_5, v_4)$ to the exit $ex_1 = v_4$ is 4, while the travel time of the path $\pi_2 = (v_1, v_2, v_3, v_7)$ to the exit $ex_2 = v_7$ is 3. Hence, the shortest path for v_1 is $\Pi(v_1) = \pi_2$ and the nearest exit is $ex(v_1)$ is ex_2 . In the following, we also consider subpaths of $\Pi(v)$, and use $\Pi(v_1, v_j) = (v_1, e_1, v_2, \dots, v_{j-1}, e_{j-i}, v_j)$ to denote the prefix subpath of $\Pi(v_1)$ ending in vertex v_j . We use $T(v_1, v_j) = \sum_{i=1}^{j} d(e_i), j \ge 1$ to denote the total travel time on the subpath $\Pi(v_1, v_j)$. Note that T(v, v) = 0 and $T(v, ex(v)) = T(v, v_{n_v})$. We assume that $T(v_1, v_j) = \infty$ if v_j does not belong to $\Pi(v_1, ex(v_1))$. For instance, given $\Pi(v_1) = (v_1, v_2, v_3, v_7)$ introduced earlier, we have that $T(v_1, v_2) = 1$, $T(v_1, v_3) = 2$, and $T(v_1, v_7) = 3$, since the travel time d(e) of the every edge e used in $\Pi(v_1)$ is equal to 1.

$$F_{\beta} \text{ for nearest exit behavior model} \\ y_{v,t,1} = x_{v,t} \quad \forall v \in V, t \in \{0, \dots, t_{\text{max}}\} \\ y_{e',t,1} = x_{e',t} \quad \forall e \in E \ t \in \{0, \dots, t_{\text{max}}\} \\ y_{e'',t,1} = x_{e'',t} \quad \forall e \in E \ t \in \{0, \dots, t_{\text{max}}\} \\ y_{v_j,t,2} = \sum_{v_b \in V, t = T(v_b, v_j)} x_{v_b,0} \quad \forall v_j \in V \setminus EX, \ t \in \{0, \dots, t_{\text{max}}\} \\ y_{v_j,t,2} = y_{v_j,t-1,2} + \sum_{v_b \in V, t = T(v_b, v_j)} x_{v_b,0} \quad \forall v_j \in EX, \ t \in \{0, \dots, t_{\text{max}}\} \\ y_{e',t,2} = \sum_{v_b \in V, e = (v_j, w) \in E, t = T(v_b, v_j) + 1} x_{v_b,0} \quad \forall e \in E \ s.t. \ d(e) > 1, \ t \in \{0, \dots, t_{\text{max}}\} \\ y_{e'',t,2} = \sum_{v_b \in V, e = (v_j, w) \in E, t = T(v_b, v_j) + d(e) - 1} x_{v_b,0} \quad \forall e \in E \ s.t. \ d(e) > 1, \ t \in \{0, \dots, t_{\text{max}}\} \\ x_1 = \alpha \\ x_2 = 1 - \alpha$$

 F_{β} consists of two groups of constraints. The first group (first three constraints) of constraints corresponds to a weak evacuation schedule wes_1 which says that people will move in accordance with the evacuation plan suggested by the system. The second group of constraints (all the remaining ones) corresponds to a weak evacuation schedule wes_2 which says that people will move towards the exit closest to them.

The first group consists of the first three constraints in F_{β} which say that the number of people on vertices v (resp., e', e'') at time t according to wes_1 is equal to the number of people on v (resp., e' and e'') at the same time according to the given strong evacuation schedule es.

The second group of constraints in F_{β} regards wes_2 and consists of constraints 4 through 7. Specifically, the fourth constraint in F_{β} says that the number of people on vertex v_j at time t, according to wes_2 , is equal to the sum of the number of people $x_{v_b,0}$ that — at time 0 — was on any vertex v_b such that there is shortest path $\Pi(v_b)$ starting in v_b and reaching v_j at time $T(v_b, v_j)$ equal to t. The fifth constraint is similar to the previous one but regards vertices $v_j \in EX$ and thus the number of people on these vertices takes into account also people that reached the exit at previous time points. The sixth and seventh constraints in F_{β} concern virtual vertices e' and e'', with $e = (v_j, w)$, i.e. when d(e) > 1.

We note that these vertices can be reached in 1 and d(e) - 1 time points starting from v_j . Thus, the sixth (seventh) constraint in F_β says that the number of people on e' (resp., e'') at time t is equal to the sum of the number of people $x_{v_b,0}$ that was at time 0 on any vertex v_b such that there is shortest path $\Pi(v_b)$ starting in v_b and reaching e (resp., e'') at time t equal to $T(v_b, v_j) + 1$ (resp., $T(v_b, v_j) + d(e) - 1$), where e is of the form (v_j, w) . We note that the constraints for e' and e'' are not needed if d(e) = 1 as in this case no person can reside on e.

Finally, the last two constraints in F_{β} say that wes₁ and wes₂ are assigned the probability α and $1 - \alpha$ respectively.

Example 10. Consider the building graph of Figure 1 where shortest paths are as follows: $\Pi(v_1) = (v_1, v_2, v_3, v_7)$, $\Pi(v_2) = (v_2, v_3, v_7)$, $\Pi(v_3) = (v_3, v_7)$, $\Pi(v_4) = (v_4)$, $\Pi(v_5) = (v_5, v_4)$, $\Pi(v_6) = (v_6, v_{10}, v_7)$, $\Pi(v_7) = (v_7)$, $\Pi(v_8) = (v_8, v_9, v_{10}, v_7)$, $\Pi(v_9) = (v_9, v_{10}, v_7)$, and $\Pi(v_{10}) = (v_{10}, v_7)$, Assume $\alpha = 0.7$, i.e. there is a 70% chance that people will follow the evacuation schedule suggested by the system and a 30% chance that they will head to the nearest exit. Thus the set of constraints in F_β turns out to be as follows. We have two sets of constraints, corresponding to wes_1 and wes_2 .

```
y_{v,t,1} = x_{v,t} \quad \forall v \in V, t \in \{0, \dots, t_{\text{max}}\}
                                                                            y_{v_5,2,2} = 0
y_{e',t,1} = x_{e',t} \quad \forall e \in E \ t \in \{0, \dots, t_{\text{max}}\}
                                                                            y_{v_6,2,2} = 0
y_{e'',t,1} = x_{e'',t} \quad \forall e \in E \ t \in \{0, \dots, t_{\text{max}}\}
                                                                            y_{v_7,2,2} = x_{v_2,0} + x_{v_3,0} + x_{v_6,0} + x_{v_9,0} + x_{v_{10},0}
y_{v,0,2} = x_{v,0} \quad \forall v \in V
                                                                            y_{v_8,2,2} = 0
y_{v_1,1,2} = 0
                                                                            y_{v_9,2,2} = 0
y_{v_2,1,2} = x_{v_1,0}
                                                                            y_{v_{10},2,2} = x_{v_8,0}
y_{v_3,1,2} = x_{v_2,0}
                                                                            y_{v_1,3,2} = 0
y_{v_4,1,2} = 0
                                                                            y_{v_2,3,2} = 0
y_{(v_4,v_5)',1,2} = x_{v_5,0}
                                                                            y_{v_3,3,2} = 0
y_{v_5,1,2} = 0
                                                                            y_{v_4,3,2} = x_{v_5,0}
                                                                            y_{v_5,3,2} = 0
y_{v_6,1,2} = 0
y_{v_7,1,2} = x_{v_3,0} + x_{v_{10},0}
                                                                            y_{v_6,3,2} = 0
y_{v_8,1,2} = 0
                                                                            y_{\nu_7,3,2} = x_{\nu_1,0} + x_{\nu_2,0} + x_{\nu_3,0} + x_{\nu_6,0} + x_{\nu_8,0} + x_{\nu_9,0} + x_{\nu_{10},0}
                                                                            y_{v_8,3,2} = 0
y_{v_9,1,2} = x_{v_8,0}
                                                                            y_{\nu_9,3,2} = 0
y_{v_{10},1,2} = x_{v_6,0} + x_{v_9,0}
                                                                            y_{v_{10},3,2} = 0
y_{v_1,2,2} = 0
                                                                            y_{v,t,2} = y_{v,t-1,2} \quad \forall v \in V, \{4, \dots, t_{\text{max}}\}
y_{v_2,2,2} = 0
y_{v_3,2,2} = x_{v_1,0}
                                                                            z_1 = .7
                                                                             z_2 = .3
y_{v_4,2,2} = x_{v_5,0}
```

In particular, for wes_2 , we have that $y_{v,0,2} = x_{v,0}$ since, for each $v \in V$, the number of people on v at time 0 is equal to the number of people $x_{v,0}$ that were on vertex v at time 0 for which there is the (trivial) shortest path $\Pi(v)$ starting in v and reaching v at time T(v,v) = 0. We have $y_{v_2,1,2} = x_{v_1,0}$ since the number of people on vertex v_2 at time 1 is equal to the number of people $x_{v_1,0}$ that were on vertex v_1 at time 0 from which there is the shortest path $\Pi(v_1) = (v_1, v_2, v_3, v_7)$, reaching v_2 at time $T(v_1, v_2) = 1$.

Consider now the constraint $y_{v_{10},1,2} = x_{v_6,0} + x_{v_9,0}$. As there are the two shortest paths $\Pi(v_6) = (v_6, v_{10}, v_7)$ and $\Pi(v_9) = (v_9, v_{10}, v_7)$ such that $T(v_6, v_{10}) = 1$ and $T(v_9, v_{10}) = 1$ (i.e., starting from v_6 and v_9 respectively and reaching v_{10} at time 1), the number of people on vertex v_{10} at time 1 according to wes_2 (i.e., $y_{v_{10},1,2}$) is equal to the sum of the number of people $x_{v_6,0}$ and $x_{v_9,0}$ that (at time 0) were on vertices v_6 and v_9 according to the given SES es. The other constraints can be interpreted in a similar manner.

7. Solving the Evacuation Problem

In this section, we first present BB_IP which solves the problem as an integer programming problem using the IP defined below. We then present the inexact BB_Evac algorithm which is much more efficient.

7.1. The BB_IP Exact Algorithm

We now define an integer programming problem that precisely captures the evacuation problem — note that this integer program may not be linear because of the behavior model.

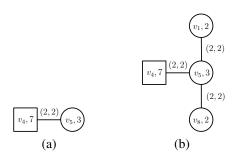


Figure 4: Exit graphs $EG(G, v_4, 1)$ (a) and $EG(G, v_4, 2)$ (b), for G of Figure 1.

Definition 10. Given an evacuation framework $\mathscr{EF} = \langle G, s_0, \beta \rangle$ and a deadline $D \leq t_{\text{max}}$, $IP(\mathscr{EF}, D)$ is as follows.

The BB_IP algorithm merely solves the above IP which is shown below to capture optimal SESs, taking the behavior model into account.

Theorem 2. Let $\mathscr{EF} = \langle G, s_0, \beta \rangle$, $D \leq t_{\text{max}}$, and F_{β} an encoding β . Every optimal solution $\sigma^*(X)$ of $IP(\mathscr{EF}, D)$ corresponds to a SES es such that $\mathbb{E}[N_{es}(D)]$ is maximum.

7.2. BB_Evac: An Inexact Algorithm

As BB_IP solves the NP-complete evacuation problem exactly, it is unlikely to be efficient. To address efficiency, we propose a novel heuristic below — BB_Evac. BB_Evac incrementally solves the evacuation problem for subgraphs of the building graph (called *exit graphs*) by taking into account the behavior model (we define "projections" of the behavior model on exit graphs), and then combines the solutions (for exit graphs) into an SES for the original building graph.

Definition 11 (Exit graph). For $G = \langle V, E, EX, c, d \rangle$, each exit $v \in EX$, and $\kappa > 0$, the exit graph $EG(G, v, \kappa)$ is the building graph $\langle V', E', EX' = \{v\}, c', d' \rangle$ where $V' \subseteq ((V \setminus EX) \cup \{v\})$ is the set of vertices $v' \in V$ such that the shortest distance between v' and the exit v is at most κ , $E' \subseteq E$ is the set of edges between vertices in V', that is, $E' = E \cap (V' \times V')$, and c' and d' are the restriction to $E' \cup V'$ of the functions c and d.

Example 11. Figure 4 shows the exit graphs $EG(G, v_4, 1)$ and $EG(G, v_4, 2)$ for the building graph G of our running example shown in Figure 1, while Figure 5 shows the exit graphs $EG(G, v_7, 1)$ and $EG(G, v_7, 2)$.

We use $IN(EG(G, v, \kappa))$ to denote the set of vertices v' of $EG(G, v, \kappa)$ s.t. the shortest distance between v' and the exit v equals κ . For instance, $IN(EG(G, v_4, 1)) = \{v_5\}$, $IN(EG(G, v_4, 2)) = \{v_1, v_8\}$, $IN(EG(G, v_7, 1)) = \{v_3, v_{10}\}$, and $IN(EG(G, v_7, 2)) = \{v_2, v_6, v_9\}$. The vertices in $IN(G, v, \kappa)$ will be referred to as the *entry vertices* of $EG(G, v, \kappa)$.

Definition 12 (Projection of behavior model on exit graph). Given F_{β} and an exit graph $EG(G, v, \kappa)$, the projection $\Pi_{EG(G,v,\kappa)}(F_{\beta})$ consists of

- a) the inequalities $Y_i = f_i(X)$ (with $i \in [1..k]$) of F_{β} using only the x-variables of LPS* $(EG(G, v, \kappa))$ and the y-variables of LPW $^i(EG(G, v, \kappa))$, as well as constants;
- b) the inequalities $\alpha_i = f_i'(X)$ (with $i \in [1..k]$) of F_B using only the variables of LPS* $(EG(G, v, \kappa))$ and constants;

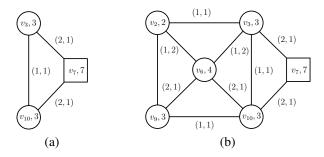


Figure 5: Exit graphs $EG(G, v_7, 1)$ (a) and $EG(G, v_7, 2)$ (b), for G of Figure 1.

- c) $\sum_{i=1}^{k} \alpha_i = 1$;
- *d*) $\alpha_i \geq 0$, $\forall i \in [1..k]$

If a variable α_i only depends on variables not belonging to $LPS^*(EG(G, v, \kappa))$ the remaining variables are normalized to 1.

Example 12. Consider the delayed behavior model β and the corresponding set F_{β} introduced in Example 9. Then projection $\Pi_{EG(G,v_4,1)}(F_{\beta})$ consists of the subset of the inequalities defined for the vertices v_4 and v_5 of $EG(G,v_4,1)$ as well as for the virtual vertices associated with the edge connecting v_4 and v_5 , and the inequalities defining z variables. Similarly, $\Pi_{EG(G,v_4,2)}(F_{\beta})$ consists of the subset of the inequalities defined for the vertices and edges of the building graph $EG(G,v_4,2)$ shown in Figure 4(b).

In the following, we first describe BB_Evac (cf. Algorithm 1) and then provide a detailed example of its execution using the building graph of our running example.

BB_Evac uses the following variables (initialized in Lines 1- 5):

- a copy G' of the input building graph that will be modified during the execution of the algorithm.
- an SES es to be returned initially set to the initial state for each time point;
- a variable timeU(v) for each temporary exit vertex v, representing the amount of time used by BB_Evac to evacuate people from v it is initially set to 0 for the exits of G.
- a priority queue tempEX of the vertices that will be marked as temporary exits during the execution of the algorithm; The vertices $v \in tempEX$ are ordered in ascending order of timeU(v). Initially tempEX contains the exits of the input building graph. It is updated using the entry vertices of the exit graphs processed.
- nextEX represents the set of temporary exits that will be processed at a subsequent iteration of the algorithm.

At each iteration of the **while** loop, BB_Evac extracts a temporary exit v from tempEX. After finding $\kappa \ge 1$ such that at least $\lceil \gamma \cdot |IN(EG(G,v,\kappa))| \rceil$ entry vertices of $EG(G',v,\kappa)$ are occupied by someone (Line 10) 7 , and constructing the exit graph $G^v = EG(G',v,\kappa)$ (Line 11), the initial state s_0 is restricted to the people in G^v (Line 13) by considering that the people on vertex v are those not already evacuated (Line 12). Next, the projection $F^v_\beta = \Pi_{G^v}(F_\beta)$ of the behavior model F_β to G^v is computed at Line 14, and BB_Evac solves the evacuation problem w.r.t. the subevacuation problem $\langle G^v, s_0^v, F_\beta^v \rangle$ by finding a solution σ^v of $IP(\langle G^v, s_0^v, F_\beta^v \rangle, D-timeU(v))$ (Line 15). After this, the SES es^v corresponding to solution σ^v (see Theorem 2) is used to update the SES es being constructed (Line 17). Let $\varepsilon(es^v)$ be the time needed to evacuate the people in G^v by es^v . Basically, updating es with es^v means (i) using the information provided by es^v to move persons p initially residing on a vertex of G_v towards v during the time

⁷We used $\gamma = 25\%$ in our experiments.

Algorithm 1 BB_Evac Algorithm

```
Input: \mathscr{EF} = \langle G, s_0, \beta \rangle where G = \langle V, E, EX, c, d \rangle and \beta is encoded by F_{\beta}; Deadline D \leq t_{\text{max}}
Output: SES es
 1: Let G' = \langle V', E', EX', c', d' \rangle be a copy of G
 2: Let es(t) = s_0, \forall t \in [0..t_{max}]
 3: \forall v \in EX, timeU(v) = 0
 4: Let tempEX = EX' be a priority queue whose items v are ordered by ascending values of timeU(v)
 5: nextEX = \emptyset
 6: repeat
         while tempEX is not empty do
 7:
             Let v be the top vertex extracted from tempEX
 8:
             if v is not an isolated vertex in G' then
 9:
                  Let \kappa \geq 1 be the smallest integer s.t. for at least \lceil \gamma \cdot |IN(EG(G', \nu, \kappa))| \rceil entry vertices \nu' \in
10:
                  IN(EG(G', v, \kappa)), \exists p \in P, s_0(p) = v'
11:
                  G^{v} = EG(G', v, \kappa')
                  Let s_0^v be the restriction of s_0 to the subset of persons residing at a vertex of G^v except v at time 0
12:
                  Set s_0^{\nu}(p) = \nu for all p \in P s.t. es_p(timeU(\nu)) = \nu
13:
                  F^{\nu}_{\beta} = \Pi_{G^{\nu}}(F_{\beta})
14:
                  Let \sigma^{\nu} be solution of IP(\langle G^{\nu}, s_0^{\nu}, F_{\beta}^{\nu} \rangle, D - timeU(\nu))
15:
                  Let es^{\nu} be the SES corresponding to \sigma^{\nu}
16:
                  Update es with es^{\nu}
17:
                  timeU(v) = timeU + \varepsilon(es^v)
18:
                  Remove from G' all the vertices of G^{\nu} and the edges incident with them
19:
                  if (D-timeU(v) > 0) then
20:
                      Add IN(G^{v}) to nextEX
21:
                      \forall v' \in IN(G^v), timeU(v') = timeU(v)
22:
23:
                  end if
             end if
24:
         end while
25:
         tempEX = nextEX; nextEX = \emptyset
26.
         Add to G' all vertices in nextEX and the edges in G consisting of a vertex in G' and one in nextEX
27:
28: until Every vertex of G' is a temporary exit
29: return es
```

period $[0..\varepsilon(es^v)]$, and (ii) using the information provided by es to evacuate p according to an evacuation schedule that allowed to reach an exit starting from vertex v to another person p^* that initially was on vertex v (a delay may be introduced to make es consistent with the capacities constraints). The "updating es" step of BB_Evac is defined below.

Definition 13 (Updating *es* **with** es^{ν}). Let *es* be a SES for G, and let es^{ν} be a SES for G^{ν} . The evacuation schedule es' obtained by updating es with es^{ν} is as follows.

- $\forall p \in P$ such that $s_0(p)$ is not in G^v , and for each time point $t \in T$, it is the case that $es'_p(t) = es_p(t)$ (i.e., nothing changes in es' for people not evacuated by es^v).
- $\forall p \in P$ such that $s_0(p)$ is in G^v , it is the case that
 - $es'_p(t) = es'_p(t)$ for $t \in [0, \varepsilon(es^v)]$. (i.e., es' mimics es^v during the time needed to move p from his initial state to the temporary exit v).
 - $es_p'(t) = es_p^v(\varepsilon(es^v))$ for $t \in [\varepsilon(es^v), \varepsilon(es^v) + \delta]$, where δ is the minimum delay for which no violation of the capacity constraints occurs. (i.e., es' may require that p waits on the temporary exit v for δ time points).

- $es'_p(t) = es_{p^*}(t - \varepsilon(es^v) - \delta)$ for $t \in [\varepsilon(es^v) + \delta, D]$, where p^* is any person s.t. $s_0(p^*) = v$ and $s_D(p^*) \in EX$. (i.e., es'_p mimics es'_p to move p from the temporary exit v to an exit in EX).

We note that $\delta = 0$ if the number of people evacuated from the temporary exit v is less than or equal to the number of people that reach v through es^v . In fact, in this case, each person p evacuated by es^v mimics the evacuation schedule of a distinct person p^* evacuated by es, without any delay. On the other hand, if several people evacuated by es^v have to follow the evacuation schedule of one person p^* evacuated by es, a delay may be introduced in order to keep es^v consistent with the capacity constraints.

After updating es with es^v, variable timeU(v) is updated (Line 18) and the building graph G' is updated by removing the sub graph G^v (Line 19). Next, if D-timeU(v)>0, the entry vertices of the examined temporary exit v are added to nextEX. These vertices will be considered as temporary exits at the next iteration of the **repeat** loop. At Line 22, variable timeU is initialized for each entry vertex of G^v .

After all temporary exits in tempEX have been examined, a new set tempEX is created by using the entry vertices collected in nextEX (Line 26), and G' is consistently updated at Line 27 by adding to it both the vertices in nextEX and edges of G incident on vertices in nextEX. The algorithm ends when all vertices of G' have been examined and returns SES es incrementally built during its execution.

The following example shows how BB_Evac works on our running building graph example.

Example 13 (Execution of BB_Evac Algorithm). Consider the building graph G of Figure 1 where people present on a vertex at time 0 are specified next to the vertex, and consider the time interval T with $t_{max} = 10$, and let the deadline D = 5. Consider the delayed behavior model β of 12. Let $\gamma = 100\%$.

At the beginning, the priority queue tempEX contains the exits v_4 and v_7 of G, both having priority given by $timeU(v_4) = timeU(v_7) = 0$. Assume that Algorithm 1 first extracts the (temporary) exit v_4 at Line 8. Then, since v_4 is not an isolated vertex, Algorithm 1 computes $\kappa = 2$ such that all the entry vertices of $G^{v_4} = EG(G', v_4, 2)$ (shown in Figure 4(b)) are occupied by at least one person at time 0. Next, the restriction of s_0 to the set $\{p_1, p_4\}$ of people residing on a vertex of G^{v_4} except on v_4 is computed, that is, $s_0(p_1) = v_1$ and $s_0(p_4) = v_8$. Since $timeU(v_4) = 0$ and es coincides with s_0 , according to which no one is on v_4 , Line 12 has no effect, and no update of $s_0^{v_4}$ is performed on the basis of the people on the (temporary) exit v_4 . After this, the projection $F_{\beta}^{v_4}$ of the input delayed behavior model is computed, as discussed in Example 12, and an SES es^{v_4} is computed by solving $IP(\langle G^{v_4}, s_0^{v_4}, F_{\beta}^{v_4} \rangle, D - timeU(v_4))$, where $timeU(v_4) = 0$. Let es^{v_4} be such that $es_{p_1}^{v_4}$ and $es_{p_4}^{v_4}$ are as reported in Table 6. So at Line 17, es is updated according to Definition 13 as follows: $es_{p_1} = es_{p_1}^{v_4}$ and $es_{p_4} = es_{p_4}^{v_4}$ and $\forall p \in (P \setminus \{p_1, p_4\}), t \in T$, $es_p(t) = s_0(p)$.

Person p	$es_p^{v_4}(0)$	$es_{p}^{v_{4}}(1)$	$es_{p}^{v_{4}}(2)$	$es_p^{v_4}(3)$	$es_{p}^{v_{4}}(4)$	$es_p^{v_4}(t), 5 \le t \le t_{max}$
p_1	v_1	(v_1, v_5)	<i>v</i> ₅	(v_5, v_4)	v_4	v_4
p_4	v_8	(v_8, v_5)	v_5	(v_5, v_4)	v_4	v_4

Table 6: SES es^{v_4} .

Next variable $timeU(v_4)$ is set to 4, and the copy G' of G is updated by removing all the vertices of G^{v_4} and the edges incident on them (hence G' will have the shape of the graph in Figure 5(b)). After this, the body of **if** statement will be executed (as $D-timeU(v_4)=1>0$), and variable nextEx is set to $\{v_1,v_8\}$, and $timeU(v_1)$ and $timeU(v_8)$ are assigned with 4.

At the second iteration of the **while** loop, the (temporary) exit $v_7 \in tempEX$ is considered. Since each entry vertex of $G^{v_7} = EG(G', v_7, 1)$ (shown in Figure 5(a)) contains at least one person, G^{v_7} is processed and an SES es^{v_7} is computed by solving $IP(\langle G^{v_7}, s_0^{v_7}, F_{\beta}^{v_7} \rangle, D - timeU(v_7))$, where $timeU(v_7) = 0$. Let es^{v_7} be such that $es^{v_7}_{p_3}(0) = v_3$, $es^{v_7}_{p_3}(t) = v_7$ for $t \ge 1$, and $es^{v_7}_{p_7}(0) = v_{10}$, $es^{v_7}_{p_7}(t) = v_7$ for $t \ge 1$. Thus, at Line 17 es is updated as shown in Table 7, where p_2, p_5 and p_6 are residing on the initial vertices yet.

Next, variable $timeU(v_7)$ is set to 1, and the copy G' of G is updated by removing all the vertices of G^{v_7} and the edges incident on them. Thus, G' consists of the subgraph containing only vertices v_2, v_6 , and v_9 and the edges between these vertices. After this, variable nextEx is updated to $\{v_1, v_3, v_8, v_{10}\}$, and $timeused(v_3)$ and $timeU(v_{10})$ are assigned with 1.

snapshot after the execution of the second iteration of the while loop (es has been updated with es^{ν_4} and es^{ν_7}).

Person p	$es_p(0)$	$es_p(1)$	$es_p(2)$	$es_p(3)$	$es_p(4)$	$es_p^{v_4}(t), 5 \le t \le t_{max}$
p_1	v_1	(v_1, v_5)	<i>v</i> ₅	(v_5, v_4)	<i>v</i> ₄	v_4
p_2	v_2	v_2	v_2	v_2	v_2	v_2
p_3	<i>v</i> ₃	v ₇	<i>v</i> ₇	<i>v</i> ₇	<i>v</i> ₇	v_7
p_4	v_8	(v_8, v_5)	<i>v</i> ₅	(v_5, v_4)	v_4	v_4
p_5	v9	v ₉	<i>V</i> 9	v ₉	v9	v ₉
p_6	v_6	v_6	v_6	v_6	v_6	v_6
p_7	v ₁₀	v ₇	<i>v</i> ₇	<i>v</i> ₇	<i>v</i> ₇	v ₇

Table 7: SES es being constructed by Algorithm 1: snapshot after the execution of the second iteration of the **while** loop (es has been updated with es^{v_4} and es^{v_7}).

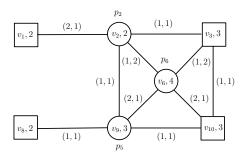


Figure 6: Building graph G' at the end of the first execution of Lines 27-27 of Algorithm 1 (square nodes represent temporary exists).

Since all the temporary exits in tempEx have been examined, at Line 26, the set nextEX is used to update the priority queue tempEx and the copy G' of G is updated by adding the vertices in tempEx (Lines 27) as well the edges incident on them (Lines 27). This yields the graph shown in Figure 6.

Then, a new **while** loop begins with the priority queue tempEx containing the vertices v_3, v_{10}, v_1, v_8 whose ordering is implied by $timeU(v_3) = timeU(v_{10}) = 1, timeU(v_1) = timeU(v_8) = 4$. Suppose the temporary exit v_3 is extracted from tempEx during the first iteration of this loop. Since the entry vertices v_2 and v_6 of $G^{v_3} = EG(G', v_3, 1)$ contain at least one person, G^{v_3} is used for computing an SES. At Line 12, the restriction $s_0^{v_3}$ of the initial state s_0 over the vertices of G^{v_3} except v_3 is computed, obtaining $s_0^{v_3}(p_2) = v_2$ and $s_0^{v_3}(p_6) = v_6$. Next, as there is no person $p \in P$ such that $es_p(1) = v_3, s_0^{v_3}$ is not updated at Line 13 to keep track of people present on the temporary exit v_3 and not evacuated yet. Thus, an SES es^{v_3} is computed by solving $IP(\langle G^{v_3}, s_0^{v_3}, F_{\beta}^{v_3} \rangle, D - timeU(v_3))$, where $timeused(v_3) = 1$. Let es^{v_3} be such that $es_{p_2}^{v_3}(0) = v_2$, $es_{p_2}^{v_3}(1) = v_3$, and $es_{p_6}^{v_3}(0) = v_6$, $es_{p_6}^{v_3}(1) = (v_6, v_3)$, $es_{p_6}^{v_3}(2) = v_3$. Thus, at Line 17 es is updated according Definition 13 as shown in Table 8, where (i) p_2 after implementing $es_{p_2}^{v_3}$ follows with no delay the evacuation schedule es_{p_3} of p_3 that initially was on the temporary exit v_3 and reached an exit by the deadline according to es; (i) p_6 after implementing $es_{p_6}^{v_3}$ follows the evacuation schedule es_{p_3} with delay of one time point on v_3 .

Next, variable $timeU(v_3)$ is incremented by 2 (the amount of time needed by es^{v_3} to evacuate people in G^{v_3} towards v_3 . Thus $timeU(v_3)=3$, and the copy G' of G is updated by removing all the vertices v_2,v_3,v_6 of G^{v_3} and the edges incident on them. Hence, G' consists of the subgraph containing only vertices v_1,v_8,v_9 , and v_{10} . After this, variable nextEx is set to $\{v_2,v_6\}$, and $timeU(v_2)$ and $timeU(v_6)$ are assigned with 3.

At the next iteration of the **while** loop, vertex v_{10} with $timeU(v_{10})=1$ is extracted from the priority queue, and $G^{v_{10}}=EG(G',v_{10},1)$ is used for computing an SES $es^{v_{10}}$ by solving $IP(\langle G^{v_{10}},s_0^{v_{10}},F_{\beta}^{v_{10}}\rangle,D-timeU(v_{10}))$. Let $es^{v_{10}}$ be such that $es^{v_{10}}_{Ps}(0)=v_9$, $es^{v_{10}}_{Ps}(1)=v_{10}$. At Line 17 es is updated as shown in Table 9, where p_5 after using $es^{v_{10}}$ follows the evacuation schedule of es_{p_7} .

After this $timeU(v_{10})$ is incremented by 1, thus obtaining $timeU(v_{10}) = 2$, and the copy G' of G is updated

Person p	$es_p(0)$	$es_p(1)$	$es_p(2)$	$es_p(3)$	$es_p(4)$	$es_p^{v_4}(t), 5 \leq t \leq t_{max}$
p_1	v_1	(v_1, v_5)	<i>v</i> ₅	(v_5, v_4)	v_4	v_4
p_2	v_2	<i>v</i> ₃	v_7	<i>v</i> ₇	<i>v</i> ₇	v_7
p_3	<i>v</i> ₃	<i>v</i> ₇	v_7	<i>v</i> ₇	<i>v</i> ₇	v_7
p_4	v_8	(v_8, v_5)	v_5	(v_5, v_4)	v_4	v_4
p_5	v9	v ₉	v9	v9	v9	v ₉
p_6	v_6	<i>v</i> ₃	v_3	<i>v</i> ₇	<i>v</i> ₇	v_7
p_7	v ₁₀	<i>v</i> ₇	<i>v</i> ₇	<i>v</i> ₇	<i>v</i> ₇	v_7

Table 8: SES es being constructed by Algorithm 1: snapshot after that es has been updated with es^{ν_3} .

This evacuation schedule will be returned by Algorithm 1.

Person p	$es_p(0)$	$es_p(1)$	$es_p(2)$	$es_p(3)$	$es_p(4)$	$es_p^{v_4}(t), 5 \leq t \leq t_{max}$
p_1	v_1	(v_1, v_5)	<i>v</i> ₅	(v_5, v_4)	<i>v</i> ₄	v_4
p_2	v_2	<i>v</i> ₃	v_7	<i>v</i> ₇	<i>v</i> ₇	v_7
p_3	<i>v</i> ₃	v ₇	<i>v</i> ₇	<i>v</i> ₇	<i>v</i> ₇	v_7
p_4	v_8	(v_8, v_5)	<i>v</i> ₅	(v_5, v_4)	v_4	v_4
p_5	v9	v_{10}	v_7	<i>v</i> ₇	<i>v</i> ₇	v_7
p_6	v_6	<i>v</i> ₃	v_3	<i>v</i> ₇	<i>v</i> ₇	v_7
p_7	v ₁₀	v ₇	<i>v</i> ₇	<i>v</i> ₇	<i>v</i> ₇	<i>v</i> ₇

Table 9: SES es being constructed by Algorithm 1: snapshot after that es has been updated with $es^{\nu_{10}}$. This evacuation schedule will be returned by Algorithm 1.

by removing the vertices v_9 and v_{10} of $G^{v_{10}}$, and the edges incident with them. Thus G' will consist of the subgraph containing only the (isolated) vertices v_1, v_8 . Then, set nextEx is augmented with the entry vertex v_9 of $G^{v_{10}}$, obtaining $nextEx = \{v_2, v_6, v_9\}$, and $timeU(v_9)$ are assigned with 2.

During the subsequent iterations of the **while** loop, only the isolated vertices v_1, v_8 are extracted from the priority queue tempEX.

After the execution of the **while** loop, the priority queue tempEX is updated with the items $v_2, v_6, v_9 \in nextEx$. Then, v_2, v_6, v_9 as well as the edges between them, are added to G' that consists of the isolated vertices v_1, v_8 . Hence, all the vertices in G' will be temporary exits, and the algorithm ends after returning the SES es shown in Table 9. \Box

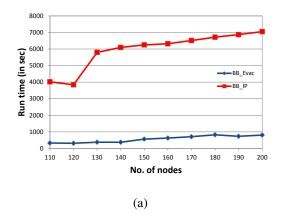
8. Implementation and Experiments

We have implemented both BB_IP and BB_Evac on a Dell Precision T7600 server having Intel Xeon E7-4820 CPUs running at 2 GHz with 64 logical processors (8 cores) and 128 GB RAM. The operating system is Ubuntu Linux 4.8.2 64-bit edition. We used the C/C++ network analysis libraries *igraph* and *LEMON* to implement the algorithms. We used GNU Linear Programming Kit to solve ILP instances.

Real Data. In order to test the algorithms, we ran experiments with the design of the "Ecospace" building in which the first two authors work. This building hosts approximately 3000 employees and was modeled as a graph with 133 nodes, 200 edges, and 2 exits. For each edge, the distances and capacities were estimated manually in seconds. We call this the "Ecospace" data after the name of the building.

Synthetic Data. In addition, we ran experiments with a large number (840) of synthetically generated graphs that were created using the *netgen* system from the Technical University of Vienna. ⁸ In order to generate these synthetic

 $^{{}^8} Netgen\ may\ be\ downloaded\ from\ \texttt{http://sourceforge.net/projects/netgen-mesher/files/netgen-mesher/5.0/.}$



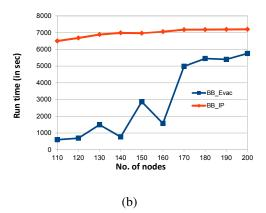


Figure 7: Run-times as number of nodes is varied for (a) DBM and (b) NEBM.

graphs, we simultaneously varied the number of nodes, edges, exits, and people present in the building. The number of nodes was varied from 110-200 in steps of 10, the number of edges was varied randomly from 1.35–1.75 times the number of nodes, the population of a building was varied from 500-3500 in steps of approximately 500, and the deadline was varied from 100-225 in steps of 25. Thus for a given number of nodes we generated 84 graphs and averaged the run-time results. Similarly, we generated 120 graphs for each population size, and 140 graphs for each deadline, and averaged the run-time results. (Of course, for the EcoSpace building, we could not vary the graph.) This led to a total of 3360 of evacuation problems that were presented to the system. These instances were analyzed under the Delayed Behavior Model (DBM) and the Nearest Exit Behavior Model (NEBM). The state of a building (i.e., initial distribution of people at time 0) was generated randomly in each instance.

Advantage given to BB_IP. In all the experiments on synthetic data we stopped BB_IP after running for 120 mins and we counted its run time as equal to 120 mins. This means giving to BB_IP an advantage as it could take several hours to finish, but we assumed that it finished in 120 mins. Moreover, every time BB_IP was stopped we assumed that it was able to evacuate all people. Once again, this is an advantage given to BB_IP because it could be the case that it was not able to evacuate all people even if we had left it run.

We did the same as above for all the experiments on real data except that we set the cut off time to 30 mins.

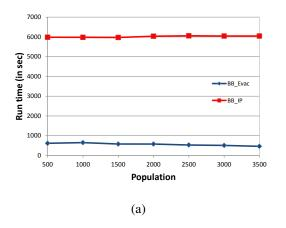
8.1. Run-Time Experiments

In order to report run-times, we consider three cases.

Varying Number of Nodes (Synthetic Data). Figure 7 shows how the run-time of both BB_IP and BB_Evac changed as we varied the number of nodes — note that these graphs are plotted by averaging over *all* experimental instances and so the other factors (e.g. number of edges, deadline etc) were not held constant.

Figure 7(a) shows that in the case of DBM, the BB_IP algorithm's performance is much worse than that of BB_Evac. BB_IP can take about 100 minutes to compute an optimal evacuation plan — and more than 50 minutes even in the smallest cases (w.r.t. number of nodes). In contrast, BB_Evac takes only 10-20% of the time taken by BB_IP. The story in the case of NEBM is more nuanced. BB_Evac takes on average 50 minutes to run, while BB_IP was stopped at 120 mins most of the times. When the number of nodes is small (120 or less), BB_Evac delivers very high value, running in about 10 minutes as compared to BB_IP that can take a couple of hours.

⁹Even 10 minutes of run-time can be considered large in a real-time evacuation. As a consequence, we suggest running an evacuation server continuously. Every 10 minutes, the evacuation server for a building would compute a new evacuation plan using the locations of people detected at the time and using the BB_Evac algorithm. The hope is that people will be largely still be near the location they were in 10 minutes earlier. This means that in a true emergency, everyone would get near real-time routing instructions on their mobile phone. This strategy won't work with BB_IP as the latter would be using locations that are almost 2 hours out of date.



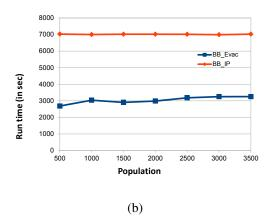
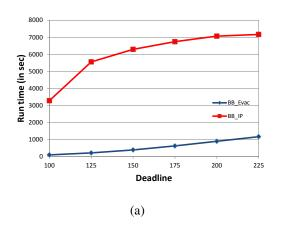


Figure 8: Run-times as number of evacuees is varied for (a) DBM and (b) NEBM.



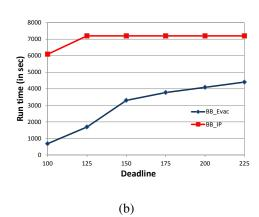
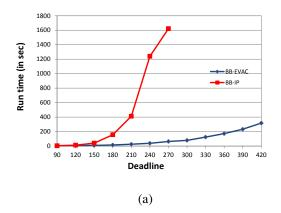


Figure 9: Run-times as deadline is varied for (a) DBM and (b) NEBM.

Varying Number of Evacuees. Figure 8 shows how the number of evacuees affects the run-time of BB_IP and BB_Evac. Note that again, these run-times were obtained by averaging over all experimental instances and so the other parameters in the experiments were not held constant, yielding a more realistic view of the run-times.

Figure 8(a) shows that in the case of the Delayed Behavior Model, the exact BB_IP algorithm consistently takes about 100 minutes to run. In contrast, the BB_Evac algorithm only takes 8-10 minutes to run, representing an order of magnitude improvement. In the case of the Nearest Exit Behavior Model, the improvement obtained by BB_Evac is less: it runs in about 1/3rd of the time taken by BB_IP (even if most of the cases the run time of BB_IP is the cut off time). This is nonetheless a significant saving in run-time. In both cases (DBM and NEBM), the run-times are relatively constant as the number of evacuees is increased.

Varying Evacuation Deadline. Figure 9 shows how a varying deadline can affect the run-time of the BB_IP and BB_Evac algorithms. In particular, Figure 9(a) shows that in the case of DBM, the BB_IP algorithm's performance is again much worse than that of BB_Evac, which takes on average less than 17% of the time taken by BB_IP. In the case of NEBM, Figure 9(b) shows that most of the times BB_IP was stopped at 120 mins, while BB_Evac takes on average less than 50 minutes to run.



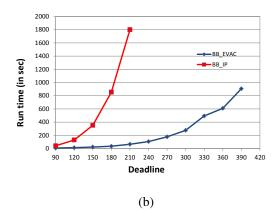


Figure 10: Run-times as deadline is varied for (a) DBM and (b) NEBM on the (real-world) EcoSpace Building.

Run-Time with Real World Building Data. On a realistic basis, Figure 10 shows the run-time of BB_IP and BB_Evac on the real-world EcoSpace building with 3000 evacuees. When the deadline exceeds 270 (resp., 210) seconds, the BB_IP algorithm is unable to run within 30 mins of compute time for the Delayed Behavior Model (resp., Nearest Exit Behavior Model). In both the case of the DBM and the NEBM, BB_Evac only does slightly better than BB_IP. However, it has the advantage of always completing as the deadline increases, whereas BB_IP takes inordinate amounts of time.

8.2. Quality of Evacuation Schedule

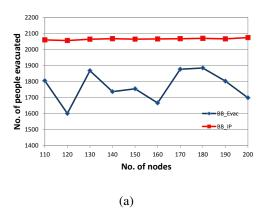
In this section, we discuss the quality of the evacuation schedule generated by BB_Evac as compared to that generated by BB_IP. The results presented here were derived using the same experimental instances as in the case of the run-time results.

Varying Number of Nodes. Figure 11 shows the quality of the results (i.e. number of people evacuated by the deadline) if BB_IP were used as opposed to BB_Evac in the case of both the Delayed Behavior Model and the Nearest Exit Behavior Model. When we compare the number of people evacuated by the BB_Evac algorithm (irrespective of whether DBM or NEBM is being used), we see that BB_Evac evacuates 80-90% of the number of people evacuated by BB_IP — and that too in a much shorter time period (as shown in previous experiments.)

Varying Number of Evacuees. Figure 12 shows the number of people evacuated by BB_Evac as compared to BB_IP as the size of the population to be evacuated is varied. As in previous experiments, we look at all experimental instances with a certain population size and average over those results — thus, other parameters are not being held constant in order to provide a more realistic view of the situation.

In both the case of DBM and NEBM, we see that BB_Evac evacuates almost the same number of people as BB_IP though this difference increases slightly as the size of the population being evacuated grows larger. But in those cases, BB_IP would take much longer to run as compared to BB_Evac (as shown in previous experiments), thus significantly mitigating any small benefit obtained by BB_IP.

Varying Evacuation Deadline. Figure 13 shows the number of people evacuated by BB_Evac and BB_IP when the deadline is varied. Both in the case of the DBM and the NEBM, we see that 80-90% of all people that can be evacuated by BB_IP are evacuated by BB_Evac — but as shown in previous experiments, the time taken to identify an evacuation schedule using BB_Evac is much smaller than in the case of BB_IP, significantly reducing any advantage that BB_IP might hold.



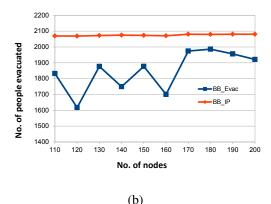
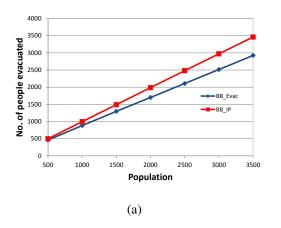


Figure 11: Number of people evacuated as the number of nodes is varied for (a) DBM and (b) NEBM.



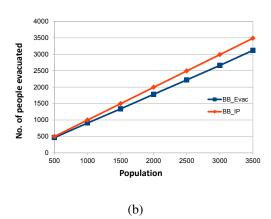


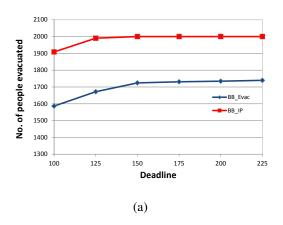
Figure 12: Number of people evacuated as the number of evacuees is varied for (a) DBM and (b) NEBM.

Number of People Evacuated with Real World Building Data. On a realistic basis, Figure 14 shows the number of people evacuated by BB_IP and BB_Evac on the real-world EcoSpace building with 3000 evacuees. In the case of DBM, we see that the number of people evacuated by BB_Evac is 85% or more of the number evacuated by BB_IP (for the deadlines where BB_IP was able to finish by the cut off run time). BB_Evac does slightly worsen than BB_IP in the case of the NEBM. However, it has the advantage of always completing as the deadline increases, whereas BB_IP takes inordinate amounts of time.

9. Conclusions

It has been well-understood, for at least a few decades, that people do not necessarily behave as instructed when there is an emergency situation that requires an evacuation.

In this paper, we have developed, for the first-time, an abstract mathematical definition of a behavior model in an evacuation situation. We have shown that the decision problems related to maximizing the number of people evacuated by a deadline in the presence of such behavior models are computationally intractable (i.e. NP-hard). We show that in many cases, the abstract mathematical definition of a behavior model can be expressed via a set of constraints — in particular, we present two behavior models, the Delayed Behavior Model in which people follow evacuation



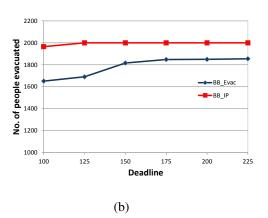
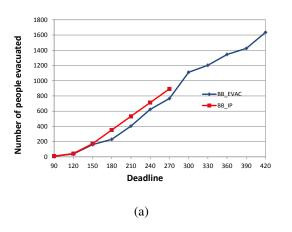


Figure 13: Number of people evacuated as the deadline is varied for (a) DBM and (b) NEBM.



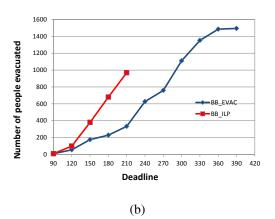


Figure 14: Number of people evacuated as the deadline is varied in the real-world Ecospace building using (a) DBM and (b) NEBM.

instructions with a delay (with some probability) and the Nearest Exit Behavior Model in which people head to the nearest exit (with some probability) even if they are directed to a different exit in order to avoid congestion. We show how both these behavior models can be expressed via some constraints.

We then present the BB_IP and BB_Evac algorithms to maximize the number of people that can be evacuated within a given deadline. Both of these solve integer linear programs (they could be non-linear in the case of other behavior models). However, BB_IP is an exact algorithm, while BB_Evac uses a heuristic to approximate the number of people evacuated within a deadline.

We conduct a very detailed and comprehensive set of experiments in which 4 parameters are varied: the number of nodes in a building graph, the number of edges in the graph, the number of people to be evacuated, and the deadline by which the evacuation must be completed. We generate synthetic evacuation situations by varying these frameworks — but also present results with a real building. Our findings are presented in detail — but the bottom line is that: (i) BB_IP cannot always complete its calculation in a reasonable amount of time, (ii) When compared to cases where BB_IP does complete execution, we find that BB_Evac runs 5-10 times faster, and (iii) BB_Evac can evacuate between 80-90% of the people that BB_IP can evacuate within the same evacuation deadline. Because BB_IP can take so long to find an optimal evacuation schedule, it is not always the best algorithm.

A major flaw in most past work, including ours, is that learning real-world behavioral models during building

evacuations poses a challenge because most building administrators are not willing to inconvenience occupants of a building with evacuation drills more than 2-3 times a year. We hope to set up a framework to test hypotheses about real-world human behavior during building evacuations across a number of buildings owned by the employers of the first two authors work for.

References

- [1] B. Hoppe, É. Tardos, Polynomial time algorithms for some evacuation problems, in: Proceedings of ACM-SIAM Symposium on Discrete algorithms, Society for Industrial and Applied Mathematics, 433–441, 1994.
- [2] B. Hoppe, É. Tardos, The quickest transshipment problem, Mathematics of Operations Research 25 (1) (2000) 36–62.
- [3] H. W. Hamacher, S. Heller, B. Rupp, Flow location (FlowLoc) problems: dynamic network flows and location models for evacuation planning, Annals OR 207 (1) (2013) 161–180.
- [4] P. V. Hentenryck, Computational Disaster Management, in: Proceedings of International Joint Conference on Artificial Intelligence (IJCAI), 12–18, 2013.
- [5] X. Song, Q. Zhang, Y. Sekimoto, R. Shibasaki, N. J. Yuan, X. Xie, A Simulator of Human Emergency Mobility Following Disasters: Knowledge Transfer from Big Disaster Data, in: Proceedings of AAAI Conference on Artificial Intelligence, 730–736, 2015.
- [6] C. Even, V. Pillac, P. V. Hentenryck, Convergent Plans for Large-Scale Evacuations, in: Proceedings of AAAI Conference on Artificial Intelligence (AAAI), 1121–1127, 2015.
- [7] G. G. Løvas, Models of wayfinding in emergency evacuations, European journal of operational research 105 (3) (1998) 371–389.
- [8] J. F. Herman, L. M. Norton, C. A. Klein, Childrens distance estimates in a large-scale environment, Environment and Behaviour 18 (4) (1986) 533–558.
- [9] N. Ahmed, A. Ghose, A. K. Agrawal, C. Bhaumik, V. Chandel, A. Kumar, SmartEvacTrak: A people counting and coarse-level localization solution for efficient evacuation of large buildings, in: IEEE International Conference on Pervasive Computing and Communication Workshops (PerCom Workshops), IEEE, 372–377, 2015.
- [10] A. Ghose, C. Bhaumik, T. Chakravarty, BlueEye: A system for proximity detection using bluetooth on mobile phones, in: Proceedings of ACM conference on Pervasive and ubiquitous computing adjunct publication, ACM, 1135–1142, 2013.
- [11] L. M. Ni, Y. Liu, Y. C. Lau, A. P. Patil, LANDMARC: indoor location sensing using active RFID, Wireless networks 10 (6) (2004) 701–710.
- [12] M. Youssef, A. Youssef, C. Rieger, U. Shankar, A. Agrawala, Pinpoint: An asynchronous time-based location determination system, in: Proceedings of International Conference on Mobile systems, applications and services, ACM, 165–176, 2006.
- [13] M. Youssef, A. Agrawala, The Horus location determination system, Wireless Networks 14 (3) (2008) 357-374.
- [14] D. Yin, A scalable heuristic for evacuation planning in large road network, in: Proceedings of International Workshop on Computational Transportation Science, ACM, 19–24, 2009.
- [15] D. Dressler, M. Groß, J.-P. Kappmeier, T. Kelter, J. Kulbatzki, D. Plümpe, G. Schlechter, M. Schmidt, M. Skutella, S. Temme, On the use of network flow techniques for assigning evacuees to exits, Procedia Engineering 3 (2010) 205–215.
- [16] C. Even, V. Pillac, P. Van Hentenryck, NICTA Evacuation Planner: Actionable Evacuation Plans with Contraflows, in: Proceedings of European Conference on Artificial Intelligence (ECAI), vol. 263, 1143–1148, 2014.
- [17] V. Pillac, P. Van Hentenryck, C. Even, A conflict-based path-generation heuristic for evacuation planning, Transportation Research Part B: Methodological 83 (2016) 136–150.
- [18] Q. Wei, L. Wang, B. Jiang, Tactics for Evacuating from an Affected Area., International Journal of Machine Learning & Computing 3 (5).
- [19] Q. Lu, B. George, S. Shekhar, Capacity constrained routing algorithms for evacuation planning: A summary of results, in: Advances in spatial and temporal databases, Springer, 291–307, 2005.
- [20] S. Kim, S. Shekhar, M. Min, Contraflow transportation network reconfiguration for evacuation route planning, IEEE Transactions on Knowledge and Data Engineering 20 (8) (2008) 1115–1129.
- [21] J. Bryan, Human Behavior in Fire: Bibliography, Tech. Report, University of Maryland Dept. of Fire Protection Engineering .
- [22] M. Min, B. C. Neupane, An evacuation planner algorithm in flat time graphs, in: Proceedings of International Conference on Ubiquitous Information Management and Communication, ACM, 99, 2011.
- [23] A. Gupta, N. L. Sarda, Efficient Evacuation Planning for Large Cities, in: Database and Expert Systems Applications (DEXA), Springer, 211–225, 2014.
- [24] M. Min, J. Lee, Maximum throughput flow-based contraflow evacuation routing algorithm, in: Proceedings of Pervasive Computing and Communications Workshops (PERCOM Workshops), IEEE, 511–516, 2013.
- [25] H. Muñoz-Avila, D. W. Aha, L. Breslow, D. S. Nau, HICAP: An Interactive Case-Based Planning Architecture and its Application to Noncombatant Evacuation Operations, in: Proceedings of Conference on Artificial Intelligence and Conference on Innovative Applications of Artificial Intelligence, 870–875, 1999.
- [26] M. Min, Synchronized Flow-Based Evacuation Route Planning, in: Wireless Algorithms, Systems, and Applications, Springer, 411–422, 2012.
- [27] K. Shahabi, J. P. Wilson, CASPER: Intelligent capacity-aware evacuation routing, Computers, Environment and Urban Systems 46 (2014) 12–24.
- [28] M. Min, J. Lee, S. Lim, Effective evacuation route planning algorithms by updating earliest arrival time of multiple paths, in: Proceedings of ACM SIGSPATIAL International Conference on Advances in Geographic Information Systems, 8–17, 2014.
- [29] G. Mingxia, An Universally Maximal Flow Model for Evacuation Route Planning .
- [30] A. Desmet, E. Gelenbe, Capacity based evacuation with dynamic exit signs, in: Proceedings of Pervasive Computing and Communications Workshops (PERCOM Workshops), IEEE, 332–337, 2014.
- [31] M. Hausknecht, T.-C. Au, P. Stone, D. Fajardo, T. Waller, Dynamic lane reversal in traffic management, in: Proceedings of International IEEE Conference on Intelligent Transportation Systems (ITSC), IEEE, 1929–1934, 2011.

- [32] V. Pillac, P. Van Hentenryck, C. Even, A Path-Generation Matheuristic for Large Scale Evacuation Planning, in: M. Blesa, C. Blum, S. Vo (Eds.), Hybrid Metaheuristics, vol. 8457 of *Lecture Notes in Computer Science*, Springer International Publishing, 71–84, 2014.
 [33] S. Even, A. Itai, A. Shamir, On the Complexity of Timetable and Multicommodity Flow Problems, SIAM J. Comput. 5 (4) (1976) 691–703.