PointEval: On the Impact of Pointer Analysis Frameworks

Jyoti Prakash, Abhishek Tiwari, Christian Hammer {jyoti,tiwari,chrhammer}@uni-potsdam.de

University of Potsdam, Potsdam, Germany

April 8, 2024

Abstract

Pointer analysis is a foundational analysis leveraged by various static analyses. Therefore, it gathered wide attention in research for decades. Some pointer analysis frameworks are based on succinct declarative specifications. However, these tools are heterogenous in terms of the underlying intermediate representation (IR), heap abstraction, and programming methodology. This situation complicates a fair comparison of these frameworks and thus hinders further research. Consequently, the literature lacks evaluation of the strengths and weaknesses of these tools.

In this work, we evaluate two major frameworks for pointer analysis, WALA and Doop, on the DaCapo set of benchmarks. We compare the pointer analyses available in Wala and Doop, and conclude that even though based on a declarative specification—Doop provides a better pointer analysis than Wala in terms of precision and scalability. We also compare the two IRs used in Doop, i.e., Jimple from the Soot framework and IR from the Wala framework. Our evaluation shows that in majority of the benchmarks Soot's IR gives a more precise and scalable pointer analysis. Finally, we propose a micro-benchmark *PointerBench*, for which we manually validate the points-to statistics to evaluate the results of these tools.

1 Introduction

Pointer analysis is a technique to statically infer the objects referred by a variable in all possible executions. Being a fundamental static analysis problem, it has gathered wide attention in recent literature [4, 5, 9]. However, pointer analysis is a long standing problem in static analysis. Some of the challenges discussed by Hind et al. [10], such as precise analysis within scalable time constraints, have been addressed by now [17, 19]. However, other problems, such as whole program analysis and dynamic properties of languages, have not been

completely solved. Therefore, pointer analysis has gathered widespread attention in the program analysis community and researchers have leveraged various static analysis techniques such as CFL reachability [23] and IFDS [22].

Many static analysis frameworks offer built-in support for pointer analysis such as Soot [21], Wala [25], and Doop [8]. Researchers use these existing approaches as a foundation for their analyses [2,13]. However, these frameworks are heterogenous in terms of number of features used to abstract programs such as intermediate representation (IR) of code, methods of modeling allocation sites, and representing heap objects. This complicates a fair comparison for comparing existing pointer analysis as it may impact precision. It also impacts the researcher who want to use pointer analysis. They often ask: (1) Which pointer analysis framework to use? (2) What impact will it have on the precision of an upstream analysis? and (3) How easy is it to integrate them with an upstream analysis? Answer to these questions helps the user of pointer analysis to make an informed decision on the use of a framework. Although, there has been numerous efforts on improving pointer analysis, little to no work has been done to compare the available frameworks. In this paper, we bridge this gap by comparing the state-of-the-art pointer analysis frameworks and provide relevant insights into strengths and weakness of each framework.

To this end, we compare the two existing state-of-the-art pointer analysis frameworks: (1) Doop [1, 5], and (2) Wala [25]. *Doop* is based on a declarative specification while *Wala* is an imperative static analysis framework. Both frameworks are used by researchers to implement their analysis. To study their impact, we evaluate Doop with the different front-ends and compare their results. To understand the differences between the pointer analysis frameworks we also develop a microbenchmark *PointBench*. Our evaluation shows that reproducing previously published results is as challenging as comparing different pointer analyses, even if they are based on the same frontend. In general, we observed that Doop is faster and more precise than Wala. Our contributions in this paper are:

- We perform an independent evaluation of the Doop framework on a set of independent benchmarks and discuss the differences with the previously published results. Our evaluation shows that the existing results are not reproducible with the average decrease in points-to size by (at least) half.
- We compare the evaluation of Doop with Wala. Our results show that Doop is scalable than Wala for a precise analysis, such as a two-callsite. The two-callsite analysis on Doop terminates within six hours for nine out of 11 benchmarks, while Wala fails for each baechmark within 7 hours.
- We compare the results of Doop with different IRs and study the differences. We observe that the choice of IR does not significantly affects the precision and scalability.
- We also propose a micro-benchmark, *PointerBench*, containing corner cases for pointer analysis, with which we provide an evaluation of these

Listing 1: Heap Allocation program

```
new Object();//o1
1
  x
    =
         (condition) {
2
  whil
       е
         = new Object();//o2
3
     x.f
4
     x
       =
         x.f;
5
  }
```

frameworks. Our evaluation shows that on some microbenchmarks both pointer analysis frameworks could not terminate even within 90 minutes. Both frameworks achieve a precision less than 20% on these microbenchmarks.

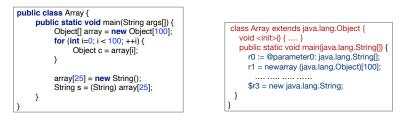
2 Background

Pointer analysis is a technique to statically infer the objects referred to by a variable in all possible executions of a program. In case a language (e.g. a *While* language) only supports assignments and variable definitions, then pointer analysis is simply computing the transitive closure over assignments. However, for practical programming languages this is not the case, as we have operations such as function invocations, field assignments, and more. Exactly modeling these features is undecidable [12, 16, 20] and therefore, we need approximations for a decidable pointer analysis.

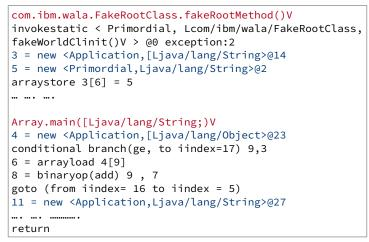
2.1 Intermediate Representation

Generally, program analysis do not directly use the actual source code but use some Intermediate Representation(IR). Therefore, various framework support some form of IR usually based on Three-address code or Single Static Assignment(SSA). Therefore, it raises a question on the effects of IR for program analysis.

Wala supports Wala IR based on SSA and expressed as register transfer language(RTL). Soot supports multiple IRs but usually defaults to Jimple. Jimple is based on three address code and is also expressed as RTL. Being based on SSA Wala supports Pi Nodes which again creates a new variable while Jimple does not. However, apart from these syntactical differences there are differences int the use of IR for pointer analysis. In Wala, existing pointer analysis algorithms creates a set of synthetic methods (such as fakeRootMethod in Fig. 1c) which is used a entry points and is connected to multiple entry points in a program. Each synthetic method creates some objects for initialization (cf. Fig. 1c). Therefore, it reduces the precision score. However, this is not the case in Jimple where is does not create any synthetic objects (cf. Fig 1b).



(a) Java code from one of the mi- (b) Jimple IR for code snippet in Fig 1a crobenchmark



(c) Wala IR for code snippet in Fig 1a

Figure 1: Intermediate Representation

2.2 Heap Abstraction

One important aspect of pointer analysis is the heap abstraction [11]. A heap abstraction represents an object allocation symbolically. To bound the number of representations for allocations, a standard technique is *allocation site abstraction*, which assigns a separate symbol for each allocation site in a program. For example, in Listing 1, the allocations on Line 1 and Line 3 are represented by different symbols *o1* and *o3*, the latter of which modeling all objects created within the loop body.

2.3 Pointer Analysis Frameworks

Doop Doop [5] is a whole program pointer analysis framework. Doop is implemented in Datalog, a logic programming language which supports declarative specifications for many program analyses. The declarative specification consists of a set of ground facts and logic rules. Logic rules are a set of predicates specified in a subset of first-order logic that disallows complex terms such as functions in predicates [26] (like pred(f(x), y)). A Datalog specification reduces the overhead of writing boilerplate code, such that static analysis designers can

focus on specification and logic.

Soot Soot [21] is an open-source general program analysis framework. Like WALA, it supports fixed-point iteration and IFDS. It also supports two pointer analysis algorithms. Unlike Wala, Soot supports four types of IR: *Baf* is a streamlined representation of bytecode, *Jimple* is based on 3-address IR, *Simple* is a SSA variant of Jimple and *Grimp* is an aggregated version of Jimple. By default Soot uses Jimple IR for all program analysis. In this work we will only use Jimple IR for Doop and ignore the pointer analysis implemented in Soot, as it natively provides only one fixed configuration, a context-insensitive, 1-object-sensitive analysis, but our evaluation uses 4 different configurations. **DaCapo** DaCapo [3] is a benchmark comprising widely-used open source Java

3 Evaluation Setup

applications such as Eclipse and Apache FOP.

We evaluated Doop and Wala on a server running *CentOS 6.9* on a Xeon processor with 32 cores and 256GB RAM. Choosing a parallel framework does not benefit Wala-based pointer analysis because of the sequential nature of their implementation. However, we restrict Doop's parallelism option to 4 cores, as this is the configuration that previous Doop publications have been reporting [1,5]. We use Java8 JRE and assigned 12 GB of heap and 12 GB of stack space for all experiments. We use the *Doop version 4.12.3* and *Wala version 1.5.0*

Reflection The latest version of the DaCapo benchmark uses reflection to invoke other benchmarks, limiting the use of DaCapo without a sophisticated and precise reflection analysis. We leverage the standard reflection handling method available in the frameworks. Doop uses Tamiflex [4] as the standard reflection analysis. Tamiflex runs as a *java-agent* and logs the types of all objects created through reflective calls. This logged information is fed into the pointer analysis. For Wala, we use the the option ReflectionOptions.FULL, which statically resolves the strings passed to reflective calls [24].

Pointer Analysis Techniques Compared For heap abstraction we leverage *allocation site abstraction*, i.e., each object is uniquely denoted by its allocation site, for Doop, and *type-based abstraction* for Wala, as the standard in that framework. In this paper we limit our study to *call-site-sensitive* and *object-sensitive* function invocation abstraction. To be precise, we compare the following techniques of pointer analysis:

- 1. Call-Site Sensitive : We compare a *one call-site-sensitive* and *two call-site-sensitive* pointer analysis.
- 2. Object Sensitive : We compare a *one object-sensitive* and *two object-sensitive* pointer analysis.

Benchmark	#classe	es analyzed	Soot exclusive	Wala exclusive	
Dencimark	Wala	Soot	Soot exclusive	wala exclusive	
Avrora	21997	9204	0	12793	
Batik	23461	10739	12	12734	
Eclipse	25718	9813	62	15967	
H2	21007	8042	1	12966	
Jython	23323	10411	2	12914	
Lusearch	20469	4671	53	15851	
Luindex	20479	4681	53	15851	
PMD	21315	8517	1	12799	
SunFlow	20677	7847	0	12830	
Tradebeans	20658	3951	0	16707	
Xalan	22688	10164	0	12524	

Table 1: Table showing the difference in classes considered by Soot and Wala.

We deliberately ignore *type-sensitivity*, as it is a special case of objectsensitivity that only distinguishes between target objects of the same type. Thus, we try to answer the following research questions

- **RQ1** How do our pointer analysis results compare to results that are already published?
- **RQ2** How do the pointer analysis results change with differing IRs?
- **RQ3** How do the pointer analysis results compare for our microbenchmark?
- **RQ4** What are the strengths, weaknesses and usage scenarios of each tool?

4 Evaluation on DaCapo

4.1 Differences in Class Hierarchy

For a whole program analysis, static analysis frameworks consider binary files (jar files or class files), runtime libraries (e.g. rt.jar, the Java runtime library) and dependent libraries as input. They then build a class hierarchy based on the classes present in both the binary files and the libraries. We notice differences in the set of classes contained in the class hierarchy determined by each framework and decided to investigate these differences further to understand the possible implications on precision and soundness of these frameworks. It should be noted that we did *not* manually configure Wala to exclude certain classes, which is a common trick to improve scalability (potentially) at the expense of some soundness. Table 1 lists the differences between the classes considered in the Soot and Wala frameworks, which serve as input for Doop and Wala. Consider the case of the class hierarchy defined by Wala for the benchmark *Avrora*, which loads 1042 classes from the package com.sun.corba that are not present in the class hierarchy determined by Soot. In this case the classes in the class hierarchy for Soot are strictly a subset of those in Wala. However, there are cases

Analysis	1-	Call	2-0	Call	1-0	bject	ject 2-Object	
	Wala	Jimple	Wala	Jimple	Wala	Jimple	Wala	Jimple
Avrora	337	202	17,504	15,522	238	98	237	54
Batik	410	246	14,853	13,045	239	112	274	112
Eclipse	1208	1043	Timeout	Timeout	951	803	Timeout	Timeout
H2	352	188	13,379	12,994	240	103	234	98
Jython	460	626	626	22,988	573	458	Timeout	Timeout
Luindex	330	132	14,182	12,770	224	58	234	59
Lusearch	328	115	13,841	12,987	222	113	242	57
PMD	359	278	22,520	21,480	265	117	257	117
Sunflow	357	234	Timeout	20,204	229	115	256	123
Tradebeans	336	202	14,373	13,132	221	51	240	54
Xalan	422	849	19,504	15,077	296	113	290	112

Table 2: Analysis runtime (in seconds) for Doop on DaCapo-bach benchmarks

Benchmark	1-Call	2-Call	1-Object	2-Object
Antlr	107	380	82	79
Bloat	95	3678	101	2345
Chart	143	17956	119	123
Eclipse	101	17373	96	
Fop	98	10680	100	81
HSQLDB	80	96	84	75
Jython	596	Timeout	7644	
Luindex	62	12867	54	57
Lusearch	46	49	45	57
PMD	136	12385	104	120
Xalan	70	84	79	77

Table 3: Analysis runtime (in seconds) with Doop on DaCapo-2006. Timeout denotes that the analysis did not terminate within 7 hours there are distinct set of classes is facting exclusively by either one framework. For example, in the benchmark *Lusearch*, Soot loads classes from the package javax.crypto which are not present in the class hierarchy by *Wala*. In the case of PMD and Sunflow, Soot additionally loads the class org.junit.Test\$None and org.apache.lucene.store.Lock\$With respectively. We also notice that 3,890 classes are common to all benchmarks in Soot, and 19,905 classes in Wala. These classes mostly represent the essential parts of the runtime library. In what follows, we discuss the results of our evaluation on the *DaCapo* benchmarks with respect to the research questions mentioned in section 3.

RQ1: How do our pointer analysis results compare to results that are already published? We ran *Doop* on each benchmark application for 7 hours with varying levels of context-sensitivity. Our benchmarks are based on the *DaCapo-bach* and *DaCapo-2006* versions of the *DaCapo* benchmark. *DaCapo-bach* is the latest version of the *DaCapo* benchmark. In subsequent paragraphs, we discuss the runtime performance and points-to set statistics of our evaluation.

Table 2 show the timings of our evaluation on the DaCapo-bach benchmarks. We observe that a 1-call-site sensitive analysis of DaCapo-bach with Doop terminates within 19 minutes (cf. Table. 2). Increasing the precision to a 2-call-site analysis, Eclipse and Sunflow do not terminate within 7 hours, while the other benchmarks terminate within 6.5 hours, even for large benchmarks like Jython. If we switch the contexts from call-sites to receiver objects (i.e. from call-site sensitive to object-sensitive), the results differ. The analysis of 9 (out

Benchmark	Analysis	Or	iginal	Our E	valuation
Dencimark	Allalysis	НО	Average	НО	Average
Antlr	1-call	4.9M	31	2.4M	15.15
	2-call+1H	48M	84	16M	30.5
	1-obj+H	25M	86	1M	11.1
	2-obj+1H	7.8M	8	1M	7.8
Chart	1-call	18M	66	4M	14.8
	2-call+1H	202M	173	16M	30.5
	1-obj	81M	123	70M	30
	2-obj+1H	24M	7	1.5M	4.4
PMD	1-call	5.8M	31	1.3M	8.56
	2-call+1H	65M	94	55M	29.3
	1-obj	5.2M	15	42K	5.03
	2-obj+1H	7.4M	7	$1.99 \mathrm{M}$	11.6
Xalan	1-call	7.5M	35	47K	2.1
	2-call+1H	78M	88	107K	2.02
	1-obj	19M	30	3M	4.4
	2-obj+1H	Х	Х	$40.7 \mathrm{K}$	1.8

Table 4: Comparison of our evaluation of Doop on DaCapo-2006 with the Bravenboaer et.al. [5]. Third and fifth column lists the number of Heap Objects(HO).

of 11) benchmarks terminates within 5 minutes (!) for a highly precise analysis such as 2-object-sensitive (cf. Table. 2). Interestingly, 1-object sensitive analysis takes longer to terminate, with all benchmarks terminating within 17 minutes. This evaluation agrees with the popular notion that an object-sensitive analysis is more scalable than a call-site sensitive analysis.

For comparison with published results, we compare the runtime statistics for DaCapo-2006 with the results from Antoniadis et. al. [1]. This work also leverages Souffl, a Datalog engine, in contrast to the earlier work by Branvenboer et. al. [5], which uses the LogicBlox Datalog engine. Table 3 shows the runtimes of all benchmarks taken from DaCapo-2006. In our setup, we notice differences from the evaluation results in Antoniadis et. al. For example, the runtime of all benchmarks in our analysis varied within a range of $\pm 20\%$ from their reported numbers for a 1-call-site analysis. For the 2-object-sensitive analysis, *Jython* and *Eclipse* did not terminate in our experiments, while in Antoniadis et. al. it difference in runtime compared to Antoniadis et. al. We are unable to compare the other analysis results due to lacking numbers in Antoniadis et. al.

Points-To Statistics - DaCapo 2006 To compare the statistics related to points-to set sizes, we base our comparison on the paper on Doop [5] (referred to as DOOP-1), as the recent paper [1] gives no information on points-to statistics. The baseline paper uses DaCapo-2006 for evaluation. We notice differences

Benchmark	Points-To Set Size	#Local Variables	Average	Call Graph Edges
Avrora	933,979	126,193	7.4	220,424
Batik	973,778	120,162	8.1	213,518
Eclipse	68,584,518	1,549,816	44.25	2,612,913
H2	719,486	100,751	7.14	205,443
Jython	10,520,213	$367,\!517$	28.63	387,718
Luindex	804,708	29,451	27.32	210,891
Lusearch	656,531	84,798	7.74	196,654
PMD	1,443,929	$157,\!985$	9.14	234,706
Sunflow	2,753,127	303,181	9.08	325,325
Tradebeans	933,979	126,193	7.4	220,424
Xalan	1,346,974	148,926	9.04	226,249

Table 5: Points-to set statistics for Doop used on Jimple-IR with 1-Call-site sensitive. Points-To set corresponds to the Var Points-to size.

in our evaluation from DOOP-1. Consider the case of Antlr, where DOOP-1 mentions 4.9M objects with an average of 31, whereas our evaluation only reports 2.4M with an average of 15.15. Similarly, for a 2-call-site sensitive analysis, the average points-to set size of PMD reduces to 29.06 from 94, and for Xalan it reduces from 65M to 29.20. One major reason for the sharp reduction in points-to set size might be the use of more sophisticated resolution strategies for reflection, using approaches such as *TamiFlex* [4]. Analysis without *TamiFlex* reports more heap objects than with *TamiFlex. TamiFlex* logs the reflective calls during a dynamic analysis and represents the logged reflective call as a regular Java call in the call graph. This reduces the search space for a pointer analysis by filtering some of the infeasible paths, but may also lead to unsound results if a target method is not encountered during the instrumented runtime execution.

Points-to statistics - DaCapo bach Note that in the previous section we could only compare the evaluation results based on *Jimple IR*, because to the best of our knowledge the evaluation results with *Wala IR* are not available in the literature. In the sequel, we extend the evaluation to a newer version of the benchmark, i.e., *DaCapo-bach*. With these results we are able to compare different analyses based on the underlying IR (see section 4.1.1). In the following, we discuss the comparison of our results in Jimple IR.

• 1-call-site sensitive vs. 2-call-site sensitive: Table 5,6 lists the results of our evaluation for call-site sensitivity. Contrary to the popular belief that the average size of points-to sets should decrease with increasing levels of context-sensitivity, we observe that the average increases. However, this aligns with the results by Branvenboer et. al. [5] where the average number of heap objects referred to by a variable increases when increasing the level of sensitivity. This may be due to the fact that the same object is

Benchmark	Points-To Set Size	#Local Variables	Average	Call Graph Edges
Avrora	53,747,799	1,859,506	28.90	9,205,732
Batik	51,730,071	1,795,267	28.81	8,952,657
Eclipse		Timeout		
H2	50,181,943	1,721,754	29.15	8,918,393
Jython	178,275,063	3,018,413	59.06	10,007,513
Luindex	50,515,368	1,761,389	28.68	8,923,019
Lusearch	50,042,431	1,681,072	29.77	8,888,448
PMD	55,509,783	1,909,870	29.06	9,109,482
Sunflow	72,312,504	2,616,580	27.64	9,647,292
Tradebeans	50,041,773	$1,\!680,\!536$	29.78	8,887,369
Xalan	54,378,426	1,862,513	29.20	9,233,434

Table 6: Results for Doop used on Jimple IR with 2-Call-site sensitive+Heap. Points-To set corresponds to the Var Points-to size. Timeout means that the analysis did not terminate within 7 hours.

represented by multiple contexts for one allocation site (heap sensitivity).

• 1-object sensitive vs. 2-object-sensitive: Table 7,8 list the results of our evaluation for object-sensitivity. We observe that the average in this case, decreases when increasing the level of sensitivity. For Batik, the average even decreases sharply by a factor of 6. However, in some cases, such as Eclipse and Jython, it does not terminate within 7 hours. This behavior is expected as a higher level of context-sensitivity yields a more precise analysis.

4.1.1 Wala

We analyzed the pointer analysis algorithm available in Wala. For call-site sensitive analysis, we use the makeNCFABuilder method, which invokes a call-site sensitive analysis parameterized over the depth of the call-string. For an objectsensitive analysis, Wala provides a method allowing infinite context-sensitivity for objects of the Java Collection classes. In the subsequent paragraphs, we discuss our observations with respect to points-to set and runtime statistics.

Runtime Performance We observe that the a 1 call-site sensitive analysis in Wala analysis terminates in at most 3 hours. Interestingly, Wala analysis fails to terminate within 7 hours for Eclipse while *Doop* is fast in analyzing it. However, a 2 call-site sensitive analysis in Wala fails to terminate within 7 hours for all programs of the DaCapo-bach benchmark suite. Figure 2 shows the runtime performance of Wala on the DaCapo benchmark.

Points-To set statistics To the best of our knowledge, there are no published studies related to pointer analysis in Wala. Therefore, it is difficult to compare

Benchmark	Points-To Set Size	#Local Variables	Average	Call Graph Edges
Avrora	532,536	107,693	4.94	115,282
Batik	395,140	28,505	13.86	111,476
Eclipse	60,848,330	$1,\!395,\!999$	43.59	7,778,708
H2	285,190	1,721,754	0.17	77,663
Jython	33,065,947	773,400	42.75	6,172,967
Luindex	398,422	88,100	4.52	99,232
Lusearch	223,105	61,931	3.6	79,782
PMD	914,734	39,776	23.0	158,688
Sunflow	1,790,548	229,033	7.82	224,478
Tradebeans	222,737	61,688	3.61	79,668
Xalan	1,408,129	219,455	6.42	306,364

Table 7: Results for Doop used on Jimple IR with 1-object-sensitive. Points-To set corresponds to the Var Points-to size. Timeout means that the analysis did not terminate within 7 hours.

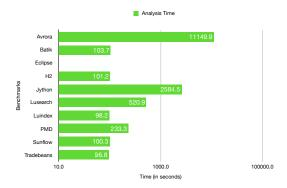


Figure 2: 1-call site analysis with Wala Framework

our evaluation with previous studies. In this paper, we highlight the results of our evaluation of Wala on the DaCapo benchmark. Table 9 lists the analysis results for the DaCapo-bach benchmarks. We observe differences in average sizes of points-to sets for the DaCapo benchmarks, e.g., in case of Avrora, where Doop using Wala's front-end reports an average of 1.59, but in the case of Wala, this increases to 117.66. The difference stems from the choice of heap abstraction in case of Wala and Doop. Doop uses a heap abstraction which models heap allocation as a pair of (*Heap*, *Context*), where *Heap* is the symbolic name for the allocation site and *Context* is the context where the new object allocation is defined. In contrast, Wala leverages a simple type-based heap abstraction where objects of the same type are grouped into a single equivalence class. The heap abstraction leveraged in Doop renders the analysis more precise by defining a more precise heap abstraction, which also tracks the context information.

Discussion Even though Branvenboer et. al. used the LogicBlox solver for Datalog while the recent version uses Souff [7], we believe this should not impact

Benchmark	Points-To Set Size	#Local Variables	Average	Call Graph Edges
Avrora	503,918	163,757	3.08	151,317
Batik	383,681	131,100	2.93	682,017
Eclipse		Timeout		
H2	340,499	110,385	3.08	128,815
Jython		Timeout		
Luindex	415,187	139,054	2.99	130,527
Lusearch	279,878	80,148	3.49	103,493
PMD	858,605	220,119	3.90	302,659
Sunflow	1,146,726	302,610	3.79	345,422
Tradebeans	279,830	79,941	3.50	103,402
Xalan	1,912,526	416,651	4.59	682,017

Table 8: Results for Doop used on Jimple IR with 2-object-sensitive. Points-To set corresponds to the Var Points-to size. Timeout means that the analysis did not terminate within 7 hours.

the points-to set statistics. Based on our evaluation on DaCapo-2006, we notice differences in the points-to set statistics and therefore, can safely conclude that the evaluation results of the previous research is not reproducible. To the best of our knowledge, we did not find any results related to evaluation of Doop on DaCapo-bach, therefore we could not compare our evaluation with any previous results. However, our results can still be reused as a benchmark for further static analysis and also help researchers in making an informed decision when choosing the appropriate analysis for their research.

RQ2: How do pointer analysis results change with IR? In this section, we compare the analysis results of Doop using Wala IR and Jimple IR as frontends. We notice differences in the points-to set statistics when choosing different IRs. For instance in a 1-call-site sensitive analysis, we notice differences in the average of points-to set size for the benchmarks *Avrora* and *Xalan*. Avrora's average is 7.4 and 1.59 for Jimple IR and Wala IR, respectively. When analyzing with Wala IR, it yields a near perfect average, while with Jimple IR it is more coarse. However, the average points-to sizes for all other benchmarks are similar (cf. Table 5). In terms of runtime performance, the 2-call-site analysis of *Sunflow* with Jimple IR terminates, while with Wala IR it fails to terminate.

RQ3: What are the main strengths and weaknesses of each tool? We compare the tools based on the following metrics:

Scalability We find the Doop is more scalable than Wala. It is evident from the fact that Doop can analyze the DaCapo benchmarks for highly precise analyses such as 2-call-site sensitive analysis. Wala fails to terminate in 7 hours for benchmarks such as *Avrora* while Doop analyzes that benchmark in just 7.5 minutes. Even for various heavy applications such as Eclipse and

Benchmark	Points-To Set Size	#Local Variables	Average	Call Graph Edges
Avrora	207,203,385	1,761,087	117.66	1,064,110
Batik	23,832,702	763,298	31.22	428,517
Eclipse		Timeout		
H2	23,807,180	$763,\!115$	31.20	428,381
Jython	148,180,864	1,502,402	98.63	698,408
Lusearch	31,672,174	855,490	37.02	460,065
Luindex	22,597,093	741,638	30.47	419,944
PMD	53,931,113	1,033,157	52.20	592,199
Sunflow	23,807,180	763,115	31.20	428,381
Tradebeans	23,901,529	764,324	31.27	428,988

Table 9: Results for Wala 1-call-site sensitive analysis on DaCapo-bach. Points-To set corresponds to the Var Points-to size.

Chart, Doop analyzes those within 5 hours. Note that Doop models reflection based on Tamiflex, which is precise but potentially unsound.

Precision Pointer analysis with Doop is more precise than with Wala. Considering the case of Avrora, Doop exhibits a 1.59 ratio of heap allocation sites to local variables with Wala IR while a native Wala analysis reports a ratio of 117.6. Comparing Doop analysis with Wala IR and Jimple IR, Wala has lower averages compared to Doop using Jimple IR.

Usability Doop, being based on a declarative specification of pointer analysis outputs a set of files which define the points-to analysis. As a stand-alone tool for pointer analysis, Doop fares well in that use case. However, it requires some careful preprocessing steps if one wants to integrate its results into any client analysis. In contrast, Wala is a static analysis framework written in Java. Including Wala into various higher level analyses is merely an effort of invoking some functions.

5 Evaluation on PointBench

We also devise a microbenchmark *PointBench* that provides ground truth on the expected points-to sets. *PointBench* consists of 10 corner case programs, which are small but, in a general sense, challenging for static analysis. These applications are based on simple features of programming languages and exclude *Reflection, Dynamic Proxies*, and similar dynamic features.

First, we give a detailed summary about the applications chosen in our microbenchmark, *PointBench*. We choose various corner cases for pointer analysis. The applications that we contrive for our study exhibit these characteristics: (1) The application has no new allocations within a loop, (2) nested calls are deliberately restricted to 2 and (3) new object allocations are only done in constructors or the *main* function.

Array is an application which creates and allocates a pre-defined number

		Heap		
Benchmark Name	LOC	#Application	#Library	Total
Array	12	16	1264	1280
Assign	9	2	1293	1295
Context	28	14	1261	1275
Interface	18	4	1507	1511
MainString	13	96	1180	1276
MyVector	27	2	1278	1280
PiNode	30	1	1385	1386
This	29	2	1351	1353
Inheritance	42	3	1424	1427

Table 10: Application in microbenchmark *PointBench*. Third columns shows the new allocation sites each program.

Benchmark	IR		1-call-site			2-call-site		1-object			2-object		
Dencimark		#Pointers	#Variables	Average	#Pointers	#Variables	Average	#Pointers	#Variables	Average	#Pointers	#Variables	Average
Array	Soot	10,406	6,036	1.72	15,765	9,775	1.61	8,704	5,206	1.67	8,657	5,207	1.66
Array	Wala	6,886	4,249	1.62	10662	6962	1.53	5,766	3,661	1.57	5,725	3,662	1.56
Assign	Soot	10,602	6,109	1.74	16,132	9,937	1.62	8,834	5,269	1.68	8,787	5,270	1.67
Assign	Wala	7,006	4,298	1.63	10889	7072	1.54	5,847	3,703	1.58	5,806	3,704	1.57
Context	Soot	10,468	6,078	1.72	15,841	9,834	1.61	8,770	5,250	1.67	8,723	5,251	1.66
Context	Wala	6,922	4,271	1.62	10,468	6,994	1.50	5,802	3,683	1.58	5,761	3,684	1.56
Interface	Soot	10,394	6,024	1.73	15,753	9,763	1.61	8,692	5,194	1.67	8,645	5,195	1.66
Interface	Wala	6,877	4,240	1.62	10,653	6,953	1.53	5,757	3,652	1.58	5,716	3,653	1.56
String	Soot	10,407	6,041	1.72	15,766	9,780	1.61	8,700	5,202	1.67	8,653	5,203	1.66
String	Wala	6,884	4,251	1.62	10,660	6,964	1.53	5,761	3,656	1.58	5,720	3,657	1.56
Vector	Soot	10,421	6,051	1.72	15,780	9,790	1.61	8,714	5,216	1.67	8,667	5,217	1.66
Vector	Wala	6,895	4,258	1.62	10,671	6,971	1.53	5,772	3,667	1.57	5,731	3,668	1.56
PiNode	Soot	10,634	6,133	1.73	16,135	9,953	1.62	8,863	5,302	1.67	8,816	5,303	1.66
PiNode	Wala	7,022	4,309	1.63	10,886	7,078	1.54	5,862	3,720	1.58	5,821	3,721	1.56
This	Soot	103,113,005	1,246,209	82.74	TO	TO	TO	50,679,707	1,436,719	35.27	91,019,445	2,736,000	33.27
This	Wala	TO	TO	TO	TO	TO	TO	TO	TO	TO	TO	TO	TO
Inheritance	Soot	106,808,613	1,243,730	85.88	TO	TO	TO	48,781,288	1,439,998	33.88	104,993,647	2,754,849	38.11
Inheritance	Wala	TO	TO	TO	TO	TO	TO	TO	TO	TO	TO	TO	TO

Table 11: Points-to set statistics for analysis of *PointBench* with Doop. Timeout (TO) denotes that the analysis failed to terminate within 90 minutes.

of objects in an array. *Context* creates nested contexts up to length 2, the maximum length of contexts to which analyses scale within a few hours. *Interface, Inheritance* use polymorphic or dynamic binding, solved challenges of pointer analysis. *MainString* uses a library class *String* and performs some basic string manipulation operations. *MyVector* defines a vector-like library class. It includes features that are considered difficult to model, such as an array of objects and nested function calls. *This* leverages getter and setter methods to access object fields. The source code and related binary files of our benchmark applications are available at http://bit.ly/pointbench.

Precision Computation To compare all analyses on a common metric, we use the precision score. Precision is defined as the P = TP/(TP + FP) where TP is the number of true positives i.e. the number of heap objects which are created at runtime, and FP the false positives, the number of heap objects determined by the analysis that are not actually created at runtime. It is to be noted that the sum of TP and FP is the total number of heap objects determined by the analysis to be created at runtime. To measure the heap objects created

			1-Call-site		2-C	all-Site	1-objec	t-sensitive	2-object-sensitive		
Benchmark	IR	Heap Objects	Heap Objects	Precision (in %)	Heap Objects	Precision (in %)	Heap Objects	Precision (in %)	Heap Objects	Precision (in %)	
Array	Soot	1280	10,406	12.30	15,765	8.12	8,704	14.71	8,657	14.79	
	Wala	1280	6,886	18.59	10662	12.01	5,766	22.20	5,725	22.36	
Assign	Soot	1295	10,602	12.21	16,132	8.03	8,834	14.66	8,787	14.74	
	Wala	1295	7,006	18.48	10889	11.89	5,847	22.15	5,806	22.30	
Context	Soot	1275	10,468	12.18	15,841	8.05	8,770	14.54	8,723	14.62	
	Wala	1275	6,922	18.42	10,468	12.18	5,802	21.98	5,761	22.13	
Interface	Soot	1511	10,394	14.54	15,753	9.59	8,692	17.38	8,645	17.48	
	Wala	1511	6,877	21.97	10,653	14.18	5,757	26.25	5,716	26.43	
String	Soot	1276	10,407	12.26	15,766	8.09	8,700	14.67	8,653	14.75	
	Wala	1276	6,884	18.54	10,660	11.97	5,761	22.15	5,720	22.31	
Vector	Soot	1280	10,421	12.28	15,780	8.11	8,714	14.69	8,667	14.77	
	Wala	1280	6,895	18.56	10,671	12.00	5,772	22.18	5,731	22.33	
PiNode	Soot	1386	10,634	13.03	16,135	8.59	8,863	15.64	8,816	15.72	
	Wala	1386	7,022	19.74	10,886	12.73	5,862	23.64	5,821	23.81	
This	Soot	1353	103,113,005	0.00	TO	TO	50,679,707	0.00	91,019,445	0.00	
	Wala	1353	TO	TO	TO	TO	TO	TO	TO	TO	
Inheritance	Soot	1427	106,808,613	0.00	TO	TO	48,781,288	0.00	104,993,647	0.00	
	Wala	1427	TO	TO	TO	TO	TO	TO	TO	TO	

Table 12: Precision statistics on microbenchmark for analysis with Doop

		1-call-site		2-call-site	
Benchmark	Heap Objects	Heap Objects	Precision	Heap Objects	Precision
Array	476	52	US	ТО	ТО
Assign	476	21,909,022	0.00	103	US
Context	476	87	US	ТО	ТО
Interface	479	21,909,880	0.00	53	US
MainString	476	53	US	81	US
Vector	476	81	US	ТО	ТО
PiNode	478	21,909,354	0.00	88	US
This	477	86	US	ТО	ТО
Inheritance	478	ТО	ТО	ТО	ТО

Table 13: Precision statistics for analysis with Wala. TO denotes that the analysis did not terminate within 90 minutes and US denotes that the number of objects computed by the analysis is less than those computed from runtime information.

at runtime, we use a heap profiler (*hprof* [6]). We then parse the heap logs to determine the information about all allocated objects. We segregate the objects into two categories: (1) Application level objects, i.e., objects created in the application code and (2) library objects, i.e., those objects used by the *Java* runtime and system libraries. Table 10 lists the information about library and application heap objects.

Evaluation of PointBench on Doop We evaluated Doop on *PointBench* with call-site sensitive and object sensitive analysis and restrict the context length to 2. We present the results of our evaluation in Table 11 and corresponding precision statistics in Table 12. To our surprise, with Wala IR, a low precision analysis such as *1-call-site sensitive* of the microbench *This* did not finish within 90 minutes. We observe that with Wala IR, the analysis of simple programs (with getter and setter methods, or inheritance) fails to scale for various low precision analyses. We also computed the precision for all benchmarks, and found that object sensitive analysis gives an average precision 16.68 compared

Benchmark	1-call-site			2-call-site		
	#Pointers	#Variables	Average	#Pointers	#Variables	Average
Array	52	46	1.13	ТО	ТО	ТО
Assign	21909022	733232	29.88	103	112	0.92
Context	87	92	0.95	ТО	ТО	ТО
Interface	21909880	733265	29.88	53	49	1.08
MainString	53	49	1.08	81	60	1.35
MyVector	81	60	1.35	ТО	ТО	ТО
PiNode	21909354	733259	29.88	88	88	1.00
This	86	82	1.05	ТО	ТО	ТО
Vector	ТО	ТО	ТО	ТО	ТО	ТО
Inheritance	ТО	ТО	ТО	ТО	ТО	ТО

Table 14: Points-to set statistics for analysis of *PointBench* with Wala. Timeout (TO) denotes that the analysis that failed to terminate within 90 minutes.

to 13.94 for 1-call-site-sensitive analysis. Similarly, precision of object-sensitive analysis increases on increasing the level of context-sensitivity, while this is not the case for callsite-sensitivity (cf. Table 12).

Pointbench evaluation on Wala Table 14 shows the evaluation results using Wala. We evaluated the *1-call-site* and *2-call-site* sensitive analysis. Similar to the evaluation on Doop, we also notice inconsistencies in the pointer statistics. For example, a *1-call-site* analysis on Wala analyzes a few variables and pointers compared to Doop and has high averages. So, we can conclude that the analysis in Wala is not as precise as Doop. Again, the imprecision stems from the choice of heap abstraction. Wala follows a type-based heap abstraction while Doop also stores the allocation site context along with the symbolic heap allocation. However, to our surprise we also notice poor runtime performance of Wala analysis where up to 60% of the benchmark applications time out for a *2-call-site* analysis. We also evaluate the precision for Wala analysis and found that the precision is close to 0 in 3 out of 9 cases and unsound in remaining 6 for a 1-call-site sensitive analysis. A 2-call-site analysis was worse where 4 out of 9 benchmarks terminate with unsound analysis and remaining did not terminate within 90 minutes.

Discussion From our evaluation of the various analyses, we observe that *Doop* outperforms *Wala* in terms of precision and scalability. While Wala gives a close to zero average for the precision over all benchmarks that terminate, *Doop* performs better with better average scores of precision. However, comparing Doop with both Jimple and Wala IR, the *Doop* analysis framework with Wala IR outperforms the analysis with Jimple IR in terms of precision, in contrast to our evaluation on the DaCapo benchmarks.

We compare the heap objects created by the pointer analyses in Wala and Doop using Wala IR. Both of the frameworks load classes from the Java system libraries. However, Wala does not model certain classes such as sun.nio.cs. StreamDecoder and java.util.ServiceLoader, while Doop models these system classes in its analysis. Therefore, for applications in our benchmark such as *Array, Context* or *MainString*, the number of heap objects is in the orders of 10 while for Doop it is in the orders of 10,000. However, even after such an extensive modeling of heap allocations that happen in system libraries, Doop is more scalable than Wala, as a 2-call-site sensitive analysis in Doop terminates within 90 minutes for 7 out of 9 benchmark applications, compared to 4 out of 9 in the case of Wala.

6 Related Work

Qin et. al. [15] did a survey on three static taint analyzers for Android, namely, AMANDROID, FLOWDROID, DROIDSAFE. It highlighted major weakness of existing tools and suggested methods to fix those. This work is orthogonal to our work because we primarily focus on Java. Pauck et. al. [14] validated the results of previously mentioned Android taint analysis tools. Their findings conclude that the majority of the tools fail to run with the recent version of the Android framework. Again this work is orthogonal to our work because we focus on Java.

Another major focus of our work is pointer analysis. As mentioned, pointer analysis has gained attention in the last decades, and we have seen strides in solving several obstacles. We will give an overview of the most recent developments in the sequel: Bravenboer et. al. [5] proposed a declarative specification for pointer analysis. This paper strengthened the transfer of focus of static analysis designers from boilerplate implementations to specifying the analysis on a high level of abstraction. We compare our results with their evaluation, especially related to information about points-to sets. One interesting future work this paper mentions is comparing their points-to analysis with those available in Wala. Our work extends their work by evaluating it on the DaCapo-bach benchmark suite, and comparing their analysis with Wala. Antonidis et. al. [1] ported the Datalog engine used by Doop from LogicBlox to Souffl. It resulted in accelerating Doop's runtime performance but their paper lacks an evaluation for a 2-call-site and 1-object-sensitive analysis. We compare to their reported runtime performance numbers in our evaluation on DaCapo-2006, and we also also extend the evaluation of their paper by providing an extensive evaluation of various analyses. Spth et. al. [22] proposed a first microbenchmark for pointer analysis, *PointerBench*. Their benchmark is used for experiments with their demand-driven pointer analysis, BOOMERANG [22]. However, it lacks comparison with other whole-program pointer analyses available in literature. Rief et. al. [18, 19] proposed a tool chain for analyzing the unsoundness of various call-graph generation algorithms available in Soot, Wala and Doop. It showed the sources of unsoundness in these algorithms. This work is complementary to our work because of the interdependency of pointer analysis and call-graph construction.

7 Conclusion

This paper reports on the inconsistencies in the static analysis frameworks Doop and Wala, and shows the differences in precision and runtime performance. The differences in the choice of abstractions and the underlying class hierarchy and call graph even for the same frontend (Wala IR) are subtle and render a detailed comparison challenging. However, in general Doop is faster and more precise than Wala in our experiments, but also harder to integrate into client analyses.

References

- Tony Antoniadis, Konstantinos Triantafyllou, and Yannis Smaragdakis. Porting doop to soufflé;: A tale of inter-engine portability for datalogbased analyses. In Proceedings of the 6th ACM SIGPLAN International Workshop on State Of the Art in Program Analysis, SOAP 2017, pages 25-30, New York, NY, USA, 2017. ACM. URL: http://doi.acm.org/10. 1145/3088515.3088522, doi:10.1145/3088515.3088522.
- [2] Kevin Bierhoff and Jonathan Aldrich. Modular typestate checking of aliased objects. In Proceedings of the 22Nd Annual ACM SIGPLAN Conference on Object-oriented Programming Systems and Applications, OOPSLA '07, pages 301-320, New York, NY, USA, 2007. ACM. URL: http://doi. acm.org/10.1145/1297027.1297050, doi:10.1145/1297027.1297050.
- [3] Stephen M. Blackburn, Robin Garner, Chris Hoffmann, Asjad M. Khang, Kathryn S. McKinley, Rotem Bentzur, Amer Diwan, Daniel Feinberg, Daniel Frampton, Samuel Z. Guyer, Martin Hirzel, Antony Hosking, Maria Jump, Han Lee, J. Eliot B. Moss, Aashish Phansalkar, Darko Stefanović, Thomas VanDrunen, Daniel von Dincklage, and Ben Wiedermann. The dacapo benchmarks: Java benchmarking development and analysis. In Proceedings of the 21st Annual ACM SIGPLAN Conference on Object-oriented Programming Systems, Languages, and Applications, OOPSLA '06, pages 169–190, New York, NY, USA, 2006. ACM. URL: http://doi.acm.org/ 10.1145/1167473.1167488, doi:10.1145/1167473.1167488.
- [4] Eric Bodden, Andreas Sewe, Jan Sinschek, Hela Oueslati, and Mira Mezini. Taming reflection: Aiding static analysis in the presence of reflection and custom class loaders. In *Proceedings of the 33rd International Conference* on Software Engineering, pages 241–250, New York, NY, USA, 2011.
- [5] Martin Bravenboer and Yannis Smaragdakis. Strictly declarative specification of sophisticated points-to analyses. In Proceedings of the 24th ACM SIGPLAN Conference on Object Oriented Programming Systems Languages and Applications, OOPSLA '09, pages 243-262, New York, NY, USA, 2009. ACM. URL: http://doi.acm.org/10.1145/1640089. 1640108, doi:10.1145/1640089.1640108.

- [6] Oracle Corportation. Hprof: A heap/cpu profiling tool, Jan 2019. URL: https://docs.oracle.com/javase/7/docs/technotes/samples/ hprof.html.
- [7] Oracle Corportation. Soufflé, Jan 2019. URL: https://souffle-lang. github.io/.
- [8] Doop. Doop framework for java pointer and taint analysis (using p/taint), June 2019. URL: https://bitbucket.org/yanniss/doop.
- [9] Neville Grech and Yannis Smaragdakis. P/taint: Unified points-to and taint analysis. Proc. ACM Program. Lang., 1(OOPSLA):102:1-102:28, October 2017. URL: http://doi.acm.org/10.1145/3133926, doi:10.1145/ 3133926.
- [10] Michael Hind. Pointer analysis: Haven't we solved this problem yet? In Proceedings of the 2001 ACM SIGPLAN-SIGSOFT Workshop on Program Analysis for Software Tools and Engineering, PASTE '01, pages 54-61, New York, NY, USA, 2001. ACM. URL: http://doi.acm.org/10.1145/ 379605.379665, doi:10.1145/379605.379665.
- [11] Vini Kanvar and Uday P. Khedker. Heap abstractions for static analysis. ACM Comput. Surv., 49(2):29:1–29:47, June 2016. URL: http://doi.acm. org/10.1145/2931098, doi:10.1145/2931098.
- [12] William Landi. Undecidability of static analysis. ACM Lett. Program. Lang. Syst., 1(4):323-337, December 1992. URL: http://doi.acm.org/ 10.1145/161494.161501, doi:10.1145/161494.161501.
- [13] S. Lee, J. Dolby, and S. Ryu. Hybridroid: Static analysis framework for android hybrid applications. In 2016 31st IEEE/ACM International Conference on Automated Software Engineering (ASE), pages 250–261, Sep. 2016.
- [14] Felix Pauck, Eric Bodden, and Heike Wehrheim. Do android taint analysis tools keep their promises? CoRR, abs/1804.02903, 2018. URL: http: //arxiv.org/abs/1804.02903, arXiv:1804.02903.
- [15] Lina Qiu, Yingying Wang, and Julia Rubin. Analyzing the analyzers: Flowdroid/iccta, amandroid, and droidsafe. In Proceedings of the 27th ACM SIGSOFT International Symposium on Software Testing and Analysis, ISSTA 2018, pages 176–186, New York, NY, USA, 2018. ACM. URL: http://doi.acm.org/10.1145/3213846.3213873, doi:10.1145/ 3213846.3213873.
- [16] G. Ramalingam. The undecidability of aliasing. ACM Trans. Program. Lang. Syst., 16(5):1467-1471, September 1994. URL: http://doi.acm. org/10.1145/186025.186041, doi:10.1145/186025.186041.

- [17] Michael Reif, Florian Kübler, Michael Eichberg, and Mira Mezini. Systematic evaluation of the unsoundness of call graph construction algorithms for java. In *Companion Proceedings for the ISSTA/ECOOP 2018 Workshops*, ISSTA '18, pages 107–112, New York, NY, USA, 2018. ACM. URL: http://doi.acm.org/10.1145/3236454.3236503, doi:10.1145/3236454.3236503.
- [18] Michael Reif, Florian Kübler, Michael Eichberg, and Mira Mezini. Systematic evaluation of the unsoundness of call graph construction algorithms for java. In *Companion Proceedings for the ISSTA/ECOOP 2018 Workshops*, ISSTA '18, pages 107–112, New York, NY, USA, 2018. ACM. URL: http://doi.acm.org/10.1145/3236454.3236503, doi:10.1145/3236454.3236503.
- [19] Michael Reif, Florian Kbler, Michael Eichberg, Dominik Helm, and Mira Mezini. Judge: Identifying, Understanding, and Evaluating Sources of Unsoundness in Call Graphs. In Proceedings of the 28th ACM SIGSOFT International Symposium on Software Testing and Analysis (to appear), IS-STA 2019, 2019. URL: http://dx.doi.org/10.1145/3293882.3330555, doi:10.1145/3293882.3330555.
- [20] Thomas Reps. Undecidability of context-sensitive data-dependence analysis. ACM Trans. Program. Lang. Syst., 22(1):162-186, January 2000. URL: http://doi.acm.org/10.1145/345099.345137, doi:10. 1145/345099.345137.
- [21] Soot. Soot a framework for analyzing and transforming java and android applications, Jan 2019. URL: http://sable.github.io/soot/.
- [22] Johannes Späth, Lisa Nguyen Quang Do, Karim Ali, and Eric Bodden. Boomerang: Demand-Driven Flow- and Context-Sensitive Pointer Analysis for Java. In Shriram Krishnamurthi and Benjamin S. Lerner, editors, 30th European Conference on Object-Oriented Programming (ECOOP 2016), volume 56 of Leibniz International Proceedings in Informatics (LIPIcs), pages 22:1-22:26, Dagstuhl, Germany, 2016. Schloss Dagstuhl-Leibniz-Zentrum fuer Informatik. URL: http://drops.dagstuhl.de/ opus/volltexte/2016/6116, doi:10.4230/LIPIcs.ECOOP.2016.22.
- [23] Manu Sridharan and Rastislav Bodík. Refinement-based context-sensitive points-to analysis for java. In Proceedings of the 27th ACM SIGPLAN Conference on Programming Language Design and Implementation, PLDI '06, pages 387–400, New York, NY, USA, 2006. ACM. URL: http://doi. acm.org/10.1145/1133981.1134027, doi:10.1145/1133981.1134027.
- [24] Wala. Wala analysis options, Jun 2019. URL: https://github.com/ wala/WALA/blob/master/com.ibm.wala.core/src/com/ibm/wala/ipa/ callgraph/AnalysisOptions.java.

- [25] WALA. Watson libraries for program analysis, Jan 2019. URL: http: //wala.sourceforge.net/wiki/index.php/Main_Page.
- [26] Wikipedia. Datalog, Jan 2019. URL: https://en.wikipedia.org/wiki/ Datalog.