Proper Jordan schemes exist. First examples, computer search, patterns of reasoning. An essay

Mikhail Klin¹ Mikhail Muzychuk² Sven Reichard³

March 3, 2022

Dedicated to the memory of Luba Bron (1930 - 2019)

Abstract

A special class of Jordan algebras over a field F of characteristic zero is considered. Such an algebra consists of an *r*-dimensional subspace of the vector space of all square matrices of a fixed order *n* over *F*. It contains the identity matrix, the all-one matrix; it is closed with respect to matrix transposition, Schur-Hadamard (entrywise) multiplication and the Jordan product $A * B = \frac{1}{2}(AB + BA)$, where AB is the usual matrix product.

The suggested axiomatics (with some natural additional requirements) implies an equivalent reformulation in terms of symmetric binary relations on a vertex set of cardinality n. The appearing graph-theoretical structure is called a Jordan scheme of order n and rank r. A significant source of Jordan schemes stems from the symmetrization of association schemes. Each such structure is called a non-proper Jordan scheme. The question about the existence of proper Jordan schemes was posed a few times by Peter J. Cameron.

In the current text an affirmative answer to this question is given. The first small examples presented here have orders n = 15, 24, 40. Infinite classes of proper Jordan schemes of rank 5 and larger are introduced. A prolific construction for schemes of rank 5 and order $n = \binom{3^d+1}{2}$, $d \in \mathbb{N}$, is outlined.

The text is written in the style of an essay. The long exposition relies on initial computer experiments, a large amount of diagrams, and finally is supported by a number of patterns of general theoretical reasonings. The essay contains also a historical survey and an extensive bibliography.

Keywords— Finite permutation group, coherent configuration, association scheme, centralizer algebra, Jordan product of matrices, symmetric matrix, proper Jordan scheme, Siamese color graph, switching, distance regular graph, antipodal cover, line graph of the Petersen graph, Klein graph, Wallis-Fon-Der-Flaass strongly regular graph, computer algebra, COCO, GAP

¹Ben Gurion University, Beer Sheva, Israel, klin@math.bgu.ac.il

²Ben Gurion University, Beer Sheva, Israel, muzychuk@bgu.ac.il

³Dresden International University, Dresden, Germany, sven.reichard@tu-dresden.de

Contents

| 1 | Introduction 4 | | | | | | | |
|-----------|--|-----------------------------------|--|--|--|--|--|--|
| 2 | Preliminaries from AGT and computer algebra 8 | | | | | | | |
| 3 | Coherent Jordan configurations: Basic definitions and simple facts3.1Jordan matrix algebra with a fixed basis | 17 17 19 20 20 | | | | | | |
| 4 | Proper Jordan scheme J_{15} : An initial glance | 22 | | | | | | |
| 5 | The antipodal distance transitive graph of valency 4 and order 15 24 | | | | | | | |
| 6 | The non-symmetric rank 6 AS of order 15 revisited | 32 | | | | | | |
| 7 | Siamese combinatorial objects of order 15. | 33 | | | | | | |
| 8 | Color Cayley graph of order 12 over A_4 | 34 | | | | | | |
| 9 | Coherent configuration of order 15 and rank 21 with two fibers of size 3 and 12 | 37 | | | | | | |
| 10 | Rank 10 pregraph of order 15: Model "Island and Continent" | 39 | | | | | | |
| 11 | Switching between non-proper and proper Jordan schemes of order 15 | 57 | | | | | | |
| 12 | J_{15} is a proper Jordan scheme: Formal proofs | 59 | | | | | | |
| 13 | The Klein graph of order 24 and valency 7 | 60 | | | | | | |
| 14 | 4 The proper Jordan scheme J_{24} of order 24 64 | | | | | | | |
| 15 | 5 General formulation of the model "Island and Continent" for rank 6 AS 71 | | | | | | | |
| 16 | 6 Conditions for the existence of a proper rank 5 Jordan scheme 73 | | | | | | | |
| 17 | 7 An infinite series of non-commutative rank 6 AS's and related proper Jordan schemes 76 | | | | | | | |
| 18 | Toward more general classes of proper Jordan schemes | 77 | | | | | | |
| 19 | 9 More examples of proper Jordan schemes 78 | | | | | | | |
| 20 | 20 Toward a prolific construction of Jordan schemes of rank 5 and order $\binom{3^d+1}{2}$, $d \in \mathbb{N}$ 79 | | | | | | | |
| 21 | 21 Degenerate case of order 6: Shah's scheme NJ_6 80 | | | | | | | |
| 22 | Computer aided enumeration of some Jordan schemes of order 45 | 81 | | | | | | |

| 23 Computer aided classification of small Jordan schemes 8 | | | | | | |
|---|----|--|--|--|--|--|
| 23.1 Preliminary algorithmic experiments | 84 | | | | | |
| 23.2 Case $n = 8$ | 84 | | | | | |
| 23.3 Case $n = 9$ | 85 | | | | | |
| 23.4 Case $n = 10$ | 85 | | | | | |
| 23.5 Cases $n = 11, 13$ | 85 | | | | | |
| 23.6 Cases $n = 12, 14$ | 85 | | | | | |
| 24 Miscellanea | 85 | | | | | |
| 24.1 | 85 | | | | | |
| 24.2 | 86 | | | | | |
| 24.3 | 86 | | | | | |
| 24.4 | 86 | | | | | |
| $24.5 \dots \dots \dots \dots \dots \dots \dots \dots \dots $ | 87 | | | | | |
| 24.6 | 87 | | | | | |
| 24.7 | 87 | | | | | |
| 24.8 | 88 | | | | | |
| 24.9 | 88 | | | | | |
| 25 Historical remarks | 88 | | | | | |
| 25.1 Jordan algebras | 89 | | | | | |
| 25.2 Coherent algebras and WL-stabilization | 92 | | | | | |
| 25.3 From Siamese objects to Tatra schemes | 93 | | | | | |
| 25.4 The current project | 95 | | | | | |
| 26 Concluding discussion | 96 | | | | | |
| 27 Acknowledgments 101 | | | | | | |

1 Introduction

A Jordan algebra J over a field F is a commutative non-associative algebra with binary operation * which satisfies the following Jordan identity:

$$(x * y) * (x * x) = x * (y * (x * x)).$$

This concept was introduced by Pascual Jordan (1933) in the framework of his attempts to axiomatize observables in quantum mechanics.

Soon after, Jordan algebras became a subject of independent interest in mathematics. This field is still developing and flourishing, more or less independently of its links with physics.

In the current text we are interested in a special kind of Jordan matrix algebras over a field F of characteristic zero, as a rule \mathbb{C} , which we call *coherent Jordan algebras*. This concept appears as an amalgamation of Jordan algebras with coherent algebras, which were introduced by D.G. Higman (1970).

By a coherent Jordan algebra J over the field F we understand a vector space of square matrices of order n which contains the identity matrix \mathbb{I}_n , the all-one matrix \mathbb{J}_n , and which is closed under transposition as well as under two binary operations: the Schur-Hadamard (entrywise) product $A \circ B$ and the Jordan product A * B, defined as

$$A * B = \frac{1}{2}(AB + BA),$$

where AB is the usual product of the matrices A and B.

Following a classical pattern of reasoning in Algebraic Graph Theory (AGT for short) for coherent algebras, we associate to each coherent Jordan algebra a certain relational structure.

Indeed, the introduced axioms for a coherent Jordan algebra J of order n and rank r (that is, its dimension as a vector space over the base field) easily imply that the algebra J has a unique standard basis $\{A_0, A_1, \ldots, A_{r-1}\}$ consisting of (0,1)-matrices. Here $\sum_{i=0}^{r-1} A_i = \mathbb{J}_n$, and the sum of a suitable subset of basic matrices A_i is equal to \mathbb{I}_n .

Let us denote by $\Omega = \Omega_n$ a fixed set of cardinality n. Then each basic matrix A_i can be interpreted as the adjacency matrix of a basic graph $\Gamma_i = (\Omega, R_i)$. The set $\{R_0, R_1, \ldots, R_{r-1}\}$ forms a partition of the cartesian square Ω^2 of Ω . Each of those basic relations R_i is either symmetric or antisymmetric.

Establishing such bijections between the sets of basic matrices $\{A_i\}$, basic relations $\{R_i\}$, and basic graphs $\{\Gamma_i\}$, $i \in \{0, 1, ..., r-1\}$, we are able to freely switch between the three parallel languages of matrices, relations and graphs. Frequent exploitation of this standard paradigm in AGT will be also quite essential in the current text.

Thus, following this pattern, let us associate with a given Jordan algebra J with standard basis $\{A_0, A_1, \ldots, A_{r-1}\}$ a combinatorial structure $\mathfrak{X} = (\Omega, \mathcal{R})$, were $\mathcal{R} = \{R_0, \ldots, R_{r-1}\}$ is the set of basic relations on the vertex set Ω . We will call the arising structure a *coherent Jordan configuration*. Note that in the classical case in AGT considered above, the relational analogue of a coherent algebra is a coherent configuration (CC).

Recall also that a very significant particular case of CC's corresponds to the symmetric association schemes (AS's). Here, each basic relation R_i is symmetric, while each basic graph Γ_i is undirected. Also, exactly one of the basic relations, typically denoted by R_0 , is the identity relation Id_n on the set Ω , while all other basic relations are antireflexive; the amount r-1 of such relations is sometimes denoted by d.

Let us call the corresponding special case of coherent Jordan configurations with unique reflexive basic relations *Jordan schemes* (JS's). Although at the beginning of the text some general properties of coherent Jordan configurations will be considered, mainly this paper deals with JS's.

At this moment we are prepared to discuss the motivation, obtained results in the considered project, as well as the style of the current text. (Note that below in this section, as a rule, exact references are postponed to the main body of the paper.)

In fact, the concept of a Jordan scheme goes back to a few publications and recent presentations by Peter J. Cameron. The main source of such objects is the symmetrization of AS's (homogeneous CC's in alternative terminology). Assume that $\mathfrak{X} = (\Omega, \mathcal{R})$ is an arbitrary AS, $\mathcal{R} = \{R_0, R_1, \ldots, R_d\}$. Recall that $R_i^T = \{(y, x) \mid (x, y) \in R_i\}$ is also a class (basic relation) of \mathfrak{X} . If R_i is an antisymmetric relation, then $R_i^T \cap R_i = \emptyset$; otherwise, $R_i^T = R_i$. Denote by $\tilde{\mathfrak{X}} = (\Omega, \tilde{\mathcal{R}})$ the symmetrization of \mathfrak{X} . Here $\tilde{\mathcal{R}} = \{\tilde{R}_i \mid R_i \in \mathcal{R}\}$, while $\tilde{R}_i = R_i \cup R_i^T$ for all $i, 0 \le i \le d$. If \mathfrak{X} is a symmetric AS then $\tilde{\mathfrak{X}} = \mathfrak{X}$ and thus $\tilde{\mathfrak{X}}$ is an AS and hence also a Jordan scheme. Otherwise, $\tilde{\mathfrak{X}}$ is not obligatorily an AS, however it is easy to observe that $\tilde{\mathfrak{X}}$ is still a JS. Such a JS will be called the symmetrization of the AS \mathfrak{X} . Let us call such a symmetrization a *non-proper JS*.

In the terms introduced above, the main question posed by P. Cameron is: Are there examples of *proper Jordan schemes*, that is, JS's which do not appear as symmetrizations of suitable AS's.

In this text we provide an affirmative answer to this question, introducing a number of such objects of small orders, as well as some infinite classes of proper JS's. To the best of our knowledge this is a pioneering result; no such structures were known before.

The present text is quite long, more than one hundred pages in the selected format, supplemented by an extensive bibliography.

Sections 2 and 3 fulfill the role of preliminaries, introducing basic facts in three areas: AGT, computer algebra, and the newly developed theory of Jordan schemes. The presentation here is not self-contained. Some extra facts are postponed to further sections. A lot of classical material with more details can be borrowed from a number of provided sources in the three touched areas. We will also refer a few times to the paper [KMRa] in preparation, where a more formal, refined version of the current text will be presented.

The first, in fact the smallest, example of a proper JS, denoted by J_{15} , has order 15, rank 5, its automorphism group has order 12 and is isomorphic to the alternating group A_4 . The group has orbits of lengths 3 and 12 on the vertex set Ω_{15} .

The proper JS J_{15} is subject of an unproportionally detailed consideration, see Sections 4-12. We start from the consideration of computer data, related to one of the two so-called Siamese color graphs of order 15. Both structures were discovered by the author S.R. in his Ph.D. thesis, fulfilled under the guidance of M.K. The automorphism group of this graph is (A_4, Ω_{15}) . The proper JS J_{15} appears as a merging of colors in the CC associated to (A_4, Ω_{15}) . At the beginning the structure appears quite suddenly, like a jack-in-the-box.

The ongoing further presentation related to this new structure J_{15} is arranged deliberately at a particularly slow pace. Each step of the considerations is supplied by related computer data and, in addition, by diagrams of the appearing graphs.

In Section 5 the antipodal distance transitive graph Δ of valency 4 and diameter 3 is treated. This graph $\Delta = L(\Pi)$ is the line graph of the Petersen graph Π ; it appears as a 3-fold cover of the complete graph K_5 . Classical properties of the number 6 are extensively exploited. This allows to construct a non-proper rank 5 Jordan scheme NJ_{15} as the symmetrization of a non-commutative imprimitive rank 6 AS \mathcal{M}_{15} of order 15. It turns out that $\operatorname{Aut}(NJ_{15}) = \operatorname{Aut}(\mathcal{M}_{15}) \cong A_5$; here A_5 is the smallest non-abelian simple group of order 60. After revisiting the AS \mathcal{M}_{15} in Section 6, the Siamese combinatorial structures of order 15 are discussed in Section 7. Though in the context of the current text this is a kind of deviation, a brief acquaintance of the reader with the Siamese combinatorial objects may shed extra light on the origins of the discovery to which the whole text is devoted.

In Section 8 a Cayley color graph over the group A_4 of order 12 is considered. In its terms an auxiliary structure Y_{12} is defined, consisting of three copies TT_i , $0 \le i \le 2$, which share a common spread $4 \circ K_3$, and the identity relation Id₁₂. Here the graphs TT_i are isomorphic copies of the truncated tetrahedron of valency 3.

In Section 9 the intransitive action (A_4, Ω_{15}) , as well as its related rank 21 CC Y_{15} are reconsidered once more. The symmetrization \tilde{Y}_{15} of rank 13 is discussed. In the next Section 10 in terms of \tilde{Y}_{15} one more color graph Pre_{15} , called the pregraph of order 15, is introduced. Its vertex set Ω_{15} is split to the continent Ω_1 of size 12 and the island Ω_2 of size 3. The colors are: the identity relations Id₁₂ and Id₃ on the continent and island, respectively, the graph K_3 on the island, the graphs $4 \circ K_3$, TT_i , $0 \le i \le 2$ on the continent, which is identified with Y_{12} . Altogether already seven colors (relations) are defined. In addition, three more relations, called bridges, denoted by Br_i , $0 \le i \le 2$, are defined. The union of these disjoint relations corresponds to the complete bipartite graph $K_{3,12}$ with the island and continent as vertex sets. In each bridge any vertex on the island has valency 4, while any vertex on the continent has valency 1. Thus the defined pregraph Pre_{15} has rank 10. All further considerations are fulfilled in the framework of this pregraph.

In Section 11 we describe switching procedures Sw_i between NJ_{15} and J_{15} . For example, in the switching Sw_0 the induced graphs on the continent and the island are not changed, nor is the bridge Br_0 , while the bridges Br_1 and Br_2 are simply transposed. The switchings Sw_1 and Sw_2 are defined similarly. It turns out that in the framework of Pre_{15} six color graphs of rank 5 are defined as mergings of colors of the pregraph. Three of these graphs are isomorphic to NJ_{15} , the other three to J_{15} . Each of the three defined switchings maps a non-proper Jordan scheme to a proper one. A sketch of a formal proof of this crucial fact is given in Section 12.

We wish to stress that the huge part of the text from Sections 4 to 12 is designed as an instructive example for a reader who is sufficiently motivated and patient. Such a reader will be able to follow how J_{15} was initially discovered, how, relying on data obtained by computer and on a redundant amount of visual aids based on these data, the initial ideas for the future general proof were formed.

The next order for which we know a proper Jordan scheme is 24. The corresponding structure J_{24} shares some common features with J_{15} . It has rank 5, three basic distance regular graphs of valency 7, each isomorphic to the classical Klein graph Kle_{24} and having a common spread of type $8 \circ K_3$. We really enjoy this structure J_{24} , and in Section 13 share our pleasure with the reader, constructing the graph Kle_{24} from scratch and repeating the proof of its uniqueness up to isomorphism, due to A. Jurišić (1995). This allows to present in Section 14 a self-contained description of J_{24} and to investigate its symmetry. As in the first part of the text, visual images play a significant role in the justifications. Nevertheless, hopefully the reader this time will be more tolerant to such mode of reasoning: fewer diagrams, and each diagram plays a concrete clearer role, which can be comprehended immediately.

Sections 15 to 24 (about 15 pages) form the main part of the current text. The style of presentation here differs essentially from the Sections 4 to 14, following the usual standards of a research paper. In Section 15 a general formulation of the model "island and continent" is described for orders n = 3(m + 1), 3|(m - 1). The starting structure is a suitable rank 6 non-commutative imprimitive AS with three thin (valency 1) relations and three thick relations of valency m, each defining an antipodal distance regular cover of the complete graph K_{m+1} . It is proved that the symmetrization of this AS \mathfrak{X}_n defines a non-proper Jordan scheme NJ_n of order n. The selection of island corresponds to the selection of a fiber, that is a connected component of the spread $(m + 1) \circ K_3$ of the AS \mathfrak{X}_n . The union of the remaining fibers forms the continent. In Section 15, relying on such a selection in \mathfrak{X}_n , a pregraph Pre_n is defined, still having ten colors. Some properties of Pre_n and its automorphism groups are formulated and justified. This allows in Section 16 to formulate and prove conditions for the existence of proper Jordan schemes of order n. In particular, Theorem 16.4 and Corollary 16.5 claim one of the central results of the current text: the existence of three combinatorially isomorphic proper Jordan schemes of rank 5 and order n.

Now in Section 17 an infinite series of non-commutative rank 6 AS's of order n and related proper Jordan schemes of rank 5 and order n are constructed. Here, n = 3(q + 1), where $q \equiv 1$ mod 3 is a prime power. The rank 6 AS \mathfrak{X}_n appears as the centralizer algebra of a suitable imprimitive action of PSL(2,q). The corresponding results are Theorem 17.6 and Corollary 17.7. The cases q = 4, 7 lead to the proper JS's J_{15} and J_{24} , respectively. A few next values of n are also mentioned.

Section 18 deals with the further generalization of already formulated and rigorously proved results for proper rank 5 JS's. This time we start from a rank 2*l* non-commutative AS of order n = l(m + 1), with *l* thin and *l* thick relations, the latter of valency *m*. A suitable multiplication table for such AS \mathcal{M}_n is presented. A more general mode of switching is defined. A more general theoretical result is formulated: still proper Jordan schemes of order *n* do appear. All details are postponed to [KMRa]. Relying on this generalization, in Section 19 a list of proper Jordan schemes of order *n* is given, where *n* varies from 63 to 748. As a rule, the automorphism group of such a scheme J_n is isomorphic to AGL(1,m) of order m(m-1). Note that $A_4 \cong AGL(1,4)$, while $Aut(J_{24})$ has order 42.

In fact, Section 19 starts from the consideration of Siamese color graphs of order 40. In this framework two proper Jordan AS's of rank 7 and order 40 are constructed, both with valencies 1, 1, 2, 9, 9, 9, 9.

In Section 20 a prolific construction for proper rank 5 Jordan schemes of order $n = \binom{3^d+1}{2}$, $d \in \mathbb{N}$, is outlined. The construction is based on a particular case of the classical strongly regular graphs (SRG's), due to W.D. Wallis and D. Fon-Der-Flaass (a WFDF-graph, for short). Three basic graphs here are primitive SRG's of the same valency $k = 3^{d-1} \cdot \frac{3^d-1}{2}$ and with $\lambda = \mu = \binom{3^{d-1}}{2}$. Again, a more detailed consideration, including accurate proofs, is postponed to [KMRa]. Section 21 deals with the smallest case d = 1, which corresponds to the symmetrization of the centralizer algebra of the regular action of the smallest non-abelian group (of order 6). The appearing non-proper JS of order 6 was known already to B.V. Shah (1959). We provide four isomorphic models of this almost trivial structure NJ_6 .

In Section 22 the first non-trivial case d = 2, leading to schemes of order 45, is treated, mainly with the aid of a computer. Here the theoretical results from Section 20 serve just as a motivation of research. In fact, we rely on the full catalogue of SRG's with the parameters (45, 12, 3, 3), due to Ted Spence. Up to isomomorphism, there are 78 such SRG's. Some natural conditions are considered for these SRG's to appear as basic graphs of a JS of rank 5.

Three graphs, together with the required spread $5 \circ K_9$ in their complements, passed a formulated test, which was checked with the aid of a computer. Though computations were not finished, at least 340 Jordan schemes of rank 5 (up to isomorphism) of order 45 were enumerated this way. Striking news are that all of them are proper JS's.

Section 23 reports on the computer-aided enumeration of Jordan schemes of small orders n. At this stage the developed computer programs are not sophisticated. An almost naive, brute force version was tested for orders n = 8, 9, 10. The cases n = 11, 13 (where n is a prime) were covered, using some additional simple theoretical arguments. Finally, the cases n = 12, 14 required more efforts; here computations still are not finished. The current result is that there is no proper scheme of order $n, n \in [1, 11] \cup \{13\}$. Our wild guess is that there are no proper schemes of orders 12 and 14 neither; this is subject to rigorous confirmation in the future.

The final Sections 24-26 (about 15 pages) are very specific even for the selected genre of the entire text. Diverse miscellanea are postponed from the main body of the paper to Section 24. Among other discussed topics here the reader faces issues such as:

- computational aspects of diverse groups associated to color graphs;
- difference in formats used in GAP and COCO;
- remarkable properties of some actions of A_5 as well as extra beauties of the Klein graph Kle_{24} ;
- the crucial role of Hoffman colorings of the graphs under consideration;
- delicate issues in the accepted terminology and notation in AGT.

Section 25 presents a short historical survey, which is literally split into a few subsections. In Subsection 25.1 the authors' acquaintance and accumulated vision of the history of Jordan algebras is reflected. We think this might be of help for all experts in AGT. Subsection 25.2, devoted to CCs and WL-stabilization, is oriented mainly to the experts in algebra and Jordan algebras, in particular those who may be challenged to enter to AGT. Subsection 25.3 touches Siamese combinatorial objects and Tatra AS's. Though both these concepts remain in a relative shadow in the current text, familiarity with them reveals the origins of the introduced discovery, which are pretty clear to the authors, while they were not so visible to the reader. Finally, Subsection 25.4 is briefly summing up the significant stages in the reported project: from many years of implicit preparation to the last half year brain-storming explicit attack.

The concluding discussion in Section 26 is quite informal, touching a lot of issues related to many facets in the text, from its style and genre to open questions. Probably, it is a good idea for any reader to look first through the sections 1 and 26, postponing the decision how to digest the entire text.

A few more remarks: We frequently use abbreviations. Usually they are evidently introduced at the first occurence, like AGT; a few times they are clear in the considered context.

The reader is already able to understand unusual features of the created text. This is neither a regular paper nor a small book. Probably closer to an extended preprint. We prefer to attribute to this genre the word "essay" At this stage the text will be posted on arXiv, hopefully a couple of updates will be created, depending on many factors.

Last but not least in the attempts to accurately attribute the style of the created essay is reference to the concept of abductive reasoning. Indeed, we start from the construction of a lucky set of pioneering examples. After that we seek for the most simple and likely explanations of the detected nice mathematical creations. At the beginning, that is in the current essay, too accurate and rigorous argumentation is regarded, as a rule, a bit annoying and not always appropriate.

Of course, finally, being mathematicians, we switch to the normal style of reasonings, to be presented in [KMRa].

One may regard George Pólya among the creators of such an approach in mathematics. Our interpretation of abduction seems to be a bit less accepted in mathematics and closer to diverse branches of natural sciences.

We finish this Section 1 with a kind of informal disclaimer. The roles, distribution of activities, vision of the desired structure of the text, attention to its diverse parts, are pretty different between the members of our trio. In principle, it was possible to write a kind of table, showing somehow the inputs of the authors to each of the sections. It seems that both the preparation and the consumption of the obtained matrix would be annoying to everyone involved.

This is why we finally claim that the entire trio feels collective involvement for the major part of the created text in spite of the fact of evident distinctions in the authors inputs and attention to its diverse parts.

Disclaimer of the second author: Much of the material of this essay was prepared by my coauthors. My participation in the text writing was focused on the Sections 3.2, 12, 16, 18 and 20.

2 Preliminaries from AGT and computer algebra

It is assumed that the major part of the expected audience of the current text is familiar with the background concepts from AGT. Nevertheless, in order to make the preprint reasonably selfcontained, below a brief outline of the most significant notions is provided. Many texts, which were written at different times in diverse styles, might be quite helpful. Here is a small sample: [Bai04], [BI84], [Cam99], [KG15], [KPR⁺10], [KRW09]. A number of other significant texts will be mentioned later on in an ad hoc manner.

Our initial concept is a finite graph Γ with the vertex set Ω of cardinality $|\Omega| = n$. Sometimes for a concrete value of n the set will be denoted as Ω_n to stress which specific set is currently considered. The number n is usually called the order of Γ . A directed graph $\Gamma = (\Omega, R)$ is a pair consisting of the vertex set Ω and the arc set $R \subseteq \Omega^2$, where $\Omega^2 = \{(x, y) \mid x, y \in \Omega\}$.

An undirected graph $\Gamma = (\Omega, E)$ consists of the vertex set Ω and the edge set $E \subseteq {\Omega \\ 2}$, here ${\Omega \\ 2} = \{\{x, y\} \mid x, y \in \Omega, x \neq y\}$. An arc (x, x) of a directed graph Γ is called a *loop*. In case when Γ does not contain loops it is sometimes convenient to identify $\Gamma = (\Omega, R \cup R^T)$ with the undirected graph $\tilde{\Gamma} = (\Omega, E)$, where $E = \{\{x, y\} \mid (x, y) \in R\}$ for $\Gamma = (\Omega, R)$. The graph $\tilde{\Gamma}$ is usually called the symmetrization of $\Gamma = (\Omega, R)$.

We also consider a full color graph $\Gamma = (\Omega, \mathcal{R})$, where $\mathcal{R} = \{R_0, R_1, \ldots, R_d\}$ is a partition of the set Ω^2 . Then the number d+1 of different binary relations $R_i, 0 \leq i \leq d$, is called the rank of Γ . Frequently the rank of a color graph will be denoted by r. Each graph $\Gamma_i = (\Omega, R_i), 0 \leq i \leq d$, will be called a unicolor graph of the considered color graph Γ . To each directed graph $\Gamma = (\Omega, R)$ we associate its *adjacency matrix* $A(\Gamma)$ of order *n*. It is defined as follows: $A(\Gamma) = (a_{ij})_{1 \leq i,j \leq n}$, where

$$a_{ij} = \begin{cases} 0 & \text{if } (i,j) \notin R\\ 1 & \text{if } (i,j) \in R. \end{cases}$$

For a color graph $\Gamma = (\Omega, \mathcal{R})$, defined as above, we may also consider its adjacency matrix

$$A(\Gamma) = \sum_{i=0}^{d} i A(\Gamma_i),$$

where $\Gamma_i = (\Omega, R_i)$ is a unicolor graph of $\Gamma, 0 \leq i \leq d$.

In many situations, when this does not imply any misunderstandings, it might be convenient to identify the graph Γ , its arc set R, and its adjacency matrix $A(\Gamma)$, freely switching between these three parallel languages.

A coherent configuration (CC) $\mathfrak{X} = (\Omega, \mathcal{R})$ is a color graph of rank r with the set $\mathcal{R} = \{R_0, R_1, \ldots, R_{r-1}\}$ of colors (relations) which satisfies the following extra conditions:

CC1 There exists a subset I_0 of the set $I = \{0, ..., r-1\}$ of indices of colors, such that $\bigcup_{i \in I_0} R_i = Id_n$, here $Id_n = \{(x, x) \mid x \in \Omega\}$ is the *identity relation* on the *n*-element set Ω ;

CC2 For each $i \in I$ there exists $i' \in I$ such that $R_{i'} = R_i^T$, where $R_i^T = \{(y, x) \mid (x, y) \in R_i\}$;

 ${\bf CC3}\,$ There exists a set of constant numbers $p_{ij}^k,\,i,j,k\in I,$ such that

$$|\{z \in \Omega \mid (x, z) \in R_i \land (z, y) \in R_j\}| = p_{ij}^k$$

provided that $(x, y) \in R_k$.

The numbers p_{ij}^k are usually called *intersection numbers* (or *structure constants*) of the CC $\mathfrak{X} = (\Omega, \mathcal{R})$.

To each CC $\mathfrak{X} = (\Omega, \mathcal{R})$ we associate an algebra W over the field \mathbb{R} or \mathbb{C} which has a standard basis consisting of the matrices $A_i = A(\Gamma_i), i \in I$, denoted by $W = \langle A_0, \ldots, A_{r-1} \rangle$. The elements of W are all linear combinations of the basic matrices of \mathfrak{X} . The definitions of a CC and its corresponding coherent algebra W (of order n) imply that each coherent algebra W contains the identity matrix $\mathbb{I} = \mathbb{I}_n$ of order n, the matrix \mathbb{J}_n with all entries equal to 1. A coherent algebra W is also closed with respect to transposition of matrices. Besides the usual multiplication, the algebra W is also closed with respect to *Schur-Hadamard* (SH) product of matrices, that is, entrywise multiplication.

The algebra W defined above, relying on a given CC \mathfrak{X} , is called a *coherent algebra*. Clearly, a coherent algebra can be defined axiomatically, thus CCs and coherent algebras are equivalent concepts.

Given an arbitrary CC $\mathfrak{X} = (\Omega, \mathcal{R})$, the identity relation Id_n appears as a union of identity relations on disjoint subsets of Ω , which uniquely define a partition of Ω . These subsets are called *fibers* of \mathfrak{X} .

A CC with one fiber is called an association scheme (AS) or a homogeneous CC. A coherent algebra corresponding to an AS is called its *adjacency algebra*. An AS $\mathfrak{X} = (\Omega, \mathcal{R})$ is called *symmetric* if all its basic relations are symmetric. The adjacency algebra of a symmetric AS is usually called its *Bose-Mesner algebra* (BM-algebra). Each symmetric AS has a commutative adjacency algebra, however, there are some classes of non-symmetric ASs which also have commutative adjacency algebras.

A classical result by Higman [Hig75] guarantees that each AS of rank at most 5 is commutative. In the case of ASs usually the labelling of basic relations starts from $R_0 = \text{Id}_n$.

One of the main sources of CCs comes from permutation groups. Let (G, Ω) be a *permutation* group acting on the finite set Ω , that is, G is a subgroup of the symmetric group $S_n = S(\Omega)$, consisting of all permutations of the set Ω . Following H. Wielandt, let us define the set $2 - orb(G, \Omega) = \{R_i \mid i \in I\}$. By definition, $2 - orb(G, \Omega)$ is the partition of the cartesian square Ω^2 into 2-orbits of (G, Ω) . Each 2-orbit R_i appears as $\{(x, y)^g \mid g \in G\}$ for a suitable pair $(x, y) \in \Omega^2$. Here for $g \in G$, $(x, y)^g = (x^g, y^g)$, where x^g is the *image* of $x \in \Omega$ under the action of $g \in G$. The 2-orbits of the kind $\{(x, x)^g \mid g \in G\}$ are called *reflexive* 2-orbits, all others are *non-reflexive* 2-orbits. The cardinality r = |I| of the set of 2-orbits of (G, Ω) is called the *rank* of (G, Ω) .

For a transitive permutation group, which has exactly one reflexive 2-orbit, the rank coincides with the number of orbits of the point stabilizer $G_x = \{g \in G \mid x^g = x\}$ where $x \in \Omega$ is an arbitrary point. In such a case the 2-orbits of (G, Ω) are frequently called its *orbitals*.

It is easy to check that the pair $(\Omega, 2 - orb(G, \Omega))$ forms a CC. Each such CC is called *Schurian* CC, otherwise it is called *non-Schurian*. According to [KZA17] all CCs of order $n \leq 13$ are Schurian, while there exists an example of a non-Schurian CC of order 14. Similar wording is used for the particular case of ASs.

The introduced concepts can be expressed in the parallel language of matrices. Recall that to an arbitrary permutation $g \in S_n$ we may associate a *permutation matrix* P = P(g) of order n, with rows and columns labeled by elements of Ω . Here for $(\alpha, \beta) \in \Omega^2$, the entry $P_{\alpha,\beta}$ is defined as

$$P_{\alpha,\beta} = \begin{cases} 1 & \text{if } \beta = \alpha^g \\ 0 & \text{otherwise.} \end{cases}$$

Clearly, each permutation matrix is a (0,1)-matrix containing exactly one entry equal to 1 in each row and each column.

Now we may define the *centralizer algebra*

$$\mathfrak{V}(G,\Omega) = \{ A \in M_n(F) \mid AP(g) = P(g)A, \forall g \in G \},\$$

where F is the field under consideration, usually \mathbb{R} or \mathbb{C} , and $M_n(F)$ is the algebra of all square matrices of order n over F.

It is easy to check that the defined set $\mathfrak{V}(G,\Omega)$ of all square matrices of order n which are commuting with all permutation matrices P(g), $g \in G$, is indeed an algebra. Moreover, such an algebra has a *standard basis* consisting of the adjacency matrices $A(\Gamma_i)$, $\Gamma_i = (\Omega, R_i)$ of the basic graphs Γ_i , defined by the 2-orbits R_i , $i \in I$, of (G,Ω) . Thus, the CC defined by 2-orbits of (G,Ω) and the centralizer algebra $\mathfrak{V}(G,\Omega)$ are equivalent concepts. Therefore we can speak of Schurian coherent algebras, that is, coherent algebras corresponding to Schurian coherent configurations, in other words, centralizer algebras of suitable permutation groups.

Because each CC $\mathfrak{X} = (\Omega, \mathcal{R})$ is a particular case of a color graph, we may consider its symmetrization $\tilde{\mathfrak{X}}$. As we will see later on, the symmetrization of CC is not obligatorily a CC.

The concept of a coherent algebra W can be introduced as a non-empty set of square matrices of order n (over a field, say \mathbb{R}) which is closed with respect to a few operations of arity 0, 1, and 2. This implies that for an arbitrary non-empty set X of matrices there exists the unique *smallest* coherent algebra W = WL(X) which contains all matrices from X. This coherent algebra WL(X)is nowadays called the *coherent closure* of X or the *Weisfeiler-Leman closure* (briefly WL-closure) of X. There exists an efficient (polynomial time) algorithm for the computation of WL(X) from X, which goes back to [WL68]. There is a number of texts where algorithmic aspects of this procedure, as well as its complexity, are discussed, see e.g., [KRRT99], [BCKP]. We note also that a reasonable historical survey of related activities appears in [FKM94].

The introduced concept of WL-closure allows, in particular, to provide clear and compact definitions of a few main classes of structures in AGT. First, we will call a unicolor graph Γ coherent if it is not "ruined" by WL-stabilization; in other words if Γ is a basic graph of $WL(\Gamma)$.

A regular connected graph Γ of diameter d is called a *distance regular graph* (DRG) if the rank of $WL(\Gamma)$ is equal to d + 1. A DRG of diameter 2 is called *strongly regular* (SRG). Usually to a DRG Γ a full or short set of parameters is associated, which is called the *intersection array* of Γ . The advantage of the intersection array is, in particular, that the 3-dimensional tensor of structure constants of $WL(\Gamma)$ can be calculated relying on the intersection array (which may be described with the aid of a special diagram), see [BCN89] for details. For an SRG Γ we consider its short *parameter set* in a notation which goes back to R.C. Bose [Bos63]. This is (n, k, λ, μ) , where $n = |\Omega|$ is the order of Γ , k its valency, λ and μ are the valencies of arbitrary edges and non-edges, respectively.

A DRG Γ is *primitive* if all non-reflexive basic graphs of $WL(\Gamma)$ are connected, otherwise, Γ is imprimitive. Note that there is a tradition that for the connected imprimitive SRG Γ its complement $\overline{\Gamma}$ is also regarded as an SRG. Clearly such an SRG $\overline{\Gamma}$ has the form $t \circ K_m$, $n = t \cdot m$, where $t \circ K_m$ denotes the disjoint union of t copies of the complete graph K_m with m vertices.

As was mentioned in Section 1, the current preprint heavily depends on the use of a few computer packages.

The oldest one of them is COCO (COherent COnfigurations); it was created in 1990-91 by Igor Faradžev with algorithmic and logistical support of M.K. The main programs are written in C, while a few ones even in assembler. Its definite advantage is very simple behavior of a user: just "pushing buttons". Unfortunately, due to the collapse of the USSR, the full version of COCO, as it was "dreamed" by the authors, never was created. The main programs, appearing in COCO, are discussed with enough details in [FKM94], though the name COCO does not appear there. Formally, the package was announced in [FK91], a short discussion appears in [KPR⁺10]. Note that the source files of COCO can be downloaded from the homepage [Bro] of A. Brouwer.

For a long while a few younger colleagues of M.K. have been thinking of the creation of a modern version of COCO, denoted by COCO II. There is a common understanding that such a version should be finally regarded as a computer package associated with the computer algebra system GAP, see [GAP15], and then will also rely on standard tools in GAP, related to processing of graphs [Soi], and B. McKay's classical program nauty [McK].

The ideology of the future COCO II is also briefly mentioned in [KPR⁺10]. It seems that the current version COCO IIR, created by S.R., is closer to the one which may be exploited by other users. It is a pity, however, still the project COCO IIR is not finished. One of the reasons is the absence of a permanent employment of S.R., see the end of the paper for more comments.

In this context we have to mention a few groups which will be frequently considered in the current text.

First, for a color graph $\mathfrak{X} = (\Omega, \mathcal{R}), \mathcal{R} = \{R_i \mid i \in I\}$, the automorphism group $\operatorname{Aut}(\mathfrak{X}) = \bigcap_{i \in I} \operatorname{Aut}(\Gamma_i)$ is defined, where $\operatorname{Aut}(\Gamma_i) = \{g \in S(\Omega) \mid R_i^g = R_i\}, \Gamma_i = (\Omega, R_i)$. The color group is defined as $\operatorname{CAut}(\mathfrak{X}) = \{g \in S(\Omega) \mid \mathcal{R}^g = \mathcal{R}\}$. Here $\mathcal{R}^g = \mathcal{R}$ means that the permutation $g \in S(\Omega)$ preserves the set of relations \mathcal{R} , that is for each $i \in I$ the image $R_i^g = R_j$ for a suitable $j \in I$. Clearly, $\operatorname{Aut}(\mathfrak{X}) \trianglelefteq \operatorname{CAut}(\mathfrak{X})$.

Finally for an algebra \mathfrak{X} (coherent or Jordan) with the tensor of structure constants p_{ij}^k we also consider the group of algebraic automorphisms $AAut(\mathfrak{X})$ which acts on the set I of indices of basic elements of \mathfrak{X} , aka basic graphs/relations of the corresponding relational configuration. Here,

$$AAut(\mathfrak{X}) = \{ f \in S(I) \mid p_{i^{f}j^{f}}^{k^{J}} = p_{ij}^{k}, i, j, k \in I \}.$$

It is easy to understand that the quotient group $\operatorname{CAut}(\mathfrak{X})/\operatorname{Aut}(\mathfrak{X})$ can be embedded as a subgroup of $\operatorname{AAut}(\mathfrak{X})$. If $\operatorname{AAut}(\mathfrak{X})$ also contains elements which do not appear via such an embedding, then they are called *proper algebraic automorphisms*.

Note that COCO contains a program for the computation of $Aut(\mathfrak{X})$. It works surprisingly efficiently for primitive CCs. Unfortunately, programs for the calculation of $CAut(\mathfrak{X})$ and $AAut(\mathfrak{X})$ were not created.

To help the reader to get a very simple idea of computer-aided activities and further manipulation with the obtained data, we provide below a simple example. Some results, fulfilled in COCO, intentionally are described in a manner which should be more comfortable for the reader.

Example 2.1. • We start from the dihedral group $D_5 = \langle g_1, g_2 \rangle$, where $g_1 = (0, 1, 2, 3, 4)$, $g_2 = (1, 4)(2, 3)$.

• Using the command *ind* of COCO, we obtain an intransitive group (G, Ω) of degree 10. As an abstract group, $G \cong D_5$. Here $G = \langle \tilde{g}_1, \tilde{g}_2 \rangle$, where $\tilde{g}_1 = (0, 1, 2, 3, 4)(5, 6, 7, 8, 9)$, $\tilde{g}_2 = (1, 4)(2, 3)(6, 9)(7, 8), \Omega = [0, 9]$, that is the set of integers from 0 to 9. • Now with the aid of the command *cgr* of COCO we describe all 2-orbits of (G, Ω) . It turns out that $|2 - orb(G, \Omega)| = 12$; the information about the representatives of this set looks as follows:

| $\mathbf{R}_{\mathbf{i}}$ | $(x,\!y)\!\in R_i$ | $\operatorname{val}(R_i)$ |
|---------------------------|--------------------|---------------------------|
| R_0 | (0,0) | 1 |
| \mathbf{R}_1 | (0,1) | 2 |
| \mathbf{R}_2 | (0,2) | 2 |
| R_3 | (0,5) | 1 |
| \mathbf{R}_4 | $(0,\!6)$ | 2 |
| R_5 | (0,7) | 2 |
| R_6 | (5,0) | 1 |
| R_7 | (5,1) | 2 |
| R_8 | (5,2) | 2 |
| R_9 | (5,5) | 1 |
| R_{10} | (5,6) | 2 |
| R_{11} | (5,7) | 2 |

Here R_0, R_9 are reflexive 2-orbits, the pairs (R_3, R_6) , (R_4, R_7) , (R_5, R_8) provide antisymmetric 2-orbits, all other 2-orbits are symmetric.

• In principle, COCO does not provide in the standard command sequence the lists of all 2-orbits, though this job can be obtained via a sequence of extra inducings. For the reader's convenience we provide lists of some of 2-orbits, as follows:

$$\begin{split} R_1 &= \{\{0,1\},\{0,4\},\{1,2\},\{2,3\},\{3,4\}\},\\ R_2 &= \{\{0,2\},\{0,3\},\{1,3\},\{1,4\},\{2,4\}\},\\ R_3 &= \{(0,5),(1,6),(2,7),(3,8),(4,9)\},\\ R_4 &= \{(0,6),(0,9),(1,5),(1,7),(2,6),(2,8),(3,7),(3,9),(4,5),(4,8)\},\\ R_{10} &= \{\{5,6\},\{5,9\},\{6,7\},\{7,8\},\{8,9\}\}. \end{split}$$

- On the next step we are using the command *inm*, which provides the intersection numbers of the rank 12 CC $W = (\Omega, 2 orb(G, \Omega))$. Typically, the user does not need to work directly with this tensor; it is processed by COCO automatically.
- Now we are interested in all coherent *proper* subalgebras \mathfrak{X}_i of the coherent algebra defined by W. Here proper means that the rank of \mathfrak{X} is smaller than the rank of W and larger than 2.

Recall that in the language of CCs, coherent subalgebras correspond to *mergings* (or fusions) of W.

In fact, COCO is able to determine only those mergings which are ASs. There are also options to find only symmetric or primitive mergings, as well as some combinations of such properties.

Such a job is fulfilled with the aid of the command *sub*, the input for which is the output of *inm*. The obtained mergings are ordered according to their rank. Each merging is described as a partition of the set of indices $i \in I$ of basic relations R_i . In our cases, I = [0, 11].

Thus COCO returns the following ten proper mergings:

$$\begin{split} &- \text{m1} = \{\{0,9\},\{5,8\},\{2,10\},\{1,11\},\{3,7\},\{6,4\}\}, \text{r=6}, \\ &- \text{m2} = \{\{0,9\},\{5,8\},\{2,11\},\{3,6\},\{4,7\},\{1,10\}\}, \text{r=6}, \\ &- \text{m3} = \{\{0,9\},\{5,8\},\{2,3,6,11\},\{4,7,1,10\}\}, \text{r=4}, \end{split}$$

$$\begin{split} &-\mathrm{m4} = \{\{0,9\},\{5,8\},\{2,1,10,11\},\{3,6,4,7\}\}, \mathrm{r=4}, \\ &-\mathrm{m5} = \{\{0,9\},\{5,8,3,6,4,7\},\{2,10\},\{1,11\}\}, \mathrm{r=4}, \\ &-\mathrm{m6} = \{\{0,9\},\{5,8,3,6,7\},\{2,11\},\{1,10\}\}, \mathrm{r=4}, \\ &-\mathrm{m7} = \{\{0,9\},\{5,8,3,6,4,7\},\{2,1,10,11\}\}, \mathrm{r=3}, \\ &-\mathrm{m8} = \{\{0,9\},\{5,8\},\{2,3,6,4,7,1,10,11\}\}, \mathrm{r=3}, \\ &-\mathrm{m9} = \{\{0,9\},\{5,8,2,10\},\{3,6,4,7,11,11\}\}, \mathrm{r=3}, \\ &-\mathrm{m10} = \{\{0,9\},\{5,8,1,11\},\{2,3,6,4,7,10\}\}, \mathrm{r=3}. \end{split}$$

Denote by \mathfrak{X}_i the AS which appears as merging of W defined by the partition mi of the set I, $1 \leq i \leq 10$. COCO informs us that all mergings, besides \mathfrak{X}_1 , are symmetric and that the rank 3 mergings \mathfrak{X}_7 and \mathfrak{X}_{10} are the only two primitive mergings, which are generated by an SRG with the parameters (10, 3, 0, 1).

• On the last step COCO returns the order and rank of the automorphism groups $G_i = \operatorname{Aut}(\mathfrak{X}_i)$. Comparing the ranks of the groups G_i with the ranks of the ASs \mathfrak{X}_i , we conclude that all obtained mergings are Schurian.

The orders of the groups obtained by the command *aut* (including the 2-closure of the starting group G denoted by $G^{(2)}$, that is $G^{(2)} = \operatorname{Aut}(W)$), are 10, 20, 20, 240, 320, 200, 200, 120, 28800, 3840, 120.

• At this stage COCO finishes its job. Additional information discussed below was obtained with the aid of COCOIIR.

First, we obtain that CAut(W) has order 40, while AAut(W) has order 4 and is isomorphic to the elementary abelian group E_4 . Analysing additional generators of CAut(W) versus G, it is easy to understand that they have a very natural explanation: $g_3 = (0,5)(1,6)(2,7)(3,8)(4,9)$ transposes two isomorphic fibers of W, while $g_4 = (1,2,4,3)(6,7,9,8)$ together with the induced "natural" cycle \tilde{g}_1 generates the group AGL(1,5) of order 20.

• On the next step we obtain that 10 mergings of W split with respect to CAut(W) into 9 orbits. Namely, we have the non-trivial orbits $\{\mathfrak{X}_7, \mathfrak{X}_{10}\}$, while all other mergings lie in orbits of length 1.

In principle one may get, using COCOIIR, which of the mergings are isomorphic and which are algebraically isomorphic, though not combinatorially isomorphic. In the considered quite simple example the latter options are not relevant.

• The next stage is the explanation (interpretation) of the obtained computer-aided results, see the end of the text for a discussion of these issues.

Currently this step is fulfilled without essential use of a computer. A crucial possible automatical procedure would rely on the analysis of the Hasse diagram of all obtained mergings. Then we will need for each considered merging \mathfrak{X}_i to detect a suitable graph Δ_i , such that $\mathfrak{X}_i = WL(\Delta_i)$. Ideally, Δ_i might be a basic graph, or a union of a "few" basic graphs, or (not full) color graph with a few colors.

In this example the results were obtained in a reasonably human-friendly creative manner. They are presented below with the aid of diagrams. Hopefully, the reader will agree that these diagrams add a bit to the declared flavour of essay.

• Thus below for each merging \mathfrak{X}_i its WL-generator is presented and sometimes discussed.

Consideration of the diagrams immediately implies the description of the groups $G_i = \operatorname{Aut}(\mathfrak{X}_i)$. Indeed, we obtain that $G_2 = D_{10}$, $G_3 = S_2 \times S_5$, $G_4 = D_5 \wr S_2$, $G_5 = G_6 \cong S_2 \wr D_5$, $G_7 \cong G_{10} \cong S_5$. $G_8 \cong S_2 \wr S_5$, $G_9 = S_5 \wr S_2$,

Note that here $K \times L$ is the direct product of permutation groups (K, Ω_1) and (L, Ω_2) , while $K \wr L$ is the wreath product of the corresponding groups. (We use the so-called "orthodox" notation for the wreath product, due to L.A. Kalužnin, cf [FKM94].)

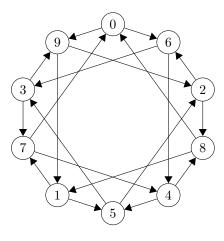


Figure 1: Δ_1

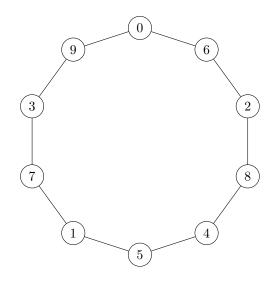


Figure 2: Δ_2

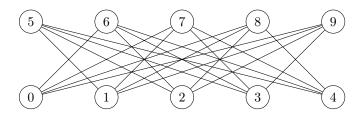


Figure 3: Δ_3

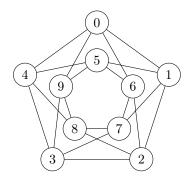


Figure 4: Δ_4

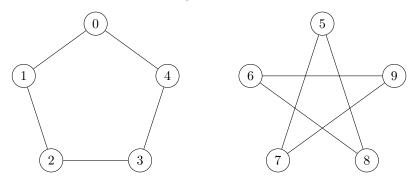


Figure 5: Δ_5

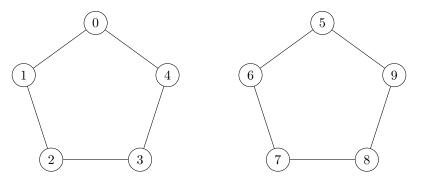


Figure 6: Δ_6

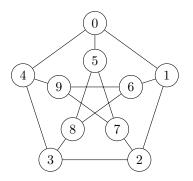
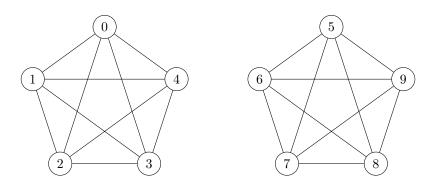


Figure 7: Δ_7





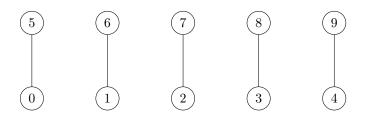


Figure 9: Δ_9

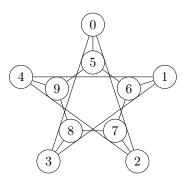


Figure 10: Δ_{10}

• It remains to pay special attention to the merging \mathfrak{X}_1 and its group G_1 , which are less evident and thus are of reasonable independent interest.

Recall that, according to the online catalog [MH] of small ASs, the smallest order of a noncommutative AS, which is not *thin*, is 10. Recall that a thin AS is coming as a set of 2-orbits of a suitable regular permutation group.

It turns out that \mathfrak{X}_1 is exactly this AS. It is Schurian and it appears from the induced action of the group $AGL(1,5) = \langle g_1, g_3 \rangle$, where $g_3 = (1,2,4,3)$, on the set $\binom{[0,4]}{2}$ of 2-element subsets of [0,4]. Because AGL(1,5) acts 2-transitively, this induced action G_1 is transitive.

To adjust to the currently used labelling, we need to establish a bijection between the sets [0,9] and ${[0,4] \choose 2}$. In presentation below it remains behind the scenes. We simply list below the diagrams of the non-reflexive basic graphs Γ_i of \mathfrak{X}_1 .

The non-reflexive basic graphs of \mathfrak{X}_1 are: $\Delta_1, \Delta_1^T, \Delta_5, \Delta_5^2, \Delta_9$.

We observe that \mathfrak{X}_1 is not symmetric, thus indeed it can be, in principle, non-commutative.

To observe that \mathfrak{X}_1 is in fact non-commutative, let us trace paths of length 2 from vertex 0 via Δ_1 and then Δ_9 : We can reach 1 and 4. Now we walk from 0 first via Δ_9 and then via Δ_1 : We reach 2 and 3. This observation is enough to confirm non-commutativity.

Remark 2.1. The reader is welcome to compare nice and more ugly diagrams Δ_7 and Δ_{10} of the Petersen graph. With more attention this situation is discussed in [Sta18], see also at the end of our essay.

3 Coherent Jordan configurations: Basic definitions and simple facts

As in the case of CC's the starting definitions are formulated in parallel in terms of relations and matrices. The reader is expected to be ready to easily switch from one language to another and vice versa without any difficulties, adjusting to such slightly loose mode of behaviour.

Let us start from the consideration of the concept of a *Jordan algebra* as it is usually considered on an abstract level. This is a vector space over the field F of characteristic zero, with a bilinear operation * which satisfies two requirements:

$$A * B = B * A \tag{JA1}$$

$$(A * B) * (A * A) = A * (B * (A * A)).$$
(JA2)

In other words we keep commutativity of the multiplication, however we relax the traditional axiom of associativity, which may or may not be fulfilled for concrete classes of Jordan algebras.

As a rule in this text, F is assumed to be \mathbb{C} or \mathbb{R} .

The origins of this concept go back to the physicist Pascual Jordan, see Section 25 for a brief historical review and some significant references.

3.1 Jordan matrix algebra with a fixed basis

Let J be a vector subspace of dimension r of the vector space $M_n(F)$ of square matrices of order nover the field F of characteristic zero. We require that J have a special basis $\{A_0, A_1, \ldots, A_{r-1}\}$ consisting of symmetric (0, 1)-matrices. We require that the identity matrix \mathbb{I}_n belong to J, and that $\sum_{i=0}^{r-1} A_i = \mathbb{J}_n$, where \mathbb{J}_n is the square matrix of order n all of whose entries are equal to 1.

Clearly, all matrices in J are symmetric. Finally we require that J will be closed with respect to the *Jordan product* A * B of matrices A and B defined as follows:

$$A * B = \frac{1}{2}(A \cdot B + B \cdot A).$$

(Of course, for commuting matrices A and B the usual product $A \cdot B$ and the Jordan product A * B coincide.)

Proposition 3.1. The defined operation of Jordan multiplication A * B of matrices A and B satisfies the axioms (JA1) and (JA2).

Proof. Trivial inspection.

Definition 3.2. A vector subspace J together with a special basis $\{A_0, \ldots, A_{r-1}\}$ which is closed with respect to the introduced operation of Jordan multiplication of matrices is called a *(matrix)* Jordan algebra of order n and rank r.

In analogy to coherent algebras we define the following

Definition 3.3. A coherent Jordan algebra is a Jordan algebra consisting of symmetric matrices of order n which is closed under Schur-Hadamard multiplication and which contains the identity matrix \mathbb{I}_n and the all-one matrix \mathbb{J}_n .

Example 3.1. Each Bose-Mesner algebra of order n is a coherent Jordan algebra.

As in the previous section for the CCs and ASs considered there, we may translate the concept of a coherent Jordan algebra to the parallel language of binary relations over the set $\Omega = \Omega_n$ of cardinality *n*. Then our requirements start from the consideration of a pair $(\Omega, \{R_0, \ldots, R_{r-1}\})$, where $\{R_0, \ldots, R_{r-1}\}$ provides a partition of the set Ω^2 into a set of binary relations over Ω . Then we talk of *basic relations* R_i instead of *basic matrices* A_i .

The general relational structure which corresponds to a coherent Jordan algebra J may be called a *coherent Jordan configuration* (CJC or JC, for short) of order n and rank r, or, following the terminology of D.G. Higman for the case of CC's, a coherent Jordan *rainbow* (see extra discussion at the end of the paper). At this stage we prefer the term CJC.

The definitions for CJC's presented above provide the most general background for the considerations which, in principle, are possible in the current text. They will be briefly discussed in the forthcoming paper [KMRa].

From this moment we however are restricting our attention to the particular case when all basic relations R_i (and hence the corresponding basic matrices A_i) are symmetric. Once more, this assumption is now fulfilled till the very end of the current text.

A very particular case of CJC, like for CC's previously, corresponds to the case when $A_0 = \mathbb{I}_n$ is one of the basic matrices of the Jordan algebra J. In other words, the identity relation Id on Ω is equal to the basic relation R_0 . In this case we will talk of a *homogeneous* coherent Jordan algebra, or a *coherent Jordan scheme* in the parallel relational language. (We can also talk of a Jordan scheme (JS) if the extra feature "coherent" is clear from the context.)

In what follows we will mainly consider Jordan schemes, though at this general section both concepts of CJC and JS are equally significant.

Note that the existence of a CJC implies the existence of its tensor of *structure constants*, aka *intersection numbers*, which this time are introduced in terms of Jordan multiplication instead of the usual multiplication of matrices.

Assume that W is a non-symmetric CC, in particular, a non-symmetric AS. For each antisymmetric basic matrix A_i let us denote $\tilde{A}_i = A_i + A_i^T$. Then we can consider the symmetrization \tilde{W} . Its basic matrices are the matrices \tilde{A}_i instead of the antisymmetric basic matrices, while symmetric basic matrices remain unchanged.

In particular, the symmetrization of a BM-algebra coincides with itself. It is an easy exercise to prove the following claim:

Proposition 3.4. The symmetrization \tilde{W} of an arbitrary CC W is a Jordan configuration.

In what follows we will call the symmetrization of any CC a *non-proper* CJC. A *proper* CJC is one that cannot be obtained by symmetrization. Similar definitions clearly work for a particular case of CJCs, that is, for Jordan schemes.

As was claimed in Section 1, the main goal of this text is to present first examples of proper Jordan schemes.

3.2 Jordan schemes of small rank

The theory of general Jordan algebras is developed reasonably well. We refer for a number of classical initial facts to texts such as [Mal86] and [See72]. Below is one of them.

Proposition 3.5. Let $Sym_n(F)$ be the vector space of all symmetric matrices of order n over the field F. Then any subspace W of it is a Jordan algebra iff it is closed with respect to taking squares.

Note that $Sym_n(F)$ is the largest possible coherent Jordan algebra of order n over F, because it is the symmetrization of $M_n(F)$, the CC of order n and rank n^2 , which appears as the largest CC of order n (i.e., the centralizer algebra of the identity permutation group of degree n). The coherent configuration of rank n^2 is usually called the *discrete configuration*.

The statement below was proved in [Bai04] (part of Proposition 12.5). We provide here the proof to make the text self-contained. See also Section 25.1 for further discussion.

Proposition 3.6. Let $\mathfrak{X} = (\Omega, \mathcal{R} = \{R_0, R_1, R_2, \dots, R_{r-1}\})$ be a symmetric regular coloring of the complete graph on Ω , A_i an adjacency matrix of R_i and $\mathcal{A} = \langle A_0, \dots, A_{r-1} \rangle$ the linear span of the adjacency matrices A_i . Then \mathfrak{X} is a (coherent) Jordan scheme iff $(A_i + A_j)^2 \in A$ holds for all $i, j \in \{1, \dots, r-1\}$.

Proof. The statement follows from two simple identities: $X * X = X^2$ and $(X + Y)^2 = X^2 + 2X * Y + Y^2$.

Let us now consider Jordan schemes of small rank.

Rank 2: A Jordan scheme of rank 2 and order *n* has two trivial basic graphs: the identity graph $\Gamma_0 = (\Omega_n, \mathrm{Id}_n)$, which corresponds to the full reflexive relation on Ω_n , and the complete graph K_n (without loops) on the vertex set Ω_n .

A Jordan scheme of rank 3 is also pretty clear. It corresponds to a pair of complementary SRG's Γ_1 and $\overline{\Gamma}_1$ with common vertex set Ω . The formal proof of such a claim is an easy exercise on the edge of the theory of SRG's and simple facts treated in the current section. We prefer even not to evidently formulate the corresponding claim. An interested reader is referred to a helpful introductory text [CV04].

The next propositions seem to be less trivial. Recall that each time we use the term *regular* symmetric color graph of rank r on a vertex set Ω for any partition of Ω^2 into symmetric regular relations including the identity relation.

Proposition 3.7. Let $\mathfrak{X} = (\Omega, \{R_0, R_1, R_2, R_3\})$ be a regular symmetric graph of rank 4. Then \mathfrak{X} is a JS if and only if it is an AS.

Proof. The direction AS \Rightarrow JS is trivial. To prove the opposite implication, consider $\mathcal{A} = \langle A_0, A_1, A_2, A_3 \rangle$, that is the space spanned by the matrices A_i . Then $A_i^k \in \mathcal{A}$ for each $k \in \mathbb{N}$. Therefore, the minimal polynomial of each A_i has degree at most 4. If this bound is reached for some *i* then we get that $\mathcal{A} = \mathbb{R}[A_i]$, and \mathcal{A} is commutative, therefore \mathfrak{X} is a (commutative) AS.

Otherwise, the minimal polynomials of all A_i have degree at most 3. This means that all basic graphs Γ_i , i = 1, 2, 3, are strongly regular. It is a well known fact in AGT, see, e.g., [vD03, vDM10], that a partition of the edge set of a complete graph into three strongly regular graphs defines an AS; namely amorphic rank 4 AS in the sense of [GIK94].

The presented simple facts allow to formulate efficient sufficient conditions for the existence of a rank 5 JS such that at least one of its basic graphs is an SRG. These conditions will be considered later on in the text (starting from Section 12), when their emergence will become reasonably clear to the reader.

3.3 Jordan closure and WL closure

Because the polynomial-time procedure of the Weisfeiler-Leman stabilization may be described in terms of the usual multiplication of matrices, a similar procedure may be defined also for Jordan algebras. The result, which should be called the Jordan closure of a given set X of symmetric square matrices of order n over a field, say, \mathbb{R} , is the smallest Jordan algebra JA(X) which contains the prescribed set X of matrices.

The definitions presented above provide the most general background for the considerations which, in principle, are possible at the current text. They will be briefly discussed in the forthcoming paper [KMRa].

The fact of the existence of the coherent Jordan closure JA(X) of a given non-empty set X of symmetric square matrices of order n is pretty clear. Indeed, JA(X) is defined as the smallest coherent Jordan algebra which contains the set X. Take into account that a coherent Jordan algebra is defined as a set of square matrices of order n over the field \mathbb{R} which is closed with respect to two operations of arity zero, one unary operation and two binary operations. This immediately implies the correctness of the definition of JA(X).

A brief justification of the correctness of such a definition can be found in the slides [Cam18] of a lecture by P.J. Cameron, given at Będlewo, a Polish analogue of Oberwolfach.

Remark 3.8. In fact, a simple version of the Jordan stabilization procedure of a given set of square matrices of order n was implemented and was quite frequently used in the course of our project. Some of the discussed theoretical claims were helpful to test the correctness of the created program, especially in the initial stages of its development.

One may also introduce the definition of a genuine JS J. This is a Jordan scheme J which is coarser than its WL-stabilization. Each proper JS clearly is genuine. Small examples of nonproper genuine JS's of orders n = 6, 10, 12 will be discussed later on in this text. In principle, other more sophisticated classes of genuine JS's may be considered, though this will not become subject of a special evident attention at the current preprint. At this stage we just provide a simple helpful claim.

Proposition 3.9. Let \mathfrak{X} be an AS, $\tilde{\mathfrak{X}}$ its symmetrization. Assume that $\tilde{\mathfrak{X}}$ is a genuine JS. Then \mathfrak{X} is non-commutative.

Proof. Assume that \mathfrak{X} is commutative, then the symmetrization $\tilde{\mathfrak{X}}$ is an AS. Therefore, $WL(\tilde{\mathfrak{X}}) = \tilde{\mathfrak{X}}$. This contradicts the assumption that $\tilde{\mathfrak{X}}$ is genuine.

3.4 Walk regular graphs

The first examples of proper Jordan schemes, presented below, consist of unicolor graphs, which are "very regular". For example, the scheme J_{15} consists of distance regular graphs of valencies 2 and 4.

This is why it is natural from the beginning to consider quite strong necessary conditions for the basic graphs of new structures we are searching for.

Recall, see, e.g., [BH12], [GR01], that a simple graph Γ is called *walk regular* if for any $l \geq 1$ each power $A(\Gamma)^l$ of its adjacency matrix has a constant diagonal (depending on the value of l). The concept goes back to [GM80], who introduced a couple equivalent definitions and provided some feasibility conditions for the parameters of a walk regular graph (WRG). Clearly each WRG is regular.

It is easy to understand that each coherent (simple) graph is a WRG. The same holds for any basic graph of a Jordan scheme.

Let us call a WRG Γ properly walk regular (PWRG) if it is a WRG and the coherent closure $WL(\Gamma)$ has at least two fibers. Any union Δ of basic graphs of a putative Jordan scheme \mathfrak{S} should be a WRG. However in principle, provided \mathfrak{S} is proper, the result of $WL(\Delta)$ may be a non-homogeneous CC, in other words, Δ might be a PWRG.

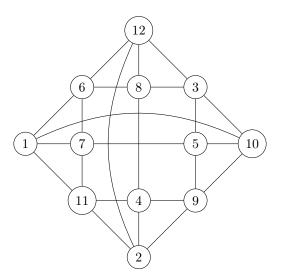


Figure 11: The proper walk regular graph $\Gamma_{12,4}$

Let us discuss some examples. A classical example of a PWRG is the Hoffman graph H_{16} of order 16, which is cospectral with the 4-dimensional cube Q_4 . As will be mentioned below its Jordan closure coincides with the symmetrisation $SWL(H_{16})$ of $WL(H_{16})$.

Taking into account that the proper scheme J_{15} was initially approached via a lucky guess, there was sense to try to construct similar structures of smaller orders. We took two different approaches.

The second, systematical approach will be discussed elsewhere. In particular, we expect to consider all small PWRG's.

The first approach is more empirical, though again it relies on the use of a computer.

The paper [GM80] contains a diagram of a graph GM_{13} of order 13 and valency 4, presented there in Figure 2. From the context of the paper it was natural to assume that this graph GM_{13} is walk regular. Surprisingly, the computer did not confirm such an assumption, and afterwards the claim became immediately clear via visual arguments. Indeed, the vertex at the center does not belong to any triangle, while all 12 other vertices do.

Being disappointed by such an observation, we started looking for further information. On this way we faced a report by Mark Farrell [Far16] about his search for smaller WRGs. A slight difficulty was that Mark's email address is currently not working, thus he, in a sense, remains "invisible".

Finally, a small ad hoc program was written in order to search for all PWRGs of order 12. It turns out that up to isomorphism and complements there are exactly two such graphs, denoted by $\Gamma_{12,4}$ and $\Gamma_{12,5}$, of valencies 4 and 5, respectively.

We further processed the first of these graphs, of valency 4. We created the diagram presented in Figure 11.

The reader is welcome to compare it with the diagram of the graph GM_{13} and to conclude that the current one appears by removing of the central vertex of GM_{13} , and interpreting four edges incident to it as one horizontal and one vertical edge on the new diagram. This pretty well explains the origin of the mistake: A kind of typographical error.

Playing with the graph $\Gamma_{12,4}$, its automorphism group was first described with the aid of nauty and GAP and later on in a more human-friendly manner.

On the next stage one more ad-hoc program was written. The goal was to search for a "nice" imitation of a rank 5 proper Jordan scheme of order 12. The program produced a color graph \mathfrak{S} with the following adjacency matrix:

| 0 \ | 1 | 1 | 2 | 4 | 3 | 3 | 4 | 4 | 3 | 3 | 4 | ١ |
|---------------|---|---|---|---|---|---|---|---|---|---|-----|---|
| 1 | 0 | 1 | 3 | 2 | 4 | 4 | 4 | 3 | 4 | 3 | 3 | ۱ |
| 1 | 1 | 0 | 4 | 3 | 2 | 4 | 3 | 4 | 3 | 4 | 3 | I |
| 2 | 3 | 4 | 0 | 1 | 1 | 4 | 3 | 3 | 4 | 3 | 4 | I |
| 4 | 2 | 3 | 1 | 0 | 1 | 3 | 4 | 3 | 3 | 4 | 4 | I |
| 3 | 4 | 2 | 1 | 1 | 0 | 3 | 3 | 4 | 4 | 4 | 3 | l |
| 3 | 4 | 4 | 4 | 3 | 3 | 0 | 1 | 1 | 2 | 3 | 4 | I |
| 4 | 4 | 3 | 3 | 4 | 3 | 1 | 0 | 1 | 4 | 2 | 3 | I |
| 4 | 3 | 4 | 3 | 3 | 4 | 1 | 1 | 0 | 3 | 4 | 2 | ł |
| 3 | 4 | 3 | 4 | 3 | 4 | 2 | 4 | 3 | 0 | 1 | 1 | I |
| 3 | 3 | 4 | 3 | 4 | 4 | 3 | 2 | 4 | 1 | 0 | 1 | I |
| $\setminus 4$ | 3 | 3 | 4 | 4 | 3 | 4 | 3 | 2 | 1 | 1 | 0 / | l |

In this rank 5 color graph all unicolor graphs are WRG's. The graphs $\Gamma_1 = 4 \circ K_3$ and $\Gamma_2 = 6 \circ K_2$ are vertex-transitive. The graphs Γ_3 and Γ_4 are both isomorphic to the PWRG $\Gamma_{12,4}$. In fact, Γ_3 literally coincides with the copy depicted in Figure 11.

Proposition 3.10. a. The color graph \mathfrak{S}_{12} provides an example of a rank 5 graph with all unicolor graphs walk regular; the two graphs of valency 4 are isomorphic PWRGs.

- b. \mathfrak{S}_{12} is not a Jordan scheme.
- c. Aut($\Gamma_{12,4}$) $\cong E_{16}$: \mathbb{Z}_2 is a group of order 32, with orbits of lengths 4 and 8 on the vertices.
- d. Aut(\mathfrak{S}_{12}) is a group of order 2 generated by the permutation

 $h_1 = (0, 4)(1, 3)(2, 5)(6, 9)(7, 11)(8, 10)$

e. $\operatorname{CAut}(\mathfrak{S}_{12}) = \langle h_1, h_2 \rangle \cong E_4$, where $h_2 = (0, 1)(3, 4)(6, 9)(7, 10)(8, 11)$.

Proof. All results were obtained with the aid of a computer.

Part c can be easily justified by hand. Indeed, the group D_4 of order 8, acting on the orbit $\{3, 6, 9, 11\}$ of Aut($\Gamma_{12,4}$) is pretty visible from the diagram. Making extra small efforts, we find the kernel of the action of Aut($\Gamma_{12,4}$) on the above set. The kernel is isomorphic to E_4 . Finally, the group acts transitively and faithfully on the set $V(\Gamma_{12,4}) \setminus \{3, 6, 9, 11\}$.

In principle the other parts can also be justified without the use of a computer.

We see a few goals of this concluding part of Section 3:

• To show elements of our technology, which combines an initial wild guess, further computeraided efforts, and finally a human glance on the obtained result;

- to introduce the structure \mathfrak{S}_{12} as a kind of "exotic flower", which is not a (proper) Jordan scheme, but imitates it in some extent;
- to announce special kind of activities which in future might be exploited much more seriously.

4 Proper Jordan scheme J_{15} : An initial glance

In this section, in principle, we follow the style and notation in [KRW09]. Some small adjustments however are done in a fashion which is more convenient to the current presentation.

Thus we start from the group $A_4 = \langle g_1, g_2 \rangle$, where $g_1 = (0, 1, 2)$, $g_2 = (1, 2, 3)$; A_4 acts 2-transitively on the set $[0,3] = \{0,1,2,3\}$. Using COCO (see [FK91]), we construct an induced intransitive action of A_4 on the set Ω of cardinality 15. Here $\Omega = \Omega_1 \cup \Omega_2$, where $\Omega_1 = (0,1)^{A_4}$, $\Omega_2 = \{\{0,1\},\{2,3\}\}^{A_4}$ are sets of size 12 and 3, respectively. Clearly the restriction (A_4, Ω_1) coincides

| 0 | (0, 1) |
|----|-----------------------|
| 1 | (1,2) |
| 2 | (0,2) |
| 3 | (2,0) |
| 4 | (2,3) |
| 5 | (1, 0) |
| 6 | (0,3) |
| 7 | (3,0) |
| 8 | (3, 1) |
| 9 | (2,1) |
| 10 | (1,3) |
| 11 | (3,2) |
| 12 | $\{\{0,1\},\{2,3\}\}$ |
| 13 | $\{\{0,3\},\{1,2\}\}$ |
| 14 | $\{\{0,2\},\{1,3\}\}$ |

Table 1: Elements of Ω

| 2-Orbit | Subdegree | Representative | 2-Orbit | Subdegree | Representative |
|---------|-----------|----------------|---------|-----------|----------------|
| 0 | 1 | (0,0) | 12 | 1 | (0,12) |
| 1 | 1 | (0,1) | 13 | 1 | (0,13) |
| 2 | 1 | (0,2) | 14 | 1 | (0,14) |
| 3 | 1 | (0,3) | 15 | 4 | (12,0) |
| 4 | 1 | (0,4) | 16 | 4 | (12,1) |
| 5 | 1 | (0,5) | 17 | 4 | (12,2) |
| 6 | 1 | (0,6) | 18 | 1 | (12, 12) |
| 7 | 1 | (0,7) | 19 | 1 | (12, 13) |
| 8 | 1 | (0,8) | 20 | 1 | (12, 14) |
| 9 | 1 | (0,9) | | | |
| 10 | 1 | (0,10) | | | |
| 11 | 1 | (0,11) | | | |

Table 2: 2-orbits of (A_4, Ω)

with the regular action of A_4 . In the COCO labelling $\Omega = [0, 14]$, here we have the following COCO map, see Table 1.

It turns out that the action (A_4, Ω) has rank 21. This was obtained with the aid of COCO, though it may be easily confirmed using the CFB (orbit counting) Lemma (cf. [KPR88]).

In Table 2 we list representatives of the 2-orbits of the intransitive group (A_4, Ω) , as they were automatically generated by COCO.

COCO returns twelve rank 6 mergings, all having a group of order 60. Using GAP we may confirm that all these mergings are isomorphic to the unique rank 6 AS, which appears from the transitive action of A_5 of degree 15. In the framework of the current presentation these AS's are not immediately needed; they will be reconsidered in further sections.

Using GAP we obtain 24 coherent Jordan schemes of rank 5. They are split into two isomorphism classes with 12 elements each. One class consists of non-proper schemes corresponding to the symmetrization of the rank 6 scheme above. The other class consists of proper Jordan schemes; we denote a representative of this class by J_{15} . Each scheme consists of a spread $5 \circ K_3$ and three isomorphic copies of the unique DTG Δ of valency 4 and diameter 3. The graph Δ is nothing else but the antipodal cover of K₅, which is a DTG. Again, Δ will be considered with more details in the next sections.

Here we just present the adjacency matrix $A=A(J_{15})$ of the object, which from this moment

will be denoted by J_{15} and called the proper Jordan scheme of order 15. In fact, $A = \sum_{i=0}^{4} i \cdot A_i$, where A_i is the adjacency matrix of the corresponding basic graph $\Gamma_i = (\Omega, R_i)$, forming the entire color graph Γ . Moreover, $\Gamma_1 \cong 5 \circ K_3$, while the three graphs Γ_2 , Γ_3 , Γ_4 are isomorphic to the DTG Δ .

$$A = A(J_{15}) = \begin{pmatrix} 0 & 1 & 1 & 2 & 3 & 4 & 2 & 3 & 4 & 2 & 3 & 4 & 2 & 3 & 4 & 2 & 3 & 4 & 2 & 3 & 4 & 2 \\ 1 & 0 & 1 & 3 & 4 & 2 & 3 & 4 & 2 & 3 & 4 & 2 & 3 & 4 & 2 & 3 \\ 2 & 3 & 4 & 0 & 1 & 1 & 3 & 2 & 4 & 2 & 4 & 3 & 4 & 3 & 2 & 3 \\ 3 & 4 & 2 & 1 & 0 & 1 & 2 & 4 & 3 & 4 & 3 & 2 & 3 & 2 & 4 \\ 4 & 2 & 3 & 1 & 1 & 0 & 4 & 3 & 2 & 3 & 2 & 4 & 2 & 4 & 3 \\ 2 & 3 & 4 & 3 & 2 & 4 & 0 & 1 & 1 & 4 & 3 & 2 & 2 & 4 & 3 \\ 3 & 4 & 2 & 2 & 4 & 3 & 1 & 0 & 1 & 3 & 2 & 4 & 4 & 3 & 2 \\ 4 & 2 & 3 & 4 & 3 & 2 & 1 & 1 & 0 & 2 & 4 & 3 & 3 & 2 & 4 \\ 2 & 3 & 4 & 2 & 4 & 3 & 4 & 3 & 2 & 0 & 1 & 1 & 3 & 2 & 4 \\ 3 & 4 & 2 & 4 & 3 & 2 & 3 & 2 & 4 & 1 & 0 & 1 & 2 & 4 & 3 \\ 4 & 2 & 3 & 3 & 2 & 4 & 2 & 4 & 3 & 1 & 1 & 0 & 4 & 3 & 2 \\ 2 & 3 & 4 & 4 & 3 & 2 & 2 & 4 & 3 & 3 & 2 & 4 & 0 & 1 & 1 \\ 3 & 4 & 2 & 3 & 2 & 4 & 4 & 3 & 2 & 2 & 4 & 3 & 1 & 0 & 1 \\ 4 & 2 & 3 & 2 & 4 & 3 & 3 & 2 & 4 & 4 & 3 & 2 & 1 & 1 & 0 \end{pmatrix}$$

Having this matrix, any sufficiently motivated reader may in principle confirm that $\langle A_i | 0 \leq i \leq 4 \rangle$ is indeed a proper Jordan algebra. We however warn the reader that this fact will be reconfirmed in the forthcoming sections a couple of times and in a more comfortable manner in comparison with a brute force inspection possible now.

5 The antipodal distance transitive graph of valency 4 and order 15

In this section we introduce and investigate the graph Δ of valency 4, diameter 3 and order 15, which is unique up to isomorphism and is an antipodal distance transitive graph.

Though part of the arguments initially rely on the use of a computer, finally they can be justified in a human-friendly manner. The use of suitable diagrams will be an essential feature of our style of presentation.

Recall the classical model for the famous Petersen graph Π . Its vertices are 2-element subsets of the 5-set [0,4], adjacency means that the 2-subsets are disjoint. In other words, $\Pi = \overline{T_5} = \overline{L(K_5)}$, where T_5 is the *triangular graph*, i.e., the line graph of the complete graph K_5 . Figure 12 presents the well-known diagram of Π .

Proposition 5.1. a. The Petersen graph Π is a primitive SRG with the parameter set

$$(n, k, \lambda, \mu) = (10, 3, 0, 1)$$

- b. The parameter set of Π defines it uniquely up to isomorphism.
- c. $\operatorname{Aut}(\Pi) \cong S_5$, the symmetric group of order 120.

Proof. The proof is straightforward; see also [HS93] as well as [Har69] for the formulation of the classical Whitney-Young Theorem about the automorphism group of the line graph L(X) of a given connected graph X.

Now we introduce the graph $\Delta = L(\Pi)$. Its vertex set of cardinality 15 consists of structures $\{\{a,b\},\{c,d\}\}\$, where $\{a,b,c,d\}$ is a subset of [0,4] of size 4. Adjacency means that two structures have exactly one common 2-subset. Clearly, this implies that $\Delta = L(\Pi)$. In what follows, for brevity $\{\{a,b\},\{c,d\}\}\$ will be substituted by ab,cd, written in the lexicographical order.

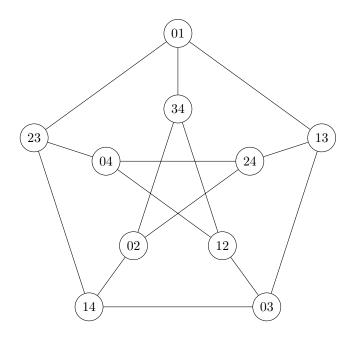


Figure 12: Petersen graph

Proposition 5.2. a. The graph Δ is a DRG of diameter 3 with the parameter set (4,2,1;1,1,4).

- b. $\operatorname{Aut}(\Delta) \cong S_5$.
- c. Δ is a DTG.
- d. Δ is an antipodal 3-fold cover of K_5 .
- e. The DRG Δ is uniquely determined by its parameter set.

Proof. All the claimed results are well-known, see [BCN89] for exact credits, in particular to D.H. Smith and A. Gardiner. For completeness we discuss short outlines of the proofs below. For the proof of b use again the Whitney-Young Theorem. Check that Δ has diameter 3, confirm that the vertex stabilizer of Aut(Δ) is a group of order 8, isomorphic to D₄, which acts transitively on the sets $\Delta_1(x)$, $\Delta_2(x)$ and $\Delta_3(x)$ of the vertices at distance i from x, i \in {1,2,3}. This implies c and also a. The proof of d follows from Figure 14. For the proof of e consider the diagram of Δ presented in Figure 15 and confirm that such a structure is easily reconstructed from the parameter set. \Box

Note that Figure 15 presents a nice symmetric depiction of Δ ; exactly this diagram appears on p.2 of [BCN89], the classical encyclopedic text in AGT.

Proposition 5.3. Let $\Delta = \Delta_1 = (\Omega, R_1)$ be our DTG of order 15. Let $\Delta_3 = (\Omega, R_3)$ be the distance 3 graph of Δ . Define $\Sigma = (\Omega, R_1 \cup R_3)$. Then Σ is an SRG with the parameters $(n,k,\lambda,\mu)=(15,6,1,3)$ which is isomorphic to the complement $\overline{T_6}$ of the triangular graph T_6 .

Proof. Here we exploit a classical remarkable property of the number 6, see Chapter 6 of [CvL91]. Namely, the group S_5 has two doubly transitive actions of degree 5 and 6. The first action is the natural action, while the second action is defined on the set \mathcal{F} of all one-factorizations of the complete graph K₆. There exist exactly six such factorizations, let us fix one of them, F₁, which will be called the *special factorization*. It turns out that that $\operatorname{Aut}(F_1) \cong S_5$. Having F₁, we first define the graph $\overline{T_6}$ on the set $\{ {[0,5] \atop 2} \}$ of all 2-subsets of [0,5], two subsets are adjacent if they are disjoint. Clearly we get the unique SRG of valency 6 and order 15, which is isomorphic to $\overline{T_6}$.

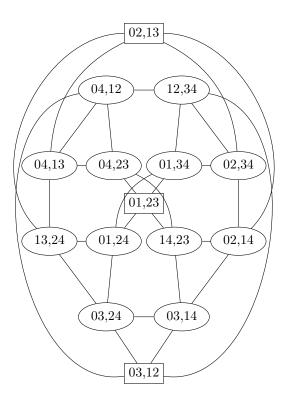


Figure 13: Distance diagram of Δ with respect to 01, 23

Now we remove from the edge set of $\overline{T_6}$ five cliques K₃ (five triangles in $\overline{T_6}$), which are defined by one-factors in F₁. The diagram in Figure 16 allows to finish the proof. Note that here we use the special one-factorization as follows:

$$F_1 = \{01|25|34, 02|13|45, 03|15|24, 04|12|35, 05|14|23\}$$

(This time we use the full notation for F_1 which is presented in lexicographical order.)

Now we aim to split the edge set of the graph T_6 into two copies, say Δ_1 and Δ_2 , of the graph Δ . For this purpose we exploit one more classical combinatorial structure: The smallest non-trivial block design \mathcal{D} with parameters (v,b,k,r, λ)=(6,10,3,5,2).

This combinatorial structure may be introduced with the aid of one more nice diagram, see Figure 17. Note that according to COCO methodology, here the same numbers are used for a few purposes. We start with the natural action of A_5 on [0,4] and select a pentagon, denoted by O, which appears in the center of Figure 17. Its automorphism group D_5 of order 10 consists of even permutations only. This implies that the orbit of the pentagon O under the action of A_5 has length 6. Five more cycles of length 5 (as subgraphs of K_5) also appear at the same figure. These cycles are regarded as points of the coming structure \mathcal{D} . The blocks are bijectively associated with 10 edges of K_5 . A cycle is incident to an edge if the edge appears in the cycle. In this fashion we get the following list B of the blocks of \mathcal{D} :

$$\begin{split} B =& \{\{0,1,3\},\{0,1,4\},\{0,2,4\},\{0,2,5\},\{0,3,5\},\\ & \{1,2,3\},\{1,2,5\},\{1,4,5\},\{2,3,4\},\{3,4,5\}\}. \end{split}$$

The remaining 10 subsets of size 3 of the set [0,5] form the set \overline{B} of the structure $\overline{\mathcal{D}}$. Note that here $\overline{\mathcal{D}}$ is the complement to \mathcal{D} both in the sense of [HP85] and [CvL91].

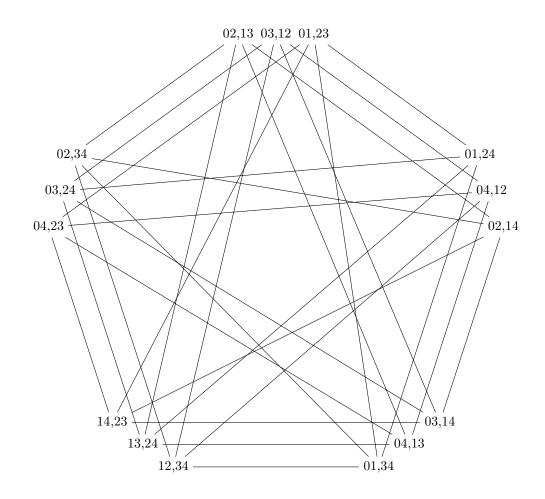


Figure 14: Δ as antipodal cover of K_5

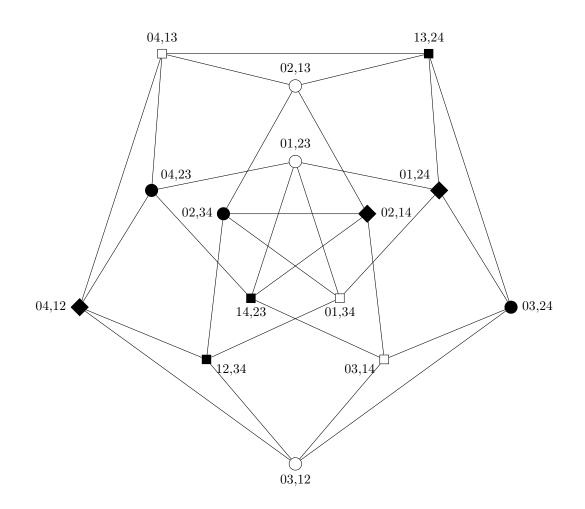


Figure 15: Classical diagram of Δ

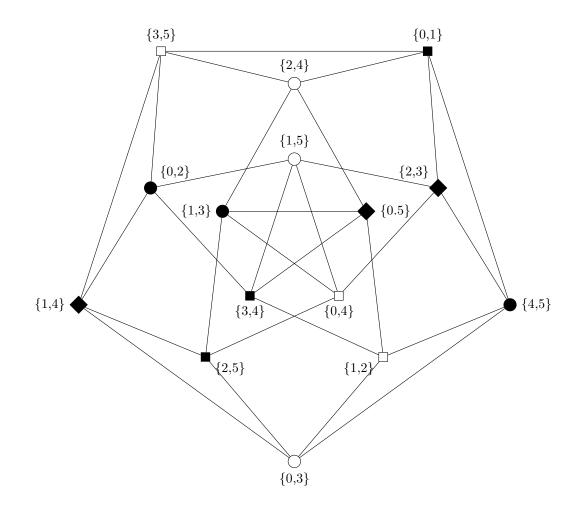


Figure 16: Graph Δ as $\overline{T_6}$ with a one-factorization of K_6 deleted

Proposition 5.4. a. The incidence structure \mathcal{D} is a simple BIBD with parameters

$$(v, b, k, r, \lambda) = (6, 10, 3, 5, 2).$$

- b. The designs \mathcal{D} and $\overline{\mathcal{D}}$ are isomorphic.
- c. $Aut({D}) \cong A_5$
- d. $Aut(\{\mathcal{D}, \overline{\mathcal{D}}\}) \cong S_5.$

Proof. The proof of a is straightforward. The result b follows from the general theory of 2-designs, though it is also quite evident. By construction, both \mathcal{D} and $\overline{\mathcal{D}}$ are invariant with respect to A_5 . (Here the group in Part d either preserves \mathcal{D} and $\overline{\mathcal{D}}$ or swaps them.) Because the designs \mathcal{D} and $\overline{\mathcal{D}}$ are isomorphic, the group in d is twice larger than in c. Finally we take into account that the pair $\{\mathcal{D}, \overline{\mathcal{D}}\}$ is reconstructible from F_1 and vice versa, while $\operatorname{Aut}(F_1) \cong S_5$, see again [CvL91]. \Box

At this moment we are prepared to pursue our aim, as was claimed above.

Having the design \mathcal{D} , let us define the graph $P(\mathcal{D})$. Its vertex set consists of all *pairs*, that is 2-subsets of the set [0, 5], regarded as the point set of \mathcal{D} . Two pairs α, β are adjacent in $P(\mathcal{D})$ if and only if $\alpha \cup \beta$ is a block in the design \mathcal{D} . The diagram presented in Figure 18 confirms that $P(\mathcal{D}) \cong \Delta$; similarly we define the graph $P(\overline{\mathcal{D}})$. Because $\mathcal{D} \cong \overline{\mathcal{D}}$ we get that $P(\overline{\mathcal{D}})$ is also isomorphic to Δ .

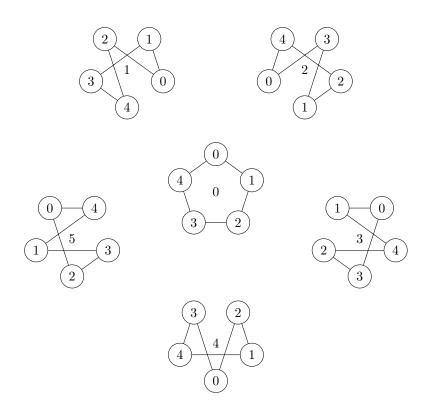


Figure 17: Pictorial introduction of the block design \mathcal{D}

Finally we are ready to introduce the color graph NJ_{15} (the notation will be clarified later on) as follows. Its vertex set is Ω of cardinality 15. Its basic graphs are: The reflexive graph (consisting of all loops); the spread $5 \circ K_3$, visible in Figure 18, that is, the deleted one-factorization F_1 expressed in terms of pairs of [0, 5]; the remaining copy $\Delta_0 = \overline{T}_6 \setminus 5 \circ K_3$ of the graph Δ ; and two more copies of the graph Δ , namely $\Delta_1 = P(\mathcal{D})$ and $\Delta_2 = P(\overline{\mathcal{D}})$.

Proposition 5.5. Let NJ_{15} be the color graph $(\Omega, \{ \text{Id}, S, \Delta_0, \Delta_1, \Delta_2 \})$ of rank 5 with vertex set Ω . Then

- a. $\operatorname{Aut}(NJ_{15}) \cong A_5$.
- b. NJ_{15} is the symmetrization of the AS $\mathcal{M}_{15} = V(A_5, \Omega)$, which is defined by the set of 2-orbits of (A_5, Ω) .

Proof. Part a follows from the previous proposition.

Note that clearly A_5 has up to conjugacy a unique subgroup of order 4, namely the elementary abelian group E_4 , which acts with orbits of length 1 and 4. Let (A_5, Ω) be a transitive action of A_5 of degree 15. Let $H = E_4$ be the stabilizer of a point $x \in \Omega$. We can identify H with the group $\{e, (1, 2)(3, 4), (1, 3)(2, 4), (1, 4)(2, 3)\}$ in the action of A_5 on [0, 4]. Then it is easy to check that in (H, Ω) we have 6 orbits of lengths $1^3, 4^3$ with representatives (in brief notation) as follows: (12, 34), (13, 24), (14, 23), (01, 23), (01, 24), (01, 34). This proves that the rank of (A_5, Ω) is 6. Because NJ_{15} admits (A_5, Ω) its basic graphs are unions of basic relations in $V(A_5, \Omega)$. Comparing valencies of the regular graphs in \mathcal{M}_{15} and NJ_{15} we come to the conclusion that the spread S of valency 2 is split in \mathcal{M}_{15} into directed graphs of valency 1, which are of the form $5 \circ \tilde{C}_3$. Here \tilde{C}_3 is a directed cycle of length 3.

Corollary 5.6. The color graph NJ_{15} is the symmetrization of the (non-symmetric) rank 6 AS \mathcal{M}_{15} . In other words, NJ_{15} is a non-proper Jordan scheme.

The last corollary explains the essence of the notation NJ_{15} .

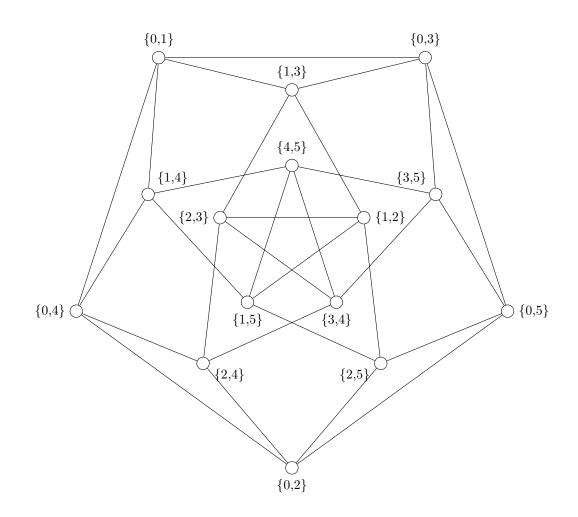


Figure 18: Split of the edges of the graph Δ_1 into 10 triangles formed by the blocks of Design \mathcal{D}

6 The non-symmetric rank 6 AS of order 15 revisited

At this stage we are aware of the structure of the non-symmetric rank 6 AS \mathcal{M}_{15} with the basic relations Id, S_1, S_2, R_0, R_1, R_2 of valencies 1,1,1,4,4,4, representively. Here the graphs (Ω, R_i) , i = 0, 1, 2 are all isomorphic to the DTG Δ . These graphs were introduced evidently via the pictorial way in Section 5.

It is also clear that the graphs (Ω, S_1) and (Ω, S_2) are both isomorphic to $5 \circ \tilde{C}_3$, while $S_2 = S_1^T$. Recall that the symmetrization $S = S_1 \cup S_2$ defines the spread $5 \circ K_3$. If we select an arbitrary copy of 5 connectivity components then, clearly, there are just two options for its cyclic orientation.

Proposition 6.1. The cyclic orientation of one of the five components of the spread S uniquely defines the cyclic orientation of the remaining four components of S.

Proof. Let $\{iS^c, i \in [0, 4]\}$ be the set of components of S. Because $A_5 = \operatorname{Aut}(\mathcal{M}_{15})$, the group A_5 leaves invariant each of the basic relations of \mathcal{M}_{15} , in particular the spread S and its orientations S_1 and S_2 . Clearly, A_5 acts naturally on the five components $_iS^c$. Thus the stabilizer of, say, the component $_4S^c$ coincides with A_4 , and A_4 has orbits of length 1 and 4 in action on the components. The kernel of the action $(A_4, _4S^c)$ is E_4 of order 4, thus the induced action $(A_4, _4S^c)$ coincides with the regular action of the cyclic group \mathbb{Z}_3 of order 3. Now the kernel E_4 acts regularly on the remaining four components of the spread, while the induced group \mathbb{Z}_3 acts semiregularly on the set Ω of cardinality 15 with 5 orbits of length 3. This semiregular action defines an orientation of all 5 components of the spread.

To employ the latter conclusion practically we select an orientation of ${}_4S^c$ and exploit the fact that at the basic graph (Ω, Δ_i) between any two components of S there appears a one-factor. \Box

Relying on Figure 15, let us use the procedure described above. Then we get the following description of the relation S_1 :

 $S_{1} = \{(0, 10), (10, 11), (11, 0), \\(1, 4), (4, 9), (9, 1), \\(2, 13), (13, 12), (12, 2), \\(3, 8), (8, 7), (7, 3), \\(5, 14), (14, 6), (6, 5)\}.$

The relation is presented as a set of 15 pairs; it corresponds to the partition of Ω into fibers $\{0, 10, 11\}, \{1, 4, 9\}, \{2, 13, 12\}, \{3, 8, 7\}, \{5, 14, 6\}$. Here we use the map of the elements of Ω as in Table 3.

Proposition 6.2. The AS \mathcal{M}_{15} is non-commutative.

Proof. At this stage our proof is quite naive. Let us count the product $\Delta_0 \cdot \Delta_1$, here Δ_0 and Δ_1 are presented in Figures 16 and 18, respectively. We arbitrarily select the starting point $\{0, 1\}$ of Ω and consider 16 paths of length 2 in the relational product $\Delta_0 \cdot \Delta_1$. Note that $\{\{0, 1\}, \{2, 5\}, \{3, 4\}\}$ form one of the fibers of S in the current notation. Check that 4 paths end in the point $\{3, 4\}$ and none in $\{2, 5\}$. Similarly considering $\Delta_1 \cdot \Delta_0$ we find 4 paths ending in $\{2, 5\}$ and none in $\{3, 4\}$.

We postpone discussions of ideas for more intelligent proofs to further sections.

Remark 6.3. Originally, the proof of Proposition 6.2 was given around the year 2002, observing the tensor of structure constants of \mathcal{M}_{15} , which was produced by COCO.

| 0 | $01,\!23$ |
|----|-----------|
| 1 | $12,\!34$ |
| 2 | $01,\!34$ |
| 3 | $04,\!23$ |
| 4 | $13,\!24$ |
| 5 | $04,\!12$ |
| 6 | $01,\!24$ |
| 7 | $02,\!34$ |
| 8 | $03,\!24$ |
| 9 | $14,\!23$ |
| 10 | $02,\!13$ |
| 11 | $03,\!12$ |
| 12 | $04,\!13$ |
| 13 | $03,\!14$ |
| 14 | $02,\!14$ |

Table 3: Map of 15 elements from Ω

7 Siamese combinatorial objects of order 15.

The concepts which are briefly discussed in this section were originally at the centre of the used methodology. It initiated understanding that one of the two existing Siamese color graphs of order 15 is a very promising candidate to form an example of a proper Jordan scheme. Finally, this methodology, with all its quite interesting details remains on the periphery of the current paper. Nevertheless for completeness we present it below as a kind of slight deviation. For more details the reader is referred to [KRW05] and [KRW09], as well as to the discussion at the end of this paper.

Definition 7.1. Let $W = (\Omega, \{ \mathrm{Id}_{\Omega}, S, R_1, \ldots, R_t \})$ be a color graph for which

- a. (Ω, S) is an imprimitive disconnected SRG, i.e., a partition of Ω into cliques of equal size. It is usually called a *spread*.
- b. For each i, the graph (Ω, R_i) is an imprimitive DRG of diameter 3 with antipodal system S.
- c. For each *i*, the graph $(\Omega, R_i \cup S)$ is an SRG.

Then W is called a *Siamese* color graph of Siamese rank t.

Usually we assume that all SRGs which form a Siamese color graph W have the same parameter set, indicated by (n, k, λ, μ) , where $n = |\Omega|$.

Definition 7.2. An association scheme $\mathcal{M} = (\Omega, \{ \mathrm{Id}_{\Omega}, S_1, \ldots, S_f, R_1, \ldots, R_t \})$ is called a *Siamese* AS if $(\Omega, \{ \mathrm{Id}_{\Omega}, \bigcup_{i=1}^{f} S_i, R_1, \ldots, R_t \})$ is a Siamese color graph.

In other words we allow that in the process of the WL-stabilization of a given Siamese color graph its spread S is split into the union of suitable (regular) graphs (Ω, S_i) , $i = 1, \ldots, f$. In such a case we also say that the considered Siamese color graph admits a Siamese AS.

Definition 7.3. A Siamese color graph W is said to be *geometric* if each of its SRGs $(\Omega, R_i \cup S)$ is the point graph of a suitable generalized quadrangle. It is called *pseudo-geometric* if each SRG is pseudo-geometric, in the general context of AGT, se, e.g., [CvL91].

Proposition 7.4. Let W be a Siamese color graph of order $n = (q^4 - 1)/(q - 1)$ with t = q + 1 basic relations R_i , such that each SRG $\Gamma_i = (\Omega, R_i \cup S)$ has parameters (n, q(q + 1), q - 1, q + 1) and is geometric. For each point graph Γ_i construct the corresponding GQ. Denote by B the union of all lines in the resulting GQ. Then the incidence structure $\mathfrak{S} = (\Omega, B)$ is a Steiner design $S(2, q + 1, (q^4 - 1)/(q - 1))$.

Proof. This is evident.

Thus each geometric Siamese color graph W provides a Steiner design \mathfrak{S} with a spread. Moreover, removing the spread, we may arrange a partition of the remaining blocks in \mathfrak{S} into t = q + 1subsets, each of which is the set of lines of a GQ of order q. We call it a Siamese partition of \mathfrak{S} .

Proposition 7.5. a. Up to isomorphism there exist exactly two Siamese color graphs of order 15.

- b. Both color graphs are geometric.
- c. The WL-closure of the first graph is the Schurian AS \mathcal{M}_{15} of rank 6 introduced above.
- d. The WL-closure of the second graph is the centralizer algebra of rank 21 of the intransitive action of A_4 with orbits of lengths 3 and 12.

Proof. Part a was established with the aid of a computer, see [Rei03]. The other parts are considered in [KRW09]. \Box

- **Proposition 7.6.** a. Up to isomorphism there exist exactly two Siamese Steiner triple systems of order 15.
 - b. The first system is the classical structure PG(4,2) which is partitioned into a spread and three isomorphic GQs of order 2 having a common spread.
 - c. The second system is a special partition of the STS(15) #7 according to the classical catalogue [MPR83b, MPR83a].
 - d. The automorphism groups of the existing Siamese partitions of order 15 have orders 360 and 72, respectively (with known structure of the groups and their actions).

Proof. The proof appears in [KRW09].

- **Remark 7.7.** a. There exist a couple of computer-free proofs of the two last propositions. They will be presented in $[KMR^+b]$.
 - b. One of the proofs in [KMR⁺b] is based on the elegant computer-free description, by Alex Rosa, of all STS(15) having a substructure isomorphic to GQ(2). This proof does not require the knowledge of all 80 STS(15), as in [MPR83b].
 - c. The advantage of the use of the language of Siamese partitions vs Siamese color graphs is that the automorphism group of the Siamese partition of a considered design coincides with the color group of the corresponding color graph. In a certain sense, the symmetries of the Siamese partition might be more visible for a human.

8 Color Cayley graph of order 12 over A_4

Let us restart again from AS \mathcal{M}_{15} and its group $A_5 = \operatorname{Aut}(\mathcal{M}_{15})$. As was mentioned, the group A_5 acts naturally on the set of five fibers which form a spread of \mathcal{M}_{15} or of its symmetrization NJ_{15} . We are now interested in the restriction of NJ_{15} to four fibres of the spread S. Let us denote it by Con_{12} . Clearly, Con_{12} is a rank 5 color graph, its basic graphs are regular of valencies 1,2,3,3,3, respectively.

We start with the consideration of the restriction of $\Delta = \Delta_0$. Let us assume that the fiber ${}_4S^c = \{(01, 23), (02, 13), (03, 12)\}$, as in Figure 14, is removed. Here the index 4 indicates that the element $4 \in [0, 4]$ does not appear in the labelling of the elements of the removed fiber. The restriction TT_0 is depicted in Figure 19. Here the four distinct kinds of designation for the vertices indicate four different components of the spread S with respect to the graph Δ_0 .

The reader is welcome to recognize in the diagram the *truncated tetrahedron*, this clarifies the used notation. Note the fibers of Δ_0 remain to be the fibers of the graph TT_0 .

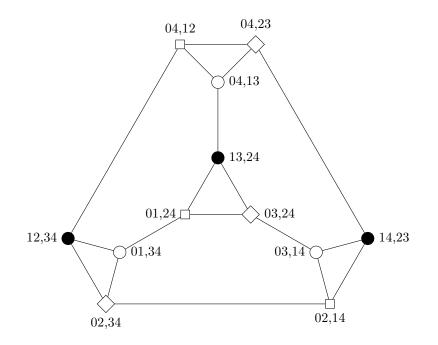


Figure 19: Truncated tetrahedron TT_0

Proposition 8.1. a. The removal of one fiber from the graph Δ leads to the graph TT of valency 3 isomorphic to the truncated tetrahedron.

- b. The graph TT is vertex transitive with the group $\operatorname{Aut}(TT) \cong S_4$.
- c. The graph TT is of diameter 3 and is an antipodal cover of K_4 .
- d. The graph TT is not a DRG.
- e. The graph TT admits a regular action of the group A_4 .

Proof. Follows from visual observations.

The last proposition implies that the color graph Con_{12} of order 12 is invariant with respect to the regular group A_4 . We aim to present below a suitable description of Con_{12} in terms, similar to the methodology of Schur rings.

Each vertex of the graph TT_0 , as it is depicted in the Figure 19, is labelled by a symbol $\{\{a, b\}, \{c, 4\}\}$, where $\{a, b, c\} \subseteq [0, 3], |\{a, b, c\}| = 3$. Let us bijectively associate to this label (we use here again its full designation) the ordered pair (c, d), where $\{d\} = [0, 3] \setminus \{a, b, c\}$. This new (intermediate) notation appears in Figure 20.

The group A_4 acts sharply 2-transitively on the set [0,3]. Therefore there exists a natural bijection between ordered pairs of distinct elements from [0,3] and elements of A_4 . For example, if $g = \begin{pmatrix} 0 & 1 & 2 & 3 \\ x & y & z & u \end{pmatrix} \in A_4$, then we associate to g the pair (x, y). In this fashion we finally are able to regard the graph TT_0 as a Cayley graph over A_4 . The diagram, depicted in the Figure 21 presents such a new labelling. We use here the classical notation for permutations.

The reader is welcome to observe from the diagram, which is depicted in Figure 21 that the graph TT_0 is a Cayley graph with respect to the group A_4 , which is defined by the connection set $T_0 = \{(0,1)(2,3), (1,2,3), (1,3,2)\}$. It is also visible that the connection set $\{(0,2,3), (0,3,2)\}$ defines a disconnected graph $4 \circ K_3$ invariant under A_4 , which is a spread of TT_0 .

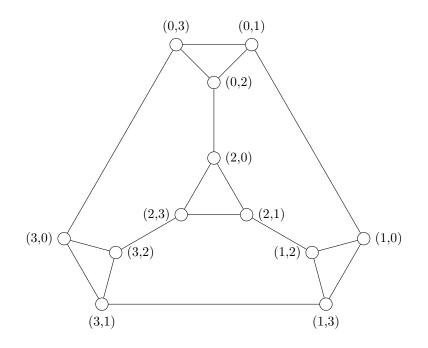


Figure 20: Vertices as ordered pairs

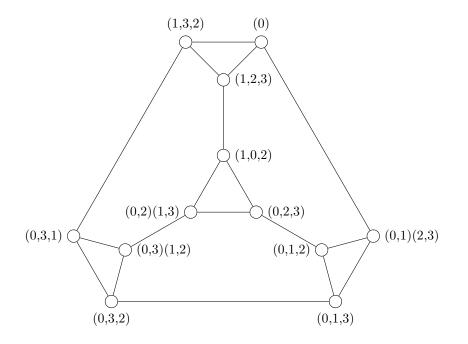


Figure 21: Vertices as elements of A_4

It turns out that the same procedure may be arranged for the graphs Δ_1 and Δ_2 , each time resulting in an isomorphic copy of truncated tetrahedra TT_1 and TT_2 , respectively, both are invariant with respect to the same copy of the regular group A_4 .

Let us define a rank 5 color Cayley graph

$$Y_{12} = \operatorname{Cay}(A_4, \{e\}, \{(0, 2, 3), (0, 3, 2)\}, T_0, T_1, T_2),$$

where

$$T_0 = \{(0,1)(2,3), (1,2,3), (1,3,2)\},\$$

$$T_1 = \{(0,2)(1,3), (0,1,2), (0,2,1)\},\$$

$$T_2 = \{(0,3)(1,2), (0,1,3), (0,3,1)\}.$$

Proposition 8.2. *a.* The rank 5 color Cayley graph Y_{12} is isomorphic to the color graph Con₁₂.

- b. $WL(Y_{12})$ is the full rank 12 color Cayley graph over A_4 .
- c. $\operatorname{Aut}(Y_{12}) \cong A_4$.
- d. $\operatorname{CAut}(Y_{12}) \cong (A_4 \times \mathbb{Z}_3) : \mathbb{Z}_2$ is a group of order 72, which acts as S_3 on the colors.
- e. Y_{12} is not a Jordan scheme.
- f. The Jordan stabilization of Y_{12} appears as the symmetrization of $WL(Y_{12})$ and has rank 8.

Proof. We start with the automorphism group $\operatorname{Aut}(TT_0)$ of order 24, which has a natural geometric action on the vertex set of TT_0 . It defines an S-ring of rank 7 over A_4 , generated by TT_0 . The valencies of this S-ring are 1,1,2,2,2,2,2, the basic quantities are visible in Figure 21. After that, two analogous S-rings generated by TT_1 and TT_2 are considered. The combination of the obtained information easily leads to the necessary results. On this way there were used COCO, hand computations, and GAP. Finally, everything may be repeated by routine reasonings and hand calculations in the group ring $\mathbb{Z}[A_4]$.

9 Coherent configuration of order 15 and rank 21 with two fibers of size 3 and 12

Starting from the group $A_5 = \operatorname{Aut}(\mathcal{M}_{15})$, where \mathcal{M}_{15} is a non-commutative AS of rank 6, we reached its symmetrization NJ_{15} , regarded as a non-proper Jordan scheme of rank 5, and having also group $A_5 = \operatorname{Aut}(NJ_{15})$. Considering the subgroup A_4 in this action of degree 15, we investigated its non-faithful rank 3 action on the orbit of length 3 and the regular faithful action (of rank 12) on the orbit of length 12. Now we need to consider simultaneously these two actions, that is, an intransitive action of A_4 with two orbits of lengths 3 and 12. In what follows, the shorter orbit with be called *island*, while the longer orbit will be called *continent* (this clarifies the notation introduced in the previous section). We return (cf. Table 1) to the intermediate notation for elements of [0, 14] which was created by COCO, see Table 4.

Proposition 9.1. The rank of the intransitive action (A_4, Ω) is equal to 21.

Proof. Let $\Omega = \Omega_1 \cup \Omega_2$, $\Omega_1 = [0, 11]$, $\Omega_2 = [12, 14]$. We are already aware that rank $(A_4, \Omega_1) = 12$, rank $(A_4, \Omega_2) = 3$.

The stabilizer of, say, $b = \{\{0,1\},\{2,3\}\}$ (12 in COCO notation), clearly coincides with the group E_4 of order 4. This group sends the pair (0,1) to the pairs (0,1), (1,0), (2,3) and (3,2). In other words, in COCO notation the 2-orbit of (12,0) of the group (A_4, Ω) contains the pairs (12,*i*), where $i \in \{0,4,5,11\}$. This implies that there are three 2-orbits from Ω_1 to Ω_2 and vice versa. Altogether we get 12 + 3 + 6 = 21 2-orbits.

| 0 | (0, 1) |
|----|-----------------------|
| 1 | (1, 2) |
| 2 | (0, 2) |
| 3 | (2,0) |
| 4 | (2,3) |
| 5 | (1, 0) |
| 6 | (0,3) |
| 7 | (3,0) |
| 8 | (3,1) |
| 9 | (2, 1) |
| 10 | (1, 3) |
| 11 | (3,2) |
| 12 | $\{\{0,1\},\{2,3\}\}$ |
| 13 | $\{\{0,3\},\{1,2\}\}$ |
| 14 | $\{\{0,2\},\{1,3\}\}$ |

Table 4: COCO labelling for elements in the action of (A_4,Ω)

| 2-Orbit | Subdegree | Representative | 2-Orbit | Subdegree | Representative |
|---------|-----------|----------------|---------|-----------|----------------|
| 0 | 1 | (0,0) | 12 | 1 | (0,12) |
| 1 | 1 | (0,1) | 13 | 1 | (0,13) |
| 2 | 1 | (0,2) | 14 | 1 | (0,14) |
| 3 | 1 | (0,3) | 15 | 4 | (12,0) |
| 4 | 1 | (0,4) | 16 | 4 | (12,1) |
| 5 | 1 | (0,5) | 17 | 4 | (12,2) |
| 6 | 1 | (0,6) | 18 | 1 | (12, 12) |
| 7 | 1 | (0,7) | 19 | 1 | (12, 13) |
| 8 | 1 | (0,8) | 20 | 1 | (12, 14) |
| 9 | 1 | (0,9) | | | |
| 10 | 1 | (0,10) | | | |
| 11 | 1 | (0,11) | | | |

Table 5: 2-orbits of the group (A_4, Ω)

Table 5 shows notation and representatives of all 21 2-orbits. Note that here we get the following pairs (i, j) of antisymmetric 2-orbits (R_i, R_j) : (1, 3), (2, 6), (7, 10), (8, 9), (12, 15), (13, 17), (14, 16), (19, 20).

Corollary 9.2. a. The symmetrization \tilde{Y}_{15} of $Y_{15} = V(A_4, \Omega)$ has rank 13.

b. The WL-stabilization of this symmetrization coincides with the rank 21 CC $Y_{15} = V(A_4, \Omega)$.

The proof is evident.

COCO returns that Y_{15} has 108 nontrivial homogeneous mergings with ranks varying from 3 to 6. Twelve of the rank 6 mergings have automorphism groups of order 60 of rank 6 with valencies 1,1,1,4,4,4. Clearly, they are all isomorphic to the AS \mathcal{M}_{15} . Their symmetrization provide 12 copies of the rank 5 Jordan scheme NJ_{15} . With the aid of GAP we detect 12 copies of $PJ_{15} = J_{15}$ with the group A_4 , which appear as mergings of unicolor graphs of \tilde{Y}_{15} . We aim to pick up just one copy of NJ_{15} and those copies of J_{15} , which are relatives in some sense of the selected copy of NJ_{15} . Everything will be described in terms of \tilde{Y}_{15} .

Using the established notation, we present a pictorial description of all basic relations of the color graph \tilde{Y}_{15} .

Thus Figures 22 through 32, depict all symmetric basic graphs (non-reflexive) which constitute the color graph \tilde{Y}_{15} . We have:

- four copies of $4 \circ K_3$ consisting of disjoint triangles;
- three copies of $6 \circ K_2$, that is, partial 1-factors with 12 vertices;
- three copies of $3 \circ St_{1,4}$, here $St_{1,4}$ is a *star* with a center of valency 4 and four leaves of valency 1.
- one graph of type K_3 .

The first two kinds of graphs have three isolated vertices whereas the last one has 12 isolated vertices. Together with the two reflexive graphs we obtain the requested basic graphs of \tilde{Y}_{15} .

These 13 basic graphs form a kind of "kindergarten constructor", which permits to describe all *intermediate* unicolor graphs as unions of suitable basic graphs of \tilde{Y}_{15} . Each such an intermediate graph is invariant with respect to $A_4 \cong \operatorname{Aut}(Y_{15})$. Some suitable unions of the obtained intermediate graphs might be invariant with respect to the transitive action $(A_5, [0, 14])$ regarded as overgroup of $(A_4, [0, 14])$. We also may manipulate by the knowledge of the color groups of \tilde{Y}_{15} and \mathcal{M}_{15} . Each element of the color group of the considered color graph, by definition, sends any intermediate graph to its isomorphic copy.

With the understanding of the rules of the game let us now introduce a certain new color graph Pre_{15} , which will be a suitable merging of \tilde{Y}_{15} and will be jargonically called the *pregraph* of order 15.

The main advantage of Pre_{15} will be that it has to contain (quite transparently) a copy of NJ_{15} and a few copies of J_{15} .

In a certain sense the object Pre_{15} will serve as methodological bridge between all computer aided activities, which led to the discovery of J_{15} , and further theoretical reasonings. The fact that each intermediate graph may be pretty well obtained with the aid of the diagrams mentioned above is expected to be helpful for the reader.

10 Rank 10 pregraph of order 15: Model "Island and Continent"

We are using notation for $\Omega = [0, 14]$ and the relations \tilde{R}_i on Ω as introduced in the previous section, relying on the results obtained with the aid of COCO.

Let us start with the description of all unicolor graphs forming the "pregraph" Pre_{15} announced above. Recall that $\Omega = [0, 14]$ is partitioned as $\Omega = \Omega_1 \cup \Omega_2$, where $\Omega_1 = [0, 11]$, $\Omega_2 = [12, 14]$. The pregraph Pre_{15} will consist of the following parts:

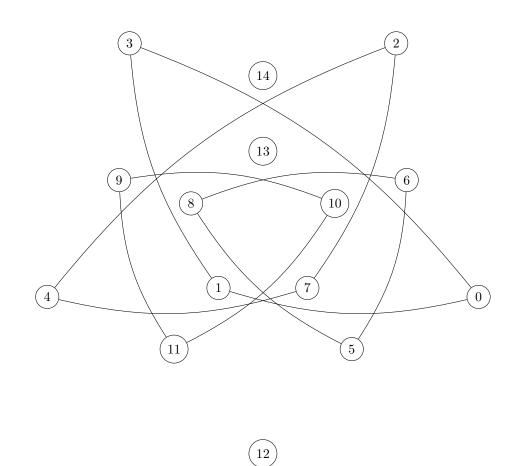


Figure 22: Basic graph $\tilde{R}_1\cong 4\circ K_3$

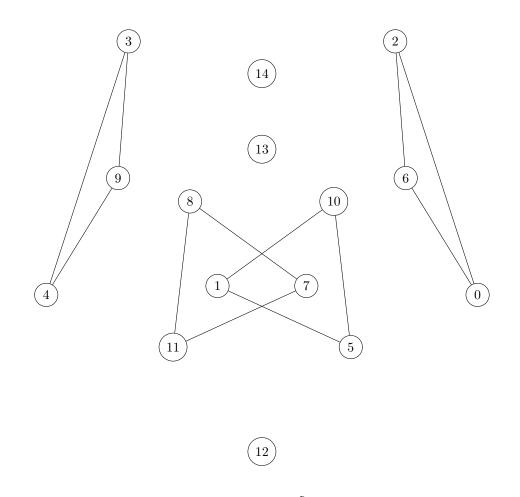


Figure 23: Basic graph $\tilde{R}_2 \cong 4 \circ K_3$

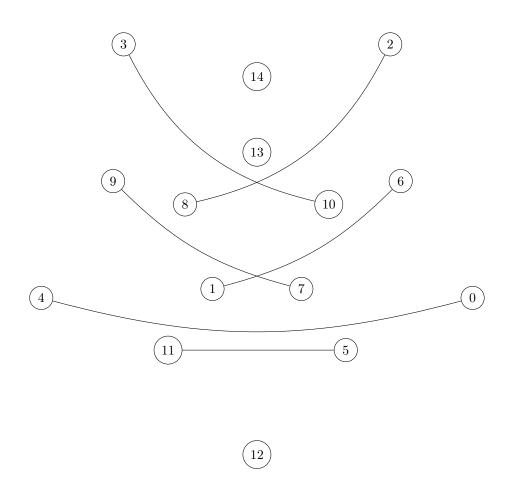


Figure 24: Basic graph $\tilde{R}_4 \cong 6 \circ K_2$

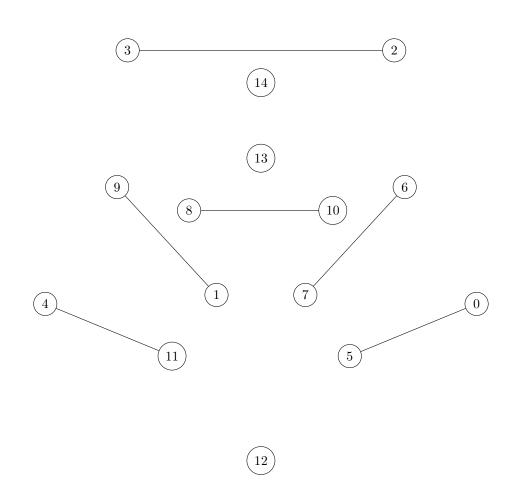
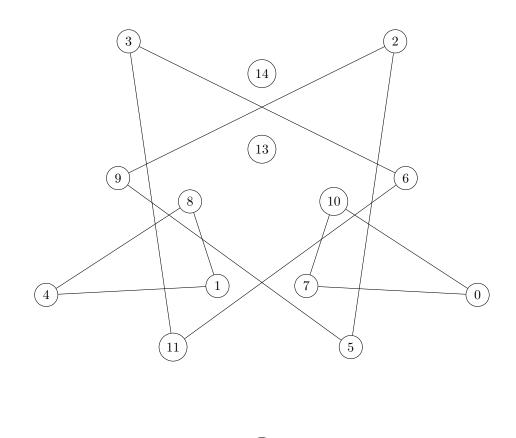


Figure 25: Basic graph $\tilde{R}_5 \cong 6 \circ K_2$



(12)

Figure 26: Basic graph $\tilde{R}_7\cong 4\circ K_3$

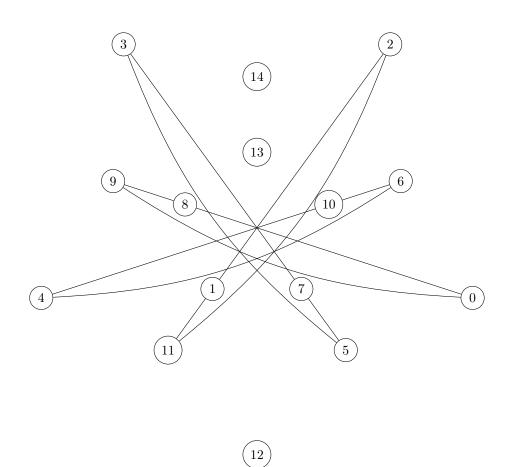


Figure 27: Basic graph $\tilde{R}_8\cong 4\circ K_3$

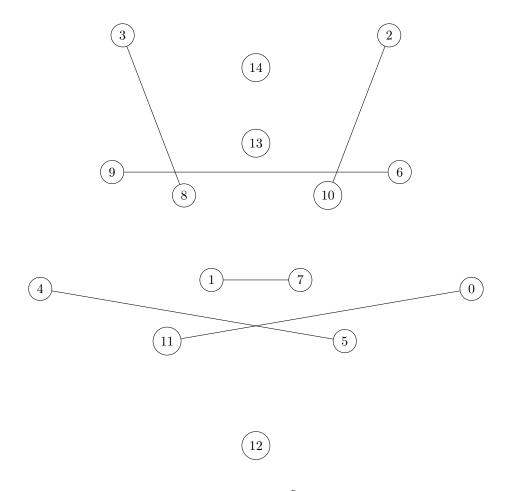


Figure 28: Basic graph $\tilde{R}_{11}\cong 6\circ K_2$

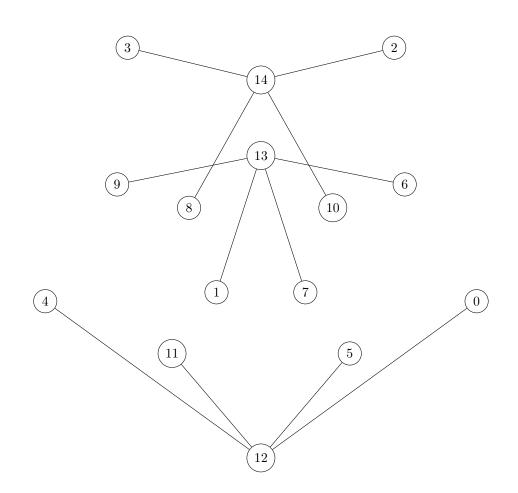


Figure 29: Basic graph $\tilde{R}_{12}\cong 3\circ St_{1,4}$

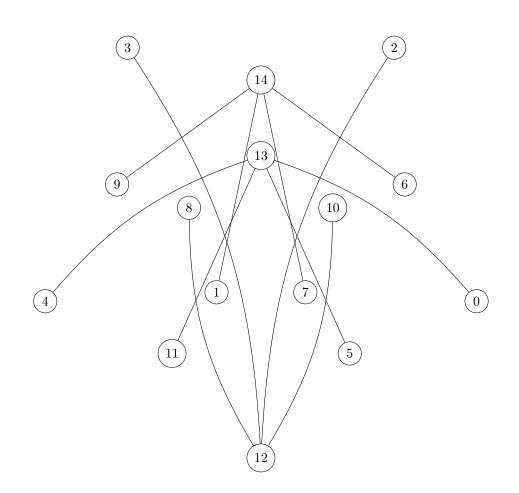


Figure 30: Basic graph $\tilde{R}_{13}\cong 3\circ St_{1,4}$

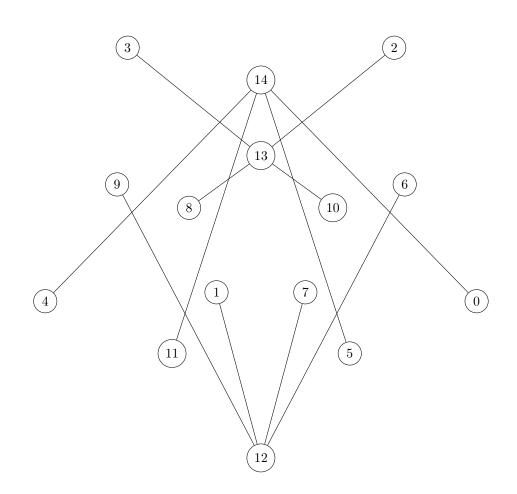


Figure 31: Basic graph $\tilde{R}_{14}\cong 3\circ St_{1,4}$

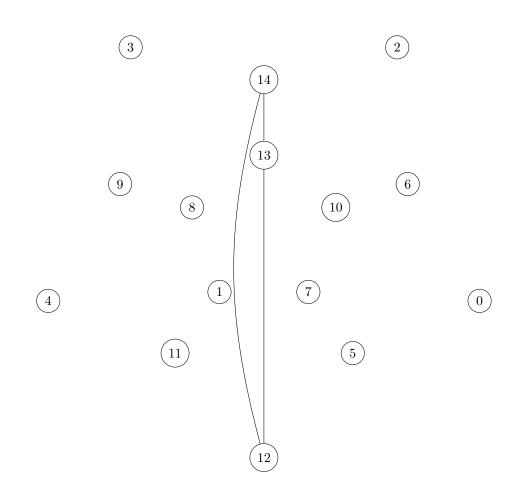


Figure 32: Basic graph $\tilde{R}_{19} \cong K_3$ on the island

- the "continent" Con_{12} , that is, the full color subgraph of Pre_{15} , induced by Ω_1 ;
- the "island" Isl₃, that is, the full color subgraph of Pre_{15} induced by Ω_2 ;
- the *bridges*, that is the three unicolor graphs which appear as ingredients of Pre_{15} in its subgraph $K_{3,12}$, that is the full bipartite color graph between the continent and the island.

Let us first discuss some general issues of a possible independent interest.

Let H be a group, (H, H) its right regular representation. Here $g \in H$ acts by right multiplication: $h^g = hg$ for $h \in H$. Denote by Thi(H) = V(H, H) the centralizer algebra of (H, H), the thin AS in P.-H. Zieschang's terminology, see, e.g., [Zie05], which is defined by the group H.

Let Hol(H) = CAut(Thi(H)), that is the color group of the thin scheme Thi(H).

- **Proposition 10.1.** a. The group Hol(H) is isomorphic to a semidirect product $H \rtimes Aut(H)$, where Aut(H) is the automorphism group of H.
 - b. There exists a natural bijection between orbits of the group (Aut(H), H) and the 2-orbits of the group (Hol(H), H).
 - c. $|Hol(H)| = |H| \cdot |\operatorname{Aut}(H)|.$

Proof. We admit that this definition of the *holomorph* Hol(H) of a group H is given in somewhat non-traditional terms in comparison with the classical definition. Nevertheless the results follow immediately from the definition of the color group of an AS and its application to the provided definitions vs classical ones.

Proposition 10.2. *a.* $Hol(A_4) \cong A_4 \rtimes S_4$ is a group of order 288.

- b. Aut(A_4) acts transitively on the elements of order 1, 2 and 3, while the subgroup $Inn(A_4) \cong A_4$ has two orbits of length 4 on the elements of order 3.
- c. $Hol(A_4)$ has a subgroup of index 2, the group of order 144, which is isomorphic to $A_4 \times A_4$.

Proof. The proof is a straightforward exercise in elementary group theory.

Let us now return to the consideration of the rank 21 CC $Y_{15} = V(A_4, \Omega_{15})$.

- **Proposition 10.3.** a. The color group $CAut(Y_{15})$ is isomorphic to the split extension A_4 : $(S_3 \times S_4)^+$. Here the group $(S_3 \times S_4)^+$ is the subgroup of index 2 formed by all even permutations in the direct sum of S_3 and S_4 .
 - b. $(A_4, \Omega_{15}) = \langle g_1, g_2 \rangle$, here

 $g_1 = (0,3,1)(2,9,5)(4,10,6)(7,11,8)(12,14,13)$ $g_2 = (0,6,2)(1,8,4)(3,5,7)(9,10,11)(12,13,14),$

c. $CAut(Y_{15}) = \langle g_1, g_2, g_3, g_4, g_5 \rangle$, where

 $g_3 = (0,5)(1,9)(2,3)(4,11)(6,7)(8,10)(12,13,14)$ $g_4 = (0,3,7)(1,5,10)(2,9,11)(4,8,6)(12,13,14)$ $g_5 = (0,6,5,9)(1,11,7,4)(2,8)(13,14)$

- d. The group $CAut(Y_{15})$ has the following orbits on the 21 colors of Y_{15} (we use the same labelling of 2-orbits that was presented above):
 - 0
 - 1, 2, 7, 6, 9, 8, 3, 10
 - 4, 5, 11

- 12, 13, 14
- 15, 17, 16
- 18
- 19, 20

Proof. Parts b-d, which are of a technical nature, were obtained with the aid of a computer.

To prove a, first let us embed $\operatorname{CAut}(Y_{15})$ into the direct sum of the groups $\operatorname{CAut}(Y_{15,3})$ and $\operatorname{CAut}(Y_{15,12})$. Clearly, $\operatorname{CAut}(Y_{15,3}) = S_3$ is a group of order 6, while $\operatorname{CAut}(Y_{15,12}) = Hol(A_4)$ is a group of order 288. Because E_4 is a characteristic subgroup of A_4 , while the action of A_4 on $Y_{15,3}$ appears as the homomorphic image of the group A_4 , the group $\operatorname{CAut}(Y_{15,12})$ has $\operatorname{CAut}(Y_{15,3})$ as its homomorphic image. This implies that $\operatorname{CAut}(Y_{15})$, indeed, appears as a subdirect product of $\operatorname{CAut}(Y_{15,3})$ and $\operatorname{CAut}(Y_{15,12})$.

Note that the quotient group of A_4 (in its action on $Y_{15,3}$) with respect to the group E_4 is isomorphic to \mathbb{Z}_3 . In other words, each permutation from $(\mathbb{Z}_3, Y_{15,3})$ is induced by a suitable element of the regular action of A_4 on $Y_{15,12}$. On the other hand it is clear that any transposition from $(S_3, Y_{15,3})$ regarded as $\text{CAut}(Y_{15,3})$, cannot be induced by a suitable element of A_4 , because A_4 does not contain a normal subgroup of order 2. This implies that the kernel K of the action of the group $\text{CAut}(Y_{15})$ on $\Omega_{15,3}$ is a group of index 2 in Hol.

At this stage we are forced to determine the subgroup K of index 2 in $Hol(A_4)$ which acts as the kernel of the considered subdirect product in its action on $\Omega_{15,12}$. It turns out that there is just one candidate for this role, namely $A_4 : Inn(A_4) \cong A_4 \times A_4$. To justify the latter claim, note that there are exactly two normal subgroups isomorphic to A_4 in $Hol(A_4)$; these are the initial regular group A_4 and its counterpart, the left regular representation. Because A_4 does not contain any subgroup of order 6, it is clear that each of these invariant subgroups of $Hol(A_4)$ is a subgroup of the kernel K. Thus we have only one choice: $K = A_4 \times A_4$.

Finally, we can determine the abstract structure of the group $CAut(Y_{15})$ of order 864. Indeed, $CAut(Y_{15}) = Aut(Y_{15}) : Q_{72} = A_4 : Q_{72}$. The group Q_{72} acts on the set of three bridges between the island and the continent as S_3 , and acts as S_4 on the set of four imprimitivity systems of type $4 \circ K_3$ in A_4 . Similar reasonings show that we get for Q_{72} a description in the form of a subdirect product of S_3 and S_4 with common quotient \mathbb{Z}_2 . It turns out that the group $(S_3 \times S_4)^+$ is the only suitable candidate for Q_{72} .

Remark 10.4. The provided justification of a) allows to reach a computer-free proof of the other parts in the last proposition. However again we prefer to keep the selected proportion of the style of reasoning for the entire text.

Let us also consider the symmetrization Y_{15} of Y_{15} . This is a rank 13 color graph with the same group $\operatorname{Aut}(\tilde{Y}) \cong A_4$.

- **Proposition 10.5.** *a.* The group $CAut(\tilde{Y}_{15})$ is isomorphic to the group $CAut(Y_{15})$, which was described above.
 - b. The groups $\operatorname{CAut}(Y_{15})$ and $\operatorname{CAut}(Y_{15})$ literally coincide, regarded as permutation groups of degree 15, acting on the set $\Omega = \Omega_{15}$.
 - c. The quotient group $Q_{72} = \operatorname{CAut}(\tilde{Y}_{15}) / \operatorname{Aut}(\tilde{Y}_{15})$ acts on the set of 13 symmetric colors of the graph \tilde{Y}_{15} intransitively with the following orbits:
 - two orbits on loops of lengths 3 and 12;
 - one orbit on the edges of the graph K_3 on the set $\Omega_{15,3}$;
 - one orbit consisting of three bridges Br_i , aka $3 \circ St_{1,4}$, each bridge between three vertices of $\Omega_{15,3}$ and twelve vertices of $\Omega_{15,12}$, having valency 4 on the island and valency 1 on the continent;
 - one orbit including four graphs of kind $4 \circ K_3$ on the set $\Omega_{15,12}$;

• one orbit consisting of three graphs of kind $6 \circ K_2$ on the set $\Omega_{15,12}$.

Proof. For us it was more convenient to rely on the results of computations. For this purpose a special ad hoc simple program was written, see discussion at the end of the text.

Theoretical justification is based on the elaboration of the arguments presented above. Namely, two steps were fulfilled:

- to prove that each permutation from $(CAut(\tilde{Y}_{15}), \Omega_{15})$ appears from the group $(CAut(Y_{15}), \Omega_{15})$;
- to prove that the action of $\operatorname{CAut}(Y_{15})$ on the thirteen colors of \tilde{Y}_{15} does not have a non-trivial kernel; in other words, there is no non-identical permutation in $\operatorname{CAut}(Y_{15})$ which transposes some pairs of antisymmetric colors of Y_{15} while fixing all symmetric colors.

Now we are ready to consider the procedure of construction of a copy of the pregraph Pre_{15} and evaluation of its symmetry. Recall that the correct language to proceed with the graphs on $\Omega_{15,12}$ is to interpret them as Cayley graphs over A_4 . The graphs $6 \circ K_2$ correspond to connection sets consisting of single involutions in A_4 . The graphs $4 \circ K_3$ correspond to connection sets $\{x, x^{-1}\}$, where x is an element of order 3 in A_4 .

Relying on very naive reasonings one can consider the following sequence of steps on the way toward the desired pregraph:

- In step zero of the construction we select the two reflexive relations on the island and the continent. There is exactly one option.
- On the first step we select one graph of the form $4 \circ K_3$ to fulfill the role of the main part of the spread (on the continent). There are four such options.
- On the second step select a correspondence between the remaining relations $4 \circ K_3$ with the relations $6 \circ K_2$. There are 3! = 6 such options.
- Finally observe that we are getting on the continent a spread of valency 2 and three copies of TT of valency three.

Clearly, according to the "principle of multiplication" there are $4 \cdot 3! = 24$ formal possibilities to construct the desired pregraph.

It turns out that not all of them provide isomorphic color graphs and not all are leading to the desired conditions for the pregraph.

- **Proposition 10.6.** a. Under the action of the group $\operatorname{Aut}(Y_{15}) = \operatorname{Aut}(\tilde{Y}_{15})$ the 24 possible color graphs of rank 10 split into three orbits of lengths 4, 8, and 12.
 - b. Only the color graphs in the orbit of length 4 provide a possibility to get as their merging the desired J_{15} .

Proof. A purely theoretical proof given in terms of the analysis of injective mappings from the [0, 2] into the set [0, 3] in principle may be provided based on the model to be described in [KMRa], a refined version of the current text in preparation.

Here we rely on the computations with the aid of GAP. Namely, three partitions of the colors of Y_{15} , in our initial labelling, are given below.

- A representative of the orbit of length 4 is [[[0], [1, 3], [2, 6, 11], [4, 8, 9], [5, 7, 10], [12, 15], [13, 17], [14, 16], [18], [19, 20]].
- A representative of the orbit of length 8 is [[0], [1, 3], [2, 4, 6], [5, 8, 9], [7, 10, 11], [12, 15], [13, 17], [14, 16], [18], [19, 20]].
- A representative of the orbit of length 12 is [[0], [1, 3], [2, 4, 6], [5, 7, 10], [8, 9, 11], [12, 15], [13, 17], [14, 16], [18], [19, 20]].

Thus finally we select the above representative in the orbit of length 4, construct the corresponding rank 10 graph of order 15 and call it the *pregraph* of order 15, denoted by Pre_{15} .

Proposition 10.7. *a.* $\operatorname{Aut}(Pre_{15}) \cong A_4$.

b. $\operatorname{CAut}(\operatorname{Pre}_{15}) \cong (S_3 \times (A_4 \rtimes S_3))^+$. Here A_4 is the regular action of A_4 ; $A_4 \rtimes S_3$ is the subgroup of index 4 in $\operatorname{Hol}(A_4)$ which appears from the action via conjugation of a subgroup S_3 in $S_4 = \operatorname{Aut}(A_4)$ on A_4 . The group H^+ of a permutation group (H, Col) , as was before in this text, consists of all even permutations in H, this time acting on the set Col of colors.

Proof. GAP returns the following list of generators of the group $(CAut(Pre_{15}), \Omega_{15})$:

 $\begin{array}{l} (12,14,13),\\ (1,3)(2,7)(5,11)(6,10)(8,9)(13,14),\\ (1,7,6)(2,3,10)(4,11,5),\\ (0,6,2)(1,8,4)(3,5,7)(9,10,11)(12,13,14). \end{array}$

The quotient group Q_{18} in its action on the set of colors of \tilde{Y}_{15} has the generators (5,7,6), (2,3)(6,7), (1,3,2).

Extra proceeding of the generated groups on Ω_{15} and colors of \tilde{Y}_{15} implies b). The proof of a) follows implicitly from the previous sections. Clearly it was also justified with the aid of a computer.

Summing up, let us describe the relations of Pre_{15} evidently in terms of Y_{15} :

- two reflexive relations $Id_{12} = R_0$ and $Id_3 = R_{18}$, that is, the identities on the continent Ω_1 and island Ω_2 ;
- spread S_{12} on the continent, $S_{12} = \tilde{R}_8 = R_8 \cup R_9 \cong 4 \circ K_3$;
- a truncated tetrahedron TT_0 on the continent, here $TT_0 = R_2 \cup R_6 \cup R_5 = \tilde{R}_2 \cup R_5$;
- two truncated tetrahedra on the continent, namely $TT_1 = R_1 \cup R_3 \cup R_4 = \tilde{R}_1 \cup R_4$ and $TT_2 = R_7 \cup R_{10} \cup R_{11} = \tilde{R}_7 \cup R_{11}$;
- a spread on the island; $S_3 = R_{19} \cup R_{20} = \tilde{R}_{19}$;
- three bridges between the island and the continent, namely $Br_0 = R_{13} \cup R_{17} = \tilde{R}_{13}$, $Br_1 = R_{12} \cup R_{15} = \tilde{R}_{12}$, $Br_2 = R_{14} \cup R_{16} = \tilde{R}_{14}$.

Altogether, 10 unicolor graphs are presented, forming the complete color graph Pre_{15} of rank 10.

- **Proposition 10.8.** a. The introduced pregraph Pre_{15} appears as the merging of some colors of \tilde{Y}_{15} and has rank 10.
 - b. $WL(Pre_{15}) = Y_{15} = V(A_4, \Omega).$
 - c. Aut $(Pre_{15}) \cong A_4$, where (A_4, Ω) is the intransitive action of degree 15 with orbits of lengths 12 and 3.
 - d. $\operatorname{CAut}(\operatorname{Pre}_{15})$ is isomorphic to the stabilizer of Pre_{15} in the full color group $\operatorname{CAut}(Y_{15})$, where Pre_{15} is regarded as a union of colors in \tilde{Y}_{15} .

Proof. Parts a, b, c appear as simple repetition of some claims presented before. Justification of d again, was implicitly discussed before. \Box

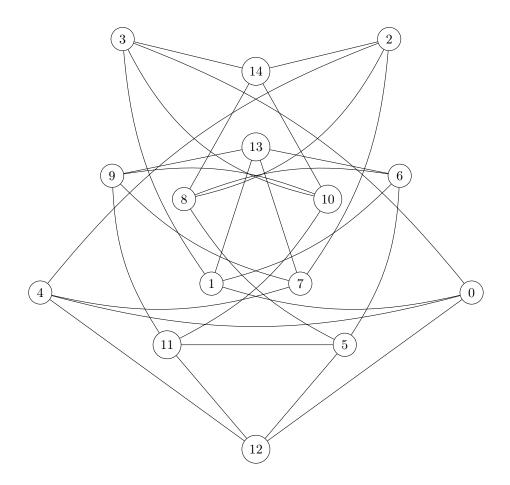


Figure 33: Distance transitive graph Δ_1

Proposition 10.9. a. The merging of colors of Pre_{15} presented below and denoted by \mathfrak{X}_{15} provides a copy of NJ_{15} , that is the symmetrization of \mathcal{M}_{15} .

Here $S = S_{12} \cup S_3$, $\Delta_0 = TT_0 \cup Br_0$, $\Delta_1 = TT_1 \cup Br_1$, $\Delta_2 = TT_2 \cup Br_2$, $Id_{15} = Id_3 \cup Id_{12}$.

b. WL(
$$\mathfrak{X}_{15}$$
) $\cong \mathcal{M}_{15}$.

Proof. We claim that $\operatorname{Aut}(\mathfrak{X}_{15}) \cong A_5 = \langle g_1, g_2, g_3 \rangle$. Here

$$g_1 = (0, 1, 3)(2, 5, 9)(4, 6, 10)(7, 8, 11)(12, 13, 14)$$

$$g_2 = (0, 2, 6)(1, 4, 8)(3, 7, 5)(9, 11, 10)(12, 14, 13)$$

are our initial generators of (A_4, Ω_{15}) , while g_3 together with g_1, g_2 generates the group A_5 , here

$$g_3 = (1,3)(2,5)(4,13)(6,12)(7,11)(10,14).$$

While the results were attained with the aid of GAP, easy hand inspection may be done by the reader. Again, b follows from the previous considerations. \Box

For the reader's convenience, below we provide the diagram of the graph Δ_1 (see Figure 33) on the same canvas of the diagrams which were presented in Section 9. Note that the graph Δ_0 in the current description coincides with the classical diagram of Δ .

Proposition 10.10. a. Any union of the truncated tetrahedron with a bridge in the pregraph Pre_{15} provides an isomorphic copy of the DTG Δ .

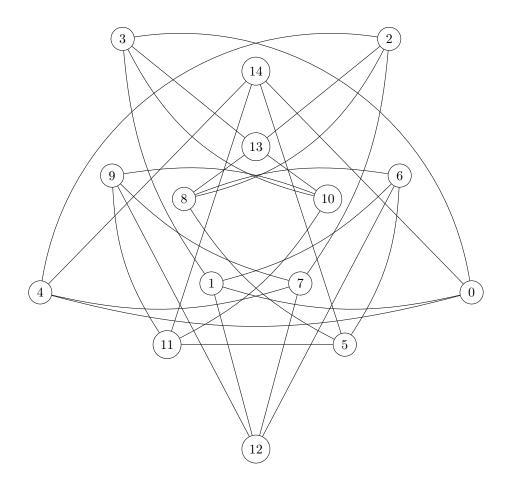


Figure 34: Basic graph Δ_1^1 as merging of colors in Pre_{15}

- b. There are 9 copies of the graph Δ , which appear as unions of colors of Pre_{15} .
- c. The group $CAut(Pre_{15})$ acts transitively on the set of 9 copies of Δ , which may be glued from the colors of Pre_{15} .

Proof. As it was mentioned before, the result originally was obtained with the aid of GAP. Nevertheless we invite the reader to witness the proof as follows.

Consider the permutation $g_4 = (1, 10)(2, 6)(3, 7)(4, 11)(8, 9)(12, 14)$ acting on the set Ω_{15} . Check that \tilde{g}_4 , the induced action of g_4 on the colors of Pre_{15} , preserves TT_0 as well as Br_0 . This implies that $\langle A_4, g_4 \rangle$ is a group of order 24, which is isomorphic to S_4 .

Thus, the observed group serves as the stabilizer of one copy of Δ , which is glued from colors of Pre_{15} . Because its index in CAut (Pre_{15}) is equal to 9, we justify c). This, evidently, implies a) and b).

At this point all details in a required "constructor", that is unicolor graphs of Pre_{15} are obtained. Also some properties of certain details are established. We go toward understanding of all Jordan rank 5 schemes, which can be glued from the presented constructor set.

11 Switching between non-proper and proper Jordan schemes of order 15

Using the unicolor graphs in the selected copy of Pre_{15} , let us consider all possibilities to get, as mergings of Pre_{15} , color graphs of rank 5 consisting of Id_{15} , the spread $S = S_{15}$, and three copies of a regular graph of valency 4. For a moment no extra requirements are formulated for the obtained merging.

Clearly, we are forced to glue Id_{12} with Id_3 , as well as S_3 with S_{12} . Thus the only remaining degree of freedom is to make an assignment between three bridges and three graphs of valency 3 on the continent.

- **Proposition 11.1.** a. There exist exactly six possibilities to glue from the unicolor graphs of Pre_{15} a rank 5 color graph consisting of five regular graphs of valencies $1, 2, 4^3$, one of them the identity Id_{15} , another one $S_{15} = 5 \circ K_3$.
 - b. At least one of the above possibilities provides a copy of a non-proper Jordan scheme NJ_{15} of rank 5.
 - c. In fact there are at least three copies of NJ_{15} , which are obtained as mergings of Pre_{15} .

Proof. Part a) is evident, because there are exactly 3! = 6 bijections between the bridges and the graphs of valency 3 on the continent.

One way to prove b) is to rely on Proposition 10.8. Another way would be to rely on the use of a computer, showing that a suitable merging satisfies our requirements.

To prove c), let us remember the history of the described copy of NJ_{15} in terms of Pre_{15} . Then we consider the action of $CAut(Pre_{15})$ on the colors of Pre_{15} and conclude that this NJ_{15} is in the orbit of length 3. Because the action of $CAut(Pre_{15})$ on the colors is induced by the action of $CAut(Pre_{15})$ on the set Ω_{15} , all three color graphs in the obtained orbit are combinatorially isomorphic.

It remains to understand what is going on with the three other rank 5 color graphs which are glued from Pre_{15} . For this purpose let us introduce on Pre_{15} the combinatorial operation of *bridge switching*, denoted by Sw_i , i = 0, 1, 2. The switching Sw_i preserves the bridge Br_i and transposes the two other bridges. Note that, by definition, each switching Sw_i fixes all other unicolor graphs. We also do not claim that the operation Sw_i is induced by a suitable permutation acting on 15 points. Clearly, all switchings generate the symmetric group S_3 acting faithfully on the set of bridges. Taking into account that each element of this group S_3 acts on the set of colors of Pre_{15} , we are allowed to consider the group (\tilde{S}_3, Pre_{15}) . Here the notation \tilde{S}_3 stresses that the group acts on the colors, however this time not on the vertices of Pre_{15} .

Proposition 11.2. a. Each transposition Sw_i from (\tilde{S}_3, Pre_{15}) moves the color graph NJ_{15} to another rank 5 color graph $J_{15,i}$, which is a merging of Pre_{15} .

- b. Each graph $J_{15,i}$, $i \in \{0, 1, 2\}$, contains three isomorphic copies of the regular graph Δ of order 15 and valency 4.
- c. Each element of the cyclic subgroup $(\tilde{\mathbb{Z}}_3, Pre_{15})$ moves the graph NJ_{15} to another isomorphic copy of this graph.
- d. The group (\hat{S}_3, Pre_{15}) has two orbits of lengths 3 each on color graphs of rank 5, consisting of the images of NJ_{15} and graphs in the set $\{J_{15,0}, J_{15,1}, J_{15,2}\}$.
- e. All color graphs in the second orbit of length 3 are combinatorially isomorphic.

Proof. Parts a, b, d, e are simply reformulations of previous result in combination with the definition of switching and Part c.

To prove c, consider the structure of $\operatorname{CAut}(Pre_{15})$ and conclude that the cyclic group of order 3, which acts only on the island, is a subgroup of group $\operatorname{CAut}(Pre_{15})$ in its action on Ω_{15} .

Corollary 11.3. The cyclic group of rotations on the island cyclically moves the three copies of NJ_{15} , which are glued from the "details" in Pre_{15} .

The proof appears as a combination of arguments in the two previous propositions. Let us now consider the color graph $J_{15,0} = \{Id_{15}, S_{15}, \Delta_0, \Delta'_1, \Delta'_2\}$, here the edge set of Δ'_1 consists of the relations $R_1, R_3, R_4, R_{14}, R_{16}$, the edge set of Δ'_2 of the relations $R_7, R_{10}, R_{11}, R_{12}, R_{15}$. At the same time the copy Δ_0 is formed by $R_2, R_5, R_6, R_{13}, R_{17}$.

For all three copies the relations $R_0 \cup R_{18}$ form the graph Id_{15} , while the relations R_8, R_9, R_{19}, R_{20} provide a common spread $S = S_{15}$ for all the graphs $\Delta_0, \Delta'_1, \Delta'_2$.

Proposition 11.4. The introduced color graph $J_{15,0}$ is a proper Jordan scheme of order 15 and rank 5.

Proof. At this point the proof can be obtained with the aid of a computer or via routine hand computations. \Box

We refer to the next section for a more interesting proof.

Proposition 11.5. All color graphs $J_{15,0}, J_{15,1}, J_{15,2}$ provide isomorphic copies of proper Jordan scheme of order 15 and rank 5.

Proof. This follows from Proposition 11.4 together with the same argument which were used to justify Proposition 11.2. \Box

Finally, following the style accepted in this text, we present the diagram of the graph Δ'_1 , see Figure 34. The graph Δ'_1 together with its mate Δ'_2 and the initial graph Δ_0 provide the trio or requested DTG's, forming a copy $J_{15,0}$ of the proper Jordan scheme of order 15.

In principle, the diagram of Δ'_2 may be also provided at this place. It is however omitted, stressing the fact that at the current stage functions of the redundant set of the depicted diagrams are practically exhausted.

A new, more formal style of the presentation is approached, starting from the next section.

Recall that on the current canvas the graph Δ_0 coincides with the canonical copy of Δ depicted before.

12 J_{15} is a proper Jordan scheme: Formal proofs

In the previous section we introduced the color graph $J_{15} = J_{15,0}$, which was obtained from the copy NJ_{15} of non-proper Jordan scheme of order 15 with the aid of the switching Sw_0 . Recall that this operation of switching leads to a new color graph $J_{15,0}$. It has three basic graphs isomorphic to the DTG Δ , namely $\Delta_0, \Delta'_1, \Delta'_2$, where $\Delta'_1 = Sw_0(\Delta_1), \Delta'_2 = Sw_0(\Delta_2)$. In addition, the graph $J_{15,0}$ contains the spread S, which coincides with the spread of NJ_{15} and the relation Id₁₅. As was discussed earlier, we are already aware that $J_{15,0}$ is also a Jordan scheme. Here we aim to justify this fact on a purely theoretical level. The advantage of the proof below is that the idea will also work for more general situation.

Let us call the DTG Δ_0 direct, and call Δ'_1, Δ'_2 skew unicolor graphs in $J_{15,0}$. Note that this definition is conditional, reflecting the history of the appearance of $J_{15,0}$ (this time from NJ_{15} with the aid of the operation Sw_0). In principle, the same color graph $J_{15,0}$ my be obtained from another initial copy of NJ_{15} , using another operation of switching.

Lemma 12.1. Let $\mathfrak{S} = (\Omega, \{ \mathrm{Id}_n, S, R_0, R_1, R_2 \})$ be a symmetric regular coloring of the complete graph with the vertex set Ω , $|\Omega| = n$. Denote $R = R_0 \cup R_1 \cup R_2$. Assume that for any $i \in \{0, 1, 2\}$ the merging $\mathfrak{S}_i = (\Omega, \{ \mathrm{Id}_n, S, R_i, R \setminus R_i \})$ is an association scheme. Then \mathfrak{S} is a Jordan scheme.

Proof. Denote the adjacency matrices of the unicolor graphs as follows: $I_n = A(\mathrm{Id}_n)$, B = A(S), $A_i = A(R_i)$, i = 0, 1, 2, A = A(R). Denote by \mathcal{A} the linear span of the introduced matrices. By assumption, $\mathcal{A}_i = \langle I_n, B, A_i, A - A_i \rangle$ is the BM-algebra of an AS \mathfrak{S}_i . By Proposition 3.6 it is sufficient to show that for any two basic matrices $A_i, A_j \in \mathcal{A}$ the square $(A_i + A_j)^2$ belongs to \mathcal{A} .

If i = j, then $(A_i + A_j)^2 \in \mathcal{A}_i \subseteq \mathcal{A}$. In the case of $i \neq j$ we distinguish two cases.

- One of the two matrices, say A_j , is B. Then $(B + A_i)^2 \in \mathcal{A}_i \leq \mathcal{A}$.
- Both A_i, A_j are distinct from B. In this case $(A_i + A_j) \in \mathcal{A}_k$, where $k \neq \{i, j\}$. Therefore $(A_i + A_j)^2 \in \mathcal{A}_k \subseteq \mathcal{A}$.

Proposition 12.2. The introduced color graph $J_{15} = J_{15,0}$ is a Jordan scheme.

Proof. According to its construction, the unicolor graphs of J_{15} are Id₁₅, a spread, and three copies of the imprimitive antipodal DTG Δ . Each of these copies generates an AS of order 15 and rank 4 with basic graphs Id₁₅, S, a suitable DTG and its "anti-spread" complement. Thus we can apply Lemma 12.1 and get the requested result.

Proposition 12.3. The Jordan scheme $J_{15} = J_{15,0}$ is proper.

Proof. At this moment we provide just a brief outline. Remembering the obtained structure of J_{15} via the model "island and continent", we may present all basic matrices of J_{15} in block form with submatrices of size $x \times y$, $x, y \in \{3, 12\}$. Manipulation with these matrices allows to prove that WL(\mathcal{A}) is a CC with two fibers of sizes 3 and 12.

Remark 12.4. An interested reader may fulfill the suggested calculations on first reading. We warn however that the requested result will be proved in a more general form later on.

Going toward this announced general situation, let us first consider one more proper Jordan scheme J_{24} of rank 5 and order 24.

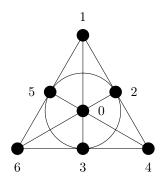


Figure 35: Diagram of the Fano plane PG(2,2)

13 The Klein graph of order 24 and valency 7

The example of the proper Jordan scheme J_{24} , which is now approached, played quite a significant role in order to understand how the object J_{15} appears as the initial member of the first infinite class of proper Jordan schemes of rank 5.

Here again we face as basic graphs three isomorphic copies of an antipodal distance regular cover of a complete graph. In addition, an extra advantage of the appearing DRG is that it is also well-known in the framework of classical map theory.

Thus at the beginning we refer to the genus 3 orientable surface which is usually represented as the Klein quartic. On this surface there appears the Klein map with 24 heptagonal faces and 56 vertices. Its Schläfli symbol is $\{7,3\}_8$. The point graph of this map, the *cubic Klein graph* with 56 vertices, has number $Fo_{56}B$ according to the famous Foster census [Fos88]. The description of this graph goes back to the classical paper [Kle78].

The dual Klein graph Kle₂₄ has the above 24 heptagons as vertices, two heptagons are adjacent if they have a common edge. Both Klein graphs have isomorphic automorphism groups of order 336, while the symmetry group of both maps is twice smaller and is isomorphic to the second smallest non-abelian simple group (of order 168), having incarnations $PSL(3,2) \cong PSL(2,7)$.

A number of beautiful properties of the Klein maps and related mathematical structures are considered in a remarkable collection of papers [Lev99]. It contains essays written by leading experts in Geometry, Number Theory, Geometric Group Theory, Invariant Theory, etc. This masterpiece appears on the edge between science and art, see e.g., the paper by Fields medalist W.P. Thurston, considering properties of the sculpture at MSRI, created by Helmut Ferguson. The collection also contains translations into English of the original paper [Kle78] by F. Klein.

For us it was quite convenient to construct the graph Kle₂₄, using the standard COCO methodology. Initial objects on this way were the Fano plane PG(2, 2), its incidence graph, well-known under the name *Heawood graph* denoted by \mathcal{H}_{14} , as well as Aut(PG(2, 2)) = PSL(3, 2), regarded as a permutation group of degree 7 and order 168. We rely on the classical representation of the Fano plane with the aid of the Singer cycle (0, 1, 2, 3, 4, 5, 6) and difference set $\{1, 2, 4\}$, leading to the famous diagram below. Knowledge of group-theoretical information, related to PSL(3, 2) = Aut(PG(2, 2)), such as in [Pfe97] and [Vis07], and especially in [JL93], is also helpful.

Proposition 13.1. Let (G, [0, 6]) be the automorphism group of the classical model of the Fano plane, as above. Then

- a. $Z(G, [0, 6]) = \frac{1}{168}(x_1^7 + 21x_1^3x_2^2 + 56x_1x_3^2 + 42x_1x_2x_4 + 48x_7);$
- b. $G = \langle (0, 1, 2, 3, 4, 5, 6), (1, 2)(3, 6) \rangle;$
- c. For elements of order 1,2,3 and 4 the relation of similarity in S_7 coincides with the relation of conjugacy in G;

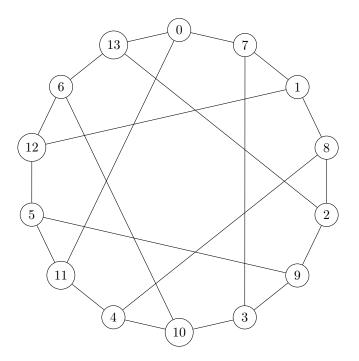


Figure 36: The Heawod graph \mathcal{H}_{14} , the incidence graph of PG(2,2)

d. Permutations of order 7 split into two conjugacy classes of size 24 each;

e. An element of order 7 and its inverse lie in different conjugacy classes.

Proof. In principle, the proof might be a helpful straightforward exercise on the intersection between permutation group theory, character theory and finite geometries. Nevertheless, the reader is welcome to consult the sources mentioned above, which provide all necessary information. Here we refer to permutations g_1, g_2, g_3, g_4 as representatives of the conjugacy classes of elements of orders 2, 3, 4 and 7, respectively.

$$g_1 = (2, 4)(5, 6),$$

$$g_2 = (1, 2, 4)(3, 6, 5),$$

$$g_3 = (1, 2, 3, 6)(4, 5),$$

$$g_4 = (0, 1, 2, 3, 4, 5, 6)$$

Now we turn to the consideration of the Heawood graph \mathcal{H}_{14} , which is depicted in Figure 36. Note that the line $\{0, 1, 3\}$ is denoted by 7; images of this line with respect to the permutation g_4 , acting on points, are denoted by elements from [7, 13] consecutively, such that the permutation $\tilde{g}_4 = (0, 1, 2, 3, 4, 5, 6)(7, 8, 9, 10, 11, 12, 13)$ is an automorphism of \mathcal{H}_{14} of order 7.

Note also that an involution t = (0,7)(1,13)(2,12)(3,11)(4,10)(5,9)(6,8) clearly belongs to $K = \operatorname{Aut}(\mathcal{H}_{14})$. Moreover the group $D_7 = \langle \tilde{g}_4, t \rangle$ is the stabilizer of the Hamilton cycle in \mathcal{H}_{14} , visible on its diagram, presented in Figure 36. This observation allows to consider one of the remarkable properties of the Heawood graph, see, e.g., the home page of Andries Brouwer [Bro].

Proposition 13.2. *a.* $K = Aut(\mathcal{H}_{14}) \cong PGL(2,7)$ is a group of order 336.

- b. The Heawood graph is a bipartite DTG with the parameters (3,2,2;1,1,3).
- c. Each Hamilton cycle in \mathcal{H}_{14} uniquely splits into two perfect matchings.

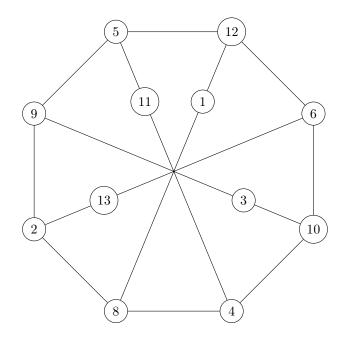


Figure 37: Induced subgraph by $V(\mathcal{H}_{14}) \setminus \{0,7\}$




Figure 38: Backtracking search of matchings containing the edge $\{0,7\}$

- d. The graph \mathcal{H}_{14} contains exactly 24 Hamilton cycles, on which the group K acts transitively. The stabilizer of one such cycle is a regular action of the dihedral group D_7 of order 14.
- e. \mathcal{H}_{14} contains exactly 24 perfect matchings. Each matching is the complement of a corresponding Hamilton cycle.
- f. The 24 matchings of \mathcal{H}_{14} split into 8 sets of three pairwise edge-disjoint matchings. The union of any two matchings in each set forms Hamilton cycle.
- g. The action of K on the set of eight sets of matchings is similar to the action of PGL(2,7) on the projective line PG(1,7).

Proof. For a, b, see [BCN89] as well as [GR01], p.97. To prove c note that \mathcal{H}_{14} is a bipartite graph, which is the incidence graph of a symmetric design.

It is clear from the visual arguments mentioned above that \mathcal{H}_{14} conntains at least one orbit of Hamilton cycles of length 24, with a representative given in Figure 36. Thus there is also at least one orbit \mathcal{O} of 24 matchings. Clearly, each edge of \mathcal{H}_{14} appears in 8 matchings exactly from \mathcal{O} . Let us fix an edge of \mathcal{H}_{14} , say $\{0, 7\}$ and construct the subgraph of \mathcal{H}_{14} induced by $V(\mathcal{H}_{14}) \setminus \{0, 7\}$, see Figure 37. A bit annoying, though simple brute force inspection, see Figure 38, shows that there are exactly 8 extensions of $\{0, 7\}$ to a perfect matching. This proves d and e.

For the proof of f consider the Hamilton cycle visible in Figure 36. Split it into two matchings M_1 and M_2 and join to them the matching M_0 , also visible in the picture. Check that $M_0 \cup M_1$ and $M_0 \cup M_2$ are also Hamilton cycles.

Finally, we get eight sets of disjoint matchings, three matchings in each set. The group K acts on the set of these sets faithfully, as well as the group PSL(2,7) of order 168. Thus we get one more incarnation of the classical isomorphism $PSL(2,7) \cong PGL(3,2) \cong PSL(3,2)$, cf., e.g., [Hir98], p.144.

Corollary 13.3. The group K is isomorphic to PGL(2,7).

Proof. This fact was already discussed implicitly. Now it follows from the well-known catalogue of primitive permutation groups of small degree, e.g., [DM96].

In the next section we will investigate the imprimitive action $(PSL(3,2),\Omega)$, where Ω is the unique orbit of perfect matchings of \mathcal{H}_{14} , which, as we now know, has length 24. Clearly, the stabilizer of an element in this action is isomorphic to \mathbb{Z}_7 and acts semiregularly on the set [0, 13], regarded as the vertex set of \mathcal{H}_{14} . Recall that M_0 is the matching visible in Figure 36.

Proposition 13.4. Let $\Omega = \Omega_{24}$ be the set of perfect matchings of the Heawood graph \mathcal{H}_{14} . Let $\mathbb{Z}_7 = \langle \tilde{g}_4 \rangle$, where $\tilde{g}_4 = (0, 1, 2, 3, 4, 5, 6)(7, 8, 9, 10, 11, 12, 13)$. Then

- Z₇ has on Ω six orbits of lengths 1,1,1,7,7,7. The representatives of these orbits are matchings M₀, M₁, M₂, M₃, M₄, M₅, respectively. Here M₁ is the matching containing the edge {0,7}, M₂ contains {0,13}, while their union is the Hamiltonian cycle visible in Figure 36
- The matchings M_3, M_4, M_5 are as follows:

$$\begin{split} M_3 &= \{\{0,7\},\{1,8\},\{2,13\},\{3,9\},\{4,10\},\{5,11\},\{6,12\}\}\\ M_4 &= \{\{0,7\},\{1,12\},\{2,8\},\{3,10\},\{4,11\},\{5,9\},\{6,13\}\}\\ M_5 &= \{\{0,7\},\{1,12\},\{2,13\},\{3,9\},\{4,8\},\{5,11\},\{6,10\}\} \end{split}$$

• The intersection of the edge set of the considered matchings with

 $M_0 = \{\{0, 11\}, \{1, 12\}, \{2, 13\}, \{3, 7\}, \{4, 8\}, \{5, 9\}, \{6, 10\}\}\$

has sizes 7,0,0,1,2,4, respectively.

Proof. Check that three more matchings, besides those from the set $\{M_0, M_1, M_2\}$, indeed are matchings of \mathcal{H}_{14} . Clearly, none of them is preserved by \mathbb{Z}_7 . Because their intersections with M_0 have different size, they belong to distinct orbits of (\mathbb{Z}_7, Ω) . As $3 \cdot 1 + 3 \cdot 7 = 24$, we covered all orbits of $(\mathbb{Z}_7, \Omega_{24})$.

We still did not provide our combinatorial definition of the Klein graph Kle₂₄.

Proposition 13.5. Let $\Omega = \Omega_{24}$ be the set of 24 matchings of \mathcal{H}_{14} . Let $(PSL(3,2),\Omega)$ be the transitive action of degree 24. Then:

- a. The group $(PSL(3,2),\Omega)$ has rank 6 with subdegrees $1^3, 7^3$.
- b. This action is imprimitive with the imprimitivity system consisting of eight blocks of size 3.
- c. The 2-closure is twice larger, has order 336 and is isomorphic to the group PGL(2,7).
- d. The color group $CAut(\mathcal{M}_{24}) = V(PSL(3,2),\Omega_{24})$ is isomorphic to the group $PGL(2,7) \times \mathbb{Z}_3$ of order 1008.
- e. The algebraic group $AAut(\mathcal{M}_{24}) \cong S_3$ and has order 6.

Proof. The results were obtained with the aid of a computer, though there is a good potential to get them independently by nice reasonings. \Box

- **Proposition 13.6.** a. The three basic graphs of valency 7 in the above rank 6 AS \mathcal{M}_{24} are isomorphic.
 - b. All these graphs, denoted by Kle_{24} , are distance regular covers of K_8 with the intersection array (7,4,1;1,2,7).
 - c. The graph Kle_{24} is not distance-transitive.

Proof. Part a follows from the transitivity of $CAut(\mathcal{M}_{24})$ on the basic graphs of valency 7. A nice consideration of Kle_{24} as a DRG appears in [Jur95]. Part c also follows from the structure of $CAut(Kle_{24})$.

We postpone further discussion of all structures presented here to the concluding sections.

Remark 13.7. A. Jurišić proved in [Jur95] the uniqueness of a distance regular antipodal cover of K_8 . This graph is locally a heptagon. Thus this result provides a purely combinatorial definition of the DRG Kle₂₄ which does not depend on any activities with the Klein quartic or, alternatively, with the Heawood graph. Nevertheless we included the current section into the text, considering it as a kind of a reasonably interesting deviation.

14 The proper Jordan scheme J_{24} of order 24

The Klein graph Kle_{24} is a crucial ingredient in the description of the structures to be presented in the current section. Before it was described implicitely. For this purpose the graph \mathcal{H}_{14} was considered. Although the Heawood graph is a remarkable object of an independent interest it was playing just an auxiliary role toward Kle_{24} .

Now the Klein graph will be constructed directly and, moreover, it will appear as a basic graph of two Jordan schemes NJ_{24} and J_{24} of order 24. Three parallel models will be presented. Each time the obtained computer aided data will be supplied by a sketch of reasonings supporting it. Full details of the related proofs will be left to the reader.

One of the models will be called the local model. It will appear in the same methodology "island and continent". The continental part of Kle_{24} turns out to be a vertex transitive graph Jur_{21} of order 21 and valency 6. The diagram of Jur_{21} , to be presented, is very similar in spirit to the one given by A. Jurišić in [Jur95], p. 32. This justifies the selected notation. The graph

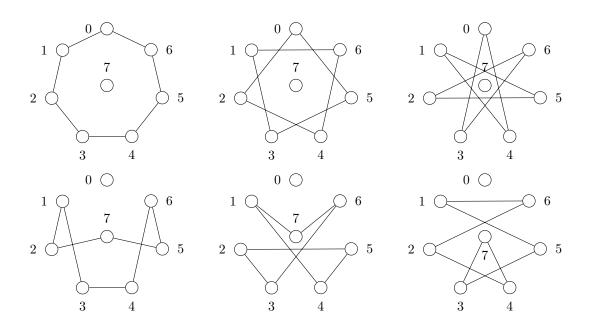


Figure 39: Representatives of orbits of the stabilizer of cycle C_0 in PGL(2,7)

 Jur_{21} will be an analogue of the truncated tetrahedron TT. The two graphs together will serve to prepare the reader to the acquaintance with a more general paradigm.

Let us start with the group G = PGL(2,7), in order to describe Model A. G is a 3-transitive permutation group of order 336, acting on the set [0,7]:

$$G = \langle a_7, b_7, d_8 \rangle$$

$$a_7 = (0, 1, 2, 3, 4, 5, 6)$$

$$b_7 = (1, 3, 2, 6, 4, 5)$$

$$d_8 = (0, 7)(1, 6)(2, 3)(4, 5).$$

(Notation here is shifted to [0, 7] according to COCO style, in comparison with the action on [1, 8] used by Ch. Sims.)

Using COCO, we construct the induced action (\tilde{G}, Ω_A) on the set $\Omega_A = \Omega_{24,A}$ of the images of the canonical cycle C_0 , depicted in Figure 39.

- **Proposition 14.1.** a. The AS $\mathcal{M}_{24} = V(\tilde{G}, \Omega_A)$ is a rank 6 non-commutative scheme with valencies $1^3, 7^3$
 - b. The representatives of the orbits of the stabilizer of the cycle C_0 are depicted in Figure 39.
 - c. The symmetrization NJ_{24} of $V(\tilde{G}, \Omega_A)$ is a non-proper rank 5 Jordan scheme NJ_{24} .
 - d. The group (\tilde{G}, Ω_A) is 2-closed.

Proof. The representatives were obtained with the aid of COCO. Clearly, they belong to different orbits. Simple counting confirms that all 2-orbits are obtained. This proves a, b. Non-commutativity, which follows from COCO protocols, may be confirmed by hand. The proof of c is evident.

The computer-aided proof of d will be accessed again below.

Let us now approach the stabilizer G_7 of the group G. Clearly, $G = \langle a_7, b_7 \rangle = AGL(1,7)$ acts sharply 2-transitively on the set [0, 6]. Now consider $\Omega_B = \Omega_{B,21} \cup \Omega_{B,3}$. Here, $\Omega_{B,21}$ is the edge set of the complete graph K_7 with the vertices [0, 6], $\Omega_{B,3} = \{C_0, C_1, C_3\}$ as in the first row of Figure 39. The next result was again obtained with the aid of COCO.

- **Proposition 14.2.** a. The Schurian CC $Y_{24} = Y_{B,24} = V(G_7, \Omega_B)$ has two fibers of length 21 and 3 and rank 21.
 - b. $\operatorname{Aut}(Y_{24}) = G_7$ is the same group of order 42.
 - c. The CC Y_{24} has 27 AS mergings, among them three non-commutative rank 6 mergings with the valencies 1^3 , 7^3 and the group of order 336, which are all isomorphic.
 - d. There are nine rank 4 AS mergings which provide non-Schurian metrical schemes with valencies 1,7,14,2.
 - e. All mergings in d are combinatorially isomorphic.
 - f. The symmetrization \tilde{Y}_{24} is a rank 13 color graph.

Proof. As was mentioned, the results are again a combination of diverse kinds of activities. Some of them imitate the previous job for Y_{15} . The proof for e follows from [Jur95].

Let us now focus our attention on the continent $\Omega_{B,21}$ consisting of edges of K_7 . Starting from a suitable copy of Kle₂₄, as above, we may restrict it to $\Omega_{B,21}$ and consider the induced subgraph Kle₂₁ of Kle₂₄.

- **Proposition 14.3.** a. The graph Kle_{21} is a vertex-transitive graph of valency 6 with the automorphism group of order 42.
 - b. The $WL(Kle_{21})$ is a Schurian rank 12 AS with valencies $1^3, 2^9$; it coincides with the centralizer algebra of $(AGL(1,7), \Omega_{B,21})$.
 - c. The graph Kle_{21} appears as a union of three 2-orbits of the group AGL(1,7), one of them symmetric disconnected, which defines the graph $3 \circ K_7$.
 - d. Two other 2-orbits, forming Kle₂₁, are antisymmetric and connected, thus their symmetrization provides a graph of valency 4.
 - e. The graph Kle_{21} is isomorphic to the graph Jur_{21} , as it appears in [Jur95].

Proof. Parts a, b were obtained with the aid of COCO. A computer-free proof is left as an exercise to the reader.

For the proof of the remaining parts consider the diagram below. Figure 40 presents the selected 2-orbit R_1 , which defines the graph $3 \circ C_7$. Vertices $\{a, b\}$ are denoted ab. To explain it, let us start from the canonical cycle C_0 on [0, 6]. The vertices in the middle cycle are edges in C_0 , two vertices are adjacent if they form a consecutive path of length 2 in C_0 . In a similar manner the remaining cycles in this figure can be explained.

Figure 41 keeps the same notation as in the previous diagram. The more sophisticated relation \tilde{R}_2 that is depicted here may be described in a reasonably human-friendly wording as well as more formally.

In order to describe the relations R_1 and \tilde{R}_2 theoretically, we define an absolute value on $F = \mathbb{Z}_7$: For $x \in F$ define

$$|x| = \{x, -x\}.$$

We can extend multiplication in F to absolute values, by $\alpha \cdot |x| = |\alpha x|$.

We take as vertices unordered pairs in F. Two pairs $\{a, b\}, \{c, d\}$ are in relation R_1 if they have one element in common, and they span the same distance:

$$(\{a,b\},\{c,d\}) \in R_1 \iff |\{a,b\} \cap \{c,d\}| = 1 \land |a-b| = |c-d|.$$

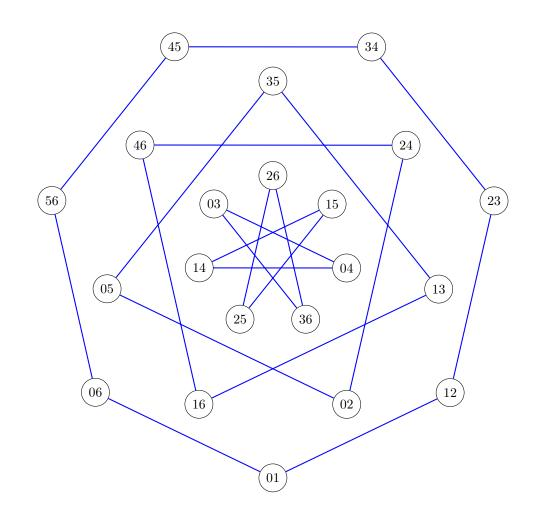


Figure 40: 2-orbit R_1 of $(G_7, \Omega_{B,21})$

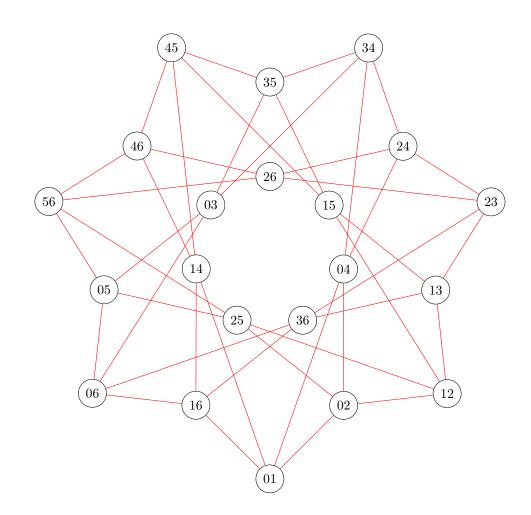


Figure 41: Symmetrized 2-orbit \tilde{R}_2 of $(G_7, \Omega_{B,21})$

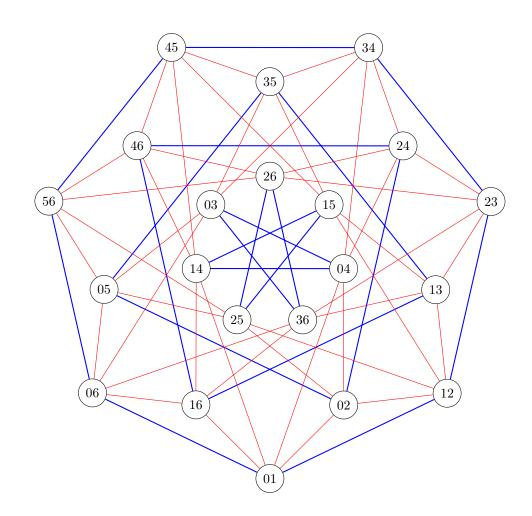


Figure 42: The graph Kle_{21}

$$\begin{array}{l} (\{0,1\},\{2,6\},\{3,5\})\\ (\{0,2\},\{4,5\},\{3,6\})\\ (\{0,3\},\{4,6\},\{1,2\})\\ (\{0,4\},\{1,4\},\{5,6\})\\ (\{0,5\},\{2,4\},\{1,4\})\\ (\{0,6\},\{1,5\},\{2,4\})\\ (\{1,6\},\{3,4\},\{2,5\}) \end{array}$$

Table 6: Permutations of order 3 on $E(K_7)$ defining the imprimitivity system of \mathcal{M}_{21}

If two pairs are in relation \hat{R}_2 they also need to have one element in common. Here, $\{a, b\}$ is in relation to $\{b, c\}$ if either |a - c| = |a - b|, or |a - c| = |b - c|. We get four neighbors for each vertex.

Note that both relations are invariant under addition and multiplication of constants, i.e., under AGL(1,7).

Observing the two figures implies a proof of c and d. To prove e, the reader is welcome to overlay both figures and to realize that the result literally coincides with Figure 3.4 b) in [Jur95]. \Box

Proposition 14.4. The imprimitive system of the AS $\mathcal{M}_{21} = V(AGL(1,7), \Omega_{B,21})$ is presented in Table 6. We use the same notation as in the diagrams above.

Proof. The group AGL(1,7) has one conjugacy class of subgroups of order 3. It consists of seven groups. The members of this conjugacy class bijectively correspond to the blocks of the system presented in the list.

Remark 14.5. In Table 6 on purpose we present permutations of order 3 on the set E_{K_7} .

In a manner similar to the description of the graph Kle₂₁, eight more isomorphic copies invariant under the group (AGL(1,7), [0,6]) may be constructed. Taking two suitable copies (details omitted on purpose) we can consider the induced action of this group on the set $\Omega_{B,3} = \{C_0, C_1, C_3\}$ of the three 7-cycles defined above. This allows to describe three bridges between the island and continent very naturally: a bridge exists between a cycle and an edge if the cycle contains the edge. Clearly we get three stars $St_{1,7} = K_{1,7}$. Again the natural union of bridges with three selected copies of Kle₂₁ provides a non-commutative AS of rank 6. Switching with respect to one bridge provides a proper Jordan scheme J_{24} .

Proposition 14.6. *a.* The Models A and B of the Klein graph Kle₂₄ are isomorphic.

- b. Switching with respect to a bridge in the local model B provides a proper Jordan scheme J_{24} .
- c. All Jordan schemes of rank 5 invariant under $(AGL(1,7), \Omega_{B,24})$ are isomorphic to NJ_{24} or J_{24} .
- d. $\operatorname{Aut}(J_{24}) = AGL(1,7).$

Proof. The justification was obtained with the aid of a computer. In principle there is a possibility for a computer-free proof already on this stage. Nevertheless we warn the reader again that a more general proof will be given later on. \Box

Let us now, following P. Gunnells [Gun05], approach one more way toward J_{24} , with the aid of another global Model C.

So let $F_7 = \mathbb{Z}_7$ be the finite field of integers modulo 7. Consider the set $F_7^2 \setminus \{\vec{0}\}$ of non-zero vectors (a, b), $a, b \in F_7$. Two vectors \vec{x} , \vec{y} are called equivalent if $\vec{y} = \alpha \cdot \vec{x}$, $\alpha = \pm 1$ in F_7 . Let $\Omega_{C,24}$ be the set of equivalence classes with respect to this equivalence. Under the action of the multiplicative group F_7^* the set $\Omega_{C,24}$ splits into eight equivalence classes. Elements of each such class are called associates. Let $\vec{x} = (x_1, x_2)$, $\vec{y} = (y_1, y_2)$. Let us claim that the vertices \vec{x} and \vec{y} are adjacent in the graph $Gun(7, \alpha)$ if det $\begin{pmatrix} x_1 & x_2 \\ y_1 & y_2 \end{pmatrix} = \pm \alpha$, for $\alpha \in \{1, 2, 4\}$. Following Gunnells, the reader is welcome to fix a vertex $v \in \Omega_{C,24}$ and to observe that the set N(v) of its neighbors in $Gun(7, \alpha)$ induces a heptagon. The $v \cup N(v)$ is called a *cap* in [Gun05]; each cap is nothing but a wheel with center v and seven spokes to N(v). For a fixed equivalence class of three associates the graph $Gun(7, \alpha)$ can be decomposed to three induced wheels. (Note that, clearly, the consideration in [Gun05] is given for an arbitrary prime p, here we just used p = 7.)

- **Proposition 14.7.** a. The graphs $Gun(7, \alpha)$ for $\alpha \in \{1, 2, 4\}$ are isomorphic to the Klein graph Kle₂₄.
 - b. The color graph Gun(7), which is formed by $Gun(7, \alpha)$, $\alpha \in \{1, 2, 4\}$ and the graph $8 \circ K_3$ defined by associates, forms a Jordan scheme of rank 5 which is isomorphic to NJ_{24} .
 - c. Selecting one equivalence class of associates and its corresponding system of three caps we define the island Isl_{24,3} and the continent Con_{24,21}.
 - d. Manipulating with NJ_{24} in b with respect to the island and continent in c we obtain the proper Jordan scheme J_{24} .

Proof. Clearly Model C serves as a methodological link between Models A and B, providing a very natural way to a computer-free proof. The proof itself is again postponed to further sections. \Box

We once more refer to the closing sections for additional discussion of the structures considered currently.

15 General formulation of the model "Island and Continent" for rank 6 AS

Relying on the earned experience of constructing proper rank 5 Jordan schemes J_{15} and J_{24} , let us now approach a more general model.

Note that due to purely logistical reasons related to the way of the creation of the current version of the preprint, the notation for the relations used from now on differs from the previous one. Namely, thin relations are now denoted by R_i , while thick relations by Δ_i . At the end of the text the initial notation might be exploited as well again.

Let n = 3(m+1) and 3|(m-1). Assume that

$$\mathfrak{X}_n = (\Omega, \{R_0, R_1, R_2, \Delta_0, \Delta_1, \Delta_2\})$$

is a non-commutative rank 6 AS with three thin relations (that is, of valency 1) R_0, R_1, R_2 and three thick relations $\Delta_0, \Delta_1, \Delta_2$ of valency m, here $R_0 = Id_{\Omega}$ is the identity relation on the vertex set $\Omega = \Omega_n$ of cardinality n. Assume that the AS \mathfrak{X}_n has the following multiplication table:

$$R_i R_j = R_{i+j},\tag{1a}$$

$$R_i \Delta_j = \Delta_{i+j},\tag{1b}$$

$$\Delta_j R_i = \Delta_{j-i},\tag{1c}$$

$$\Delta_i \Delta_j = mR_{i-j} + \frac{m-1}{3} (\Delta_0 + \Delta_1 + \Delta_2); \tag{1d}$$

here and below all arithmetic on indices is done modulo three.

- **Proposition 15.1.** a. The basic graphs $(\Gamma_i = \Delta_i, \Omega)$, i = 0, 1, 2 are antipodal distance regular covers of the complete graph K_{m+1} .
 - b. The cyclic group $\mathbb{Z}_3 = \langle a \rangle$, $a = (\Delta_0, \Delta_1, \Delta_2)$, is a subgroup of the algebraic group $AAut(\mathfrak{X}_n)$.

Proof. For each $i \in \{0, 1, 2\}$ the multiplication rules imply a. The proof of b is also a straightforward implication.

Corollary 15.2. The symmetrization NJ_n of the AS \mathfrak{X}_n is a non-proper rank 5 Jordan scheme of order n.

Proof. This is an immediate consequence of the basic facts about the Jordan schemes, which were formulated in Section 3. \Box

Recall that the relations R_0, R_1, R_2 , regarded as square matrices of order n, form a multiplicative group of order 3 with respect to the multiplication of matrices, which is isomorphic to \mathbb{Z}_3 .

Lemma 15.3. The three thick graphs (Δ_i, Ω_n) in \mathfrak{X}_n , $i \in \mathbb{Z}_3$, are combinatorially isomorphic.

Proof. According to Equations 1, $R_i^{-1}\Delta_j R_i = R_i^{-1}\Delta_{j-i} = R_{-i}\Delta_{j-i} = \Delta_{j-2i}$. Now fix j = 0 and consider $i \in \{1, 2\}$.

Remark 15.4. Note that each adjacency matrix of a thin relation is a permutational matrix, thus its inverse is well-defined and is again a permutational matrix.

We will now show how to change the scheme \mathfrak{X}_n by switching the colors in order to get new color graphs.

Clearly, the relation $R_0 \cup R_1 \cup R_2$ on the set Ω is an equivalence relation E with m + 1 equivalence classes F_i , $0 \le i \le m$ of size 3. Each class F_i , regarded as a subset, is called a *fiber*. As was done in previous examples for n = 15 and n = 24, let us distinguish the last fiber F_m , to be called *island* $Isl_{n,3}$, and the union of all previous fibers, to be called *continent* $Con_{n,3m}$.

Such a distinguishing again allows to split the original five relations in NJ_n into ten relations on the set Ω_n . These ten relations are:

- Id_{3m} on the continent and Id_3 on the island;
- the spread Spr_{3m} on the continent, which is formed by the restriction of $R_1 \cup R_2$ on the set $Con_{n,3m}$;
- the spread Spr_3 on the island, which is obtained from $R_1 \cup R_2$ in the same manner;
- three bridges Br_i from the elements of $Isl_{n,3}$ to the vertices of $Con_{n,3m}$, each bridge is a bipartite graph with valencies 1 and m;
- three restrictions of the relations Δ_i on the continent, considered as regular graphs of valency m-1 and order 3m, and denoted by T_0, T_1, T_2 . Altogether we get 10 unicolor graphs.

It is necessary to clarify that, according to the properties of an antipodal cover of the the complete graph K_{m+1} , for each graph Δ_i , $i \in \{0, 1, 2\}$, the following property is satisfied. As soon as a fiber $F_m = \{x_0, x_1, x_2\}$ is selected, the sets of the neighbours of each vertex $x \in F_m$ form on the continent a subset of size m, and these three subsets form a partition of the vertex set of the continent. This implies that for each graph Δ_i the subgraph between the island and the continent, denoted by Br_i , is a bipartite graph with valencies m on the island and valencies 1 on the continent. The union of these three edge-disjoint bridges provides the complete bipartite graph $K_{3,3m}$.

Let us denote by Pre_n the rank 10 color graph formed by the described unicolor graphs. Note that in the current fashion the obtained *pregraph* Pre_n of order *n* does not appear via some group-theoretical considerations. It is defined in terms of the initial non-commutative rank 6 AS \mathfrak{X}_n , no matter if \mathfrak{X}_n is schurian or not.

Let us introduce the operations of switching Sw_i , where each switching is applied to the basic graphs Δ_i in a given symmetrization $\tilde{\mathfrak{X}}_n$: we remember that $\tilde{\mathfrak{X}}_n$ appears as a merging of colors in Pre_n . Indeed, $\Delta_i = T_i \cup Br_i$ for i = 0, 1, 2.

So the result $Sw_0(\Delta_0)$ is a triple $\{\Delta_0, \Delta'_{0,1}, \Delta'_{0,2}\}$, where the edge set of $\Delta'_{0,1}$ is $T_1 \cup Br_2$, while the edge set of $\Delta'_{0,2}$ is $T_2 \cup Br_1$, In other words, the result of Sw_0 in its action on \mathfrak{X}_n is a rank 5 color graph $J_{n,0}$ with the colors Id_n , $Spr_n = Spr_{n,3} \cup Spr_{n,3m}$, $\Delta_0, \Delta'_{0,1}, \Delta'_{0,2}$, which appears as a merging of Pre_n . Similarly we define two other switchings Sw_1 and Sw_2 with respect to graphs Δ_1 and Δ_2 , respectively. Each such operation will be called *switching of bridges*. It is worthy to note that although the initial object is a copy of \mathfrak{X}_n , in fact, the switching is obtained in the framework of Pre_n , while the definition of the pregraph depends on the selection of a fiber, which plays the role of the island.

Assume that the AS \mathfrak{X}_n is a rank 6 non-commutative AS with multiplication table 1. Let Pre_n be a rank 10 color graph obtained from \mathfrak{X}_n by selection of an island. Then, using switching, we get nine graphs Δ_0 , Δ_1 , Δ_2 , $\Delta'_{0,1}$, $\Delta'_{0,2}$, $\Delta'_{1,0}$, $\Delta'_{1,2}$, $\Delta'_{2,0}$, $\Delta'_{2,1}$. (Here in the notation $\Delta'_{i,j}$ the index *i* shows which thick graph Δ_i remains unchanged by the switching.)

Proposition 15.5. The graphs T_0, T_1, T_2 in Pre_n are combinatorially isomorphic.

Proof. It follows from the proof of Lemma 15.3 that the semiregular permutation h_1 of order 3, which moves cyclically each fiber in E, permutes the basic graphs $\Delta_0, \Delta_1, \Delta_2$ of \mathfrak{X}_n cyclically. (Here h_1 defines a directed graph of valency 1 with the adjacency matrix R_1 .) Take into account that $\Delta_i = Br_i \cup T_i$, $i \in \{0, 1, 2\}$. Also, all bridges Br_i are clearly combinatorially isomorphic. Note also that in the action of $\langle h_1 \rangle$ the bridges and the three graphs T_i form orbits, each of length 3. This, together with Lemma 15.3, implies the result.

Let $F_m = \{x_0, x_1, x_2\}, h_2 = (x_0, x_1, x_2) \in S_n$; in other words, h_2 is a permutation on Ω_n which acts as a 3-cycle on the island and fixes the continent pointwise.

Proposition 15.6. The permutation h_2 is a color automorphism of Pre_n .

Proof. All basic graphs on the continent are not touched by h_2 . The permutation h_2 preserves Id_3 and Spr_3 on the island. Finally it permutes the three bridges cyclically.

- **Proposition 15.7.** a. The permutations h_1, h_2 considered above generate an elementary abelian group E_9 of order 9, which acts on Ω_n .
 - b. The group E_9 is a subgroup of the color group $CAut(\mathfrak{X}_n)$.
 - c. The group E_9 acts regularly on the set of graphs consisting of Δ_i and $\Delta'_{i,j}$, $i, j \in \{0, 1, 2\}$, $i \neq j$.

Proof. Part a is evident. To prove b, reformulate Lemma 15.3 as the fact that $h_1 \in CAut(Pre_n)$. Then c follows from a and b and previous definitions.

Corollary 15.8. All nine graphs Δ_i , $\Delta'_{i,i}$ considered above are combinatorially isomorphic.

Proof. This clearly follows from Proposition 15.7.

16 Conditions for the existence of a proper rank 5 Jordan scheme

Let \mathfrak{X}_n be a non-commutative rank 6 AS with the multiplication table 1 as in the previous section. Let Pre_n be the rank 10 pregraph obtained from \mathfrak{X}_n after selection of a fiber F_m as the island. Let $J_{n,0}$ be the color graph of rank 5 with basic graphs Id_n , Spr_n , Δ_0 , $\Delta'_{0,1}$, $\Delta'_{0,2}$.

Proposition 16.1. The color graph $J_{n,0}$ forms a rank 5 Jordan scheme.

Proof. Merging any two thick relations in $J_{n,0}$ leads to a metric rank 4 AS generated by the remaining thick relation, regarded as an antipodal DRG. Now the result follows from Lemma 12.1.

Corollary 16.2. The color graphs $J_{n,1}$, $J_{n,2}$ are Jordan schemes isomorphic to $J_{n,0}$.

Proof. Use suitable permutations from $E_9 \leq \text{CAut}(Pre)$.

We use the following notation: We divide our point set Ω into $\Omega = \Omega_1 \cup \Omega_2$, where $\Omega_1 = Isl_{n,3}$, and $\Omega_2 = Con_{n,3m}$. For any binary relation Q on Ω , and $i, j \in \{1, 2\}$ we let Q_{ij} be the restriction $Q_{ij} = Q \cap (\Omega_i \times \Omega_j)$. Applying this to the relations R_i and Δ_i , i = 0, 1, 2, we get that¹

$$R_i = \begin{pmatrix} (R_i)_{11} & 0\\ 0 & (R_i)_{22} \end{pmatrix},$$
$$\Delta_i = \begin{pmatrix} 0 & (\Delta_i)_{12}\\ (\Delta_i)_{21} & (\Delta_i)_{22} \end{pmatrix}$$

Proposition 16.3. For any $i, j \in \mathbb{Z}_3$ it holds that

$$\begin{aligned} (\Delta_i)_{12}(\Delta_j)_{21} &= m(R_{i-j})_{11};\\ (\Delta_i)_{12}(\Delta_j)_{22} &= \frac{m-1}{3}J_{12};\\ (\Delta_i)_{22}(\Delta_i)_{21} &= \frac{m-1}{3}J_{21};\\ (\Delta_i)_{21}(\Delta_j)_{12} &= L \cdot (R_{i-j})_{22};\\ (\Delta_i)_{22}(\Delta_j)_{22} &= \frac{m-1}{3}(J_{22} - E_{22}) + m(R_{i-j})_{22} - L \cdot (R_{i-j})_{22} \end{aligned}$$

here $E = R_0 \cup R_1 \cup R_2$ and $L = (\Delta_0)_{21} (\Delta_0)_{12}$.

Proof. It follows from Equations (1) that $\Delta_i \Delta_j = mR_{i-j} + \frac{m-1}{3}(J-E)$. Writing this equality in a block-matrix form yields us

$$(\Delta_i)_{12}(\Delta_j)_{21} = m(R_{i-j})_{11};$$

$$(\Delta_i)_{12}(\Delta_j)_{22} = \frac{m-1}{3}J_{12};$$

$$(\Delta_i)_{22}(\Delta_i)_{21} = \frac{m-1}{3}J_{21};$$

$$(\Delta_i)_{21}(\Delta_j)_{12} + (\Delta_i)_{22}(\Delta_j)_{22} = \frac{m-1}{3}(J_{22} - E_{22}) + m(R_{i-j})_{22}.$$

This proves the first three rows of our statement.

Since the fifth row is a direct consequence of the fourth one, it remains only to prove the fourth row.

It follows from (1) that

$$(R_k)_{22}(\Delta_0)_{21} = (\Delta_k)_{21} = (\Delta_0)_{21}(R_{-k})_{11}$$

and

$$(\Delta_0)_{12}(R_k)_{22} = (\Delta_{-k})_{12} = (R_{-k})_{11}(\Delta_0)_{12}$$

. Therefore,

$$\begin{aligned} (\Delta_i)_{21}(\Delta_j)_{12} &= (\Delta_0)_{21}(R_{-i})_{11}(\Delta_0)_{12}(R_{-j})_{22} \\ &= (\Delta_0)_{21}(\Delta_0)_{12}(R_i)_{22}(R_{-j})_{22} \\ &= L \cdot (R_{i-j})_{22}. \end{aligned}$$

¹As usual, we do not distinguish between relations and their adjacency matrices.

To describe the structure of the matrix L we notice that the relation $(\Delta_0)_{21} = \Delta_0 \cap (\Omega_2 \times \Omega_1)$ is a surjective function from Ω_2 onto Ω_1 . Therefore $L = (\Delta_0)_{21} (\Delta_0)_{12} = (\Delta_0)_{21} (\Delta_0)_{12}^{\dagger}$ is an adjacency matrix of the kernel of the function $(\Delta_0)_{21}$. More precisely, two points $x', x \in \Omega_2$ are equivalent iff $\Delta_0(x') \cap \Omega_1 = \Delta_0(x) \cap \Omega_1$. This relation has 3 equivalence classes of size m. Thus the matrix L is permutation equivalent to $I_3 \otimes J_m$.

Since $|\Delta_0(x) \cap E(x)| = 1$ for all $x \in \Omega$, the relations L and E_{22} are orthogonal, i.e. any pair of their classes are intersecting by one element.

Theorem 16.4. The rank 5 Jordan scheme $J_{n,0}$ is a proper Jordan scheme

Proof. Let us compute the product $\Delta_0 \cdot \Delta'_{0,1}$ in block form:

$$\begin{aligned} \Delta_0 \cdot \Delta'_{0,1} &= \begin{pmatrix} O & (\Delta_0)_{12} \\ (\Delta_0)_{21} & (\Delta_0)_{22} \end{pmatrix} \begin{pmatrix} O & (\Delta_2)_{12} \\ (\Delta_2)_{21} & (\Delta_1)_{22} \end{pmatrix} \\ &= \begin{pmatrix} (\Delta_0)_{12}(\Delta_2)_{21} & (\Delta_0)_{12}(\Delta_1)_{22} \\ (\Delta_0)_{22}(\Delta_2)_{21} & (\Delta_0)_{21}(\Delta_2)_{12} + (\Delta_0)_{22}(\Delta_1)_{22} \end{pmatrix} \end{aligned}$$

To compute the latter matrix we use formulae of Proposition 16.3:

$$(\Delta_0)_{12}(\Delta_2)_{21} = m(R_1)_{11};$$

$$(\Delta_0)_{12}(\Delta_1)_{22} = \frac{m-1}{3}J_{12};$$

$$(\Delta_0)_{22}(\Delta_2)_{21} = \frac{m-1}{3}J_{21}$$

and

$$(\Delta_0)_{21}(\Delta_2)_{12} + (\Delta_0)_{22}(\Delta_1)_{22} = L \cdot (R_1)_{22} + \frac{m-1}{3}(J_{22} - E_{22}) + m(R_2)_{22} - L \cdot (R_2)_{22}$$

Thus the coherent closure A of $J_{n,0}$ contains the following matrix:

$$\Delta_0 \cdot \Delta'_{0,1} = \begin{pmatrix} m(R_1)_{11} & \frac{m-1}{3}J_{12} \\ \frac{m-1}{3}J_{21} & L \cdot (R_1)_{22} + \frac{m-1}{3}(J_{22} - E_{22}) + m(R_2)_{22} - L \cdot (R_2)_{22} \end{pmatrix}$$
(2)

Taking into account that $E_{22} \circ L = I_{22}$ we obtain that

$$(\Delta_0 \cdot \Delta'_{0,1}) \circ E = \begin{pmatrix} m(R_1)_{11} & O \\ O & (R_1)_{22} + (m-1)(R_2)_{22} \end{pmatrix} \in \mathcal{A}.$$

By the Schur-Wielandt principle we conclude that the coherent closure \mathcal{A} contains the following matrices

$$\begin{pmatrix} (R_1)_{11} & O \\ O & O \end{pmatrix}, \begin{pmatrix} O & O \\ O & (R_1)_{22} \end{pmatrix}, \begin{pmatrix} O & O \\ O & (R_2)_{22} \end{pmatrix}.$$

Therefore \mathcal{A} is inhomogeneous, as claimed.

Corollary 16.5. $J_{n,0}$, $J_{n,1}$, $J_{n,2}$ are combinatorially isomorphic proper rank 5 Jordan schemes.

Proof. Consider together Corollary 16.2 and Theorem 16.4.

At this moment we are familiar with two examples of proper Jordan schemes, namely J_{15} and J_{24} (considered up to isomorphism). The existence of these structures was established in the first huge part of the current text. On this way computer aided results, elements of human reasonings, as well as outlines of some auxiliary claims were extensively exploited.

Now the existence of both of these structures follows immediately from the claims presented in Section 16.

We aim to embed J_{15} and J_{24} to an infinite class of proper rank 5 Jordan schemes, as its first members.

17 An infinite series of non-commutative rank 6 AS's and related proper Jordan schemes

In this section an imprimitive rank 6 action of the projective group PSL(2,q) for a prime power q will be considered. The rank 6 AS corresponding to this action satisfies all the conditions required above and thus leads to the existence of proper Jordan schemes of order n = 3(q+1) for $q \equiv 1 \mod 3$.

The exploited ideas go back to R. Mathon, A. Neumaier, H. Kharaghani, P. Gunnells and other researchers, see the discussion at the end of the current text.

The style of the presentation below goes back to [KR12], [Rei14], [Rei19b], although it does not coincide literally with any of the previous incarnations of the exploited ideas.

Typically in this section we provide just simplified outlines of the necessary reasonings, rather than full proofs. For all details the reader is referred to the papers cited below.

Thus, let p be a prime number, $q = p^{\alpha}$, $q \equiv 1 \mod 3$, more precicely, q = 3l + 1. Let $F = F_q$ be the finite field of order q. Denote by F^* the multiplicative group of F. Clearly, this is a cyclic group of order q - 1. Hence, it contains a cyclic subgroup \mathbb{Z}_l of order $l = \frac{q-1}{3}$ acting on F by multiplication.

Now consider a vector space P of dimension 2 over F. An element $\vec{p} \in P$ is a pair $\vec{p} = (p_1, p_2)$, where $p_1, p_2 \in F$, $\vec{0} = (0, 0)$ is the zero vector in P.

We consider the set $P \setminus \{\vec{0}\}$ and define on it a binary relation \sim : For two vectors \vec{p}', \vec{p}'' from P we write $\vec{p}' \sim \vec{p}''$ if $\vec{p}'' = \lambda \vec{p}'$ for some $\lambda \in \mathbb{Z}_l$.

Clearly, the relation \sim is an equivalence on the set $P \setminus \{\vec{0}\}$. we call the equivalence classes of this relation *one-third quasi-projective points*, or *ot-points* for short.

Clearly, the cardinality n of the set $\Omega = \Omega_n$ of all ot-points is equal to $n = \frac{q^2-1}{l} = \frac{q-1}{l}(q+1) = 3(q+1).$

Proposition 17.1. Let $A \in SL(2,q)$, $\vec{p}', \vec{p}'' \in P \setminus \{\vec{0}\}$. Then $\vec{p}' \sim \vec{p}''$ implies that $A\vec{p}' \sim A\vec{p}''$.

Proof. If $\vec{p}' \sim \vec{p}''$, then $\vec{p}'' = \lambda \vec{p}'$ for some $\lambda \in \mathbb{Z}_l$. But then $A\vec{p}'' = A(\lambda \vec{p}') = \lambda A\vec{p}'$, and thus $A\vec{p}' \sim A\vec{p}''$.

Corollary 17.2. The projective group PSL(2,q) acts faithfully on the set Ω_n .

Proof. Due to Proposition 17.1, the action of SL(2,q) on the set Ω_n is well-defined. The kernel of this action coincides with the kernel of the action of SL(2,q) on the "honest" projective points, that is, classes of non-zero collinear vectors.

- **Proposition 17.3.** *a.* The action $(PSL(2,q), \Omega_n)$ is imprimitive with the imprimitivity system of type $(q+1) \circ K_3$.
 - b. The action $(PSL(2,q), \Omega_n)$ has rank 6 with valencies $1^3, q^3$.

Proof. Clearly, three collinear ot-points correspond to one projective point. Thus they form an imprimitivity block of size 3 in the action of PSL(2,q). This proves a). To prove b), distinguish three cosets of the group \mathbb{Z}_l in F^* . Using these cosets define three binary relations $R_0 = Id_n$, R_1, R_2 on Ω , each of valency 1. The relations R_1, R_2 both are isomorphic to $(q+1) \circ \vec{C}_3$, where \vec{C}_3 is a directed cycle of length 3.

To define three remaining relations $\Delta_0, \Delta_1, \Delta_2$, each of valency q, require that the value of the determinant det $\begin{pmatrix} p'_1 & p'_2 \\ p''_1 & p''_2 \end{pmatrix}$ belong to the subgroup \mathbb{Z}_l or one of its two cosets in F^* . Show that each time for a selected ot-point \vec{p}' there are exactly q options to get non-equivalent vectors \vec{p}'' , representing different ot-points, such that $(\vec{p}', \vec{p}'') \in \Delta_i$.

Denote by $\mathfrak{X}_n = V(PSL(2,q),\Omega_n)$ the rank 6 centralizer algebra of the considered imprimitive action of PSL(2,q).

Proposition 17.4. Each graph $\Gamma_i = (\Delta_i, \Omega_n)$, $i \in \mathbb{Z}_3$, defines an antipodal distance regular cover of the complete graph K_{q+1} with q + 1 vertices.

Proof. This is a particular case of the result by R. Mathon, see [Mat75], [Mat87], which was formulated in terms of imprimitive AS's. \Box

Proposition 17.5. The introduced AS \mathfrak{X}_n is non-commutative with multiplication table satisfying the conditions 1, presented in the previous sections, provided that q = m.

Proof. Part of the necessary equations are already satisfied. For the remaining ones act independently or consult Sections 6,7 in [Rei19b].

Let us now proceed with the AS \mathfrak{X}_n , select an arbitrary fiber in the spread $Spr_n = (R_1 \cup R_2, \Omega_n)$ and form again a rank 10 pregraph Pre_n , as we did before. Working with it, construct isomorphic color graphs $J_{n,0}, J_{n,1}, J_{n,2}$. Let us select one of them, say $J_{n,0}$, for further consideration.

Theorem 17.6. Let q be a prime power, $q \equiv 1 \mod 3$. Consider the pregraph Pre_n , n = 3(q+1), which is obtained from \mathfrak{X}_n . Then its rank 5 merging $J_{n,0}$ is a proper Jordan scheme of order n.

Proof. Combine Proposition 17.5 with Theorem 16.4.

Corollary 17.7. There exist infinitely many proper Jordan schemes.

Proof. Use Dirichlet's Theorem to get infinitely many primes p with $p \equiv 1 \mod 3$. Manipulation with α provides more choices for suitable values of $q = p^{\alpha}$.

The reader is now welcome to identify the obtained proper schemes J_{15} and J_{24} using q = 4 and q = 7, respectively, with the previous two structures, whose consideration formed the essential part of this paper.

Using values of q equal to 13, 16, 19, 25, 31, we are getting proper Jordan schemes for orders n = 42, 51, 60, 78, 96, respectively (here n < 100).

In fact, the results in [Rei19b] provide a wider spectrum of attractive options for hunting for proper Jordan schemes, see again comments in further sections.

18 Toward more general classes of proper Jordan schemes

Here, we discuss an outline of ideas which imply more general constructions of Jordan schemes. The full justification of the formulated results will be presented in [KMRa].

Let $\Omega = \Omega_n$ be a set of cardinality n. Assume that $\mathcal{M}_n = (R, \Omega)$ be a rank 2l AS of order n = l(m+1) with the set R of relations, which is split to l thin relations R_0, \ldots, R_{l-1} , and l thick relations $\Delta_0, \ldots, \Delta_{l-1}$. Each thin relation is of valency 1, while each thick relation is symmetric of valency m.

We assume that \mathcal{M}_n has a unique equivalence relation $E = \bigcup_i R_i$ (the thin radical in the sense of [Zie05]). We also assume that each of the basic graphs $(\Delta_i, \Omega), i \in \mathbb{Z}_l$, is an *l*-fold antipodal distance regular cover of the complete graph K_{m+1} . Here we require that l|(m-1).

Summing up all the assumptions, including those which were expressed evidently above, we require that

$$R_{i}R_{j} = R_{i+j},$$

$$R_{i}\Delta_{j} = \Delta_{i+j},$$
(18.1)
$$\Delta_{j}R_{i} = \Delta_{j-i},$$

$$\Delta_{i}\Delta_{j} = mR_{i-j} + \frac{m-1}{\ell}(\Delta_{0} + \dots + \Delta_{l-1}),$$

here all arithmetic in the indices is done modulo l. The symmetrization of the above scheme \mathcal{M}_n , denoted by $\tilde{\mathcal{M}}_n$, yields a non-proper Jordan scheme NJ_n of rank $r = \left|\frac{3l+2}{2}\right|$.

The equivalence relation E has m+1 fibers of size l. Let F_i be an arbitrary fiber. Let us call it the island $Isl_{n,l}$ and set $\Omega_n \setminus F_i = Con_{n,n-l}$ the continent of size n-l.

In the same manner as for the case l = 3, the selection of the island implies the appearance of a pregraph Pre_n . It has two identity relations on the island and the continent, $\lceil \frac{l+1}{2} \rceil$ antireflexive symmetric relations on the island; for l even one of them has valency 1, all other have valency 2. Also, Pre_n has l bridges between the island and the continent, and l + 1 antireflexive relations on the continent: the remainder of the graph $E \setminus R_0$ of kind $m \circ K_l$, and l restrictions T_i of the basic graphs Δ_i on the continent.

At this stage it is possible to define switching of the initial scheme with respect to the selected graph Δ_0 . Namely, the thick graph Δ_0 remains unchanged. For all $i \in \mathbb{Z}_l$ the bridges Br_i and Br_{-i} are transposed. In other words, the thick graph Δ_i with edge set $Br_i \cup T_i$ is substituted by a thick graph $\Delta'_{0,i} = Br_{-i} \cup T_i$. Here, all arithmetic is done modulo l. The color graph obtained by this generalized procedure of switching is denoted by $J_{n,0}$. In a similar manner the color graphs $J_{n,i}$ are defined, $i \in \mathbb{Z}_l$. All these graphs have rank $r = \lfloor \frac{3l+2}{2} \rfloor$.

Below we formulate a few results. Some of them will be proven in [KMRa].

- **Proposition 18.1.** a. Each of the basic graphs $\Delta'_{0,i}$ is an antipodal *l*-fold distance regular cover of the complete graph K_{m+1} .
 - b. Each color graph $J_{n,i}$, $i \in \mathbb{Z}_l$, is a Jordan scheme of rank r.

Proposition 18.2. All Jordan schemes $J_{n,i}$ are proper and pairwise isomorphic.

Based on the formulated results, in the next section we will announce one more infinite class of proper Jordan schemes.

19 More examples of proper Jordan schemes

At the earliest stages of this project, immediately after the discovery of the proper Jordan scheme J_{15} , a couple of similar objects of order 40 were constructed.

Recall that the initial way to get J_{15} was simply to examine two existing Siamese color graphs of order 15 and to figure out which of them lead to Jordan schemes. As was discussed, both provide such schemes, one non-proper, one proper.

The known Siamese color graphs have order $(q + 1) \cdot (q^2 + 1)$, where q is a prime power. For q = 3 we approach the possibility to work with Jordan schemes of order n = 40.

Exactly this procedure was fulfilled. According to [KRW09] we are aware of 475 Siamese designs on 40 points. For each such design a corresponding Siamese color graph was obtained. Namely, for each substructure \mathfrak{S}_i of a Siamese design \mathfrak{S} we associate a color graph Γ_i such that points x, y form an edge in Γ_i if and only if they belong to a block in \mathfrak{S}_i . Let $\Gamma = \Gamma(\mathfrak{S})$ be the resulting color graph.

After that, Jordan stabilization was performed for each resulting object. Only three of them survived the stabilization.

The first one NJ_{40} with the automorphism group $\operatorname{Aut}(NJ_{40}) \cong A_6 \times \mathbb{Z}_2 \cong PSL(2,9) \times \mathbb{Z}_2$ of order 720 is the symmetrization of what we call the classical Siamese scheme of order 40. More exactly it is the symmetrization of the centralizer algebra of an imprimitive action of PSL(2,9)of degree 40. The obtained scheme NJ_{40} is of rank 7. Note that its spread $10 \circ K_4$ splits into one 1-factor and one 2-factor consisting of 10 quadrangles. Thus, the resulting valencies are $1, 1, 2, 9^4$, so NJ_{40} , indeed, has rank 7.

We also found proper Jordan schemes $J_{40,1}$ and $J_{40,2}$, both having the automorphism group $(E_9:\mathbb{Z}_4)\times\mathbb{Z}_2$ of order 72. This group has orbits of lengths 4 and 36 on the points.

It turns out that $J_{40,1}$ can be obtained from the classical scheme NJ_{40} using the switching in the model described as "island and continent". The second scheme does not appear this way.

We again refer to the end of the text for further discussion of the situation on 40 points.

The results in the previous Section 18 provide another rich source of proper Jordan schemes. Below in Table 19.1 we provide a summary of computations leading to confirmation of the existence

| q | 1 | n | r | $\operatorname{Aut}(J_n)$ |
|----|----|-----|----|---------------------------|
| 8 | 7 | 63 | 11 | AGL(1,8) |
| 11 | 5 | 60 | 8 | AGL(1,11) |
| 16 | 5 | 85 | 8 | AGL(1,17) |
| 19 | 9 | 180 | 14 | AGL(1,19) |
| 23 | 11 | 264 | 17 | AGL(1,23) |
| 27 | 13 | 364 | 20 | AGL(1,27) |
| 29 | 7 | 210 | 11 | AGL(1,29) |
| 31 | 5 | 160 | 8 | AGL(1,31) |
| 37 | 9 | 342 | 14 | AGL(1,37) |
| 41 | 5 | 210 | 8 | AGL(1,41) |
| 43 | 7 | 308 | 11 | AGL(1,43) |
| 61 | 5 | 310 | 8 | AGL(1,61) |
| 64 | 7 | 455 | 11 | $E_{64}:Z_9:Z_2:Z_2:Z_7$ |
| 67 | 11 | 748 | 17 | AGL(1,67) |
| | | | | |

Table 7: Proper Jordan schemes coming from the action of PGL(2,q).

of proper Jordan schemes of order n. Additional information about the automorphism groups of the obtained proper Jordan schemes provides evident background for a quite intelligent guess regarding the structure of the automorphism groups of such structures. This issue will be touched in the forthcoming publication.

20 Toward a prolific construction of Jordan schemes of rank 5 and order $\binom{3^d+1}{2}$, $d \in \mathbb{N}$

Below we outline a prolific construction of rank 5 Jordan schemes of order $\binom{3^d+1}{2}$, $d \ge 1$. All introduced Jordan schemes are algebraically isomorphic and are defined on the same set $\Omega = \Omega_n$ of cardinality $n = \binom{3^d+1}{2}$, $d \in \mathbb{N}$. Each scheme is formed by four antireflexive basic relations S, R_0, R_1, R_2 .

The graph (Ω, S) , called again the *spread*, is isomorphic to $\frac{3^d+1}{2} \circ K_{3^d}$. The basic relations R_i , $i \in \{0, 1, 2\}$, define SRG's with the same parameter set $n = \binom{3^d+1}{2}$, $k = 3^{d-1} \cdot \frac{3^d-1}{2}$, $\lambda = \mu = 3^{d-1} \cdot \frac{3^{d-1}-1}{2}$. The idea of the construction of such a family of SRG's goes back to W.D.Wallis [Wal71], *design graphs* in his terms. The construction used here is a particular case of Construction 1, considered by D.G. Fon-Der-Flaass in [FDF02]. The graphs, which were defined there are nowadays commonly called WFDF SRG's, or simply *WFDF graphs*.

In fact there are some degrees of freedom in the building of all WFDF graphs. Manipulation by these degrees provides a possibility to prove that the number of non-isomorphic SRG's with the given parameter set grows hyperexponentially with the number of vertices.

Thus for each $d \in \mathbb{N}$ the starting structure is the affine design $AD(3^d)$, which is defined on the vector space \mathbb{Z}_3^d of dimension d over the field \mathbb{Z}_3 . The elements of \mathbb{Z}_3^d are the points of the design. The blocks are all *hyperplanes* in \mathbb{Z}_3^d . Clearly, each hyperplane consists of solutions of a suitable linear equation with d variables over \mathbb{Z}_3 ; there are exactly $r = \frac{3^d - 1}{2}$ different hyperplanes containing the zero vector.

The set $\Omega = \mathbb{Z}_3^d \times [0, r]$ of cardinality $n = \binom{3^d+1}{2}$ consists of r+1 copies $\Omega_i = \mathbb{Z}_3^d \times \{i\}$ of the space \mathbb{Z}_3^d , which are labeled by the elements $i \in [0, r]$. For each hyperplane H_j we select one of two possible linear equations which define it, regarding the equation as an epimorphism $\pi_i : \mathbb{Z}_3^d \to \mathbb{Z}_3$.

The defined sets Ω_i serve as the fibers of the relation $S = (r+1) \circ K_{3^d}$. The three other relations are defined with the aid of the Construction 1 from [FDF02], adjusted for the current case. Using this approach, first we consider an SRG $\Gamma = \Gamma_0 = (\Omega, R_0)$ with the parameter set given above.

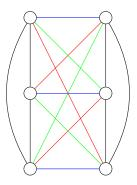


Figure 43: Shah's scheme

Applying the classical result from [HT96] about the spread formed by Hoffman cocliques of the SRG we claim that $(\Omega, \{ \text{Id}, S, R_0, \overline{S \cup R_0} \})$ is a rank 4 AS.

The trickiest and in fact innovative part of our approach is related to the necessity to split the relation $\overline{S \cup R_0}$ to a disjoint union $R_1 \cup R_2$ of two more relations, each of which defines an SRG on the set Ω with the same parameter set as for R_0 . Moreover, the same relation S appears to define a spread which consists of the Hoffman cocliques for both SRG's $\Gamma_1 = (\Omega, R_1)$ and $\Gamma_2 = (\Omega, R_2)$. For this purpose the original techniques by D. Fon-Der-Flaas is exploited in a more tricky manner.

Finally with the aid of Lemma 12.1 we claim that the color graph

$$(\Omega, \{ \mathrm{Id}, S, R_0, R_1, R_2, \})$$

is a rank 5 Jordan scheme.

In principle, some of the defined rank 5 color graphs could form a non-proper Jordan scheme. Good news is that, due to the prolific nature of the presented construction it is possible to prove that at least part of the results lead to proper Jordan schemes.

The remaining details of the construction, proofs of its properties, as well as clarification of the asymptotical features of the suggested approach, will appear in the paper [KMRa] in preparation.

Below we restrict ourselves to the consideration of the degenerate case d = 1 and the first non-trivial case d = 2, leading to schemes of order 45.

21 Degenerate case of order 6: Shah's scheme NJ_6

The smallest case of the situation discussed in the previous section corresponds to d = 1. Clearly we get here a rank 5 Jordan scheme of order $\binom{4}{2} = 6$. Let us discuss it from a few points of view.

Model 1. Applying the general prolific construction to d = 1 we get a rank 5 scheme with valencies 1, 1, 1, 1, 2. Here, relations $R_0 - R_2$ define SRG's with parameters (6, 1, 0, 0). Clearly, such an SRG is a disconnected graph $3 \circ K_2$. The relation S defines a spread $2 \circ K_3$. It is obvious that the corresponding color graph is defined uniquely up to isomorphism. It is depicted in Figure 43. Let us denote it by NJ_6 . The notation will be justified below; at this point the diagram introduces just a nice small structure, nothing else is assumed.

Model 2. Let us consider the symmetric group S_3 , acting on the set $\{0, 1, 2\}$. Assume that the elements of S_3 are as follows: $h_0 = \text{Id}_3$, $h_1 = (0, 1)$, $h_2 = (0, 2)$, $h_3 = (1, 2)$, $h_4 = (0, 1, 2)$, $h_5 = (0, 2, 1)$. Let us consider the regular action (\tilde{S}_3, S_3) of S_3 on the set of all elements of S_3 , regarded as new points. Then the centralizer algebra $W = V(S_3, S_3)$ defines a thin non-commutative AS of rank and order 6. In fact this is the smallest non-commutative AS. Its symmetrisation provides a non-proper Jordan scheme NJ_6 . The two directed relations corresponding to elements of order 3 in S_3 are glued in the symmetrization. Thus NJ_6 has rank 5.

Model 3. We consider the group PSL(2, 2) = SL(2, 2) = GL(2, 2) of order 6, which is isomorphic to S_3 . The points of PG(2, 2) bijectively correspond to the nonzero vectors from \mathbb{Z}_2^2 , namely $\vec{v}_1 =$ $(0, 1), \vec{v}_2 = (1, 0), \vec{v}_3 = (1, 1)$. There are also three hyperplanes, which are defined by the equations $x_1 = 1, x_2 = 1, x_1 + x_2 = 1$. Note that here we consider only affine hyperplanes which do not contain the zero vector. Finally, let us consider ordered hyperplanes; e.g., to the equation $x_1 = 1$ we associate the pairs $(\vec{v}_2, \vec{v}_3), (\vec{v}_3, \vec{v}_2)$. Let us call such ordered pairs degenerate quasiprojective points. Then the group PSL(2, 2) acts regularly on the set of such objects, and the symmetrization of the appearing centralizer algebra is NJ_6 . Though this is an artificial analogy with genuine quasiprojective points, it has some sense provided we wish to appeal to the imprimitive action of the group PSL(2, 2,). (The essence of the analogy is that, while quasiprojective points may be interpreted as subsets of vectors, here we deal with ordered sets of vectors.)

Model 4. We follow according to [Sha59]. It is remarkable that this paper was published in the same volume 30 of the Annals of Mathematical Statistics, where the classical text [BM59] by Bose and Mesner appeared.

While [BM59] is devoted to establishing background concepts of the now classical theory of (commutative) AS's, the author B.V. Shah of [Sha59] goes further. Namely, he immediately considers a natural generalization of AS's to what is now called Jordan schemes. The wording itself is, of course, not used; the motivation goes back to B. Harshbarger, see [Har49]. The reader is easily recognizing in Example 4.1 of [Sha59] a rank 5 color graph (in terms of the current paper), such that the corresponding vector space of symmetric matrices of order 6 is closed with respect to the introduced operation $\frac{1}{2}(AC + CA)$ for two matrices A and C. Clearly, this is exactly the Jordan product of matrices. Note that the basic graphs, depicted in Figure 43, up to the used labelling of the vertices, are literally coinciding with the basic "associates of treatments", which are presented in Table 4.2, accompanying the Example 4.1 of [Sha59].

Proposition 21.1. Models 1-4, described above, represent the unique non-proper rank 5 Jordan scheme NJ_6 of order 6.

The proof is a straightforward, almost trivial exercise, which hopefully will be enjoyed by the reader. $\hfill \square$

Remark 21.2. We can apply to any of the above models of NJ_6 the approach "island and continent". For this purpose in the spread $S = 2 \circ K_3$, any of two triangles should be claimed as the island, while the second one as the continent. Clearly, any of the three possible switchings leaves the scheme NJ_6 on the place (transposing two of its thin relations). Thus switchings provide suitable elements of $CAut(NJ_6)/Aut(NJ_6) \cong S_3$.

22 Computer aided enumeration of some Jordan schemes of order 45

Here we approach the first non-degenerate case of the prolific construction outlined in Section 20. Recall that for d = 2 we obtain the valencies 1, 8, 12, 12, 12. Each of the primitive basic graphs Γ_i , $i \in \{0, 1, 2\}$, is a pseudogeometric SRG with the parameters (45, 12, 3, 3). A classical geometric graph with these parameters, that is the point graph of a GQ(4, 2), has a rank 3 group $P\Gamma U(4, 2)$ of order $2^7 \cdot 3^4 \cdot 5 = 51840$. In fact, this is a remarkable group, which has five different primitive actions, all of rank 3, and of degrees 27, 36, 40, 40, and 45.

The structure GQ(4,2) is unique up to isomorphism. The easiest way to observe this is to consider the point graph of the dual structure GQ(2,4), that is an SRG with the parameters (27, 10, 1, 5). The uniqueness of this graph was proved by J.J. Seidel [Sei68].

The question of the enumeration of necessary SRG's of order 45 is much more sophisticated, see below.

First, let us briefly touch on the prolific construction for rank 5 Jordan schemes of order 45. The task of a more accurate outline for the current case d = 2 seems to be simpler, compared to the general case.

We start with the vector space \mathbb{Z}_3^2 in dimension d = 2 over the finite field \mathbb{Z}_3 . It contains $r = \frac{3^2-1}{2} = 4$ different (vector) hyperplanes. Thus the point set Ω of the coming construction consists of r + 1 = 5 copies Ω_i of the vector space \mathbb{Z}_3^2 , $i \in [0, 4]$. If $\vec{v} \in \mathbb{Z}_3^2$, we denote by $\vec{v}_i = (\vec{v}, i)$ its copy in the set Ω_i .

The spread $S = 5 \circ K_9$ here consists of a disjoint union of 5 copies of a complete graph with nine vertices in Ω_i .

Following the WFDF construction we identify the set [0,4] with \mathbb{Z}_5 and define for $x, y \in \mathbb{Z}_5$ the binary operation $x \diamond y = x - y$, here subtraction is done in \mathbb{Z}_5 .

We also choose for each vector hyperplane H_i in \mathbb{Z}_3^2 a linear epimorphism $\pi_i : \mathbb{Z}_3^2 \to \mathbb{Z}_3$, such that its kernel coincides with the corresponding hyperplane H_i . Thus let us choose for $(x, y) \in \mathbb{Z}_3^2$:

$$\pi_1(x, y) = x \pi_2(x, y) = y \pi_3(x, y) = x + y \pi_4(x, y) = x - y.$$

Now it is necessary to choose bijections $\sigma_{ij} \in Sym(\mathbb{Z}_3)$, $i \neq j \in \mathbb{Z}_5$. They have to satisfy the condition $\sigma_{ji} = \sigma_{ij}^{-1}$. Clearly there are $(3!)^{\binom{5}{2}} = 6^{10}$ such choices.

To define the relation R_0 , we choose $\sigma_{ij} = \text{Id}_{\mathbb{Z}_3}$ for all $i, j \in \mathbb{Z}_5$. Then the description of the relation is as follows:

$$R_0 = \{ ((\vec{u}, i), (\vec{v}, j)) \mid i \neq j \land \pi_{i-j}(\vec{u}) = \pi_{j-i}(\vec{v}) \}.$$

The relation R_0 is symmetric by definition.

On the next stage we have to define relations R_1 and R_2 , both disjoint with R_0 and with each other. Analysis of the general construction for arbitrary dimension d shows that this requirement implies that each selected permutation σ_{ij} from $Sym(\mathbb{Z}_3)$ should be a 3-cycle.

Let us pick up the simplest choice $\theta_{ij} = (0, 1, 2)$ for all $0 \le i < j \le 4$, that is $\theta_{ij}(x) = x + 1$, $x \in \mathbb{Z}_3$.

Then we are using the general definition of the relations R_1 and R_2 and are relying on the compact notation $\vec{u}_i = (\vec{u}, i), \vec{v}_i = (\vec{v}, j)$.

The resulting descriptions are as follows:

$$R_{1} = \{ ((\vec{u}, i), (\vec{v}, j)) \mid i \neq j \land \pi_{i-j}(\vec{u}) = \pi_{j-i}(\vec{v}) + \varepsilon_{ij} \}$$

$$R_{2} = \{ ((\vec{u}, i), (\vec{v}, j)) \mid i \neq j \land \pi_{i-j}(\vec{u}) = \pi_{j-i}(\vec{v}) - \varepsilon_{ij} \}.$$

Here, $\varepsilon_{ij} = 1$ if i < j, and $\varepsilon_{ij} = -1$ if i > j.

Remark 22.1. The presented construction provides a description of one concrete example of a rank 5 Jordan scheme of order 45 which includes three WFDF graphs. In order to analyze all possibilities for the appearance of the prolific case one has to manipulate by all options to select necessary functions on each step of the process.

Proposition 22.2. The described construction provides a concrete example of a rank 5 Jordan scheme of order 45.

Proof. On the first stage one has to check that basic graphs $\Gamma_i = (\Omega, R_i), i \in \{0, 1, 2\}$ are indeed SRGs with the parameters (45, 12, 3, 3). For this purpose one may simply trust to [FDF02] or fulfill from scratch all necessary inspections.

It is clear that S appears as a common spread of the basic SRGs Γ_i . It satisfies conditions, formulated in [HT96]. Thus each color graph $(\Omega, \{S, R_i, \overline{R_i \cup S}\})$ is a rank 4 AS.

Finally we apply again the sufficient condition for the existence of a rank 5 Jordan scheme which was exploited before a few times. $\hfill \Box$

Corollary 22.3. Exploiting all degrees of freedom for the selection of necessary functions on each step we approach a big amount of rank 5 Jordan schemes of order 45.

We can regard the schemes which appear due to the last Corollary as the results of the prolific construction for d = 2. The evidence for such a formulation follows for example from the prolific property of the WFDF graphs. See also the discussion at the end of the text.

As soon as this prolific construction is implemented, in principle, a reasonable pattern of activity would be to try to construct all appearing structures (or pick them pseudo-randomly) and to classify the obtained Jordan schemes up to isomorphism. Of course, a crucial question would also be to figure out which structures are proper Jordan schemes and which are not.

Nevertheless, due to diverse reasons of mainly logistical nature, another more general approach was selected for the current case n = 45.

In the case d = 2, leading to SRGs of order 45, one may naturally think of the structure of subgraphs of a considered SRG induced by selected fibers of size 9. Each one fiber induces an empty graph of order 9. It is easy to figure out that any two fibers of an arbitrary WFDF graph induce a subgraph of order 18 and valency 3 which consists of a disjoint union of three complete bipartite graphs $K_{3,3}$. Let us define this property of a pair (Γ, S) , where Γ is an SRG of valency 12 and order 45, S is a spread in $\overline{\Gamma}$ (a Hoffman coloring in other words) as property (α) .

At this stage we consider the full catalogue of SRGs of order 45 and valency 12, available on the home page [Spe] of Ted Spence. This part of the catalog corresponds to the results reported in [CDS06]. For each of the 78 SRGs Γ with the parameters (45, 12, 3, 3) we enumerate all spreads (up to isomorphism) in $\overline{\Gamma}$. We obtain 768 such pairs. Good news is that this number coincides with the one reported in J. Degraer's PhD thesis [Deg07].

It turns out that only three pairs in this list satisfy condition (α). Namely, we get the following pairs. (The numbering of SRGs is according to Spence's catalogue.)

- SRG # 12 has a unique spread with property (α). Thus this spread is invariant with respect to the group Aut(SRG₁₂) ≅ Z₃ × S₃ of order 18.
- SRG # 15 with the group \mathbb{Z}_{10} and SRG # 61 with the group E_9 also admit such good spreads.

At this stage we concentrated on the enumeration of all rank 5 Jordan schemes of order 45 which contain the SRG # 12 with a good spread.

For the solution of such kinds of problems a special program was written.

- The algorithm starts with a prescribed pair (Γ, S) and the group $H = \operatorname{Aut}(\Gamma, S)$.
- Let $G = \operatorname{Aut}(S)$, clearly $H \leq G$.
- Find all permutations $g \in G$ which map Γ to a spanning subgraph Γ' of $\overline{\Gamma \cup S}$. The solutions are split to double cosets of the group H in the group G. Here, Γ' is assumed to be isomorphic to Γ .
- For each obtained double coset check that $\Gamma'' = \overline{\Gamma \cup S} \setminus \Gamma'$ is also an SRG with the requested parameters: in fact we just take Γ, Γ' and stabilize.
- Then the color graph with vertex set Ω and unicolor antireflexive graphs $S, \Gamma, \Gamma', \Gamma''$ provides an example of a Jordan scheme.
- All Jordan schemes obtained this way should be sorted up to isomorphism and checked if they provide a proper Jordan scheme.

At the first stage of the experimentation in the role of both Γ and Γ' the graph SRG # 12 was used. In all found solutions the third SRG was also isomorphic to SRG # 12.

The preliminary result is that there exist at least 340 non-isomorphic rank 5 Jordan schemes of order 45. Striking news is that all detected structures provide example of proper Jordan schemes.

Remark 22.4. A similar algorithm was tested in its rudimentary form for the enumeration of all Jordan schemes of order $n \leq 14$, see for more details the next section.

Remark 22.5. The obtained results provide some background for the conjecture that any rank 5 Jordan scheme of order 45 and valencies 1, 1, 12, 12, 12 with three pseudo geometric basic graphs is proper. The attempts to justify such a conjecture are in the proceeding. Clearly such task belongs to the theory of ASs.

Remark 22.6. In fact the developed program was first tested for the case when Γ is the geometric graph with a large rank 3 group of order 51840. Not a single rank 5 Jordan scheme was found which contains at least one copy of this SRG # 5 according to the catalogue. Thus this portion of computations adds a bit of evidence to consider condition (α) for SRGs as close to be a necessary one in order to get a proper rank 5 Jordan scheme of order 45.

23 Computer aided classification of small Jordan schemes

This section provides a brief report about computer activities toward the enumeration of Jordan schemes of order $n \leq 14$. The results belong to the author S.R., they were discussed with the two other authors, subject to possible algorithmic and theoretical improvements.

The goal was to enumerate all proper Jordan schemes of order n, provided they exists. Initial simple assumptions:

- We know on a theoretical level that the smallest possible rank of such a scheme is equal to 5;
- All basic graphs are regular and symmetric;
- For odd orders n all non-reflexive valencies n_i are even.

23.1 Preliminary algorithmic experiments

Prior to the current project the third author was writing his own program for the orderly generation of all AS's of a given order n. (In fact this project was part of a more ambitious one related to the enumeration of all small CC's, cf. [ZA18].) The algorithm so far works for orders $n \leq 15$. The obtained results, clearly, agree with those by predecessors in this kind of activity, see [MH], where all available results in the enumeration of small AS's are presented and discussed.

The accumulated experience was, in principle, enough to quickly modify the existing algorithm to the program of the search of all Jordan schemes.

In fact, there exist two modifications of the program, a naive one and a more advanced. A naive program, based on a very simple brute force search, worked for $n \leq 11$. A more advanced program was also tested on small cases; the results were the same as for the naive program.

Below we briefly discuss the obtained results. Each time the possible valencies are mentioned together with the actual results. Some simple arguments, based on the theoretical reasonings, related to reasonably evident conditions for the existence of a proper Jordan scheme, may remain hidden at the course of consideration.

23.2 Case n = 8

The following multisets of valencies and related solutions appear:

- 1, 1⁷, Rank 8, this is $V(E_8)$, theoretical;
- $1, 1^5, 2$, rank 7, no solutions;
- 1, 1³, 2², rank 6, one solution: $V(D_4 \times \mathbb{Z}_2)$;
- $1, 1^4, 3$, rank 5, no solution;
- 1, 1, 2³, rank 5, two Schurian solutions;

- $1, 1^2, 2, 3$, rank 5, no solutions;
- 1, 1³, 4, rank 5, one Schurian solution.

23.3 Case n = 9

The only possibility is

• 1, 2⁴, rank 5, two Schurian solutions.

23.4 Case n = 10

There are 18 possible valency multisets, only four of them satisfy an extra condition: less than two thin relations.

- 1, 1, 2^4 , rank 6, one solution $V(D_{10})$;
- $1, 1, 2, 3^2$, rank 5, no solution;
- $1, 2^3, 3$, rank 5, no solutions;
- 1, 1, 2^2 , 4, rank 5, one solution, symmetrization of V(AGL(1,5)) (acting on pairs).

Assume that there are two 1-factors. Together they form either a 10-cycle or a 4-cycle and a 6-cycle. The 10-cycle generates a rank 8 Jordan scheme which is the symmetrization of the full S-ring over D_5 , so it is not a proper Jordan scheme. The union of two cycles of different sizes does not survive Jordan stabilization.

23.5 Cases n = 11, 13

Because the rank should be at least 5 there exists a basic relation of valency 2. Such a relation survives stabilization if all connected components have the same size. Taking into account that here n is prime this means that we have an n-cycle C_n . Clearly its Jordan stabilization is a symmetric AS, which is a non-proper Jordan scheme, and a maximal symmetric scheme. Hence, no proper Jordan schemes of orders 11 and 13 exist.

23.6 Cases n = 12, 14

For the remaining cases n = 12, 14 more advanced search techniques were exploited. However so far no conclusive results were obtained. A reasonably clear sketch of related activities is expected in the next update of the current preprint or elsewhere.

24 Miscellanea

A number of issues which do not fit into the mainstream line of the presentation but may add additional information of a potential interest for the reader are discussed in this section.

24.1

One can distinguish a few kinds of color graphs, which are considered in the current paper. The most general kind may be associated with the term *rainbow*, after D.G. Higman [Hig90]. The two most significant kinds of color graphs in our paper are coherent configurations (CCs) and what we call (coherent) Jordan configurations.

The notion of a pregraph, introduced by us, is a particular concrete kind of rainbow for which the required properties are fulfilled.

We also considered regular colorings, or regular color graphs, where each unicolor graph is regular.

24.2

Let $\mathfrak{X} = (\Omega, \mathcal{R})$, where \mathcal{R} is a partition of Ω^2 , be a color graph with vertex set Ω . We associate with it two permutation groups $\operatorname{Aut}(\mathfrak{X})$ and $\operatorname{CAut}(\mathfrak{X})$, both acting on Ω . The first group preserves each color, while the second one may interchange them. Clearly, $\operatorname{Aut}(\mathfrak{X}) \leq \operatorname{CAut}(\mathfrak{X})$. In case \mathfrak{X} is a CC, the problem of computer-aided calculation of $\operatorname{CAut}(\mathfrak{X})$ was considered for a reasonably long while. Thus we were able to successfully exploit the accumulated experience. For the case of Jordan configurations the problem of computing of related groups appeared quite suddenly. It is clear that in future it will require more serious and systematical efforts.

Note that for the calculation of $\operatorname{CAut}(\mathcal{J})$, where \mathcal{J} is a Jordan scheme, knowledge of $\operatorname{AAut}(J)$ is very helpful, like in the classical case of CCs, see again [KPR⁺10].

We were also facing the necessity to compute groups of an arbitrary color graph, in particular, the color group. Here sometimes also appear unexpected difficulties. One of the reasons is related to the fact that the absence of structure constants does not provide in advance an efficient possibility of the embedding of the quotient group of the desired group to the corresponding algebraic group.

24.3

As was announced at the beginning, one of the essential features of the developed text is balancing between three kinds of arguments. Visual proofs were provided in the main part of the paper in a larger proportion, probably even too large.

Patterns of theoretical reasonings also appear frequently. A reader who is interested to learn more details is welcome to await the text [KMRa] to appear soon.

Ongoing interactions between computational activities and simple (on the edge of trivial) theoretical arguments, on purpose, in some cases were hidden from the reader, like it was in the previous section.

Below are a couple of illustrations of such collisions.

Example 24.1. Both WL and Jordan stabilization destroy the truncated tetrahedron TT of order 12. Indeed, TT contains two kinds of edges: those which appear inside of triangles, and those which do not. Therefore, TT cannot appear as a basic graph of a CC or a Jordan scheme, in spite of the fact that it is vertex transitive.

Example 24.2. The Hoffman graph H_{16} of order 16 and valency 4 was described in [Hof63] It is cospectral and switching equivalent to the 4-dimensional cube Q_4 . The graph is walk regular. This is why there was sense to investigate it a bit with the aid of a computer.

It turns out that $\operatorname{Aut}(H_{16}) \cong S_4 \times S_2$ is a group of order 48 with three orbits of lengths 2, 6 and 8 on the vertex set. $WL(H_{16})$ is Schurian; the Jordan closure coincides with $SWL(H_{16})$.

We think there is a potential to pay more attention to this PWRG; the obtained results might be published elsewhere.

24.4

As was mentioned in Section 2, we were simultaneously using GAP and COCO. This was dictating some features of the presentation of technical data. For example, the reference to file 15aa.map aims to show that the computations were done twice, and step aa was in a certain sence a clarification of step a.

On the other hand we were sometimes hesitating to show literally COCO file with the main protocol of results. One of the reasons is that the name for 2-orbits seems to be obsolete, in particular for the case of intransitive induced actions. A few outputs were provided in traditional GAP format, which should be familiar to a GAP user. Also, sometimes we were facing the necessity to switch to the COCO style, where for a permutation group (H, Ω) the smallest element of Ω is 0, while it is 1 in GAP. The latter issue was relevant in particular when we were using the classical catalog [Sim70], in fact, one of the first catalogs of small permutation groups. Here we also shifted certain sets of generators to adjust it to COCO notation.

Another small issue is the notation \mathbb{Z}_n for the cyclic group of order n, while by C_n we understand an undirected connected cycle of order n.

24.5

The alternating group A_5 of order 60 is the initial hero of the development of the current paper. Its imprimitive transitive action of degree 15 and rank 6 allows to observe existence of both NJ_{15} and J_{15} . For this purpose we were relying on the property of the number six, as it is treated in [CvL91]. Other transitive and intransitive actions of A_5 are also of an essential interest in AGT. The paper [KZA13] investigates all S-rings over A_5 ; among which there are many quite attractive non-Schurian objects. Part of them still require deeper understanding.

In the paper [GKZA19] the central object of interest is an intransitive action of A_5 of degree 26 with two orbits of lengths 6 and 20. In these terms a quite nice SRG of order 26 and valency 10 appears, which was selected as the logo of the recent conference "Symmetry versus regularity. First 50 years since Weisfeiler-Leman stabilization", see [Wei18].

24.6

Our next proper example of a Jordan scheme appears on 24 vertices. Here the main structure is the Klein graph of valency 7, aka distance regular cover of the complete graph K_8 . The uniqueness of this DRG was proved in the PhD thesis [Jur95] of Alexandar Jurišić. We were already discussing the restriction of the graph Kle₂₄ on the continent of size 21, due to [Jur95].

The Klein graph Kle₂₄ is of an independent interest in modern AGT and map theory, not only due to its amazing links with the classical papers by F. Klein, mentioned in Section 13.

It was considered in the pioneering paper [HS95], where it was proved, using a computer, that there exist exactly 10 non-isomorphic graphs, besides Kle₂₄, which are cospectral with Kle₂₄ (and are not DRGs). Before, the Hoffman graph of order 16 was the smallest known such graph. This line of investigations was extended in [vDHKS06].

Different aspects of the genus 3 map related to Kle_{24} have been considered in map theory for a quite long while. The paper [SW85] describes a polyhedral realization of this map. The survey [Ned01] touches the Klein map only implicitly, however it played a cornerstone role in the systematical promotion of regular map theory.

For J.J. van Wijk the Klein map was a source of inspiration in creation of a computer aided approach for the 3D-visualization of regular maps. About 45 new examples, see [vW14], were elaborated on this way.

A nice feature of Kle₂₄ is, in comparison with say the line graph of the Petersen graph, that it appears as a Cayley graph, namely over S_4 . This allows to treat the Jordan scheme NJ_{24} as an analogue of an S-ring. This property of Kle₂₄ explains its appearance in [vDJ18]. Proposition 7.2 in [vDJ18] claims that there exist exactly nine Cayley DRGs with girth 3 and valency 6 or 7. The number of vertices in these graphs varies from 6 to 27. Clearly, Kle₂₄ is in this family. (As opposed to the other eight DRGs, Kle₂₄ can be regarded as a Cayley graph only over a non-abelian group.)

There is also more texts which consider some aspects of Kle_{24} from diverse viewpoints of AGT. Among these we cite [Dej12], where Kle_{24} and its dual graph of order 56 are considered in the context of their symmetry properties.

24.7

Recall that Kle_{24} is a DRG, however not a DTG. In other words, it generates an imprimitive rank 4 AS, which is non-Schurian: its automorphism group of order 336, isomorphic to PGL(2,7), acts as rank 6 permutation group of degree 24.

This fact, which is well-known in AGT, was easily obtained by us with the aid of COCO. After that, acting in an ad hoc manner and using the Heawood graph \mathcal{H}_{14} as an intermediate structure, we managed to find a reasonably clear computer-free justification of the fact that the metric scheme generated by Kle₂₄ is not Schurian.

The justification remains on the periphery of the presentation in the current paper. Nevertheless, it seems it may lead to a very helpful pattern for the consideration of so-called Tatra ASs, see [Rei19b] and extra comments in the next section.

24.8

A significant concept in our paper is related to what is usually called a Delsarte clique in an SRG Γ , or, equivalently, a Hoffman coclique in $\overline{\Gamma}$. A spread *S* consisting of such cliques/cocliques is frequently called a *Hoffman coloring*. The removal of *S* from Γ leads to an imprimitive rank 4 AS. (In general, the removal of any spread from an SRG does not necessarily imply a rank 4 AS.) It seems that the terminology was established in [HT96], where also relevant references and interesting examples are provided. A helpful brief consideration of the central facts related to Hoffman colorings appears in Sections 3.5 and 3.6 of [BH12]. In our paper, Hoffman colorings are playing a crucial role, being exploited for the formulation of sufficient conditions for the existence of rank 5 Jordan schemes.

24.9

Following [BI84], in this paper by an association scheme we understand an arbitrary CC with one fiber, that is a homogeneous CC in the sense of D.G. Higman. It is necessary to stress that during the last two decades many experts prefer to use the wording AS in a more restrictive sense, that is, requiring in addition that it is commutative or even symmetric. One of the initial sources of this modern tendency can be traced to a very helpful text [Cam99]. Here the author justifies such a tendency, appealing to at least two kinds of arguments:

- the classical theory of ASs, developed by R.C. Bose and his colleagues, was working in conjunction with the design of statistical experiments, where all associate classes were symmetric by default, see, e.g., [BM59];
- the theory of ASs, developed by Delsarte in [Del73], together with its applications to codes and designs, does not obligatorily require symmetry, however assumes that the basic matrices of the adjacency algebra of the considered CC commute.

The relevant point of view is further brilliantly justified in the book [Bai04], as well as in some further papers by Cameron, like [Cam03].

Fully respecting and understanding this position, we however prefer to follow the habits, terminology and traditions which were accepted in the framework of the former Soviet school of algebraic combinatorics since its inception.

In particular, the author M.K. participated in the preparation to the publication of the Russian translation (1987) of the seminal book [BI84] by E. Bannai and T. Ito. For us the notion of a "non-commutative AS" sounds very natural; it was used in the major part of relevant publications. Thus we decided to maintain this tradition also in the current text.

A number of text in AGT, mentioned in Section 2, are written in a style and notation compatible with the current preprint. Besides them there are many other significant sources, e.g., [CP19], [God18], [Hig87], see also the next section.

25 Historical remarks

A number of hints of historical nature to a few fields of research touched in the current text are collected in this section together with some references.

25.1 Jordan algebras

- The authors are novices in this area. Thus our starting *disclaimer* in the current subsection aims to stress that the presented information reflects initial impressions from the acquaintaince with considered literature. The readers who are more proficient in Jordan algebras are welcome to put here their virtual smile and to go ahead.
- There are at least two reasons which motivated our coming to this field. First, Jordan algebras and Jordan schemes are naturally related to coherent algebras and ASs, which are at the permanent agenda of the authors' interests. Here the roots go to the intersection of group theory with computer algebra (D.G. Higman and the Moscow group guided by G.A. Adel'son-Vel'skiĭ and I.A. Faradžev).

The second reason has traces in the design of statistical experiments, see below. (Note that the participation by M.K. at the R.C. Bose memorial conference, Calcutta 1988, was the first scientific event abroad that he ever attended. In comparison, in 1978 the invitation to him to attend a conference in Hungary as an invited speaker was brutally rejected by Soviet authorities.)

• Already at the initial stage of the project it became necessary to rely on a few texts which served as origins of the background information about Jordan algebras. These were [Jac68], [See71] and [Mal86]. On the further stages we became more curious, looking for papers and books which aim to provide a wider panorama of this field.

In this context we definitely wish to mention a nice expository paper [McC78], directed toward a general mathematical audience, as well as the book [McC04], which was published 25 years later but is still written in a friendly manner. Its initial chapters were really helpful to get a taste of Jordan algebras, as well as to understand the roots of the creation of the corresponding concepts.

Two other background texts are written for a more refined audience.

The book [Koe99], in fact its second edition, deals with the domains of positivity in a given real Jordan algebra A. Such a domain appears from the "positive" cone $A_+ = \{a^2 \mid a \in A\}$. The basic discovery by Koecher was the existence of a bijection between formally real Jordan algebras and domains of positivity. This topic is considered in a more general context of semisimple Jordan algebras and so-called domains of invertibility.

We also mention the book [FK94], which touches links of Jordan algebras with geometry of symmetric cones and, in particular, with harmonic analysis on some significant cases of cones.

• The appearance of the concept of a Jordan algebra is traced very well to the fundamental paper [JvNW34]. This is a purely mathematical text with rigorous claims and detailed accurate proofs, though not so easily accessible to a contemporary reader. Diverse sources, from Wikipedia to blogs of experts allow to trace the motivation of the authors and their goals.

A helpful attempt to clarify the goals of the authors of [JvNW34] is presented in the book [McC04] by Kevin McCrimmon. The claim is that, roughly speaking, Quantum Mechanics was developed simultaneously with modern linear algebra. In this context the physical observables are represented by certain matrices (operators on a Hilbert space).

The trouble however is that some of the basic operations on matrices are not "observable" for a physicist. This is why as early as 1932 the physicist Pascual Jordan proposed to change the existing paradigm in Linear Algebra and to create a more suitable algebraic platform for Quantum Mechanics.

It took Jordan a couple of years of hard work to convince his future coauthors to join him and to prepare this text which is now considered classical. The main issue was to substitute the usual multiplication of matrices by what they called *quasi-multiplication* in 1934, while nowadays it is commonly accepted as the Jordan product. Its main advantage was to obtain a symmetric bilinear operation which *preserves* observables. We will discuss a bit later on how long this marriage of Physics and Algebra was respected in Physics.

• Reasonably quickly the field of Jordan algebras, as well as the related categories of alternative algebras and other structures became significant in algebra which is flourishing today, not depending on any relevance to applications, though the latter might be significant.

A dozen further names below provide just a sample of experts who made a serious input to the development of the theory of Jordan algebras and its various applications:

A.A. Albert, P.M. Cohn, H. Freudenthal, R.L. Griess, Jr., I.G. Herstein, I.L. Kantor, I.G. MacDonald, R. Moufang, T.A. Springer, J. Tits, E.B. Vinberg, E. Zel'manov.

The selection of names is based on very subjective criteria, relying on diverse issues, such as familiarity with a paper, books, understanding of inputs, short personal acquaintance, or, simply, occasional email correspondence. A couple of these names will be mentioned again below in various contexts.

• Recall that a *special* Jordan algebra appears from a usual associative algebra via substituting the initial multiplication by Jordan multiplication. Any Jordan subalgebra of special algebra is also regarded as a special one. All other Jordan algebras are called *exceptional*.

The main result in the above-mentioned fundamental paper [JvNW34] was that any finitedimensional so-called formally real Jordan algebra can be obtained with the aid of direct sums from five kinds of building blocks. The first three kinds are, in a sense, traditional special simple Jordan algebras. The fifth kind of these algebras denoted by J(Q) will not be discussed in this text.

A really surprising object is the exceptional algebra $H_3(\mathbb{O})$ of rank 27 over the octonions.

• Recall that there exist exactly four finite-dimensional alternative division algebras over the field \mathbb{R} , having dimension 1, 2, 4, 8 and denoted by $\mathbb{R}, \mathbb{C}, \mathbb{H}, \mathbb{O}$, respectively. While the real and complex numbers as well as the quaternions form associative algebras and are familiar to every educated mathematician, the situation with the algebra \mathbb{O} is less common.

This structure with a bit orthodoxal name Cayley-Dickson algebra is nowadays typically jargonically called *octonions*. The algebra \mathbb{O} is non-associative: There is a famous *Fano plane mnemonic*, which helps to memorize the rule of multiplication of units of octonions, also called octaves. We refer to the fascinating book [CS03] and the comprehensive survey [Bae02] as two very helpful sources of information about the octonions. The style and kind of exposition in these two texts are complementary to each other.

The fact that the algebra $H_3(\mathbb{O})$ is really an exceptional Jordan algebra was rigorously proved by Albert [Alb34] in 1934. The algebra $H_3(\mathbb{O})$ belongs to a wider class of simple Jordan algebras, which are also exceptional. An accurate formal description of this class of structures (Albert algebras) is out of the scope of the current text. We only mention that acting in the framework of Albert algebras, one may conjecture that, under natural additional assumptions, the algebra $H_3(\mathbb{O})$ is the only exceptional Jordan algebra.

A remarkable table, which is closely related to this conjecture, is usually called the Freudenthal-Tits Magic Square, see, e.g., [McC78], [Bae02] for more details.

Finally, the uniqueness of $H_3(\mathbb{O})$ as the exceptional simple Jordan algebra in the terms formulated above, was proved by Efim Zel'manov, see [Zel79], a future Fields medalist. Thus nowadays the algebra $H_3(\mathbb{O})$ is frequently called *the exceptional Jordan algebra* or the (not an) Albert algebra.

Note that our consideration here is deliberately presented in a slightly simplified form. For example, over the field \mathbb{R} , up to isomorphism, there exist three exceptional simple algebras. All of them, in a certain sense, are close to the algebra $H_3(\mathbb{O})$.

The paper [McC84], published a few years after the breakthrough results in [Zel79], provides a detailed introduction, mainly oriented to experts in algebra, to what Kevin McCrimmon calls "The Russian revolution in Jordan algebras."

Paradoxically, this remarkable page in the history of the considered subject seems not to be strictly relevant to our ongoing interests. Indeed, any exceptional algebra cannot appear as a subalgebra of a suitable matrix algebra, and thus of a coherent J-algebra.

- Jordan algebras have also very nice links with projective geometry. A brief helpful account is given in Section 0.8 of [McC04], as well as in the last few pages of [CS03]. A comprehensive treatment is provided in [Fau14].
- We now touch more closely topics related to AGT. It seems that the book [Bai04] was the first where evident and implicit links of Jordan algebras to the design of statistical experiments were discussed with enough details. In particular, we learned of the paper [Sha59] from this book. Working with Shah's paper we found the text [Har49]. Note that the book by Bailey also contains references to a few texts by B. Harshbarger. It should be mentioned that the first papers by Harshbarger were written before [BS52], where concepts of associate classes were coined. This is why reading of [Har49] required some efforts in order to reconstruct unicolor relations in the structure with 12 vertices, considered in the example, which goes through all the paper. The paper [BS86] was quite helpful to overcome ongoing difficulties. Our understanding now is that the example, considered in [Har49] presents a rank 5 regular symmetric color graph with valencies 1, 2, 2, 2, 5, which does not provide a Jordan scheme.

It is also a pleasure to stress that the book [Bai04] may literally help our readers. Just one example: Proposition 3.6 in Section 3, in fact, is proved as part of Proposition 12.5 from Bailey's book.

It should be mentioned that some serious attempts of applications of Jordan algebras for statistical analysis were done in the past. Two such texts are mentioned in [Cam18], namely [See72] and [Mal86].

• During the last decade there are ongoing activities to use non-proper (in our terms) Jordan algebras with one generator for serious applications inside of AGT. A typical goal is to interpret/improve known feasibility conditions for the parameters of a DRG, in particular of a SRG. One such text [CV04] was mentioned earlier.

Below we list a number of further publications: [MV14], [MMdAVAM13], [MMV14], [VM15], [Vie11], [Vie19]. The authors consider a special class of Jordan algebras, which they call *Euclidean* Jordan algebra. In the simplest cases this is a rank 3 non-proper algebra, which is generated by a primitive SRG. Using classical matrix analysis, knowledge of the theory of Jordan algebras on the level of say [Koe99] and some extra techniques, borrowed, e.g., from [Fay97], [Fay15], they are struggling to establish new inequalities for combinatorial and spectral parameters of a putative SRG. There are two kinds of obtained results: asymptotical inequalities and computer aided investigations of concrete parameter sets. Comparison of the provided examples with the tables on the home page [Bro] shows that a couple of times the eliminated sets are even not feasible in the classical context of AGT. Better news are that in the major part of the reported experiments the killed parameter sets may be eliminated by one of the Krein conditions and/or absolute bound. This provides a hope for really good news in the future, when the developed quite sophisticated techniques will prove their efficiency. Clearly, the suggested techniques can be exploited for larger ranks of Jordan algebras.

• At this point, as a short deviation, let us return to the consideration of new attempts to find helpful applications of Jordan algebras in Physics. Zel'manov's proof of the uniqueness of the exceptional rank 27 Jordan algebra was, in a sense, for a while bad news for experts in physics: no new striking algebraic objects are expected.

It seems it took a long time to recover from such an initial shock and to restart new efforts. An extensive survey [Ior09] is also supplied by a very rich bibliography. A recent paper [TD18] provides a fresh glance on the groups related to the exceptional algebra over the octonions. See also earlier papers [DM10, DM15] about the appearance of the octonions in physics. A provocative title [Ber08] justifies immediate initial interest to this text.

We end this very short excursion with a glance on the text [LHS17]. In fact, this qute detailed paper is one of many results presented by the group of researchers working on the edge of a few branches of physics with group theory and finite geometries. A lot of considered structures around the famous Doily, aka GQ(2, 2) and its symmetries promote expectations that there exists some initially invisible links between a few structures investigated in our paper and those considered in [LHS17]. It should be mentioned that for a mathematician who is not experienced in theories of gravity and black hole entropy, the author's claims that their finite geometry models are reflecting adequately the mentioned physical concepts look very exotic on first sight. Excellent news are coming however at the conclusions, where the authors explain that the main topic of the paper can be translated exactly to the language of Jordan algebras, namely to the agenda considered in [Kru07] by S. Krutelevich (a former Ph.D. student of E. Zel'manov).

• Let us add a few words to the justification of the terms coherent J-algebra and coherent JC, introduced in Section 3.

Currently, the only known to us relevant concept was Euclidean Jordan algebra. It is closely related to the symmetric cones (domains of positivity) mentioned earlier. Euclidean Jordan algebras are, in particular, used by the members of a group from Portugal, who are applying Jordan algebras to SRG's

It seems, however, that on the axiomatical level, such algebras are not obligatorily matrix algebras, closed with respect to SH product.

Note that in the wording suggested by us there is no commutativity, that is, a coherent J-algebra is not the same as a Jordan coherent algebra. Here by a Jordan coherent algebra one means a coherent algebra which is simultaneously a Jordan algebra. On one hand, any adjacency algebra of an SRG shows that these two concepts may coincide. On the other hand, proper Jordan algebras, the existence of which is established in the current text, are not coherent algebras.

25.2 Coherent algebras and WL-stabilization

This is an area of expertise of all the authors and of the essential part of the expected audience. Thus we do not face the necessity to discuss historical issues in detail. Brief hints will be given, as well as certain references.

• There are at least four relatively independent sources of the appearance of CCs and ASs.

The first source is the seminal paper [Sch33], where the concept, now commonly called Schur ring or briefly S-ring, was introduced. For a while, the paper remained unnoticed, however after WWII, H. Wielandt, a research student of Schur, published a few texts, including mimeographed notes, which later on appeared as [Wie64]. These activities of Wielandt's served as the successful propaganda of Schur's ideas. Since 1964 Schur's method is becoming popular, first, in permutation group theory and later on in AGT.

As was stressed earlier, the second source is activities at Calcutta due to R.C. Bose and his followers. The first paper(s) can be traced to 1939, while the texts [BS52], [BM59] and [Bos63] all are regarded as seminal ones. In particular, the wording and concept of an SRG are conceived in [Bos63]. Perfect use of the tools from linear algebra was always typical feature of the members of this research group.

The third origin came from the Soviet school, namely from the paper [WL68] and the collection [Wei76]. The motivation came from the attempts to find an efficient solution of the graph isomorphism problem. Note that an English translation of [WL68] is now available from the home page [Wei18] of the conference WL2018. Another detail is that Boris Weisfeiler is the editor, but not the sole author of [Wei76], as one might think.

The last source is due to D.G. Higman with his first paper [Hig70], after which there were many further publications ([Hig90] is one of them). The motivation of Higman was going from his interests in permutation group theory (before and after CFSG).

The reader who is interested in more information of the historical nature is welcome to look through some sections of [Bai04], [KRRT99], [BGPS09], slides of memorial lectures at Pilsen, 2018, and other sources, like supplement S.2 to [KG15].

• For a given undirected simple or color graph Γ we can consider a few kinds of procedures, which are called stabilization.

Classical Weisfeiler-Leman stabilization returns the smallest CC $WL(\Gamma)$ which contains a graph Γ . By symmetric stabilization in this paper we mean the symmetrization $\tilde{Y} = SWL(\Gamma)$ of $Y = WL(\Gamma)$. Clearly, the result is defined uniquely.

The Jordan stabilization $JS(\Gamma)$ returns the coarsest coherent JC which contains Γ . Again, it is possible to check that this notion is well-defined.

Finally, we mention the resistance distance transform $RDT(\Gamma)$, which is defined with the aid of a resistance distance in a graph. For consideration of the related concepts we refer to, e.g., [KR93], [Big97a], [Big97b], [Bap99], [Bap14], [KM19]. It is clear that the comparison of the strength of these kinds of stabilization provides a challenge for the researchers in AGT. We aim to face the appearing questions in the future.

25.3 From Siamese objects to Tatra schemes

Here we briefly discuss the history of main concepts, which were exploited in order to reach understanding of the existence of proper Jordan schemes. Typically, exact definitions are not provided, the reader is welcome to look through the provided references.

• The seminal text here is [KT03]. M.K. became acquainted with it slightly before its formal publication. Here an infinite family of Siamese color graphs of prime-power order q is constructed, relying on the use of weighing matrices in the spirit of P. Gibbons and R. Mathon [GM87]. At that time M.K. was visiting the University of Delaware and was supervising the Ph.D. thesis of S.R., in fact his former student on the edge between Germany and Israel.

The results observed in [KT03] suggested very helpful line for computer aided research with further partial interpretation of the most attractive structures in a human-friendly manner. Part of the obtained results are reflected in Chapter 5 of the thesis [Rei03].

After defending his thesis, S.R. for a while interrupted his academic activity. This is why M.K. suggested to Andy Woldar (A.W.), who should be regarded as an invisible partner in writing the current paper, to join the tandem of two authors. Two papers [KRW05] and [KRW09] were published; a draft [KRW] still is awaiting finishing.

Our first examples of proper Jordan schemes of order 15 and 40 fully stem from the abovementioned activities. In a sense, one had to pick up the structures from a box, to dust them off with closed eyes, and after that, already with open eyes, to figure out that this seems to be exactly what we are looking for.

• To continue the line which stems from the Siamese objects, we have to mention at least a few more issues.

Since the thesis [Rei03] it was desired to get a fully computer-free proof of the fact that there are exactly two non-isomorphic Siamese color graphs of order 15. The result was obtained a few years ago as a combination of efforts of independent parties. We expect that the current

return of the interest to Siamese structures will warm up the preparation of a paper by M.K, M. Mačaj, S.R., A. Rosa, as well as A.W. on this subject.

M. Mačaj (2015) enumerated all Siamese color graphs of order 40. There are exactly 25245 such structures, two of them arising from AS's. There is a preliminary report [Mač16b].

Last but not least is a tremendous progress, reached again by Mačaj, in the understanding, generalization and exploiting of the ideas from [KT03] for a systematical construction of Siamese color graphs of order $\frac{q^4-1}{q-1}$ and, in particular, of Siamese schemes. The preliminary results were reported at the first Pilsen conference on AGT (2016), also organized by R. Nedela, see [Mač16a]. Even a brief glance on the tables reveals a combinatorial explosion, in particular, hundreds and thousands of DRGs and SRGs for q = 9 and q = 11, respectively.

There is no doubt that the results obtained by Mačaj should be prepared for publication and submitted as soon as possible.

• One more source of our structures is what is now called WFDF prolific construction for SRGs. We were already paying credits to Wallis and to Dima Fon-Der-Flaass (who died at a young age, see book [Kon12], dedicated to his memory). Here, in addition, we cite three more papers: [Muz07], [KMP⁺07], [CS02]. Each of these texts develops the original ideas in a new direction, both on a theoretical and computer aided levels.

As was mentioned, an innovative feature in the appearance of the WFDF structures at the current text is that we are "pushing" three disjoint SRGs of the same order, requiring that they will share the same Hoffman coloring.

• Recall that what we called already in [KRW09] a classical Siamese AS of order $\frac{q^4-1}{q-1}$ appears from a concrete imprimitive action of the group $PSL(2, q^2)$, which has q + 1 thin and q + 1 thick classes.

Quite soon it became clear that an arbitrary imprimitive action of PSL(2, q), not only when q is a square, such that its rank is 2l for a divisor l of q - 1, might be considered in order to get interesting initial ASs.

First experiments were done by M.K., who, using COCO, found a number of new non-Schurian ASs, which appear as mergings of classes in imprimitive Schurian ASs of even rank.

In this context it is relevant to mention that since 1995 M.K. was running at BGU an educational seminar on algebraic combinatorics (AC). 15 years later on or so Eran Nevo joined the Department of Mathematics at BGU. At that time he became a coorganizer (together with M.K.) of the already existing seminar on AC. The ideas, stemming from the fulfilled computations, as well as from the remarkable paper [McM91] were discussed on the seminar. It was expected to arrange a joint research project following these ideas. The sudden death of W. Thurston, who implicitly was involved to this research, was one of the reasons why the project produced just one nice short text [Nev15]. Soon after, Eran returned to his Alma Mater, HUJI.

The project was resumed when S.R. found a temporary position (until 2018) at TU Dresden and resumed his systematical research. A first success was reached and claimed during a bus ride from the Low Tatras to the High Tatras to a conference organized by our kind supporter R. Nedela. Since that time all the structures, which appear around this stream of activity, are called *Tatra schemes*. The first draft of related results was prepared by M.K. and S.R. 4-5 years ago. Fortunately, now a paper [Rei19b] is in press and will soon be available to an interested reader.

We will add a few words in this relation in the next section.

• A paper [Gun05] by Paul E. Gunnells was already cited in this text. One of the structures introduced there is a graph G(q) of order $\frac{q^2-1}{2}$ and valency q; in his text q is prime. Gunnells claims evidently the existence of a spread related to his graphs, though in other wording.

The authors of [DLM07] call the graphs G(p) platonic, referring to the fact that for p = 3 and p = 5 we are getting skeletons of the tetrahedron and the icosahedron, respectively. For us the first interesting case corresponds to q = 7, leading to the beloved Klein graph of valency 7. Clearly, in the case of q = 9 we face the now classical Siamese graph of order 40.

The fact that the graphs G(q) are Ramanujan requires some job for confirmation. For experts working in Extremal Graph Theory these graphs are of minor interest because their valency grows with the order.

Good news is that these structures are now becoming of an independent interest in AGT. Note that in [Nik07] the structures G(p) already are called the *Gunnells graphs*.

Note also that similar graphs are investigated by other authors. A couple of references are [BST04], [BST09], [LM05], though many more remain out of this short glance.

There is no doubt that each family of similar graphs, appearing as 2-orbits of a suitable imprimitive action of a simple group, deserve in the future careful investigation with the purpose to construct new examples of proper Jordan schemes.

• We are pleased to finish this subsection with a short glance at a recent paper [KS18]. The authors managed to glue together threads which go back to a few significant lines of activity, already appearing in the current project.

We mean the seminal book [BI84], their own paper [KT03], our text [KRW05], the so-called "Bannai-Muzychuk criterion", [Ban91, Muz87], as well as the ideas of Higman. In particular, the paper introduces a generalization of the BM criterion for the case of non-commutative ASs.

It is clear that the new ASs presented in [KS18] have intersection with the Tatra schemes. Comparison of differences may be a good task for further research.

It seems that the authors of [KS18] were not aiming to give a comprehensive bibliography. However, the given set of references stresses well the main lines of interest and are helpful to the reader.

25.4 The current project

- One can distinguish different stages in the development of this project. The activities around Siamese structures and Tatra schemes may be regarded as a kind of implicit preparation. As we will see, they were quite crucial in order to allow the authors to jump in, as soon as the necessary direction of movement became visible.
- There are also other evident ingredients of the prehistory of our project.

A few times M.K. and M.M. were applying research proposals for a joint cooperation with colleagues from Israel, Germany, USA and other countries. A few of them were successful, in particular to GIF and for the European Mobility Grant. A lot of established research impacts, as well as a necessity to concentrate on fresh ideas were helpful, no matter if a concrete application was accepted.

One more ingredient is the slides of a lecture by Cameron [Cam18] already mentioned. The slides and references there create an attractive lead to start to think properly about the problem of the existence of proper schemes.

- The literal start of the project itself can be traced back to a certain evening in the second half of February 2019. We even remember the exact date, namely February 22, when a proof of the existence of J_{15} was obtained.
- A first announcement of the results was done by S.R. at the conference in Bled, June 2019, see [Rei19a]. Evident positive attention to the talk was a pleasant encouragement for our team.

• Summing up this quite long section (even for such a huge text) one may claim that the reported project appeared as an amalgamation of activities which can be split into two parts: a kind of preparation lasting for 15 years since 2003, and half an year starting in February 2019.

Taking into account that the members of our trio are involved in a few pending projects which have taken even longer parts of their lives, probably the fate of this preprint can be considered reasonably lucky.

26 Concluding discussion

- The preprint is dedicated to the memory of Luba Bron (April 12, 1930 April 17, 2019), mother-in-law of M.K. She passed away within about a month after a sudden diagnosis of a pancreatic cancer at a late stage. The members of the authors' trio deeply shared these sad news.
- The genre of this huge preprint is quite unusual. We warn the reader with a surprising patience, who found time and interest to look through the entire paper, that the current last section is quite different in style from the main body of the text. We discuss here non-formally diverse issues, regarding conducted and planned research, as well as share our opinions about links of this part of AGT with other scientific fields.
- A possible audience of this preprint is stratified into a few categories, according to the origin of interest, level of patience and expected further goals.

Jokingly speaking, the core of the audience consists of the authors themselves. We wish to document the history of our understanding of the existence of the initial new objects, in particular J_{15} and J_{24} ; to reflect a pleasure from the elaboration of starting semi-formal visual proofs, to describe outlines of the roots toward future rigorous proofs of the formulated claims. An extra goal is to share our enthusiasm for the process of self-education in the subject of Jordan algebras, which is new to all of us.

The next category of potential readers is formed by a part of the AGT community. We have some evidence to expect that at least a few colleagues, who are already proficient enough in Jordan algebras, as well as those who, like us, consider themselves novices, will express interest to go ahead along the initiated way.

There is also hope that, say, a few well-established experts in Jordan algebras may be challenged to become acquainted with the background concepts in AGT and after that to start a new wave of search for proper J-algebras.

Last but not least is the community of graduate students working on the intersection of AGT, Jordan algebras and Computer Science. Our past experience with texts like [KG15] shows that an essay written in the style of annotated lecture notes may help a beginner to quickly enter into a completely new field of expertise.

• After putting the first version of this preprint on the arXiv we expect to create several updates, roughly speaking once every couple of months. In the end the text will be conserved for a while. Its further future currently is not clear at all.

The announced "dry" version [KMRa] of the current text is already in preparation. Hopefully, it will be finished soon after the current one. In lucky circumstances the time of preparation will be measured in weeks, not months.

In principle there also exists a quite attractive lead for the author S.R. to prepare his own text in the style of, say, the Journal of Symbolic Computation. Such a text will aim to describe with all details the main elaborated algorithms (together with portions of code), to discuss results of computations and to share difficulties to extend the area of successful search. More detailed tables of results will be welcome. Here goes a microscopical example:

to tell in a few words why GAP, see Table 7, does not provide for q = 64 a more intelligent name of the group in comparison with all other appearing names.

Unfortunately, as was mentioned before, S.R. is still looking for a permanent affiliation. This is why at this stage the mentioned lead should be regarded as an attractive dream rather than a realistic plan.

• There are a number of pending tasks, mainly of computational nature. Recall that currently we aim to prove with the aid of a computer that all Jordan schemes of order $n \leq 14$ are non-proper.

We do not know if J_{15} is the unique (here and below we mean up to isomorphism) proper Jordan scheme of order 15, or if there are more such schemes (of larger rank). The next step would be the enumeration of proper Jordan schemes of order 16 and 17. For the prime order 17 the task seems to be reasonably realistic.

Note that for order 16 we face the first occurrence of the explosion of the number of non-Schurian ASs. Taking this into account one may guess that for the order n = 16 the task of enumeration would be quite difficult.

Starting from n = 18 the task of systematic enumeration of all Jordan schemes seems to be computationally much more difficult. For these orders one may think of more concrete tasks, formulated in terms of the appearance of prescribed basic graphs. For example, some graphs of order 18, see [GK17] might be reasonably interesting.

For n = 21 possible attractive basic graphs for a putative proper Jordan scheme seems to be the unique generalized hexagon H(2, 1), i.e., the line graph of the Heawood graph \mathcal{H}_{14} , a primitive DRG of valency 4 and order 21. This structure is touched very briefly in [Coh83] together with the hexagons H(2, 2) and H(2, 8) of orders 63 and 819, respectively.

What looks very remarkable is that all three of these structures are intimately related to Jordan algebras over the octonions. Note also that implicitly we already faced H(2,1) in Section 14, where it was depicted in Figure 41.

There are a couple of interesting tasks for order 40. One will be discussed below. The other is related to the possibility to switch once more in the model "island and continent" with respect to other islands and to inspect what is going on.

Finally a realistic task seems to be to classify all rank 5 proper Jordan schemes of order 45 with valencies $1, 8, 12^3$ and to figure out which of them really appear from the prolific construction and which probably are "quasi-prolific" in the context discussed above.

• We expect that the announced paper [KMRa] in preparation, which was already mentioned a few times, will include a number of theoretical results which in this preprint were deliberately touched only briefly.

First we mean an accurate formulation and proof of the theorem about the prolific construction of order $\binom{3^d+1}{2}$ and rank 5. This should include more precise discussion of feasibility conditions, evaluation of the amount of non-isomorphic objects. An extra promising lead is to prove that for even d all appearing J-schemes are proper.

We also aim to provide accurate and transparent formulations and proofs of propositions, related to our paradigm "island and continent", both in its simplest and general versions.

One more attractive lead is to try to elaborate some sufficient criterion for the algebraic isomorphism of J-schemes with given order, rank and valencies, which however are not obligatorily combinatorially isomorphic. For this purpose the techniques in [AH12] by A. Abiad and W. Haemers and developed by their followers, see, e.g., [WQH19], look very promising.

• A few interesting questions and research tasks appear on the way of further investigations. From the first sight it is not so immediate which of them turn out to be almost trivial and which require much more serious efforts.

Recall that the smallest non-Schurian CC has order 14, rank 11, and contains two fibers of size 6 and 8, both are Schurian, see [KZA17], [ZA18]. We are not aware if, in principle, it is possible to construct proper coherent JC such that its restriction to each fiber is a non-proper J-scheme.

We still do not have even one example of a *proper primitive J-scheme*. In such a scheme each basic graph should be connected.

A possible way to construct such an example is to rely on the results from [HMX18]. Namely, to take a feasible parameter set of a primitive non-commutative AS of rank 6 (denoted by Y) and to try to get a rank 5 JS algebraically isomorphic to the symmetrization \tilde{Y} . Note that currently the smallest order of such a feasible set is equal to 81.

One more issue. Let Γ be a DRG (in particular SRG). Let us call it *JS*-friendly if Γ appears as a basic graph of a suitable proper JS. To try to formulate reasonably strong necessary conditions to carry such a property. The particular case when Γ is primitive seems to be more difficult. To express things simply, we are aware that the Petersen graph Π is not JS-friendly while its line graph $L(\Pi)$ is.

• A more systematical way to start to work with the tensors of structure constants of putative Jordan algebras (not obligatorily proper) lies through the simultaneous imitation, generalization and development of what can be called the theory of *half-integral table J-algebras*. We refer here to [AFM99] as a reasonably good protagonist of such an approach, see also [Bla09].

Here the table algebras are defined in a suitable manner as abstract analogs of the intersection algebras of ASs and other similar algebraic structures. Bright, though quite rare examples of really beautiful reasonings appear, e.g., when a suitable feasibility condition for the existence of an AS appears to be proved without the use of any assumptions about the existence of the corresponding adjacency algebra.

It should be mentioned that, according to our experience, in the search for proper Jordan algebras it is easier to require the existence of at least two generators for an algebra (in the sense of Jordan stabilization), see also extra discussion below.

- We also mention the existence of results which are already clear to the authors but will not appear in [KMRa] to avoid unnecessary explosion of size of that text. For example, relying on some computer experiments, the question of the characterization of thin Jordan schemes was posed. Finally it was proved that each such structure appears as the centralizer algebra of a regular action of an elementary abelian 2-group.
- As a first reasonably realistic step in the development of the new branch of the theory of table algebras we suggest to create a full parametrization of rank 5 table algebras corresponding to Jordan schemes, both primitive and imprimitive. In addition to the issues mentioned above, the paper [KMZA09], which goes back to some results and ideas of D.G. Higman, might be helpful.
- As was already mentioned, we hope that making this text publicly available may promote interest of a few of our colleagues to come back to the topic of Siamese combinatorial objects.

Finishing the enumeration of those proper Jordan schemes of order 40, which relies on careful inspection of all Siamese graphs of order 40, fully enumerated by M. Mačaj, is very welcome. Similar activities for the orders $\frac{q^4-1}{q-1}$, $4 \le q \le 11$, relying on his already announced results, see, e.g., [Mač16b], are expected as well.

We also assume that a couple of texts regarding Siamese structures by M.K., S.R., A.W. and other colleagues, will be resumed and finished reasonably soon.

As was mentioned before, a new wave of activities around the Tatra ASs might also be quite promising. On one hand, here is a good potential to glue techniques and ideas which stem from the authors with those by Hadi Kharaghani and his colleagues. On the other hand, the trick used by us to prove that the rank 4 AS of order 24 is not Schurian seems to be promising for a wider use.

Note also that it seems that not all potentially exploitable structures considered in [Rei19b] were used in order to find new proper Jordan algebras.

• One more promising area of investigations has been started by Mikhail Kagan and M.K. Here discussions with two other coauthors of the current text were helpful.

Recall that the concept of the resistance distance transform (RDT) is based on the use of the Moore-Penrose inverse of a square matrix. Indeed, for a simple (connected) graph Γ the resistance distance between any two of its vertices x, y is expressed in terms of the corresponding entries of the MP-inverse of the Laplacian matrix of Γ . On the other hand it is well-known that a matrix Jordan algebra is closed with respect to taking MP-inverses. These two facts together imply that the results of RDT and Jordan stabilization are closely related, while both live in the symmetrization of the WL-stabilization. More rigorous research in this direction is now on the agenda. Many experiments were conducted, while almost all appearing questions still remain open.

• At this stage of the discussion, a few issues related to the philosophy of mathematical research appears in order.

Recall the two concepts of *explanation* and *interpretation* of computer-aided results that were coined in [KPR⁺10]. In this text a number of explanations of obtained results were provided. Our model "island and continent" seems to be the brightest example. Provided a concrete proper Jordan algebra is presented the reader is welcome to make all additional efforts in order to get a self-contained proof of the existence of the discussed result.

On the other hand, our models for the Klein graph Kle_{24} serve as, typically quite rare, examples of an interpretation. Here all necessary logistics is already done and its results are formulated. The reader is just welcome to observe the results and to agree that the presented structure really enjoys its claimed properties.

In this context we face a quite interesting dichotomy, which naturally appears in consideration of "beautiful" structures in Mathematics. We mean perceptual properties of visual representations vs. purely abstract arguments, presented in a so-called Bourbaki style. A number of outstanding scientists, among them P. Erdös, J. Hadamard, G.H. Hardy, J.-C. Rota, B. Russell, expressed their (now classical) opinions on this subject.

Developing these issues further, one may briefly touch the concept of abductive reasoning, already mentioned in Section 1. For readers with even a slight interest to this line of philosophy of science we refer to the paper [Wal01] by D.N. Walton.

For us, however, more modest concrete, though still sensitive issues seem to be relevant, cf. e.g., [Pur14], [Sta18], where some case of graph drawings were discussed. We mean the following. A lot of efforts were done in our text to present the structure J_{15} . In the beginning it appears as a result of a computer. Later on we depict a couple of unicolor graphs on the canvas of the same diagram. Then the same model is explained in terms of island and continent. Finally, the concrete model J_{15} is discussed as a very particular case of a general abstract formulation.

Which of these ways is the best for a concrete reader? Clearly, we do not know a universal reply. However we assume that for each mode of discussed presentation there will be readers for whom this concrete pattern will be the best. This assumption is one of the main justifications of the selected style and size of this text. Of course, one may rely on such an assumption, writing a huge preprint, however, it would be impossible to follow the same pattern in a text like [KMRa], intended for publication in a regular journal.

The question of the creation of nice drawings is also quite painful for us from a purely logistical point of view. Indeed, the preparation of each of the diagrams presented in the preprint required a lot of effort, both for the initial draft and the final rendering.

Quite recently we became aware of [Wol18], an excellent Master's Thesis by Jessica Wolz at Tübingen. A number of nice pictures, created with the aid of the approach developed there, are already cited on Wikipedia. We expect in the future to learn the art presented in that thesis.

• Remaining a bit longer on a level of philosophical discussion, let us consider the main difference between the field of AGT, in its classical sense, and the new field of proper Jordan algebras.

The most interesting structures in AGT are those which have one generator. The striking kinds of such generators are DRGs and, in particular, SRGs. Many other structures can be obtained (via WL-stabilization) from one unicolor graph, which however can finally split into a few basic graphs. The exceptional objects from this point of view are exactly amorphic ASs, see, e.g., [GIK94], [KKW16].

The field of proper Jordan schemes is different in this context. As we are aware, every Jordan algebra polynomially generated by one generator is non-proper. Thus a requirement that the structure has at least two generators is a significant one, provided we are interested to face proper objects.

In a sense this issue explains our essential difficulties in the initial comprehension of these new structures, as well as further development of the appearing theory.

• We feel that one more issue should be briefly touched at this place.

As was mentioned, the selection of the attribution Jordan to the algebras and schemes considered in this text is naturally motivated by the common name "Jordan product" for the considered binary operation. In turn, this selection was influenced by the texts and slides by P. Cameron cited above, who also relies on this terminology.

There is however another possibility to call these structure by the name of Shah. The input of B.V. Shah to the generalization of classical AS's is reflected in the monograph [Bai04] by Rosemary A. Bailey. In particular, she cites three relevant papers by Shah, published in 1958-60. The selection of the name, done by the authors of the current text, is already clear to the reader. The distance of about 15 years between these two independent attempts looks very convincing for the accepted decision.

• Above some quite concrete research plans for the authors and their close colleagues were discussed.

Here we are taking liberty to imagine a few possible promising targets. For other experts we regard this as a wild guess, which is based on the comparison of their results, skills, research interests. Each time we are trying to motivate our guess by references.

• The famous non-associative Griess algebra, described in [Gri82], played a background role in the proof of the existence of the *Monster group*, the largest sporadic finite simple group. The paper [Gri90] is a quite short but reasonably friendly text, which clarifies links between the exceptional Jordan algebra of dimension 27 over \mathbb{O} , Moufang loops and cubic forms. Note also that it was Griess who invested a lot of time and energy into the preparation of the special issue of the Michigan Mathematical Journal dedicated to the memory of D.G. Higman. Such an impact creates a hope to start quite deep efforts in order to reveal a striking mystery: is there a new kind of combinatorial structure which in some sense shares common properties with ASs and Jordan schemes, but which satisfies different axioms. Clearly, a concrete example of a model for such a structure should stem from $H_3(\mathbb{O})$. • Antipodal DRG covers of complete graphs are playing a crucial role in many constructed proper Jordan schemes. Sometimes nowadays such a graph is attributed by the abbreviation DRACKN (here N stands for the order of the complete graph K_n). There is a continuing interest to DRACKNs, a cornerstone paper is [GH92]. In [KP11] an attempt of a survey of constructions known at that time is provided, also an idea to construct DRACKNs from generalized Hadamard matrices is coined and developed.

A new splash of interest to DRACKNs is related to their close links with equiangular lines (a classical concept which goes back to J.J. Seidel, see, e.g., Chapter 11 of [GR01]) and so-called finite tight frames. A recent book [Wal18] provides a detailed introduction to this relatively fresh field. A handful of references below reflect recent activities, related to this impact of ideas: [FMT12], [CGSZ16], [Rah16], [FJKM17], [FJMP18].

We also mention potentially promising links with such texts as [KPV09], [CFK⁺06].

- Let us return once more to the papers by Paul Gunnells. Recall that the exploited graphs G(q) of order $\frac{q^2-1}{2}$ and valency q were constructed by him. His recent article [Gun18] strictly deals with Jordan algebras, referring to already discussed texts [JvNW34], [Koe99], [McC04] and a few other attractive sources. This lovely text is devoted to some structure which is called by the author the exotic matrix model. Why not to hope that such knowledge of two so far almost non-intersecting fields may lead to a progress of the mystery which was already discussed a few times above: Can one somehow use the exceptional Albert algebra for new strict purposes in AGT?
- We end the last section of this essay approaching again a philosophical issue.

It was a pleasant surprise to discover the tip of the iceberg considered above. It was quite uncomfortable to lose many times the feeling of balance in the course of the ongoing attempts to stand on it quite stably.

It seems that indeed a new field of research has been started. No doubt that in the future our followers will reach much deeper, more transparent and general understanding of this area.

As happens frequently in mathematics our initial examples quite probably will play a minor role in the forthcoming general theory yet to be developed. Nevertheless we do hope that a very specific kind of credit should be given later to this text: Coining of the term "proper Jordan scheme".

With such positive expectations the *proper* part of the essay is finished.

27 Acknowledgments

We are much obliged to Rosemary Bailey and Peter Cameron for helpful discussions and texts, which promoted our interest to the concept of Jordan algebras.

Collaboration with Mikhail Kagan, Martin Mačaj, Alex Rosa and Andy Woldar was quite crucial in preparation to the research, reported in our essay.

We thank Roman Nedela for the ongoing attention and kind support during many years.

Logistical support on diverse stages of this project by Katie Broadhead, Andries Brouwer, Chris Godsil, Stefan Gyürki, Danny Kalmanovich, Jan Karabaš, Wolfgang Knapp and his colleagues, Eran Nevo, Grigory Ryabov is appreciated.

Many colleagues expressed interest to some earlier activities reflected at this essay. Among them are Eiichi Bannai, Henry Cohn, Igor Faradžev, Gabor Gevay, Ivan Gutman, Allen Hermann, Gareth Jones, Bill Kantor, Otto Kegel, Hadi Kharaghani, Josef Lauri, Felix Lazebnik, Doug Klein, Ilia Ponomarenko, Milan Randič, Metod Saniga, Bangteng Xu. We thank everybody of them.

References

- [AFM99] Z. Arad, E. Fisman, and M. Muzychuk. Generalized table algebras. Israel J. Math., 114:29–60, 1999.
- [AH12] Aida Abiad and Willem H. Haemers. Cospectral graphs and regular orthogonal matrices of level 2. *Electron. J. Combin.*, 19(3):Paper 13, 16, 2012.
- [Alb34] A. Adrian Albert. On a certain algebra of quantum mechanics. Ann. of Math. (2), 35(1):65–73, 1934.
- [Bae02] John C. Baez. The octonions. Bull. Amer. Math. Soc. (N.S.), 39(2):145–205, 2002.
- [Bai04] R. A. Bailey. Association schemes. Designed experiments, algebra and combinatorics, volume 84 of Cambridge Studies in Advanced Mathematics. Cambridge University Press, Cambridge, 2004.
- [Ban91] Eiichi Bannai. Subschemes of some association schemes. J. Algebra, 144(1):167– 188, 1991.
- [Bap99] R. B. Bapat. Resistance distance in graphs. Math. Student, 68(1-4):87–98, 1999.
- [Bap14] Ravindra B. Bapat. *Graphs and matrices*. Universitext. Springer, London; Hindustan Book Agency, New Delhi, second edition, 2014.
- [BCKP] Luitpold Babel, Irina V. Chuvaeva, Mikhail Klin, and Dmitrii V. Pasechnik. Algebraic Combinatorics in Mathematical Chemistry. Methods and algorithms. II. Program implementation of the Weisfeiler-Leman Algorithm. https://arxiv.org/abs/1002.1921.
- [BCN89] A. E. Brouwer, A. M. Cohen, and A. Neumaier. Distance-regular graphs, volume 18 of Ergebnisse der Mathematik und ihrer Grenzgebiete (3) [Results in Mathematics and Related Areas (3)]. Springer-Verlag, Berlin, 1989.
- [Ber08] Wolfgang Bertram. Is there a Jordan geometry underlying quantum physics? Internat. J. Theoret. Phys., 47(10):2754–2782, 2008.
- [BGPS09] Eiichi Bannai, Robert L. Griess, Jr., Cheryl E. Praeger, and Leonard Scott. The mathematics of Donald Gordon Higman. *Michigan Math. J.*, 58(1):3–30, 2009.
- [BH12] Andries E. Brouwer and Willem H. Haemers. *Spectra of graphs*. Universitext. Springer, New York, 2012.
- [BI84] Eiichi Bannai and Tatsuro Ito. *Algebraic combinatorics. I.* The Benjamin/Cummings Publishing Co., Inc., Menlo Park, CA, 1984. Association schemes.
- [Big97a] Norman Biggs. Algebraic potential theory on graphs. *Bull. London Math. Soc.*, 29(6):641–682, 1997.
- [Big97b] Norman L. Biggs. Potential theory on distance-regular graphs. In Combinatorics, geometry and probability (Cambridge, 1993), pages 107–119. Cambridge Univ. Press, Cambridge, 1997.
- [Bla09] Harvey I. Blau. Table algebras. European J. Combin., 30(6):1426–1455, 2009.
- [BM59] R. C. Bose and Dale M. Mesner. On linear associative algebras corresponding to association schemes of partially balanced designs. Ann. Math. Statist., 30:21–38, 1959.

| [Bos63] | R. C. Bose. Strongly regular graphs, partial geometries and partially balanced designs. <i>Pacific J. Math.</i> , 13:389–419, 1963. |
|-----------------------|---|
| [Bro] | Andries E. Brouwer. Home page. https://www.win.tue.nl/~aeb/. |
| [BS52] | R. C. Bose and T. Shimamoto. Classification and analysis of partially balanced incomplete block designs with two associate classes. <i>J. Amer. Statist. Assoc.</i> , 47:151–184, 1952. |
| [BS86] | R. A. Bailey and T. P. Speed. Rectangular lattice designs: efficiency factors and analysis. <i>Ann. Statist.</i> , 14(3):874–895, 1986. |
| [BST04] | Eiichi Bannai, Osamu Shimabukuro, and Hajime Tanaka. Finite analogues of non-Euclidean spaces and Ramanujan graphs. <i>European J. Combin.</i> , 25(2):243–259, 2004. |
| [BST09] | Eiichi Bannai, Osamu Shimabukuro, and Hajime Tanaka. Finite Euclidean graphs and Ramanujan graphs. <i>Discrete Math.</i> , 309(20):6126–6134, 2009. |
| [Cam99] | Peter J. Cameron. <i>Permutation groups</i> , volume 45 of <i>London Mathematical Society Student Texts</i> . Cambridge University Press, Cambridge, 1999. |
| [Cam03] | Peter J. Cameron. Coherent configurations, association schemes and permutation groups. In <i>Groups, combinatorics & geometry (Durham, 2001)</i> , pages 55–71. World Sci. Publ., River Edge, NJ, 2003. |
| [Cam18] | P.J. Cameron. Jordan schemes: relaxing associativity, keep- ing symmetry. Linstat, Będlewo, Poland, August 2018. http://www-groups.mcs.st-andrews.ac.uk/~pjc/talks/linstat18/pjc_linstat1.pdf. |
| [CDS06] | Kris Coolsaet, Jan Degraer, and Edward Spence. The strongly regular (45, 12, 3, 3) graphs. <i>Electron. J. Combin.</i> , 13(1):Research Paper 32, 9, 2006. |
| [CFK ⁺ 06] | Peter G. Casazza, Matthew Fickus, Jelena Kovačević, Manuel T. Leon, and Janet C. Tremain. A physical interpretation of tight frames. In <i>Harmonic analysis and applications</i> , Appl. Numer. Harmon. Anal., pages 51–76. Birkhäuser Boston, Boston, MA, 2006. |
| [CGSZ16] | G. Coutinho, C. Godsil, H. Shirazi, and H. Zhan. Equiangular lines and covers of the complete graph. <i>Linear Algebra Appl.</i> , 488:264–283, 2016. |
| [Coh83] | Arjeh M. Cohen. Exceptional presentations of three generalized hexagons of order 2. J. Combin. Theory Ser. A, 35(1):79–88, 1983. |
| [CP19] | Gang Chen and Ilia Ponomarenko. Lectures on coherent configurations. In press., 2019. |
| [CS02] | Peter J. Cameron and Dudley Stark. A prolific construction of strongly regular graphs with the <i>n</i> -e.c. property. <i>Electron. J. Combin.</i> , 9(1):Research Paper 31, 12, 2002. |
| [CS03] | John H. Conway and Derek A. Smith. On quaternions and octonions: their geometry, arithmetic, and symmetry. A K Peters, Ltd., Natick, MA, 2003. |
| [CV04] | D. M. Cardoso and L. Vieira. Euclidean Jordan algebras with strongly regular graphs. J. Math. Sci. (N.Y.), 120(1):881–894, 2004. Aveiro Seminar on Control, Optimization, and Graph Theory. |

[CvL91] P. J. Cameron and J. H. van Lint. Designs, graphs, codes and their links, volume 22 of London Mathematical Society Student Texts. Cambridge University Press, Cambridge, 1991. [Deg07] Jan Degraer. Isomorph-free exhaustive generation algorithms for association schemes. PhD thesis, Universiteit Gent, 2006-2007. [Dej12] Italo J. Dejter. From the Coxeter graph to the Klein graph. J. Graph Theory, 70(1):1-9, 2012.[Del73] P. Delsarte. An algebraic approach to the association schemes of coding theory. Technical Report Suppl. 10, Philips Research Reports, 1973. [DLM07] Michelle DeDeo, Dominic Lanphier, and Marvin Minei. The spectrum of Platonic graphs over finite fields. Discrete Math., 307(9-10):1074–1081, 2007. [DM96] John D. Dixon and Brian Mortimer. Permutation groups, volume 163 of Graduate Texts in Mathematics. Springer-Verlag, New York, 1996. [DM10] Tevian Dray and Corinne A. Manogue. Octonionic Cayley spinors and E_6 . Comment. Math. Univ. Carolin., 51(2):193-207, 2010. [DM15] Tevian Dray and Corinne A. Manogue. The geometry of the octonions. World Scientific Publishing Co. Pte. Ltd., Hackensack, NJ, 2015. [Far16] Mark Farrell. Examples of walk-regular graphs. Blog post, December 2016. http://markfarrell.github.io/2016/12/17/examples-of-walk-regular-graphs.html. [Fau14] John R. Faulkner. The role of nonassociative algebra in projective geometry, volume 159 of Graduate Studies in Mathematics. American Mathematical Society, Providence, RI, 2014. [Fay97] Leonid Faybusovich. Euclidean Jordan algebras and interior-point algorithms. Positivity, 1(4):331–357, 1997. [Fay15] Leonid Faybusovich. On Hazan's algorithm for symmetric programming problems. J. Optim. Theory Appl., 164(3):915-932, 2015. [FDF02] Dmitry G. Fon-Der-Flaass. New prolific constructions of strongly regular graphs. Adv. Geom., 2(3):301–306, 2002. [FJKM17] Matthew Fickus, John Jasper, Emily J. King, and Dustin G. Mixon. Equiangular tight frames that contain regular simplices, November 2017. https://arxiv.org/abs/1711.07081. [FJMP18] Matthew Fickus, John Jasper, Dustin G. Mixon, and Jesse Peterson. Tremain equiangular tight frames. J. Combin. Theory Ser. A, 153:54–66, 2018. [FK91] Igor Faradzev and Mikhail Klin. Computer package for computations with coherent configurations. In S.M. Watt, editor, Proc. ISSAC '91, pages 219-223, 1991. [FK94] Jacques Faraut and Adam Korányi. Analysis on symmetric cones. Oxford Mathematical Monographs. The Clarendon Press, Oxford University Press, New York, 1994. Oxford Science Publications. [FKM94] I. A. Faradžev, M. H. Klin, and M. E. Muzichuk. Cellular rings and groups of automorphisms of graphs. In Investigations in algebraic theory of combinatorial objects, volume 84 of Math. Appl. (Soviet Ser.), pages 1-152. Kluwer Acad. Publ., Dordrecht, 1994.

- [FMT12] Matthew Fickus, Dustin G. Mixon, and Janet C. Tremain. Steiner equiangular tight frames. *Linear Algebra Appl.*, 436(5):1014–1027, 2012.
- [Fos88] Ronald M. Foster. The Foster census. Charles Babbage Research Centre, Winnipeg, MB, 1988. R. M. Foster's census of connected symmetric trivalent graphs, With a foreword by H. S. M. Coxeter, With a biographical preface by Seymour Schuster, With an introduction by I. Z. Bouwer, W. W. Chernoff, B. Monson and Z. Star, Edited and with a note by Bouwer.
- [GAP15] The GAP Group. GAP Groups, Algorithms, and Programming, Version 4.7.8, 2015. http://www.gap-system.org.
- [GH92] C. D. Godsil and A. D. Hensel. Distance regular covers of the complete graph. J. Combin. Theory Ser. B, 56(2):205–238, 1992.
- [GIK94] Ja. Ju. Gol'fand, A. V. Ivanov, and M. H. Klin. Amorphic cellular rings. In I. A. Faradžev, A. A. Ivanov, M. H. Klin, and A. J. Woldar, editors, *Investigations* in algebraic theory of combinatorial objects, volume 84 of Mathematics and its Applications (Soviet Series), pages 167–186. Kluwer Academic Publishers Group, Dordrecht, 1994.
- [GK17] Štefan Gyürki and Mikhail Klin. Some new non-Schurian association schemes on $2p^2$ points, p an odd prime, and related combinatorial structures. Australas. J. Combin., 67:394–437, 2017.
- [GKZA19] Štefan Gyürki, Mikhail Klin, and Matan Ziv-Av. The Paulus-Rozenfeld-Thompson graph on 26 vertices revisited and related combinatorial structures. In Jozef Širáň, editor, *Isomorphisms, Symmetry and Computations in Algebraic Graph Theory*, PROMS. Springer, 2019. In press.
- [GM80] C. D. Godsil and B. D. McKay. Feasibility conditions for the existence of walkregular graphs. *Linear Algebra Appl.*, 30:51–61, 1980.
- [GM87] Peter B. Gibbons and Rudolf Mathon. Construction methods for Bhaskar Rao and related designs. J. Austral. Math. Soc. Ser. A, 42(1):5–30, 1987.
- [God18] Chris Godsil. Association schemes. math.uwaterloo.ca/~cgodsil/assocs/pdfs/Assoc.pdf, March 2018.
- [GR01] Chris Godsil and Gordon Royle. *Algebraic graph theory*, volume 207 of *Graduate Texts in Mathematics*. Springer-Verlag, New York, 2001.
- [Gri82] Robert L. Griess, Jr. The friendly giant. Invent. Math., 69(1):1–102, 1982.
- [Gri90] Robert L. Griess, Jr. A Moufang loop, the exceptional Jordan algebra, and a cubic form in 27 variables. J. Algebra, 131(1):281–293, 1990.
- [Gun05] Paul E. Gunnells. Some elementary Ramanujan graphs. *Geom. Dedicata*, 112:51–63, 2005.
- [Gun18] Paul E. Gunnells. Exotic matrix models: the Albert algebra and the spin factor. Mosc. Math. J., 18(2):321–347, 2018.
- [Har49] Boyd Harshbarger. Triple rectangular lattices. *Biometrics*, 5:1–13, 1949.
- [Har69] Frank Harary. *Graph theory.* Addison-Wesley Publishing Co., Reading, Mass.-Menlo Park, Calif.-London, 1969.
- [Hig70] D. G. Higman. Coherent configurations. I. Rend. Sem. Mat. Univ. Padova, 44:1–25, 1970.

| [Hig75] | D. G. Higman. Coherent configurations. I. Ordinary representation theory. Geometriae Dedicata, 4(1):1–32, 1975. |
|----------|---|
| [Hig87] | D. G. Higman. Coherent algebras. Linear Algebra Appl., 93:209–239, 1987. |
| [Hig90] | D. G. Higman. Computations related to coherent configurations. In Proceedings of the Nineteenth Manitoba Conference on Numerical Mathematics and Computing (Winnipeg, MB, 1989), volume 75, pages 9–20, 1990. |
| [Hir98] | J. W. P. Hirschfeld. <i>Projective geometries over finite fields</i> . Oxford Mathematical Monographs. The Clarendon Press, Oxford University Press, New York, second edition, 1998. |
| [HMX18] | Allen Herman, Mikhael Muzychuk, and Bangteng Xu. Noncommutative reality- based algebras of rank 6. <i>Comm. Algebra</i> , 46(1):90–113, 2018. |
| [Hof63] | A. J. Hoffman. On the polynomial of a graph. <i>Amer. Math. Monthly</i> , 70:30–36, 1963. |
| [HP85] | D. R. Hughes and F. C. Piper. <i>Design theory.</i> Cambridge University Press, Cambridge, 1985. |
| [HS93] | D. A. Holton and J. Sheehan. <i>The Petersen graph</i> , volume 7 of <i>Australian Mathematical Society Lecture Series</i> . Cambridge University Press, Cambridge, 1993. |
| [HS95] | W. H. Haemers and E. Spence. Graphs cospectral with distance-regular graphs. Linear and Multilinear Algebra, 39(1-2):91–107, 1995. |
| [HT96] | Willem H. Haemers and Vladimir D. Tonchev. Spreads in strongly regular graphs. <i>Des. Codes Cryptogr.</i> , 8(1-2):145–157, 1996. Special issue dedicated to Hanfried Lenz. |
| [Ior09] | Radu Iordănescu. Jordan structures in analysis, geometry and physics. Editura Academiei Române, Bucharest, 2009. |
| [Jac68] | Nathan Jacobson. <i>Structure and representations of Jordan algebras</i> . American Mathematical Society Colloquium Publications, Vol. XXXIX. American Mathematical Society, Providence, R.I., 1968. |
| [JL93] | Gordon James and Martin Liebeck. <i>Representations and characters of groups</i> . Cambridge Mathematical Textbooks. Cambridge University Press, Cambridge, 1993. |
| [Jur95] | Aleksandar Jurišić. Antipodal covers. ProQuest LLC, Ann Arbor, MI, 1995. Thesis (Ph.D.)–University of Waterloo (Canada). |
| [JvNW34] | P. Jordan, J. von Neumann, and E. Wigner. On an algebraic generalization of the quantum mechanical formalism. Ann. of Math. (2) , $35(1)$:29–64, 1934. |
| [KG15] | Mikhail Klin and Štefan Gyürki. Selected topics from algebraic graph theory. Belianum, Vydavatel'stvo Univerzity Mateja Bela, Banská Bystrica, 2015. Lecture notes. |
| [KKW16] | Mikhail Klin, Nimrod Kriger, and Andrew Woldar. On the existence of self-complementary and non-self-complementary strongly regular graphs with Paley parameters. J. Geom., $107(2)$:329–356, 2016. |
| [Kle78] | Felix Klein. Ueber die Transformation siebenter Ordnung der elliptischen Functionen. <i>Math. Ann.</i> , 14(3):428–471, 1878. |

| [KM19] | Mikhail Kagan and Brian Mata. A physics perspective on the resistance distance for graphs. <i>Math. Comput. Sci.</i> , 13(1-2):105–115, 2019. |
|-----------------------|---|
| [KMP ⁺ 07] | M. Klin, M. Muzychuk, C. Pech, A. Woldar, and PH. Zieschang. Association schemes on 28 points as mergings of a half-homogeneous coherent configuration. <i>European J. Combin.</i> , 28(7):1994–2025, 2007. |
| [KMRa] | M. Klin, M. Muzychuk, and S Reichard. Proper Jordan schemes exist. A formal approach. Paper in preparation. |
| [KMR ⁺ b] | Mikhail Klin, Martin Mačaj, Sven Reichard, Alex Rosa, and Andrew Woldar. Siamese combinatorial objects. II. Computer free enumeration of objects of order 15. In progress. |
| [KMZA09] | Mikhail Klin, Mikhail Muzychuk, and Matan Ziv-Av. Higmanian rank-5 association schemes on 40 points. <i>Michigan Math. J.</i> , 58(1):255–284, 2009. |
| [Koe99] | Max Koecher. The Minnesota notes on Jordan algebras and their applications, volume 1710 of Lecture Notes in Mathematics. Springer-Verlag, Berlin, 1999. Edited, annotated and with a preface by Aloys Krieg and Sebastian Walcher. |
| [Kon12] | E.V. Konstantinova, editor. <i>Dima Fon-Der-Flaass</i> . Academic Publishing House "GEO", Novosibirsk, 2012. |
| [KP11] | Mikhail Klin and Christian Pech. A new construction of antipodal distance regular covers of complete graphs through the use of Godsil-Hensel matrices. Ars Math. Contemp., $4(2)$:205–243, 2011. |
| [KPR88] | M. Ch. Klin, R. Pöschel, and K. Rosenbaum. <i>Angewandte Algebra für Mathematiker und Informatiker</i> . Friedr. Vieweg & Sohn, Braunschweig, 1988. Einführung in gruppentheoretisch-kombinatorische Methoden. [Introduction to group-theoretical combinatorial methods]. |
| [KPR ⁺ 10] | Mikhail Klin, Christian Pech, Sven Reichard, Andrew Woldar, and Matan Ziv- Av. Examples of computer experimentation in algebraic combinatorics. <i>Ars Math.</i> <i>Contemp.</i> , 3(2):237–258, 2010. |
| [KPV09] | Michael K. Kinyon, Kyle Pula, and Petr Vojtěchovský. Admissible orders of Jordan loops. J. Combin. Des., 17(2):103–118, 2009. |
| [KR93] | D. J. Klein and M. Randić. Resistance distance. J. Math. Chem., 12(1-4):81–95, 1993. Applied graph theory and discrete mathematics in chemistry (Saskatoon, SK, 1991). |
| [KR12] | M. Klin and S. Reichard. Non-schurian three-class association schemes, related to a construction by R.Mathon. Unpublished draft, September 2012. |
| [KRRT99] | Mikhail Klin, Christoph Rücker, Gerta Rücker, and Gottfried Tinhofer. Algebraic combinatorics in mathematical chemistry. Methods and algorithms. I. Permutation groups and coherent (cellular) algebras. <i>Match</i> , 40:7–138, 1999. |
| [Kru07] | Sergei Krutelevich. Jordan algebras, exceptional groups, and Bhargava composition. J. Algebra, 314(2):924–977, 2007. |
| [KRW] | Mikhail Klin, Sven Reichard, and Andrew Woldar. Siamese combinatorial objects. I. Basic concepts. Non-finished draft. |
| [KRW05] | Mikhail Klin, Sven Reichard, and Andrew Woldar. Siamese objects, and their relation to color graphs, association schemes and Steiner designs. <i>Bull. Belg. Math. Soc. Simon Stevin</i> , 12(5):845–857, 2005. |

| [KRW09] | Mikhail Klin, Sven Reichard, and Andrew Woldar. Siamese combinatorial objects via computer algebra experimentation. In <i>Algorithmic algebraic combinatorics and Gröbner bases</i> , pages 67–112. Springer, Berlin, 2009. |
|----------|---|
| [KS18] | Hadi Kharaghani and Sho Suda. Non-commutative association schemes and their fusion association schemes. <i>Finite Fields Appl.</i> , 52:108–125, 2018. |
| [KT03] | H Kharaghani and R Torabi. On a decomposition of complete graphs. <i>Graphs and Combinatorics</i> , 19(4):519–526, November 2003. |
| [KZA13] | Mikhail Klin and Matan Ziv-Av. Enumeration of Schur rings over the group A_5 . In Computer algebra in scientific computing, volume 8136 of Lecture Notes in Comput. Sci., pages 219–230. Springer, Cham, 2013. |
| [KZA17] | Mikhail Klin and Matan Ziv-Av. A non-Schurian coherent configuration on 14 points exists. <i>Des. Codes Cryptogr.</i> , 84(1-2):203–221, 2017. |
| [Lev99] | Silvio Levy, editor. <i>The eightfold way</i> , volume 35 of <i>Mathematical Sciences Research Institute Publications</i> . Cambridge University Press, Cambridge, 1999. The beauty of Klein's quartic curve. |
| [LHS17] | Péter Lévay, Frédéric Holweck, and Metod Saniga. Magic three-qubit Veldkamp line: a finite geometric underpinning for form theories of gravity and black hole entropy. <i>Phys. Rev. D</i> , 96(2):026018, 36, 2017. |
| [LM05] | Wen-Ching Winnie Li and Yotsanan Meemark. Ramanujan graphs on cosets of $PGL_2(\mathbb{F}_q)$. Finite Fields Appl., 11(3):511–543, 2005. |
| [Mač16a] | MartinMačaj.On siamese association schemes.Pre-sentationattheworkshoponAGT,Pilsen,2016.https://www.savbb.sk/conf/agt16/slides/agt16_mmacaj.pdf. |
| [Mač16b] | Martin Mačaj. Siamese association schemes. Unpublished draft, September 23, 2016. |
| [Mal86] | James D. Malley. Optimal unbiased estimation of variance components, volume 39 of Lecture Notes in Statistics. Springer-Verlag, Berlin, 1986. |
| [Mat75] | Rudolf Mathon. 3-class association schemes. In <i>Proceedings of the Conference on Algebraic Aspects of Combinatorics (Univ. Toronto, Toronto, Ont., 1975)</i> , pages 123–155. Congressus Numerantium, No. XIII, 1975. |
| [Mat87] | Rudolf Mathon. Lower bounds for Ramsey numbers and association schemes. J. Combin. Theory Ser. B, $42(1)$:122–127, 1987. |
| [McC78] | Kevin McCrimmon. Jordan algebras and their applications. <i>Bull. Amer. Math. Soc.</i> , 84(4):612–627, 1978. |
| [McC84] | Kevin McCrimmon. The Russian revolution in Jordan algebras. Algebras Groups Geom., $1(1):1-61$, 1984. |
| [McC04] | Kevin McCrimmon. A taste of Jordan algebras. Universitext. Springer-Verlag, New York, 2004. |
| [McK] | B.D. McKay. The nauty package. http://cs.anu.edu.au/people/bdm/nauty/. |
| [McM91] | Peter McMullen. Regular polyhedra related to projective linear groups. <i>Discrete Math.</i> , 91(2):161–170, 1991. |

- [MH] Izumi Miyamoto and Akihide Hanaki. Classification of association schemes with small vertices. http://math.shinshu-u.ac.jp/~hanaki/as/.
- [MMdAVAM13] Vasco Moço Mano, Luís António de Almeida Vieira, and Enide Andrade Martins. On generalized binomial series and strongly regular graphs. *Proyecciones*, 32(4):393–408, 2013.
- [MMV14] Vasco Moço Mano, Enide Andrade Martins, and Luís Almeida Vieira. Inequalities on the parameters of a strongly regular graph. In *Modeling, dynamics, optimization and bioeconomics. I*, volume 73 of *Springer Proc. Math. Stat.*, pages 659–671. Springer, Cham, 2014.
- [MPR83a] R. A. Mathon, K. T. Phelps, and A. Rosa. Errata: "Small Steiner triple systems and their properties". *Ars Combin.*, 16:286, 1983.
- [MPR83b] R. A. Mathon, K. T. Phelps, and A. Rosa. Small Steiner triple systems and their properties. *Ars Combin.*, 15:3–110, 1983.
- [Muz87] M.E. Muzychuk. V-Rings of Permutation Groups with Invariant Metric. PhD thesis, Kiev State University, 1987.
- [Muz07] Mikhail Muzychuk. A generalization of Wallis-Fon-Der-Flaass construction of strongly regular graphs. J. Algebraic Combin., 25(2):169–187, 2007.
- [MV14] Vasco Moço Mano and Luís Almeida Vieira. Addressing the feasibility of the parameters of strongly regular graphs with a MacLaurin series approach. In Panos M. Pardalos et al., editor, *Recent Advances in Mathematics, Statistics and Economics*, pages 136–141, Venice, March 2014. http://www.inase.org/library/2014/venice/bypaper/FIMATH/FIMATH-21.pdf.
- [Ned01] Roman Nedela. Regular maps—combinatorial objects relating different fields of mathematics. J. Korean Math. Soc., 38(5):1069–1105, 2001. Mathematics in the new millennium (Seoul, 2000).
- [Nev15] Eran Nevo. Polyhedrons and PBIBDs from hyperbolic manifolds. *Geom. Dedicata*, 178:103–110, 2015.
- [Nik07] Timothy Nikkel. Ramanujan graphs. Master's thesis, University of Manitoba, Manitoba, Winnipeg, 2007. https://mspace.lib.umanitoba.ca/bitstream/handle/thesis.
- [Pfe97] Götz Pfeiffer. The subgroups of M_{24} , or how to compute the table of marks of a finite group. *Experiment. Math.*, 6(3):247–270, 1997.
- [Pur14] Helen C. Purchase. A healthy critical attitude: revisiting the results of a graph drawing study. J. Graph Algorithms Appl., 18(2):281–311, 2014.
- [Rah16] Fahimeh Rahimi. Covering graphs and equiangular tight frames. Master's thesis, University of Waterloo, Ontario, Canada, 2016.
- [Rei03] Sven Reichard. Computational and theoretical analysis of coherent configurations and related incidence structures. ProQuest LLC, Ann Arbor, MI, 2003. Thesis (Ph.D.)–University of Delaware.
- [Rei14]SvenReichard.Three-classassociationschemesbasedonaconstructionbyMathon.Slides,2014.https://www.villanova.edu/content/villanova/artsci/mathematics/newsevents/mtagt/slides

| [Rei19a] | S. Reichard. From non-commutative association schemes of rank 6 to proper Jordan schemes. In 9th Slovenian International Conference on Graph Theory, Bled, June 2019. https://conferences.matheo.si/event/28/. |
|-----------|--|
| [Rei19b] | S. Reichard. Tatra schemes and their mergings. In Jozef Širáň, editor, <i>Isomorphisms, Symmetry and Computations in Algebraic Graph Theory</i> , PROMS. Springer, 2019. In press. |
| [Sch33] | Issai Schur. Zur theorie der einfach transitive Permutationsgruppen. Sitzungsbericht der Preussischen Akademie der Wissenschaften, Mathematisch- physikalische Klasse, pages 598–623, 1933. |
| [See71] | Justus Seely. Quadratic subspaces and completeness. Ann. Math. Statist., 42:710–721, 1971. |
| [See72] | Justus Seely. Completeness for a family of multivariate normal distributions. Ann. Math. Statist., 43:1644–1647, 1972. |
| [Sei68] | J. J. Seidel. Strongly regular graphs with $(-1, 1, 0)$ adjacency matrix having eigenvalue 3. Linear Algebra and Appl., 1:281–298, 1968. |
| [Sha59] | B. V. Shah. A generalisation of partially balanced incomplete block designs. Ann. Math. Statist., 30:1041–1050, 1959. |
| [Sim70] | Charles C. Sims. Computational methods in the study of permutation groups. In <i>Computational Problems in Abstract Algebra (Proc. Conf., Oxford, 1967)</i> , pages 169–183. Pergamon, Oxford, 1970. |
| [Soi] | L.H. Soicher. The grape package for GAP. Website. http://www.maths.qmul.ac.uk/~/leonard/grape/. |
| [Spe] | Ted Spence. Home page. http://www.maths.gla.ac.uk/~es/. |
| [Sta18] | Irina Starikova. Aesthetic preferences in mathematics: a case study. Philos. Math. (3), 26(2):161–183, 2018. |
| [SW85] | E. Schulte and J. M. Wills. A polyhedral realization of Felix Klein's map $\{3,7\}_8$ on a Riemann surface of genus 3. J. London Math. Soc. (2), 32(3):539–547, 1985. |
| [TD18] | Ivan Todorov and Svetla Drenska. Octonions, exceptional Jordan algebra and the role of the group F_4 in particle physics. <i>Adv. Appl. Clifford Algebr.</i> , 28(4):Art. 82, 36, 2018. |
| [vD03] | Edwin R. van Dam. Strongly regular decompositions of the complete graph. J. Algebraic Combin., $17(2)$:181–201, 2003. |
| [vDHKS06] | E. R. van Dam, W. H. Haemers, J. H. Koolen, and E. Spence. Characteriz- ing distance-regularity of graphs by the spectrum. <i>J. Combin. Theory Ser. A</i> , 113(8):1805–1820, 2006. |
| [vDJ18] | Edwin R. van Dam and Mojtaba Jazaeri. Distance-regular Cayley graphs with small valency. <i>arXiv e-prints</i> , (arXiv:1808.01428), Aug 2018. |
| [vDM10] | E. R. van Dam and M. Muzychuk. Some implications on amorphic association schemes. J. Combin. Theory Ser. A, 117(2):111–127, 2010. |
| [Vie11] | Luís Vieira. Euclidean Jordan algebras and strongly regular graphs. In <i>Dynamics, games and science. II</i> , volume 2 of <i>Springer Proc. Math.</i> , pages 689–701. Springer, Heidelberg, 2011. |

110

- [Vie19] Luís António de Almeida Vieira. Euclidean Jordan algebras, strongly regular graphs and Cauchy Schwarz inequalities. *Appl. Math. Inf. Sci.*, 13(3):437–444, 2019.
- Timothy existence [Vis07] L. Vis. The and uniqueness of а simple group of order 168, September 2007. http://www-math.ucdenver.edu/~tvis/Coursework/Fano.pdf.
- [VM15] Luís Almeida Vieira and Vasco Moço Mano. Generalized Krein parameters of a strongly regular graph. *Applied Mathematics*, 6:37-45, 2015. http://dx.doi.org/10.4236/am.2015.61005.
- [vW14] Jarke J. van Wijk. Visualization of regular maps: The chase continues. *IEEE Transactions on Visualization and Computer Graphics*, 20(12):2614 2623, December 2014. DOI: 10.1109/TVCG.2014.2352952.
- [Wal71] W. D. Wallis. Construction of strongly regular graphs using affine designs. *Bull. Austral. Math. Soc.*, 4:41–49, 1971.
- [Wal01] Douglas N. Walton. Abductive, presumptive and plausible arguments. *Informal Logic*, 21(2):141–169, 2001.
- [Wal18] Shayne F. D. Waldron. An introduction to finite tight frames. Applied and Numerical Harmonic Analysis. Birkhäuser/Springer, New York, 2018.
- [Wei76] Boris Weisfeiler, editor. On construction and identification of graphs. Lecture Notes in Mathematics, Vol. 558. Springer-Verlag, Berlin-New York, 1976. With contributions by A. Lehman, G. M. Adelson-Velsky, V. Arlazarov, I. Faragev, A. Uskov, I. Zuev, M. Rosenfeld and B. Weisfeiler.
- [Wei18] Symmetry vs Regularity. Conference in Algebraic Graph Theory, July 2018. https://www.iti.zcu.cz/wl2018/.
- [Wie64] Helmut Wielandt. *Finite permutation groups*. Translated from the German by R. Bercov. Academic Press, New York-London, 1964.
- [WL68] B. Weisfeiler and A.A. Leman. A reduction of a graph to a canonical form and an algebra arising during this reduction (in Russian). *Nauchno-Technicheskaya Informatsia Seriya 2*, 9:12–16, 1968.
- [Wol18] Jessica Wolz. Engineering linear layouts with sat. Master's thesis, Universität Tübingen, 2018.
- [WQH19] Wei Wang, Lihong Qiu, and Yulin Hu. Cospectral graphs, GM-switching and regular rational orthogonal matrices of level *p. Linear Algebra Appl.*, 563:154– 177, 2019.
- [ZA18] Matan Ziv-Av. Enumeration of coherent configurations of order at most 15. Acta Univ. M. Belii Ser. Math., 26:65–75, 2018.
- [Zel79] E. I. Zel'manov. Jordan division algebras. Algebra i Logika, 18(3):286–310, 385, 1979.
- [Zie05] Paul-Hermann Zieschang. *Theory of association schemes*. Springer Monographs in Mathematics. Springer-Verlag, Berlin, 2005.