Semileptonic B_c meson decays to S-wave charmonium states

Sonali Patnaik¹, Lopamudra Nayak¹, P. C. Dash¹, Susmita Kar^{2*}, N. Barik³

¹ Department of Physics, Siksha 'O' Anusandhan

Deemed to be University, Bhubaneswar-751030, India

² Department of Physics, North Orissa University, Baripada-757003, India

³ Department of Physics, Utkal University, Bhubaneswar-751004, India

Abstract

We study the semileptonic decays of B_c meson to S-wave charmonium states in the framework of relativistic independent quark model based on an average flavor-independent confining potential U(r) in the scalar-vector harmonic form $U(r) = \frac{1}{2}(1 + \gamma^0)(ar^2 + V_0)$, where (a, V_0) are the potential parameters. The form factors for $B_c^+ \to \eta_c/\psi e^+\nu_e$ transitions are studied in the physical kinematic range. Our predicted branching ratios (BR) for transitions to ground state charmonia are found comparatively large $\sim 10^{-2}$, compared to those for transitions to radially excited 2S and 3S states. Like all other mpdel predictions, our predicted BR are obtained in the hierarchy: $BR(B_c^+ \to \eta_c/\psi(3S)) < BR(B_c^+ \to \eta_c/\psi(2S))$ $< BR(B_c^+ \to \eta_c/\psi(1S))$. The longitudinal (Γ_L) and transverse polarization (Γ_T) for $B_c \to \psi(ns)$ decay modes are predicted in the small and large q^2 - region as well as in the whole physical region. The ratios for such transitions to vector meson charmonium states take place predominantly in transverse polarization mode. The theoretical predictions on these transitions could be tested in the on-going and forthcoming experiments at LHCb.

 $^{^{*}}$ email address:skar09.sk@gmail.com

I. INTRODUCTION

Ever since the discovery of B_c meson in Fermilab by the Collider Detector (CDF) Collaborations [1] in 1998, the experimental probe to detect its family members in their ground and excited states continues over last two decades. With the observation of B_c meson at hadron collider at Tevatron [2, 3], a detailed study of B_c family members is expected at the LHC, where the available energy is more and luminosity is much higher. The lifetime of B_c has been measured [4–7] using decay channels: $B_c^{\pm} \rightarrow J/\psi e^{\pm}\nu_e$ and $B_c^{\pm} \rightarrow J/\psi \pi^{\pm}$. A more precise measurement of B_c -lifetime: $\tau_{B_c} = 0.51^{+0.18}_{-0.16}(stat.) \pm 0.03(syst.) ps$ and its mass: $M = 6.40 \pm 0.39 \pm 0.13 \text{ GeV}$ have been obtained [8] using the decay mode $B_c \rightarrow J/\psi \mu \nu_{\mu} X$, where X denotes any possible additional particle in the final state. The branching fraction for $B_c^+ \rightarrow J/\psi \pi^+$ relative to that of $B_c^+ \rightarrow J/\psi \mu^+ \nu_{\mu}$ has been measured by LHCb Collaborations yielding [9]:

$$\frac{BR(B_c \to J/\psi\pi^+)}{BR(B_c \to J/\psi\mu^+\nu_{\mu})} = 0.0469 \pm 0.0028(stat) \pm 0.0046(syst)$$

Recently, ATLAS Collaboration at LHC has detected excited B_c state [10] through the channel $B_c^{\pm}(2S) \rightarrow B_c^{\pm}(1S)\pi^{+}\pi^{-}$ by using 4.9 fb^{-1} of 7 TeV and 19.2 fb^{-1} of 8 TeV pp collision data which yielded $B_c(2S)$ meson mass ~ 6842 $\pm 4 \pm 5$ MeV. Although masses of the ground and first excited state of B_c with $J^P = 0^-$ have been measured, it has not yet been possible to detect its higher excited states and even the ground state of B_c^* . Hopefully with the available energy and higher luminosity at LHC and at Z_0 factory, the event accumulation rate for these undetected states can be enhanced in near future providing scope for detailed studies of B_c and B_c^* counterpart. The recent observed data and possibility of high statistics B_c events expected in upcoming experiments provide necessary motivation to investigate the semileptonic B_c meson decays to charmonium states which are easier to identify in the experiment.

The B_c meson has aroused a great deal of theoretical interest due to its outstanding features. It is the lowest bound state of two heavy constituent quarks (charm and bottom) with open (explicit) flavor unlike the symmetric heavy quarkonium $(b\bar{b}, c\bar{c})$ states. The charmonium $(c\bar{c})$ and bottomonium $(b\bar{b})$ with hidden flavors decay via strong and electromagnetic interactions whereas B_c meson with open flavors decay only via weak interaction since it lies below the BD threshold. Therefore it has comparatively long lifetime and very rich weak decay channels with sizable branching ratios. Thus B_c -meson provides a unique window into heavy quark dynamics and give scope for independent test of quantum chromodynamics. The study of semileptonic decays, in particular, is significant because it not only helps in extracting accurate values of the Cabbibo-Kobayashi-Masakawa (CKM) matrix element but also helps in separating the effect of strong interaction from that of weak interaction into a set of lorentz invariant form factors. The analysis of semileptonic decays is therefore reduced essentially to the calculation of relevant weak form factors.

Semileptonic B_c decays have been widely studied in the literature. Although it is not possible to cite them all, a few noteworthy ones are: potential models [11–18], non-relativistic qurak models [19, 20], relativistic quark models [21–25], instantaneous non-relativistic approach to BS equation [26], relativistic quark model on BS approach [27], non-relativistic QCD [20, 28, 30], light-cone QCD sum rule [31–33], covariant light-front model [34], light-front quark model constrained by the variational principle for QCD motivated effective Hamiltonian [35], light-front quark model [36], QCD potential model [37–39], perturbative QCD approach [40–44], constituent quark model [45–49] and Isgur, Scora, Grinstein and Wise (ISGW) model [50]. In this context one would also like to refer to review paper [51] and references there in. In this paper we would like to extend the applicability of our relativistic independent quark (RIQ) model [52–59] which has already been tested in describing wide ranging hadronic phenomena including the static properties of hadrons [52] and various decays such as radiative, weak radiative, rare radiative [53], leptonic, weak leptonic, radiative leptonic [54], semileptonic [55, 56] and nonleptonic [57] decays of hadrons in the light and heavy flavor sector. In our previous work on semileptonic B_c meson decays, we consider the participating mesons in their respective ground state only. In view of observed $B_c(2S)$ states and possible detection of higher $B_c(nS)$ states (n > 2) as well as B_c^* (1S) state at LHC and Z_0 factory in near future, it is worthwhile to predict energetically allowed semileptonic B_c decays to excited charmonium states too. In fact a number of theoretical approaches in this direction

have already appeared in the literature. Being inspired by our recent prediction of magnetic dipole [58] and electromagnetic [59] transitions of B_c and B_c^* mesons in their ground and possible excited states we extend our previous work [56] to analyze $B_c^+(nS) \rightarrow \eta_c(nS)/\psi(nS)e^+\nu_e$ decays, where the radial quantum numbers n=1,2,3. We don't consider here the decay modes with higher 4S charmonia as their properties are not yet understood well.

Here we would like to note few points that motivate us to undertake this exercise: (1) The relevant form factors representing the weak decay amplitudes are expected to have their q^2 dependence (where q^2 denotes the four momentum transfer squared) over entire kinematic range. In some of the theoretical approaches cited above the weak decay form factors and their q^2 dependence are determined first with an end point normalization at either $q^2 = 0$ or $q^2 = q_{max}^2$ and then using some phenomenological monopole/dipole/gaussian ansatz they are extrapolated to the whole physical region. In order to avoid possible uncertainties in the calculation we shall not resort to any such phenomenological ansatz and instead study the q^2 dependence of relevant form factors in the allowed kinematic range: $0 \leq q^2 \leq (M-m)^2$, where M and m refer to mass of the parent and daughter meson, respectively. (2) In our previous analysis [55, 56] two weak form factors a_+ and a_- corresponding to $0^- \rightarrow 1^-$ semileptonic transition are found to be equal under a simplifying assumption. On closure scrutiny it is realized that, a^+ is not strictly equals to a_- . It is not necessary to invoke any kind of simplifying assumption but nonetheless get model expressions separately for a^+ and a^- . (3) In this work we intend to predict the BR for decay channels involving the ground as well as excited charmonia in the final state and compare our results with other model predictions. (4) Finally, we shall update some input hadronic parameters according to Particle Data Group 2018 [60] in our calculation.

This paper is organized as follows: In Section-II we provide the general formalism and kinematics of B_c meson semileptonic decays. Section-III briefly describes the framework of RIQ model and extraction of model expression for the weak form factors. In Section-IV we provide our numerical results and discussion. Section-V encompasses our summary and conclusion.

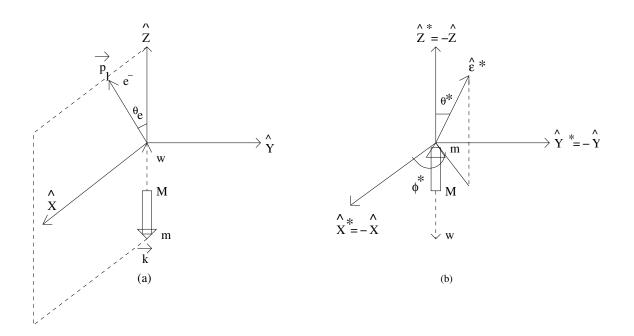


FIG. 1: Coordinate system for the semileptonic decay of B_c -meson (a) the decaying virtual W and (b) the decaying final vector meson

II. GENERAL FORMALISM AND KINEMATICS

The invariant transition matrix element for exclusive semileptonic decays such as $B_c^+ \rightarrow X e^+ \nu_e$ is written as [54, 55, 61]

$$\mathcal{M} = \frac{G_F}{\sqrt{2}} V_{bc} L^{\mu} H_{\mu} \tag{1}$$

where, X denotes η_c or J/ψ , G_F is the effective Fermi-coupling constant, V_{bc} is the CKM parameter, L^{μ} and H_{μ} , respectively are the leptonic and hadronic amplitudes expressed as:

$$L^{\mu} = \bar{u}_e(\vec{p}_1, \delta_1) \gamma^{\mu} (1 - \gamma_5) v_{\nu_e}(\vec{p}_2, \delta_2), \qquad (2)$$

$$H_{\mu} = \langle X(\vec{k}, S_X) \mid J^h_{\mu}(0) \mid B_c(\vec{p}, S_{B_c}) \rangle$$
(3)

Here $J^h_{\mu} = V_{\mu} - A_{\mu}$ is the vector-axial vector current. We take here (M, m) to be the mass, (p, k) the four momentum and (S_{B_c}, S_X) the spin projection of parent and daughter meson, respectively. $q = (p - k) = (p_1 + p_2)$ is four momentum transfer where (p_1, p_2) are four momenta of the lepton pair. We introduce here a pair of dimensionless variables (y, x) scaled to the parent meson mass as $y = (q^2/M^2)$ and $x = (p_1.p_2/M^2)$ for sake of convenience to describe kinematics of the decay process. In the vanishing lepton mass limit, kinematically allowed range of y is

$$0 \le y \le \left(1 - \frac{m}{M}\right)^2 \tag{4}$$

We also consider two frames of reference (i) parent meson rest frame and (ii) the $e\nu_e$ center-of-mass frame. The co-ordinate system chosen here is such that the daughter meson momentum \vec{k} is along the negative Z-axis with the charged lepton momentum $\vec{p_1}$ subtending an angle θ_e to Z-axis [Fig. 1(a)] in the $e\nu_e$ center-of-mass frame. The Y-axis is oriented perpendicular to the plane containing final particles' momenta.

The physical quantities of interest associated with the final state particles are their energy and momentum, which can be calculated in both frames considered here. In the $e\nu_e$ center-of-mass frame they are

$$E_1 = E_2 = \frac{M}{2}\sqrt{y} \tag{5}$$

$$E_X = \frac{M}{2\sqrt{y}} \left(1 - \frac{m}{M^2} - y \right) \tag{6}$$

$$\vec{k} \models K/\sqrt{y} \tag{7}$$

$$K = \frac{M}{2} \left[\left(1 - \frac{m^2}{M^2} - y \right)^2 - 4 \frac{m^2}{M^2} y \right]^{1/2}$$
(8)

In the parent meson rest frame, however, the quantities are

$$\tilde{E}_1 = Mx = \frac{K}{2}\cos\theta_e + \frac{M}{4}\left(1 - \frac{m^2}{M^2} + y\right).$$
 (9)

$$\tilde{E}_X = \frac{M}{2} \left(1 + \frac{m^2}{M^2} - y \right) \tag{10}$$

$$|\vec{k}| = K \tag{11}$$

The hardronic amplitudes are covariantly expanded in terms of lorentz invariant form factors. For the transition of type $(0^- \rightarrow 0^-)$, the expansion is

$$< X(k) | V_{\mu}(0) | B_{c}(p) >= f_{+}(q^{2})(p+k)_{\mu} + f_{-}(q^{2})(p-k)_{\mu}$$
 (12)

For $(0^- \rightarrow 1^-)$ type transitions they are

$$\langle X(k,\epsilon^*) \mid V_{\mu}(0) \mid B_c(p) \rangle = ig(q^2) \in_{\mu\nu\rho\sigma} \epsilon^{*\nu}(p+k)^{\rho}(p-k)^{\sigma}$$
(13)

$$< X(k,\epsilon^{*}) \mid A_{\mu}(0) \mid B_{c}(p) >= f(q^{2})\epsilon_{\mu}^{*} + a_{+}(q^{2})(\epsilon^{*}.p)(p+k)_{\mu} -a_{-}(q^{2})(\epsilon^{*}.p)(p-k)_{\mu}$$
(14)

Here $\epsilon^* \equiv (\epsilon_0^*, \vec{\epsilon}^*)$ with $\epsilon^* k = 0$, represents the vector meson polarization.

The differential decay rate is written in the generic form

$$d\Gamma = \frac{1}{2E_{B_c}} \sum_{\delta_1, \delta_2, \lambda} |\mathcal{M}|^2 d\Pi_3 \tag{15}$$

where the three body phase space factor is

$$d\Pi_3 = (2\pi)^4 \delta^{(4)}(p - p_1 - p_2 - k) \frac{d^3 \vec{k}}{(2\pi)^3 2E_X} \frac{d^3 \vec{p}_1}{(2\pi)^3 2E_1} \frac{d^3 \vec{p}_2}{(2\pi)^3 2E_2}$$
(16)

and the invariant transition amplitude squared is given by

$$\sum_{\delta_1,\delta_2,\lambda} |\mathcal{M}|^2 = \frac{G_F^2}{2} |V_{bc}|^2 L^{\mu\sigma} H_{\mu\sigma}$$
(17)

We write $L^{\mu\sigma} = \sum_{\delta_1,\delta_2} (L^{\mu}L^{\sigma\dagger})$ representing a sum over lepton spin indices (δ_1, δ_2) and also $H_{\mu\sigma} = \sum_{\lambda} (H_{\mu}H_{\sigma}^{\dagger})$ representing a sum over daughter meson (vector) polarization index λ .

It is convenient to calculate the Lorentz invariant leptonic piece $L^{\mu\sigma}$ obtained in the form:

$$L^{\mu\sigma} = 8 \left[(p_1^{\mu} p_2^{\sigma} - p_1 . p_2 g^{\mu\sigma} + p_1^{\sigma} p_2^{\mu}) + i \epsilon_{\mu\alpha\sigma\beta} p_1^{\sigma} p_2^{\beta} \right]$$
(18)

in the $e\nu_e$ center-of-mass frame. Since its timelike component L^{00} is zero in the vanishing lepton mass limit, the non-vanishing contribution to \mathcal{M} comes from the product $L^{ij}H_{ij}$ only. Then integrating L^{ij} over the lepton phase space, one gets, in the $e\nu_e$ center-of-mass frame:

$$\int \int \frac{d^3 \vec{p_1}}{2E_1} \frac{d^3 \vec{p_2}}{2E_2} L^{ij} \,\delta^{(4)}(p - p_1 - p_2 - k) = \frac{4\pi}{3} \,q^2 \,\delta^{ij} \tag{19}$$

which reduces the effective hadronic part $\sum_{\lambda} H_{ij}$ to $\sum_{\lambda} H_{ii}$. With this consideration, the expression of the differential decay rate in the $e\nu_e$ center-of-mass frame, is transformed to the form

$$d\bar{\Gamma} = \frac{1}{(2\pi)^5} \frac{1}{2E_{B_c}} \frac{G_F^2}{2} |V_{bc}|^2 \frac{d^3 \vec{k}}{2E_X} \frac{4\pi}{3} q^2 \sum_{\lambda} H_{ii}$$
(20)

It is worthwhile to note here that the hadronic amplitude ' h_i ' can be expressed, in this frame, in a simple and convenient form as the terms involving the form factors $f_-(q^2)$ and $a_-(q^2)$ do not contribute to \vec{h} pertaining to transitions of the type $(0^- \rightarrow 0^-)$ and $(0^- \rightarrow 1^-)$, respectively. For $(0^- \rightarrow 0^-)$ type transitions one obtains h_i (12) in terms of a single form factor $f_+(q^2)$ as

$$\vec{h} = (\vec{p} + \vec{k})f_+(q^2) \tag{21}$$

Similarly for transitions of type $(0^- \rightarrow 1^-)$, we obtain \vec{h} from Eq.(13) and (14) as

$$\vec{h} = 2i\sqrt{y}Mg(q^2)(\vec{\epsilon}^* \times \vec{k}) - f(q^2)\vec{\epsilon}^* - 2(\epsilon^*.p)a_+(q^2)\vec{k}$$
(22)

For the calculation of physical quantities, it is more convenient to use helicity amplitudes, which are linearly related to the invariant form factors [54, 55, 61]. We therefore, expand \vec{h} in terms of helicity basis (effectively of the virtual W) as

$$\vec{h} = \mathcal{H}_{+}\hat{e}_{+} + \mathcal{H}_{-}\hat{e}_{-} + \mathcal{H}_{0}\hat{e}_{0}$$
(23)

with

$$\hat{e}_{\pm} = \frac{1}{\sqrt{2}} (\mp \hat{x} - i\hat{y}); \ \hat{e}_0 = \hat{z}$$
 (24)

The polarization vector $\hat{\epsilon}^*$ with the polar and azimuthal angle (θ^*, ϕ^*) in the vector meson helicity frame [Fig. 1(b)] can be lorentz-transformed to the $(e\nu_e)$ center-of-mass frame to be obtained in the form

$$\hat{\epsilon}^* = \frac{1}{\sqrt{2}} \sin \theta^* e^{i\phi^*} \hat{e}_+ - \frac{1}{\sqrt{2}} \sin \theta^* e^{-i\phi^*} \hat{e}_- - \frac{E_X}{M_X} \cos \theta^* \hat{e}_0$$
(25)

Then expanding h_i in terms of helicity basis (23, 24) and using the Lorentz transformed form of $\hat{\epsilon}^{\star}$ (25), one can obtain the helicity amplitudes \mathcal{H}_{\pm} and \mathcal{H}_0 from Eq. (22) as

$$\mathcal{H}_{\pm} = \mp \frac{\sin\theta^*}{\sqrt{2}} e^{\pm i\phi^*} \bar{H}_{\pm} \tag{26}$$

$$\mathcal{H}_0 = \cos\theta^* \bar{H}_0 \tag{27}$$

where \bar{H}_{\pm} and \bar{H}_0 are reduced helicity amplitudes. For $(0^- \rightarrow 1^-)$ -type semileptonic transitions, these reduced helicity amplitudes are obtained in terms of invariant form factors f, g and a_+ as

$$\bar{H}_{\pm} = [f(q^2) \mp 2MKg(q^2)],$$
 (28)

$$\bar{H}_0 = \frac{M}{2m\sqrt{y}} \left[\left(1 - \frac{m^2}{M^2} - y \right) f(q^2) + 4K^2 a_+(q^2) \right].$$
⁽²⁹⁾

Now $H_{ii} = h_i h_i^{\dagger}$ in Eq. (20) can be expressed in terms of reduced helicity amplitudes (28, 29). Then integration over the polar and azimuthal angles (θ^*, ϕ^*) and then sum over the daughter meson (vector) polarization yield an invariant expression for the differential decay rate. Once obtained in an invariant form it is then convenient to cast in any frame (here the parent meson rest frame) so as to get the final expression of the differential decay rate as:

$$\frac{d\Gamma}{dy} = \frac{1}{96\pi^3} G_F^2 |V_{bc}|^2 M^2 Ky [|\bar{H}_+|^2 + |\bar{H}_-|^2 + |\bar{H}_0|^2]$$
(30)

Here the contribution of $|\bar{H}_0|^2$ term to the differential decay rate (30) refers to the longitudinal mode and that of the combined term $[|\bar{H}_+|^2 + |\bar{H}_-|^2]$ refers to the transverse polarization mode for the semileptonic transitions of the type $(0^- \rightarrow 1^-)$. However, in case of $(0^- \rightarrow 0^-)$ type transitions, one can realize corresponding expressions by appropriately identifying

$$\bar{H}_{\pm} = 0; \quad \bar{H}_0 = -2\frac{K}{\sqrt{y}}f_+(q^2)$$
(31)

which leads to the differential decay rate in parent meson rest frame as

$$\frac{d\tilde{\Gamma}}{dy} = \frac{G_F^2 |V_{bc}|^2 K^3 M^2}{24\pi^3} |f_+(q^2)|^2$$
(32)

III. TRANSITION MATRIX ELEMENT AND WEAK FORM FACTORS

The decay process physically occurs between the momentum eigenstates of participating mesons. Therefore in a field theoretic description they need to be represented by their appropriate momentum wave packets reflecting the momentum and spin distribution between constituent quark and antiquark inside the respective meson core. In the RIQ model, the appropriate wave packet representing the meson state $|B_c(\vec{p}, S_{B_c}) >$ is considered at definite momentum \vec{p} and spin state S_{B_c} as [52–59]

$$|B_c(\vec{p}, S_{B_c})\rangle \ge \hat{\Lambda}(\vec{p}, S_{B_c})|(\vec{p}_b, \lambda_b); (\vec{p}_c, \lambda_c)\rangle$$
(33)

where, $|(\vec{p}_b, \lambda_b); (\vec{p}_c, \lambda_c) \rangle = \hat{b}_b^{\dagger}(\vec{p}_b, \lambda_b) \hat{\tilde{b}}_c^{\dagger}(\vec{p}_c, \lambda_c) |0\rangle$ is a fockspace representation of the unbound quark and antiquark in a color-singlet configuration with their respective

momentum and spin as (\vec{p}_b, λ_b) and (\vec{p}_c, λ_c) . Here $\hat{b}_b^{\dagger}(\vec{p}_b, \lambda_b)$ and $\hat{\vec{b}}_c^{\dagger}(\vec{p}_c, \lambda_c)$ are, respectively the quark and antiquark creation operators. $\hat{\Lambda}(\vec{p}, S_{B_c})$ represents an integral operator:

$$\hat{\Lambda}(\vec{p}, S_{B_c}) = \frac{\sqrt{3}}{\sqrt{N_{B_c}(\vec{p})}} \sum_{\delta_b, \delta_{\bar{c}}} \zeta_{bc}^{B_c}(\lambda_b, \lambda_c) \int d^3 \vec{p}_b \ d^3 \vec{p}_c \ \delta^{(3)}(\vec{p}_b + \vec{p}_c - \vec{p}) \mathcal{G}_{B_c}(\vec{p}_b, \vec{p}_c)$$
(34)

Here $\sqrt{3}$ is the effective color factor, $\zeta^{B_c}(\lambda_b, \lambda_c)$ stands for SU-(6) spin flavor coefficients for the B_c meson. $N(\vec{p})$ is the meson-state normalization which is realized from $\langle B_c(\vec{p}) | B_c(\vec{p}') \rangle = \delta^{(3)}(\vec{p} - \vec{p}')$ in an integral form

$$N(\vec{p}) = \int d^3 \vec{p}_b | \mathcal{G}_{B_c}(\vec{p}_b, \vec{p} - \vec{p}_b) |^2$$
(35)

Finally, $\mathcal{G}_{B_c}(\vec{p}_b, \vec{p} - \vec{p}_b)$ is the effective momentum profile function for the quarkantiquark pair. In terms of individual momentum probability amplitudes $G_b(\vec{p}_b)$ and $G_c(\vec{p}_c)$ of the constituent quark b and c, respectively, $\mathcal{G}_{B_c}(\vec{p}_b, \vec{p} - \vec{p}_b)$ is taken in this model in the form:

$$\mathcal{G}_{B_c}(\vec{p}_b, \vec{p}_c) = \sqrt{G_b(\vec{p}_b)\tilde{G}_c(\vec{p}_c)} \tag{36}$$

in a straight forward extension of the ansatz of Margolis and Mendel in their bag model analysis [62]. A brief account of the model framework and quark orbitals derivable in the RIQ model along with those of the corresponding momentum probability amplitudes are given in the Appendix. In the wave packet representation of meson bound state $|B_c(\vec{p}, S_{B_c})\rangle$, the bound state character is infact embedded in the effective momentum distribution function $\mathcal{G}_{B_c}(\vec{p_b}, \vec{p_c})$. Any residual internal dynamics responsible for decay process can therefore be described at the level of otherwise free quark and antiquark using appropriate Feynman diagram shown in Fig. 2. The total contribution from the Feynman diagram provides the constituent level S-matrix element S_{fi}^{bc} which when operated by the baglike operator gives the meson level effective S-matrix element $S_{fi}^{B_c}$ as:

$$S_{fi}^{B_c} = \hat{\Lambda} S_{fi}^{bc} \tag{37}$$

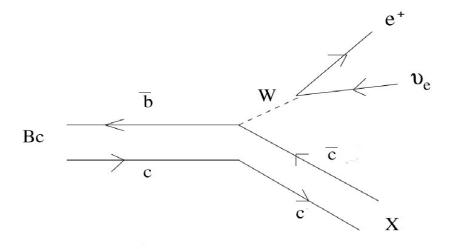


FIG. 2: Semileptonic decay of B_c meson

Transition amplitude Α.

The S-matrix element for the decay for $B_c^+ \to X e^+ \nu_e$ depicted in Fig.2 can be written in general form:

$$S_{fi} = -i \frac{G_F V_{bc}}{\sqrt{2}(2\pi)^4} \int d^4 x_1 d^4 x_2 d^4 q e^{-iq(x_2 - x_1)} < e^+(\vec{p}_1, \delta_1) \nu(\vec{p}_2, \delta_2) |J_l^{\mu}(x_2) J_l^{\mu}(x_1)| B_c(\vec{p}, S_{B_c}) >$$
(38)

Here we consider the parent meson B_c in the ground state and the daughter meson in either X(nS) state. The matrix element corresponding to leptonic weak current is found as · / → → \

$$< e^{+}(\vec{p}_{1}, \delta_{1})\nu_{e}(\vec{p}_{2}, \delta_{2})|j_{l}^{\mu}(x_{2})|0> = \frac{e^{i(\vec{p}_{1}+\vec{p}_{2})x_{2}}}{\sqrt{(2\pi)^{3}2E_{1}(2\pi)^{3}2E_{2}}}l^{\mu}$$
(39)
= $\bar{u}_{e}(\vec{p}_{1}, \delta_{1})\gamma^{\mu}(1-\gamma_{5})v_{\nu_{e}}(\vec{p}_{2}, \delta_{2})$

with $l^{\mu} =$

Using the appropriate meson states the relevant hadronic matrix element can be obtained in the form:

$$< X(\vec{k}, S_X) | J_{\mu}{}^{h}(x_1) | B_c(\vec{p}, S_{B_c}) > = \frac{(2\pi)^4}{\sqrt{N_{B_c}(\vec{p})N_X(\vec{k})}} \int \frac{d^3\vec{p}_b}{\sqrt{(2\pi)^3 2E_{\vec{p}_b}(2\pi)^3 2E_{\vec{k}+\vec{p}_b-\vec{p}}}} \\ \times \mathcal{G}_{B_c}(\vec{p}_b, \vec{p} - \vec{p}_b) \mathcal{G}_X(\vec{k} + \vec{p}_b - \vec{p}, \vec{p} - \vec{p}_b) \times < S_X | J_{\mu} | S_{B_c} >$$
(40)

Here $E_{\vec{p}b}$ and $E_{\vec{p}b+\vec{k}-\vec{p}}$ stand for the energy of non-spectator quark of the parent and daughter meson, respectively and $\langle X(\vec{k}, S_X)|J_{\mu}{}^{h}(0)|B_c(\vec{p}, S_{B_c})\rangle$ represents symbolically the spin matrix elements of vector-axial vector current. Using matrix element of leptonic and hadronic weak current we obtain S-matrix element for the decay in the standard form:

$$S_{fi} = (2\pi)^4 \delta^{(4)}(p - k - p_1 - p_2)(-i\mathcal{M}_{fi}) \times \frac{1}{\sqrt{(2\pi)^3 2E_{B_c}}} \prod_f \left(\frac{1}{\sqrt{2E_f(2\pi)^3}}\right)$$
(41)

where the invariant transition amplitude \mathcal{M}_{fi} is:

$$\mathcal{M}_{fi} = \frac{G_F}{\sqrt{2}} V_{bc} l^\mu h_\mu$$

Here the hadronic amplitude h_{μ} is obtained in the parent (B_c) -meson rest frame in the form

$$h_{\mu} = \frac{\sqrt{4ME_X}}{\sqrt{N_{B_c}(0)N_X(\vec{k})}} \int \frac{d^3\vec{p}_b}{\sqrt{2E_{\vec{p}_b}2E_{\vec{k}+\vec{p}_b}}} \times \mathcal{G}_{B_c}(\vec{p}_b, -\vec{p}_b)\mathcal{G}_X(\vec{k}+\vec{p}_b, -\vec{p}_b) \times \langle S_X|J_{\mu}(0)|S_{B_c} \rangle$$
(42)

B. Weak decay form factors

In order to extract model expression of weak decay form factors, the covariant exapansion of hadronic decay amplitudes [12–14] are compared with corresponding model expression. For this the spin matrix element are simplified as follows. For $0^- \rightarrow 0^-$ transitions, the axial vector current does not contribute. The non-vanishing vector current parts are obtained as:

$$< S_X(\vec{k})|V_0|S_{B_c}(0) > = \frac{(E_{\vec{p}_b + \vec{k}} + m_c)(E_{\vec{p}_b} + m_b) + \vec{p}_b^2}{\sqrt{(E_{\vec{p}_b + \vec{k}} + m_c)(E_{\vec{p}_b} + m_b)}}$$
(43)

$$\langle S_X(\vec{k})|V_i|S_{B_c}(0) \rangle = \frac{(E_{\vec{p}_b} + m_b)k_i}{\sqrt{(E_{\vec{p}_b + \vec{k}} + m_c)(E_{\vec{p}_b} + m_b)}}$$
(44)

With these results the form factor $f_+(q^2)$ for $0^- \to 0^-$ type transitions is found in the form:

$$f_{+} = \frac{1}{2M} \int d\vec{p}_{b} C(\vec{p}_{b}) [(E_{p_{b}} + m_{b})(E_{\vec{p}_{b} + \vec{k}} + M - E_{X}) + \vec{p}_{b}^{2}]$$
(45)

where

$$\mathcal{C}(\vec{p}_b) = \sqrt{\frac{ME_X}{N_{B_c}(0)N_X(\vec{k})}} \times \frac{\mathcal{G}_{B_c}(\vec{p}_b, -\vec{p}_b)\mathcal{G}_X(\vec{k} + \vec{p}_b, -\vec{p}_b)}{\sqrt{E_{\vec{p}_b}E_{\vec{p}_b + \vec{k}}(E_{\vec{p}_b} + m_b)(E_{\vec{p}_b + \vec{k}} + m_c)}}$$
(46)

However for $(0^- \rightarrow 1^-)$ transitions, the spin matrix element for vector and axial vector current are obtained separately as:

$$\langle S_X(\vec{k},\hat{\epsilon}^*)|V_0|S_{B_c}(0)\rangle = 0$$
 (47)

_

$$< S_X(\vec{k}, \hat{\epsilon}^*) |V_i| S_{B_c}(0) > = \frac{i(E_{\vec{p}_b} + m_b)(\hat{\epsilon}^* \times \vec{k})_i}{\sqrt{(E_{\vec{p}_b} + m_b)(E_{\vec{p}_b + \vec{k}} + m_c)}}$$
(48)

$$< S_X(\vec{k}, \hat{\epsilon}^*) |A_i| S_{B_c}(0) > = \frac{\left[(E_{\vec{p}_b} + m_b) (E_{\vec{p}_b + \vec{k}} + m_c) - \vec{p}_b^2 / 3 \right] \epsilon_i^*}{\sqrt{(E_{\vec{p}_b} + m_b) (E_{p_b + \vec{k}} + m_c)}}$$
(49)

$$\langle S_X(\vec{k}, \hat{\epsilon}^*) | A_0 | S_{B_c}(0) \rangle = \frac{-(E_{\vec{p}_b + m_b})(\hat{\epsilon}^*.\vec{k})}{\sqrt{(E_{\vec{p}_b} + m_b)(E_{\vec{p}_b + \vec{k}} + m_c)}}$$
(50)

A term by term comparison of results in Eqs.(48-49) with corresponding expressions from Eqs.(13-14) yields the form-factor $g(q^2)$ and $f(q^2)$ in the form:

$$g = -\frac{1}{2M} \int d\vec{p}_b \mathcal{C}(\vec{p}_b) (E_{\vec{p}_b} + m_b)$$
(51)

$$f = -\int d\vec{p}_b \mathcal{C}^0(\vec{p}_b) [(E_{\vec{p}_b} + m_b)(E_{\vec{p}_b + \vec{k}} + m_c) - \vec{p}_b^2/3]$$
(52)

where

$$\mathcal{C}^{0}(\vec{p}_{b}) = \sqrt{\frac{Mm}{N_{B_{c}}(0)N_{X}(0)}} \times \frac{\mathcal{G}_{B_{c}}(\vec{p}_{b}, -\vec{p}_{b})\mathcal{G}_{X}(\vec{p}_{b}, -\vec{p}_{b})}{\sqrt{E_{\vec{p}_{b}}E^{0}_{\vec{p}_{b}}(E_{\vec{p}_{b}} + m_{b})(E_{\vec{p}_{b}} + m_{c})}}$$
(53)

with, $E_{p_b}^0 = \sqrt{|\vec{p_b}|^2 + m_c^2}$.

Now considering both the timelike and spacelike parts of axial vector current contribution and simplifying, we finally obtain the model expression for weak form factor $a_+(q^2)$ in the form:

$$a_{+} = -\frac{1}{2M^{2}} \Big[(J-f) + \frac{(I-f)E_{X}(M-E_{X})}{E_{X}^{2} - m^{2}} \Big]$$
(54)

where,

$$J = \sqrt{\frac{ME_X}{N_{B_c}(0)N_X(\vec{k})}} \times \int \frac{d\vec{p}_b \mathcal{G}_{B_c}(\vec{p}_b, -\vec{p}_b)\mathcal{G}_X(\vec{p}_b + \vec{k}, -\vec{p}_b)(E_{\vec{p}_b} + m_b)E_X}{\sqrt{E_{p_b}E_{\vec{p}_b + \vec{k}}(E_{\vec{p}_b} + m_b)(E_{\vec{p}_b + \vec{k}} + m_c)}}$$
(55)

and

$$I = \sqrt{\frac{ME_X}{N_{B_c}(0)N_X(\vec{k})}} \times \int \frac{d\vec{p}_b \mathcal{G}_{B_c}(\vec{p}_b, -\vec{p}_b) \mathcal{G}_X(\vec{p}_b + \vec{k}, -\vec{p}_b)}{\sqrt{E_{p_b}E_{\vec{p}_b + \vec{k}}(E_{\vec{p}_b} + m_b)(E_{\vec{p}_b + \vec{k}} + m_c)}} [(E_{\vec{p}_b} + m_b)(E_{\vec{p}_b + \vec{k}} + m_c) - \vec{p}_b^2/3]$$
(56)

Note that we calculate the timelike part of axial vector current contribution corresponding to longitudinal spin polarization of daughter meson. Because the spin quantization axes is taken here opposite to the boost direction, the longitudinal polarization vector $\epsilon_0^{*(L)}$ is therefore boosted yielding its timelike components $\epsilon_0^{*(L)} = \frac{-\vec{k}}{m}$ and $\epsilon_0^{*(T)} = 0$ The model expressions for the form factors $f_+(q^2)$, $g(q^2)$, $f(q^2)$ and $a_+(q^2)$ in Eqs. (45), (51), (52) and (54) are believed to embody their q^2 dependence in the allowed kinematic range. The weak form factors can also be expressed in the dimensionless forms as cited in the literature to treat all in the same footing as

$$F_{1}(q^{2}) = f_{+}(q^{2})$$

$$V(q^{2}) = (M_{B_{c}} + M_{X})g(q^{2})$$

$$A_{1}(q^{2}) = (M_{B_{c}} + M_{X})^{-1}f(q^{2})$$

$$A_{2}(q^{2}) = -(M_{B_{c}} + M_{X})a_{+}(q^{2})$$
(57)

The q^2 - dependence of the weak form factors and prediction of the branching ratios for semileptonic B_c -decays to S-wave charmonium states can then be obtained using relevant hadronic quantities and RIQ-model parameters, as described in the next section.

IV. NUMERICAL RESULTS AND DISCUSSION

For numerical calculation, we take the model parameters (a, V_0) , quark masses m_q and quark binding energies E_q which have already been fixed from hadron spectroscopy by fitting the data of heavy flavored mesons, and used earlier to describe wide ranging hadronic phenomena: [52–59]

$$(a, V_0) \equiv (0.017166 \ GeV^3, -0.1375 \ GeV)$$

 $(m_b, m_c, E_b, E_c) \equiv (4.77659, 1.49276, 4.76633, 1.57951) \ GeV$ (58)

To obtain the binding energy of constitute quarks (b,c) in radially excited (2S and 3S) meson states, we solve the cubic equations that represent the corresponding independent quark bound state condition. Accordingly we take [58, 59]

$$(E_b; E_c) = (5.05366; 1.97016) GeV$$

$$(E_b; E_c) = (5.21703; 2.22479) GeV$$
(59)

The masses of participating mesons in their S-wave ground and radially excited states are taken in GeV as[59] $M_{B_c}=6.2749, M_{\eta_c}=2.9839, M_{\eta_c(2S)}=3.6392, M_{\eta_c(3S)}=3.8381,$ $M_{J/\psi}=3.0968, M_{\psi(2S)}=3.6860, M_{\psi(3S)}=4.1104$. For CKM parameter V_{bc} and B_c meson lifetime τ_{B_c} , we use their central values from Particle Data Group [60] as $V_{bc}=0.0422$ and $\tau_{B_c} = 0.51^{+0.18}_{-0.16}(stat.) \pm 0.03(syst.)$ ps. Before calculating the weak form factors and their q^2 - dependence in the allowed kinematic range with the input parameters [58, 59], it is interesting to study the behavior of radial quark momentum distribution amplitude function related to B_c meson state together with those of the final S-wave charmonium states. The shape of the behavior of momentum distribution amplitude is shown in Fig.3. One can see that the overlap region between the momentum distribution amplitude function for the initial B_c meson state and final charmonium 1S state is maximum, where as it is less for B_c decay mode to 2S and least for the B_c decay to 3S charmonium state. The lorentz invariant weak form factors representing the decay amplitudes are in fact calculated from the overlapping integrals of participating hadron wave functions. It is evident therefore that the contribution of weak form factors to the decay width/branching fractions should be obtained in the decreasing order of magnitude as one considers various semileptonic B_c decays to S-wave charmonium states from 1S to higher 2S and 3S states. Our predicted q^2 - dependence

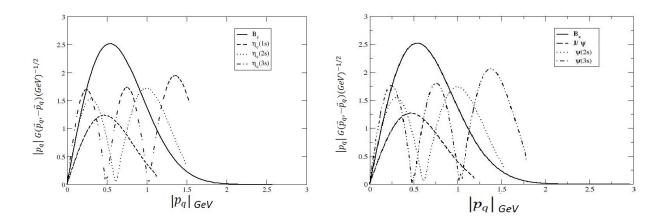
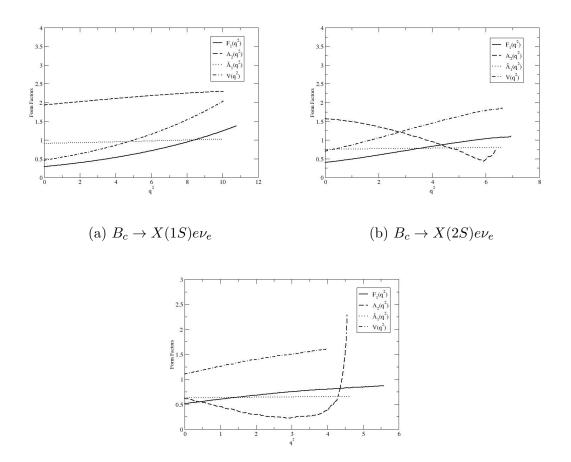


FIG. 3: The overlap of momentum distribution amplitudes of initial and final meson state.

of weak form factors for six decay modes: in their physical kinematic range is shown in Fig 4. We find that transitions $B_c^+ \to \eta_c, (J/\psi)e^+\nu_e$ have a relatively strong q^2 dependence as relevant form factors become larger with increasing q^2 . This behavior, however is not universal. For example, for transition, $B_c^+ \to \eta_c(2S), \psi(2S)e^+\nu_e$ and $B_c^+ \to \eta_c(3S), \psi(3S)e^+\nu_e$ some of the form factors decreases with increasing q^2 . Similar predictions have been made in other model calculations based on perturbative QCD approach [40] light-front quark model [36] and ISGW2 quark model [34]. This is attributed to the nodal structure in the momentum distribution amplitude functions corresponding to B_c decay to different S- wave charmonium states and the momentum transfer involved in different decay modes.



(c) $B_c \to X(3S)e\nu_e$

FIG. 4: The $q^2\text{-}$ dependence of form factors of $B_c \to X e \nu_e$

One may naively expect the weak form factors to satisfy the heavy quark symmetry (HQS) relations:

$$F_1(q^2) \simeq V(q^2) \simeq A_2(q^2) \simeq \tilde{A}_1(q^2) \tag{60}$$

with

$$\tilde{A}_1(q^2) = [1 - \frac{q^2}{(M+m)^2}]^{-1}A_1(q^2).$$

as an outcome of heavy quark effective theory (HQET). From the predicted q^2 dependence (Fig.4), it is evident that the weak form factors do not simultaneously satisfy HQS relation. This corroborates to the well known fact that the HQS is not strictly applicable to the case of mesons with two heavy quarks. Integrating the expression for partial decay width over the allowed kinematic range of $y = \frac{q^2}{M^2}$, one can calculate the decay width and hence BR for six decay modes considered in this work. The results of evaluation of BR for all considered decays are shown in Tabel-I in comparison with other model predictions.

| Transition | Our work | [20] | [23, 24] | [25] | [27] | [29, 30] | [32] | [33] | [34] | [37] | [40] |
|--------------------------------|----------|------|----------|---------------------|------|--------------------|------|------|------|------|------------------|
| $B_c^+ \to \eta_c e^+ \nu_e$ | 0.397 | 2.1 | 0.55 | 0.42 | 0.81 | | 1.64 | 0.67 | 0.48 | 0.5 | 4.5 |
| $B_c^+ \to J/\psi e^+ \nu_e$ | 2.299 | 6.7 | 1.73 | 1.23 | 2.07 | | 2.37 | 1.49 | 1.54 | 3.3 | 5.7 |
| $B_c^+ \to \eta_c(2S)e^+\nu_e$ | 0.236 | | 0.07 | 0.03 | | 0.11 | | | | 0.02 | 0.77 |
| $B_c^+ \to \psi(2S) e^+ \nu_e$ | 0.862 | | 0.1 | 0.03 | | | | | | 0.12 | 1,2 |
| $B_c^+ \to \eta_c(3S)e^+\nu_e$ | 0.189 | | | $5.5 	imes 10^{-4}$ | | 1.9×10^{-2} | | | | | 0.14 |
| $B_c^+ \to \psi(3S)e^+\nu_e$ | 0.353 | | | $5.7 	imes 10^{-4}$ | | | | | | | 3.6×10^-2 |

TABLE I: Predicted branching ratios (%) of $B_c^+ \to X e^+ \nu_e$ decays in comparison with other model predictions

For $B_c \to \eta_c/(J/\psi)e\nu_e$ decays, our predictions are in good agreement with those of non-relativistic quark model [20], relativistic quark model [23–25], Bethe-Salpeter quark model [27], light-cone QCD sum rule [33] and QCD potential model [37]. For $B_c \to \eta_c(2S)/\psi(2S)e\nu_e$ decays our results are in overall agreement with the results of perturbative QCD approach [40]. $B_c \to \eta_c(3S)/\psi(3s)e\nu_e$ transitions have been analyzed by a few theoretical approaches [23, 24, 30, 40]. The order of magnitude of predicted BR in these decay modes vary widely from one model to other. While the relativistic quark model predictions [23, 24] are typically smaller,those of the light-front QCD sum rule [33] and perturbative QCD approach [40] are 2 order of magnitude higher. Our predictions in this sector, although found over estimated, compared to that of [25] are in overall agreement with [40]. Since data in this sector are scant, the results of all these approaches can only be discriminated in future LHC experiments. As expected, our predicted BR are obtained in the following hierarchy: $BR(B_c^+ \to \eta_c \psi(3S)) < BR(B_c^+ \to \eta_c \psi(2S)) < BR(B_c^+ \to \eta_c, J/\psi(1S))$. This is due to the tighter phase space and weaker q^2 - dependence of weak form factors contributing to decays to higher excited charmonium states. It is important to study the longitudinal (Γ_L) and transverse (Γ_T) polarization contribution to the BR of $B_c \to \psi(nS)e\nu_e$ decays in the lower, higher and whole physical region. Our predicted polarization ratios and BR in the region-I $(0 \le q^2 \le \frac{(M-m)^2}{2})$, region-II $(\frac{(M-m)^2}{2} \le q^2 \le (M-m)^2)$ and in whole physical region are given separately in Table II. .

| Transition | Region-I | Region-II | Total Region | | |
|--------------------------------|----------|-----------|--------------|--|--|
| $B_c^+ \to J/\psi e^+ \nu_e$ | 0.937 | 1.358 | 2.299 | | |
| $\frac{\Gamma_L}{\Gamma_T}$ | 0.596 | 0.444 | 0.503 | | |
| $B_c^+ \to \psi(2S) e^+ \nu_e$ | 0.390 | 0.470 | 0.862 | | |
| $rac{\Gamma_L}{\Gamma_T}$ | 1.164 | 0.649 | 0.848 | | |
| $B_c^+ \to \psi(3S) e^+ \nu_e$ | 0.190 | 0.162 | 0.353 | | |
| $rac{\Gamma_L}{\Gamma_T}$ | 2.108 | 0.732 | 1.276 | | |

TABLE II: The partial branching ratios (%) and polarization ratio: $\frac{\Gamma_L}{\Gamma_T}$ of $B_c^+ \to X e^+ \nu_e$ decays in different q^2 regions

We find the polarization ratios $\frac{\Gamma_L}{\Gamma_T} < 1$ in region-I, region-II and whole physical region which means that semileptonic B_c decays to S-wave charmonium states take place predominantly in transverse mode throughout the region. This is because in our model calculation, the form factor $V(q^2)$ increases throughout with increase in q^2 which enhances the transverse polarization contribution in large q^2 region. On the other hand, form factor $A_2(q^2)$ which provides dominant contribution to Γ_L as compared to $A_1(q^2)$ is found suppressed mostly in large q^2 region giving minimal contribution to Γ_L .

V. SUMMARY AND CONCLUSION

In this paper we analyze the semileptonic B_c decays to S-wave charmonium states in the framework of relativistic independent quark model based on confining potential in equally mixed scalar-vector harmonic form. The weak form factors as overlap integrals of the participating mesons' wave functions, derived from the RIQ model dynamics, are calculated explicitly in the entire kinematic range. We predict the branching ratios (BR), longitudinal to transverse polarization ratios $\frac{\Gamma_L}{\Gamma_T}$ for these decays in general agreement with predictions of other theoretical approaches. It is found the predicted BR's for B_c decays to the ground state charmonium is comparatively large $\sim 10^{-2}$ while those for decays to higher excited charmonium states are relatively small owing to the phase space suppression and weaker q^2 dependence of the form factors. The partial BR and transverse and longitudinal polarizations are investigated separately for $B_c \to \psi(nS)e\nu_e$ decays from which we find that the ratios $\frac{\Gamma_L}{\Gamma_T}$ < 1 in the lower and higher q^2 region as well as in the whole physical region. This means the semileptonic B_c decays to S-wave charmonium vector states take place in predominantly transverse mode. These theoretical predictions could be tested in the ongoing and forthcoming experiments. With the possible data on B_c decays expected from the LHC experiments one can extract the accurate value of CKM parameter which would provide an important consistency check for the standard model.

Appendix A: CONSTITUENT QUARK ORBITALS AND MOMENTUM PROBABILITY AMPLITUDES

In RIQ model a meson is picturised as a color-singlet assembly of a quark and an antiquark independently confined by an effective and average flavor independent potential in the form: $U(r) = \frac{1}{2}(1 + \gamma^0)(ar^2 + V_0)$ where (a, V_0) are the potential parameters. It is believed that the zeroth order quark dynamics generated by the phenomological confining potential U(r) taken in equally mixed scalar-vector harmonic form can provide adequate tree level description of the decay process being analyzed in this work. With the interaction potential U(r) put into the zeroth order quark lagrangian density, the ensuing Dirac equation admits static solution of positive and negative energy as:

$$\psi_{\xi}^{(+)}(\vec{r}) = \begin{pmatrix} \frac{ig_{\xi}(r)}{r} \\ \frac{\vec{\sigma}.\hat{r}f_{\xi}(r)}{r} \end{pmatrix} U_{\xi}(\hat{r})$$

$$\psi_{\xi}^{(-)}(\vec{r}) = \begin{pmatrix} \frac{i(\vec{\sigma}.\hat{r})f_{\xi}(r)}{r} \\ \frac{g_{\xi}(r)}{r} \end{pmatrix} \tilde{U}_{\xi}(\hat{r})$$
(A1)

where, $\xi = (nlj)$ represents a set of Dirac quantum numbers specifying the eigenmodes; $U_{\xi}(\hat{r})$ and $\tilde{U}_{\xi}(\hat{r})$ are the spin angular parts given by,

$$U_{ljm}(\hat{r}) = \sum_{m_l, m_s} < lm_l \frac{1}{2} m_s | jm > Y_l^{m_l}(\hat{r}) \chi_{\frac{1}{2}}^{m_s}$$
$$\tilde{U}_{ljm}(\hat{r}) = (-1)^{j+m-l} U_{lj-m}(\hat{r})$$
(A2)

With the quark binding energy E_q and quark mass m_q written in the form $E'_q = (E_q - V_0/2)$, $m'_q = (m_q + V_0/2)$ and $\omega_q = E'_q + m'_q$, one can obtain solutions to the resulting radial equation for $g_{\xi}(r)$ and $f_{\xi}(r)$ in the form:

$$g_{nl} = N_{nl} \left(\frac{r}{r_{nl}}\right)^{l+l} \exp\left(-r^2/2r_{nl}^2\right) L_{n-1}^{l+1/2} \left(r^2/r_{nl}^2\right)$$

$$f_{nl} = N_{nl} \left(\frac{r}{r_{nl}}\right)^l \exp\left(-r^2/2r_{nl}^2\right)$$

$$\times \left[\left(n+l-\frac{1}{2}\right) L_{n-1}^{l-1/2} \left(r^2/r_{nl}^2\right) + nL_n^{l-1/2} \left(r^2/r_{nl}^2\right) \right]$$
(A3)

where, $r_{nl} = a\omega_q^{-1/4}$ is a state independent length parameter, N_{nl} is an overall normalization constant given by

$$N_{nl}^{2} = \frac{4\Gamma(n)}{\Gamma(n+l+1/2)} \frac{(\omega_{nl}/r_{nl})}{(3E'_{q}+m'_{q})}$$
(A4)

and $L_{n-1}^{l+1/2}(r^2/r_{nl}^2)$ etc. are associated Laguerre polynomials. The radial solutions yields an independent quark bound-state condition in the form of a cubic equation:

$$\sqrt{(\omega_q/a)}(E'_q - m'_q) = (4n + 2l - 1)$$
(A5)

The solution of the cubic equation provides the zeroth order binding energies of the confined quark and antiquark for all possible eigenmodes.

In the relativistic independent particle picture of this model, the constituent quark and antiquark are thought to move independently inside the B_c -meson bound state with momentum \vec{p}_b and \vec{p}_c , respectively. Their individual momentum probability amplitudes are obtained in this model via momentum projection of respective quark orbitals (A1) in following forms: For ground state mesons:(n = 1, l = 0)

$$G_b(\vec{p}_b) = \frac{i\pi\mathcal{N}_b}{2\alpha_b\omega_b} \sqrt{\frac{(E_{p_b} + m_b)}{E_{p_b}}} (E_{p_b} + E_b) \exp\left(-\frac{\vec{p}^2}{4\alpha_b}\right)$$
$$\tilde{G}_c(\vec{p}_c) = -\frac{i\pi\mathcal{N}_c}{2\alpha_c\omega_c} \sqrt{\frac{(E_{p_c} + m_c)}{E_{p_c}}} (E_{p_c} + E_c) \exp\left(-\frac{\vec{p}^2}{4\alpha_c}\right)$$
(A6)

For the excited meson state: (n=2, l=0)

$$G_{b}(\vec{p}_{b}) = \frac{i\pi\mathcal{N}_{b}}{2\alpha_{b}}\sqrt{\frac{(E_{p_{b}}+m_{b})}{E_{p_{b}}}}\frac{(E_{p_{b}}+E_{b})}{(E_{b}+m_{b})}(\frac{\vec{p}_{b}^{2}}{2\alpha_{b}}-\frac{3}{2})\exp\left(-\frac{\vec{p}_{b}^{2}}{4\alpha_{b}}\right)$$
$$\tilde{G}_{c}(\vec{p}_{c}) = \frac{i\pi\mathcal{N}_{c}}{2\alpha_{c}}\sqrt{\frac{(E_{p_{c}}+m_{c})}{E_{p_{c}}}}\frac{(E_{p_{c}}+E_{c})}{(E_{c}+m_{c})}(\frac{\vec{p}_{c}^{2}}{2\alpha_{c}}-\frac{3}{2})\exp\left(-\frac{\vec{p}_{c}^{2}}{4\alpha_{c}}\right)$$
(A7)

For the excited meson state (n=3, l=0)

$$G_{b}(\vec{p}_{b}) = \frac{i\pi\mathcal{N}_{b}}{2\alpha_{b}}\sqrt{\frac{(E_{p_{b}}+m_{b})}{E_{p_{b}}}}\frac{(E_{p_{b}}+E_{b})}{(E_{b}+m_{b})}(\frac{\vec{p}_{b}^{4}}{8\alpha_{b}^{2}} - \frac{5\vec{p}_{b}^{2}}{4\alpha_{b}} + \frac{15}{8})\exp\left(-\frac{\vec{p}_{b}^{2}}{4\alpha_{b}}\right)$$
$$\tilde{G}_{c}(\vec{p}_{c}) = \frac{i\pi\mathcal{N}_{c}}{2\alpha_{c}}\sqrt{\frac{(E_{p_{c}}+m_{c})}{E_{p_{c}}}}\frac{(E_{p_{c}}+E_{c})}{(E_{c}+m_{c})}(\frac{\vec{p}_{c}^{4}}{8\alpha_{c}^{2}} - \frac{5\vec{p}_{c}^{2}}{4\alpha_{c}} + \frac{15}{8})\exp\left(-\frac{\vec{p}_{c}^{2}}{4\alpha_{c}}\right)$$
(A8)

The binding energies of constituent quark and antiquark for the ground state of B_c meson as well as the ground and excited final meson states for n=1,2,3; l=0 can also be obtained by solving respective cubic equations representing appropriate bound state conditions.

Acknowledgments

The library and computational facilities provided by the authorities of Siksha 'O' Anusandhan Deemed to be University, Bhubanaeswar, 751030, India are duly acknowledged.

- [1] F.Abe et al. (CDF Collaboration), Phys. Rev. D 58, 112004 (1998).
- [2] K. Cheung, Phys. Lett. B **472**, 408 (2000).
- [3] W. C. Wester (CDF and D0 Collaboration) Nucl. Phys. B, Proc. Suppl. 156, 240 (2006).
- [4] A. Abulencia *et al.*, Phys. Rev. Lett. **97**, 012002 (2006).
- [5] V. Abazov *et al.*, Phys. Rev. Lett. **102**, 092001 (2009).
- [6] T. A. Aaltonen *et al.*, Phys. Rev. Lett. **100**, 182002 (2008).
- [7] V. M. Abazov *et al.*, Phys. Rev. Lett. **101**, 012001 (2008).
- [8] R. Aajj et al. (LHCb Collaboration), Eur. Phys. J. C 74, 2839 (2014).
- [9] R. Aaij *et al.* (LHCb Collaboration), Phys. Rev. D **90**, 032009 (2014).
- [10] G. Aad et al., (ATLAS Collaboration), Phys. Rev. Lett. 113, 212004 (2014).
- [11] M. Lusignoli and M. Masetti, Z. Phys. C 51, 549 (1991).
- [12] V.V. Kiselev, Mod. Phys. Lett. A10, 1049 (1995); Int. J. Mod. Phys. A 9, 4987 (1994);
 V.V. Kiselev, A.K. Likhoded, A.V. Tkabladze, Phys. At. Nucl. 56, 643 (1993); Yad. Fiz
 56, 128 (1993); V.V. Kiselev, A.V. Tkabladze, Yad. Fiz. 48, 536 (1988); S.S Gershtein
 et al., Yad. Fiz. 48, 515 (1988); G.R.Jibuti and Sh.M.Esakia, Yad. Fiz. 50, 1065 (1989);
 51, 1681 (1990).
- [13] A. Abd El-hady, J. H. Munoz and J.P.Vary, Phys. Rev. D 62, 014019 (2000).
- [14] C.H.Chang and Y.Q.Chen, Phys. Rev. D 49, 3399 (1994).
- [15] M.A. Nobes and R.M. Woloshyn, J. Phys. G 26, 1079 (2000).
- [16] D.Scora and N.Isgur, Phys. Rev. D 52, 2783 (1995).
- [17] A.Yu.Anisimov, I.M. Narodetskil, C.Semay and B.Silvestre-Brac, Phys. Lett. B452, 129 (1999); A.Yu. Anisimov, P. Yu. Kulikov, I.M. Narodetskil and K.A.Ter-Martirosian, Yad Fiz. Phys. At. Nucl. 62, [Phys. At. Nucl. 62, 1789 (1999)].
- [18] J.F. Liu and K.T. Chao, Phys, Rev. D 56, 4133 (1997).
- [19] E.Hernandez, J. Nieves and J.M.Verde-Velasco, Phys. Rev. D 74, 074008 (2006); Eur.
 Phys. J. A 31, 714 (2007).
- [20] E.Hernandez, J. Nieves and J.M.Verde-Velasco, Phys. Rev. D 74, 074008 (2006)

- [21] M.A.Ivanov, J.G.Kor*n*er, P.Santorelli, Phys. Rev. D 63, 074010 (2001); 71, 094006 (2005); 73, 054024 (2006).
- [22] D.Ebert, R.N.Faustov and V.O.Galkin, Phys. Rev. D 68, 094020 (2003); Eur. Phys. J. C 32, 29 (2003).
- [23] D.Ebert, R.N.Faustov and V.O.Galkin, Phys. Rev. D 68, 094020 (2003).
- [24] D.Ebert, R.N.Faustov and V.O.Galkin, Phys. Rev. D 82, 034019 (2010).
- [25] M.A.Ivanov, J.G.Kor*n*er, P.Santorelli, Phys. Rev. D **73**, 054024 (2006).
- [26] C.H. Chang, Y.Q. Chen, G.L. Wang and H.S. Zong, Phys. Rev. D 65, 014017 (2001);
 Commun. Theor. Phys, 35, 395 (2001).
- [27] C. H. Chang, H.F. Fu, G.L.Wang, J.M.Zhang, arXiv:1411.3428
- [28] V.V. Kiselev, A.K. Likhoded, and A.I. Onishchenko, Nucl. Phys. B569, 473 (2000);
 V.V. Kiselev, A.E. Kovalsky, and A.K. Likhoded, Nucl. Phys. B 585, 353 (2000); V.V. Kiselev, arXiv,hep-ph/0211021.
- [29] C.F. Qiao, R.L.Zhu, Phys. Rev. D 87, 014009 (2003).
- [30] C.F. Qiao, P. Sun, D. Yang, R.L.Zhu, Phys. Rev. D 89, 034008 (2014).
- [31] Tao Huang, Zuo-Hong Li, Xing-Garg Wu and Fen Zuo, arXiv:0801. 0473 v2.
- [32] Y.M. Wang, C. D. Lü, Phys. Rev. D 77, 054003 (2008).
- [33] T.Huang, F.Zuo, Eur. Phys. J. C 51, 833 (2007).
- [34] W. Wang, Y.L.Shen, C.D.Lu, Phys. Rev. D 97, 054012 (2009).
- [35] Ho-Meoyng choi and Chueng-Ryong Ji, Phys. Rev. D 80, 054016 (2009).
- [36] H.W. Ke, T.Liu, X.Q. Li, Phys. Rev. D 89, 017501 (2014).
- [37] P.Colangelo, F.De. Fazio Phys. Rev. D **61**, 034012 (2000).
- [38] K.K. Pathak, D.K. Choudhury. arXiv:1109.4468.
- [39] K.K. Pathak, D.K. Choudhury. arXiv:1307.1221.
- [40] Z.Rui, H.Li, Guang-xin Wang, Ying Xiao Eur. Phys. J. C 76, 564 (2016)
- [41] W.F. Wang, Z.J.Xiao, Phys. Rev. D 86, 114025 (2012).
- [42] W.F. Wang, Y.Y. Fan, M.Liu, Z.J.Xiao, Phys. Rev. D 87, 097501 (2013).
- [43] Y.Y. Fan, W.F.Wang, Z.J.Xiao, Phys. Rev. D 89 014030 (2014).
- [44] Y.Y. Fan, W.F.Wang, S.Cheng, Z.J.Xiao, Chin. Sci. Bull. 59, 125 (2014).
- [45] M.Lusignoli and M. masketti, J. Phys. C 51, 549 (1991).

- [46] D.Du and Z.Wang, Phys. Rev. D **39**, 1342 (1989).
- [47] R.Dhir, N.Sharma and R.C.Verma, J. Phys. G 35, 085002 (2008).
- [48] S. Godfrey Phys. Rev. D **70**, 054017 (2004).
- [49] M. Wirbel, B.Stech, and M.Bauer Z. Phys. C 29, 637 (1985); M.Bauer, B.Stech and M.Wirbel, Z. Phys. C 34, 103 (1987).
- [50] N.Isgur, D.Scora, B.Grinstein and M.B. Wise, Phys. Rev. D 39, 799 (1989).
- [51] Z.J.Xiao, Y.Y.Fan, W.F.Wang, S.Cheng, Chin. Sci. Bull. 59, 3787 (2014).
- [52] N. Barik and B. K. Dash, Phys. Rev. D 33, 1925 (1986); N. Barik, B. K. Dash, and
 P.C. Dash, Pramana 29, 543 (1987); N. Barik and P.C.Dash, Phys. Rev. D 47, 2788 (1993).
- [53] N. Barik, P. C. Dash, and A. R. Panda, Phys. Rev. D 46, 3856 (1992); N. Barik and P.C.Dash, Phys.Rev.D 49, 299 (1994); M. Priyadarsini, P. C.Dash, S. Kar, S.P Patra, N. Barik, Phys. Rev.D 94, 113011 (2016); N. Barik and P. C. Dash, Mod. Phys. Lett.A 10,103 (1995); N. Barik, S. Kar, P. C. Dash, Phys. Rev. D 57, 405 (1998); N. Barik, Sk. Naimuddin, S.Kar, P.C. Dash, Phys. Rev. D 63, 014024 (2000).
- [54] N. Barik, P. C. Dash, and A. R. Panda, Phys. Rev. D 47, 1001 (1993); N. Barik and
 P. C. Dash, Phys. Rev. D 47, 2788 (1993); N.Barik, Sk.Naimuddin, P.C.Dash, S.Kar,
 Phys. Rev. D 77, 014038 (2008); N. Barik, Sk. Naimuddin, P. C. Dash and S. Kar,
 Phys. Rev. D 77, 014038 (2008); 78, 114030 (2008); N. Barik, Sk. Naimuddin, P. C.
 Dash, Mod. Phys. A 24, 2335 (2009).
- [55] N. Barik and P. C. Dash, Phys. Rev. D 53, 1366 (1996); N.Barik, S.K. Tripathy, S.
 Kar and P.C.Dash, Phys. Rev. D 56, 4238 (1997).
- [56] N.Barik, Sk.Naimuddin, P. C. Dash, S.Kar, Phys. Rev. D 80, 074005 (2009).
- [57] N. Barik, S. Kar and P. C. Dash, Phys. Rev. D 63, 114002 (2001); S. Kar, P. C. Dash, M. Priyadarsini, Sk. Naimuddin, and N. Barik, Phys. Rev. D 88, 094014 (2013);
 N. Barik, Sk. Naimuddin, P.C. Dash and S.Kar, Phys. Rev. D 80, 014004 (2009); Sk. Naimuddin, S.Kar, M. Priyadarsini, N. Barik, and P.C. Dash, Phys. Rev. D 86, 094028 (2012).
- [58] S. Patnaik, P. C. Dash, S. Kar, S.P. Patra and N. Barik, Phys. Rev. D 96, 116010 (2017).

- [59] S. Patnaik, P. C. Dash, S. Kar, and N. Barik, Phys. Rev. D 97, 056025 (2018).
- [60] M. Tanabashi et al. (Particle Data Group), Phys. Rev. D 98, 030001 (2018).
- [61] F.J.Gilman and R.L. Singleton, Jr., Phys. Rev. D 41, 142 (1990); J.G. Korner and G.A. Schuler, Mainz Report No. Mz-Th/88-14 (unpublished); Phys. Lett. B 226, 185 (1989); H. Hangiwara, A.D. Martin and M.F. Wade, *ibid* 228, 144 (1989).
- [62] J.G. Kor*n*er and G.A. Schuler, Z. Phys. C 46, 93 (1990).
- [63] B. Margolis and R. R. Mendel, Phys. Rev. D 28, 468 (1983).