REFLECTION GROUPS AND QUIVER MUTATION: DIAGRAMMATICS

PATRICK WEGENER

ABSTRACT. We extend Carter's notion of admissible diagrams and attach a "Dynkin-like" diagram to each reduced reflection factorization of an element in a finite Weyl group. We give a complete classification for the diagrams attached to reduced reflection factorizations. Remarkably, such a diagram turns out to be cyclically orientable if and only if it is isomorphic to the underlying graph of a quiver which is mutation-equivalent to a Dynkin quiver. Furthermore we show that each diagram encodes a natural presentation of the Weyl group as reflection group. The latter one extends work of Cameron–Seidel–Tsaranov as well as Barot–Marsh.

Contents

1. Introduction	1
2. Reflection Groups and Carter Diagrams	3
2.1. Reflection Groups and Root systems	3
2.2. Reflection Length and Reflection Factorizations	4
2.3. Admissible diagrams and Carter diagrams	5
2.4. Construction of Carter diagrams	7
3. Quiver Mutation	15
4. Presentations of Reflection Groups	21
4.1. The non-crystallographic reflection groups	31
References	33

1. INTRODUCTION

Any Weyl group is generated by reflections. In particular, each element of a Weyl group can be written as a product of reflections. We call this a reflection factorization. In 1972, Carter [9] used a particular class of reflection factorizations of an element in a Weyl group to define socalled admissible diagrams. Using this diagrams, he was able to give a complete classification of the conjugacy classes in the Weyl groups. We extend this method and define a diagram attached to each reduced reflection factorization of every element in a Weyl group. The vertices of the diagram correspond to the reflections appearing in the reflection factorization. Two reflections s and t are connected by w_{st} edges, where w_{st} is the order of st minus two. We call the resulting diagram a Carter diagram (the precise definition will be given in Definition 2.3).

Date: December 30, 2021.

²⁰¹⁰ Mathematics Subject Classification. Primary 06B15, 05E10, 20F55, 05E18.

Key words and phrases. Cluster algebras, Coxeter groups, Hurwitz action, Group presentations.

In Section 2 we give a complete classification of Carter diagrams. A Carter diagram is said to be of type X_n if the reflection group generated by the reflections in the corresponding reduced reflection factorization is of type X_n . For the infinite families A_n , B_n and D_n we explicitly give a method to construct all these diagrams. Here we will benefit from work of Kluitmann [16], who implicitly constructed the Carter diagrams of type A_n . For the exceptional types we obtain these diagrams by computational methods. We should mention that in the simply-laced types, that is types A_n, D_n, E_6, E_7, E_8 , these diagrams were already described by Cameron–Seidel–Tsaranov [8], while the diagrams for the remaining types appear in the work of Felikson [10].

In Section 3 we link these diagrams to those graphs arising as underlying unoriented graphs in the mutation classes of Dynkin quivers.

Theorem 1.1. Let Q be a quiver which is mutation-equivalent to an orientation of a Dynkin diagram. Then the underlying undirected graph \overline{Q} is a Carter diagram of the same Dynkin type.

Moreover, let Γ be a Carter diagram of Dynkin type. Then there exists a quiver Q which is mutation-equivalent to an orientation of the corresponding Dynkin diagram such that Γ is isomorphic to \overline{Q} if and only if Γ is cyclically orientable.

We shortly recall the concept of quiver mutation and the definition of a cyclically orientable graph in Section 3.

Given a crystallographic root system Φ and a Carter diagram Γ of the same Dynkin type as Φ , we extend work of Cameron–Seidel–Tsaranov [8] as well as Barot–Marsh [1] and show that Γ encodes a natural presentation of the corresponding Weyl group $W = W_{\Phi}$. More precisely, for vertices *i* and *j* of Γ we define $m_{ij} \coloneqq w_{ij} + 2$, where w_{ij} is the weight of *i* and *j*, that is, the number of edges connecting *i* and *j* in Γ . (Note that we possibly have $w_{ij} = 0$, that is, there is no edge between *i* and *j*.) Let $W(\Gamma)$ be the group with generators t_i , *i* a vertex of Γ , subject to the following relations:

(R1) $t_i^2 = 1$ for all vertices i of Γ ;

- (R2) $(t_i t_j)^{m_{ij}} = 1$ for all vertices $i \neq j$ of Γ ;
- (R3) for any chordless cycle

 $i_0 \xrightarrow{w_{i_0i_1}} i_1 \xrightarrow{w_{i_1i_2}} \dots \xrightarrow{w_{i_{d-2}i_{d-1}}} i_{d-1} \xrightarrow{w_{i_{d-1}i_0}} i_0,$

where either all weights are 1 or $w_{i_{d-1}i_0} = 2$, we have

$$(t_{i_0}t_{i_1}\cdots t_{i_{d-2}}t_{i_{d-1}}t_{i_{d-2}}\cdots t_{i_1})^2 = 1.$$

Theorem 1.2. Let Φ be a crystallographic root system and let Γ be a Carter diagram of the same Dynkin type as Φ . Then $W(\Gamma)$ is isomorphic to the Weyl group W_{Φ} .

We prove this result in Section 4. There we also discuss to what extent this result can be generalized to the non-crystallographic cases.

The result presented in Theorem 1.2 extends the results of [1] since we also consider diagrams which are not cyclically orientable. It also extends the results of [8] since we also include the non simply-laced cases and we give an explicit construction of the relevant diagrams in the infinite families A_n , B_n and D_n .

Notation. For $n \in \mathbb{N} = \{1, 2, ...\}$ we set $[n] \coloneqq \{1, ..., n\}$ and $[\pm n] \coloneqq \{\pm k \mid k \in [n]\}$. If G is a group and $g, h \in G$, we put $g^h \coloneqq hgh^{-1}$ for conjugation. As usual a graph Γ is a pair (Γ_0, Γ_1) ,

where Γ_0 is a finite set (the set of vertices) and $\Gamma_1 \subseteq \Gamma_0 \times \Gamma_0$ (set of edges). A subgraph Ψ is called full subgraph (or induced subgraph) if $\Psi_0 \subseteq \Gamma_0$ and $\Psi_1 = \Gamma_1 \cap (\Psi_0 \times \Psi_0)$.

Acknowledgement. The author would like to thank Robert Marsh and Sophiane Yahiatene for valuable comments on an earlier draft of this work.

2. Reflection Groups and Carter Diagrams

2.1. Reflection Groups and Root systems. We collect some facts about reflection groups and root systems as can be found in [13].

Let V be a (real) euclidean vector space with positive definite symmetric bilinear form (-|-). A reflection is a linear map $V \to V$ which sends some $\alpha \in V \setminus \{0\}$ to its negative and fixes the hyperplane α^{\perp} orthogonal to α . We denote such a reflection by s_{α} . It is given by

$$s_{\alpha}: V \to V, \ v \mapsto v - \frac{2(\alpha \mid v)}{(\alpha \mid \alpha)} \alpha.$$

A finite reflection group is a finite subgroup of the orthogonal group O(V) which is generated by reflections. Such a group acts (by reflections) on the ambient vector space V.

Let $W \leq O(V)$ be a finite reflection group. Each reflection $s_{\alpha} \in W$ determines a reflecting hyperplane α^{\perp} and a line $\mathbb{R}\alpha$ orthogonal to α^{\perp} . In the collection of these lines $\mathbb{R}\alpha$ induced by all reflections $s_{\alpha} \in W$, it is possible to select a collection of vectors which is stable under the action of W. This leads to the following definition:

Definition 2.1. A finite set Φ of nonzero vectors in V is called root system if

(R1) $\operatorname{span}_{\mathbb{R}}(\Phi) = V;$

(R2) $\Phi \cap \mathbb{R}\alpha = \{\pm \alpha\}$ for all $\alpha \in \Phi$;

(R3) $s_{\alpha}(\Phi) = \Phi$ for all $\alpha \in \Phi$.

The elements of Φ are called **roots** and we define the **rank** of Φ as the dimension of V.

Each finite reflection group can be realized as the group $\langle s_{\alpha} \mid \alpha \in \Phi \rangle$ for some root system Φ . We therefore write W_{Φ} for this group. Inside a root system Φ we always find a positive system Φ^+ which contains a unique simple system $\Delta \subseteq \Phi^+$; see [13, Ch.1.3].

Let $\Phi \neq \emptyset$ be a root system. Then Φ is reducible if $\Phi = \Phi_1 \cup \Phi_2$, where Φ_1 and Φ_2 are nonempty root systems such that $(\alpha \mid \beta) = 0$ whenever $\alpha \in \Phi_1$ and $\beta \in \Phi_2$. Otherwise Φ is called irreducible.

Given a simple system $\Delta \subseteq \Phi$, the group $W \coloneqq W_{\Phi}$ is generated by the set $S \coloneqq \{s_{\alpha} \mid \alpha \in \Delta\}$ subject to the relations

(1)
$$(s_{\alpha}s_{\beta})^{m(\alpha,\beta)} = 1 \ (\alpha,\beta\in\Delta),$$

where $m(\alpha, \beta)$ is the order of $s_{\alpha}s_{\beta}$ in W; see [13, Ch.1.9].

In general, a group having such a presentation is called Coxeter group. The pair (W, S) is called Coxeter system and S is called the set of simple reflections.

Moreover, note that all reflections in W_{Φ} are of the form s_{α} for some $\alpha \in \Phi$. We therefore call the set

$$T \coloneqq \{s_{\alpha} \mid \alpha \in \Phi\}$$

the set of reflections; see [13, Ch. 1.14].

The presentation of $W = W_{\Phi}$ given by (1) can be encoded in an undirected graph Γ with vertex set corresponding to Δ . Two vertices corresponding to $\alpha, \beta \in \Delta$ with $\alpha \neq \beta$ are joined

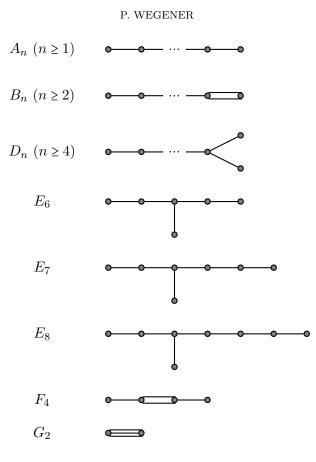


FIGURE 1. Dynkin diagrams.

by $m(\alpha, \beta) - 2$ edges if $m(\alpha, \beta) \ge 3$. The graph Γ is called **Coxeter graph**. If this graph is connected, the corresponding Coxeter system (W, S) is called **irreducible**. By abuse of notation, we sometimes just say that W is irreducible.

The irreducible Coxeter systems (W, S) with W a finite reflection group, are classified by their Coxeter diagrams; see [13, Section 2.4].

A reflection group W_{Φ} is called Weyl group and the root system Φ is called crystallographic if

(R4) $\frac{2(\alpha|\beta)}{(\beta|\beta)} \in \mathbb{Z}$ for all $\alpha, \beta \in \Phi$.

The irreducible Weyl groups are classified in terms of Dynkin diagrams, see Figure 1. When Φ is an irreducible crystallographic root system, there are at most two root lengths. Therefore roots are called **short** or **long**, depending on their respective lengths.

2.2. Reflection Length and Reflection Factorizations. Let $W = W_{\Phi}$ be a finite reflection group with root system Φ and set of reflections T. Each $w \in W$ is a product of reflections in T. We define

$$\ell_T(w) \coloneqq \min\{k \in \mathbb{Z}_{\geq 0} \mid w = s_{\beta_1} \cdots s_{\beta_k}, \ \beta_i \in \Phi\}$$

and call $\ell_T(w)$ the reflection length of w. If $w = s_{\beta_1} \cdots s_{\beta_k}$ with $\beta_i \in \Phi$, we call $(s_{\beta_1}, \ldots, s_{\beta_k})$ a reflection factorization for w. If in addition $k = \ell_T(w)$, we call $(s_{\beta_1}, \ldots, s_{\beta_k})$ to be reduced. We denote by $\operatorname{Red}_T(w)$ the set of all reduced reflection factorizations for w.

There is a geometric criterion for Weyl groups to decide whether a reflection factorization is reduced.

Theorem 2.2 (Carter's Lemma, [9, Lemma 3]). Let W_{Φ} be a Weyl group and $\beta_1, \ldots, \beta_k \in \Phi$. Then $\ell_T(s_{\beta_1} \cdots s_{\beta_k}) = k$ if and only if $\beta_1, \ldots, \beta_k \in \Phi$ are linearly independent.

Since the set T of reflections is closed under conjugation, there is a natural way to obtain new reflection factorizations from a given (not necessarily reduced) reflection factorization. The **braid group** on n strands, denoted \mathcal{B}_n , is the group with generators $\sigma_1, \ldots, \sigma_{n-1}$ subject to the relations

$$\sigma_i \sigma_j = \sigma_j \sigma_i \quad \text{for } |i-j| > 1,$$

$$\sigma_i \sigma_{i+1} \sigma_i = \sigma_{i+1} \sigma_i \sigma_{i+1} \quad \text{for } i = 1, \dots, n-2.$$

It acts on the set T^n of *n*-tuples of reflections as

$$\sigma_i(t_1,\ldots,t_n) = (t_1,\ldots,t_{i-1}, t_i t_{i+1} t_i, t_i, t_{i+2},\ldots,t_n),$$

$$\sigma_i^{-1}(t_1,\ldots,t_n) = (t_1,\ldots,t_{i-1}, t_{i+1}, t_{i+1} t_i t_{i+1}, t_{i+2},\ldots,t_n).$$

We call this action of \mathcal{B}_n on T^n the Hurwitz action and an orbit of this action a Hurwitz orbit. It is easy to see that this action restricts to the reduced reflection factorizations of a given element $w \in W$, that is, it restricts to the set $\operatorname{Red}_T(w)$ for each $w \in W$.

2.3. Admissible diagrams and Carter diagrams. Let W_{Φ} be a Weyl group. It is a nontrivial result of Carter [9, Theorem C] that each $w \in W_{\Phi}$ can be written as $w = w_1w_2$ with $w_1, w_2 \in W_{\Phi}$ involutions. Furthermore we can write

$$w_1 = s_{\beta_1} \cdots s_{\beta_k}, \ w_2 = s_{\beta_{k+1}} \cdots s_{\beta_{k+h}}$$

such that $\{\beta_1, \ldots, \beta_k\}$ and $\{\beta_{k+1}, \ldots, \beta_{k+h}\}$ are sets of mutually orthogonal roots and $\ell_T(w) = k + h$; see [9, Lemma 5]. Corresponding to such a factorization, Carter defines a graph Γ :

- (A) The vertices of Γ correspond to the roots $\beta_1 \dots, \beta_{k+h}$.
- (B) Two distinct roots β_i, β_j are joined by

$$\frac{2(\beta_i \mid \beta_j)}{(\beta_i \mid \beta_i)} \cdot \frac{2(\beta_j \mid \beta_i)}{(\beta_j \mid \beta_j)}.$$

edges.

Furthermore, the graph Γ is called an admissible diagram (for w) if each subgraph of Γ which is a cycle contains an even number of vertices. Admissible diagrams were classified by Carter; see [9, Section 5].

We extend Carter's definition as follows to all sets of linearly independent roots resp. to all reduced reflection factorizations.

Definition 2.3. Let W_{Φ} be a Weyl group with crystallographic root system Φ . To each set of linearly independent roots $\{\beta_1, \ldots, \beta_m\} \subseteq \Phi$ we associate a diagram Γ given by the conditions (A) and (B) above. We call Γ a **Carter diagram**. The type of Γ is defined to be the (Dynkin-)type of the smallest root subsystem $\Phi' \subseteq \Phi$ which contains $\{\beta_1, \ldots, \beta_m\}$.

Remark 2.4.

(a) For a set of roots $R \subseteq \Phi$ the smallest root subsystem $\Phi' \subseteq \Phi$ containing R is given by $W_R(R)$, where $W_R := \langle s_\alpha \mid \alpha \in R \rangle$. If Φ' is irreducible, then the Carter diagram associated to R is connected.

(b) A Carter diagram does not change if we replace a root by its corresponding negative root.

Example 2.5. Each Dynkin diagram is a Carter diagram. In fact, a Carter diagram without cycles is a Dynkin diagram. This is proved in [9, Lemma 8] for admissible diagrams, but the proof given there also works for arbitrary Carter diagrams.

Example 2.6. We consider a root system Φ of type D_4 . This can be realized as

$$\Phi = \{ \pm e_i \pm e_j \mid 1 \le i < j \le 4 \},\$$

where $\{e_1, e_2, e_3, e_4\}$ is the canonical base of \mathbb{R}^4 . The Carter diagram Γ_1 attached to the set of roots

$$R_1 \coloneqq \{e_1 - e_2, e_1 + e_2, e_2 - e_3, e_4 - e_1\} \subseteq \Phi$$

is given by the following diagram.



The smallest root subsystem of Φ containing R_1 is the root system Φ itself. Therefore Γ_1 is a Carter diagram of type D_4 .

On the other hand, the Carter diagram Γ_2 attached to the set of roots

$$R_2 \coloneqq \{e_1 - e_3, e_2 - e_3, e_3 - e_4\} \subseteq \Phi$$

is given by the following diagram.



The smallest root subsystem of Φ containing R_2 is

$$\{e_i - e_j \mid i \neq j, \ 1 \le i, j \le 4\} \subseteq \Phi$$

This system is of type A_3 and so is Γ_2 .

Remark 2.7. In the definition of a Carter diagram we demand the set of roots $R := \{\beta_1, \ldots, \beta_m\}$ to be linearly independent. By Carter's Lemma 2.2 this is equivalent to $s_{\beta_1} \cdots s_{\beta_m}$ being reduced. In particular, to each $w \in W_{\Phi}$ and each reduced reflection factorization $(s_{\beta_1}, \ldots, s_{\beta_m})$ of w, we have an associated Carter diagram Γ induced by the set $\{\beta_1, \ldots, \beta_m\}$. Therefore we can describe Carter diagrams entirely by reduced reflection factorizations. If $(s_{\beta_1}, \ldots, s_{\beta_m}) \in \operatorname{Red}_T(w)$, then the vertices of the diagram Γ correspond to the reflections s_{β_i} $(1 \le i \le m)$. By Carter's Lemma 2.2 there is an edge between s_{β_i} and s_{β_j} $(i \ne j)$ if and only if s_{β_i} and s_{β_j} do not commute. The number of edges between s_{β_i} and s_{β_j} is given by $m_{ij} - 2$, where m_{ij} is the order of $s_{\beta_i} s_{\beta_j}$. In this case we also call Γ a Carter diagram associated to w, or more precisely a Carter diagram associated to $(s_{\beta_1}, \ldots, s_{\beta_m})$. The linear independence of R also implies that the root subsystem $\Phi' := W_R(R)$ is of rank m and by [4, Theorem 1.1] we have $W_{\Phi'} = \langle s_{\beta_1}, \ldots, s_{\beta_m} \rangle$.

Carter diagrams are invariant under conjugation in the following sense.

 $\mathbf{6}$

Lemma 2.8. Let W_{Φ} be a Weyl group with crystallographic root system Φ , $w \in W_{\Phi}$ and $(s_{\beta_1}, \ldots, s_{\beta_m}) \in \operatorname{Red}_T(w)$. Then $(s_{\beta_1}, \ldots, s_{\beta_m})$ (resp. $\{\beta_1, \ldots, \beta_m\}$) and $(s_{\beta_1}^x, \ldots, s_{\beta_m}^x) \in \operatorname{Red}_T(w^x)$ (resp. $\{x(\beta_1), \ldots, x(\beta_m)\}$) yield the same Carter diagram for all $x \in W_{\Phi}$.

Proof. We have $s_{\beta_i}^x = s_{x(\beta_i)}$ and $(\beta_i \mid \beta_j) = (x(\beta_i) \mid x(\beta_j))$, hence

$$\frac{2(\beta_i \mid \beta_j)}{(\beta_i \mid \beta_i)} \cdot \frac{2(\beta_j \mid \beta_i)}{(\beta_j \mid \beta_j)} = \frac{2(x(\beta_i) \mid x(\beta_j))}{(x(\beta_i) \mid x(\beta_i))} \cdot \frac{2(x(\beta_j) \mid x(\beta_i))}{(x(\beta_j) \mid x(\beta_j))}$$

Definition 2.9. Let $W = W_{\Phi}$ be a finite reflection group with root system Φ of rank n. An element $w \in W$ is called **quasi-Coxeter element** if there exists a reduced reflection factorization $(s_{\beta_1}, \ldots, s_{\beta_n}) \in \text{Red}_T(w)$ such that $\langle s_{\beta_1}, \ldots, s_{\beta_n} \rangle = W$.

A very important example of a quasi-Coxeter element is the following: An element $c \in W$ is called Coxeter element if there exists a simple system $\{\alpha_1, \ldots, \alpha_n\} \subseteq \Phi$ such that $c = s_{\alpha_1} \cdots s_{\alpha_n}$.

Remark 2.10.

- (a) Given a crystallographic root system Φ , the Carter diagrams of the same type as Φ are precisely the Carter diagrams attached to reduced reflection factorizations of quasi-Coxeter elements in W_{Φ} (see also Remark 2.7).
- (b) Baumeister and the author give in [4] another characterization of quasi-Coxeter elements in terms of bases of the (co-)root lattice.

Example 2.11. Let Φ be a root system of type A_n and $\{\alpha_1, \ldots, \alpha_n\} \subseteq \Phi$ a simple system. Then $c = s_{\alpha_1} \cdots s_{\alpha_n}$ is a Coxeter element. The Carter diagram associated to $\{\alpha_1, \ldots, \alpha_n\}$ resp. to $(s_{\alpha_1}, \ldots, s_{\alpha_n}) \in \text{Red}_T(c)$ is the Dynkin diagram of type A_n . Applying the Hurwitz action yields

$$(\sigma_1 \cdots \sigma_{n-1})(\sigma_2 \cdots \sigma_{n-1}) \cdots \sigma_{n-1}(s_{\alpha_1}, \dots, s_{\alpha_n}) = (s_{\alpha_n}^{s_{\alpha_1} \cdots s_{\alpha_{n-1}}}, \dots, s_{\alpha_2}^{s_{\alpha_1}}, s_{\alpha_1})$$
$$= (s_{\alpha_1 + \dots + \alpha_n}, \dots, s_{\alpha_1 + \alpha_2}, s_{\alpha_1}) \in \operatorname{Red}_T(c).$$

The Carter diagram associated to the set $\{\alpha_1 + \dots + \alpha_n, \dots, \alpha_1 + \alpha_2, \alpha_1\}$ resp. to the reduced reflection factorization $(s_{\alpha_n}^{s_{\alpha_1} \dots s_{\alpha_{n-1}}}, \dots, s_{\alpha_2}^{s_{\alpha_1}}, s_{\alpha_1}) \in \text{Red}_T(c)$ is the complete graph on n vertices.

The following lemma allows us to investigate Carter diagrams via quasi-Coxeter elements in irreducible Weyl groups.

Lemma 2.12. Each Carter diagram is the disjoint union of connected Carter diagrams associated to reduced reflection factorizations of quasi-Coxeter elements in irreducible Weyl groups.

Proof. Let $W = W_{\Phi}$ be a Weyl group with crystallographic root system Φ . Consider a set of linearly independet roots $R := \{\beta_1, \ldots, \beta_m\} \subseteq \Phi$ and put $\Phi' := W_R(R)$. By [4, Theorem 1.1] $s_{\beta_1} \cdots s_{\beta_m}$ is a quasi-Coxeter element in $W_{\Phi'}$. We can decompose Φ' as $\Phi' = \Phi_1 \cup \cdots \cup \Phi_k$ such that W_{Φ_i} is irreducible and such that the Φ_i are pairwise orthogonal. Again by [4, Theorem 1.1], we have $\Phi_i = W_{R_i}(R_i)$ with $R_i := \Phi_i \cap R$. Therefore each connected component of the Carter diagram attached to $\{\beta_1, \ldots, \beta_m\}$ is given by a Carter diagram associated to the reduced reflection factorization of a quasi-Coxeter element in W_{Φ_i} for some $i \in [k]$.

2.4. Construction of Carter diagrams. The aim of this section is to give a procedure of constructing all possible Carter diagrams of types A_n , B_n and D_n . For the exceptional types we will provide a complete list based on computations.

2.4.1. Carter diagrams of type A_n . Let $n \ge 1$ be an integer. For the type A_n we will use a result of Kluitmann [16]. It is well known that the Weyl group W of type A_n can be identified with the symmetric group Sym([n+1]). In this setting the set of reflections can be identified with the set of transpositions. As in [16] we define for $m \ge n$ and $w \in W$ the following (possibly empty) sets

$$\Xi^{n,m} \coloneqq \{(t_1,\ldots,t_m) \mid t_i \in \operatorname{Sym}([n+1]) \text{ a transposition, } \langle t_1,\ldots,t_m \rangle = \operatorname{Sym}([n+1]) \}$$
$$\Xi^{n,m}_w \coloneqq \{(t_1,\ldots,t_m) \in \Xi^{n,m} \mid w = t_1 \cdots t_m \}.$$

Remark 2.13. In type A_n each quasi-Coxeter element is a Coxeter element and Coxeter elements correspond to (n + 1)-cycles in Sym([n + 1]) [3, Remark 6.6]. If c is a (n + 1)-cycle in Sym([n + 1]), then $\Xi_c^{n,n} = \text{Red}_T(c)$, where T is the set of transpositions in Sym([n + 1]). Moreover, we have

$$\Xi^{n,n} = \bigcup_{(n+1)-\text{cycle } c} \operatorname{Red}_T(c).$$

For each element $(t_1, \ldots, t_m) \in \Xi^{n,m}$, Kluitmann defines a graph as follows:

- The vertices correspond to the set $\{t_1, \ldots, t_m\}$.
- Two vertices corresponding to t_i and t_j are connected by an edge if $t_i t_j \neq t_j t_i$.

We call such a diagram a Kluitmann diagram. Denote by $\mathcal{A}^{n,m}$ (resp. by $\mathcal{A}^{n,m}_w$ for $w \in$ Sym([n+1])) the set of Kluimann diagrams given by the elements of $\Xi^{n,m}$ (resp. the elements of $\Xi^{n,m}_w$). As a direct consequence of our definitions of Carter diagrams and Kluitmann diagrams, we obtain:

Proposition 2.14. The set of Carter diagrams of type A_n is given by the set $\mathcal{A}^{n,n}$.

Kluitmann provides a procedure to construct all diagrams in $\mathcal{A}^{n,m}$.

Theorem 2.15 (Kluitmann, [16, Theorem 1]). The following construction yields all elements in $\mathcal{A}^{n,m}$:

- (a) Choose $m' \in \mathbb{N}$ with $n \leq m' \leq m$. Take any connected graph Γ on m' vertices with Γ the union of subgraphs $\Gamma_1, \ldots, \Gamma_k$ such that:
 - (i) $\Gamma_1, \ldots, \Gamma_k$ are complete graphs.
 - (ii) Γ_i and Γ_j $(i \neq j)$ intersect in at most one vertex.
 - (iii) Every vertex of Γ belongs to at most two of the subgraphs Γ_i .
 - (iv) $\sum_{i=1}^{k} (|\Gamma_i| 1) = (m' 1) + (m' n).$

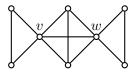
(b) Attach additional vertices $v_1, v_2, \ldots, v_{m-m'}$ to Γ by the following procedure: Suppose that $\Psi \coloneqq \Gamma \cup \{v_1, \ldots, v_\ell\}$, with v_1, \ldots, v_ℓ already attached to Γ . Choose a vertex v of Ψ , and define v_{k+1} to be its "duplication", that is v and v_{k+1} are connected with exactly the same vertices; there is no edge between v and v_{k+1} .

Corollary 2.16 (Carter diagrams of type A_n). The Carter diagrams of type A_n are given by the set $\mathcal{A}^{n.n}$. More precisely, a Carter diagram of type A_n is a connected graph Γ on n vertices which is the union of subgraphs $\Gamma_1, \ldots, \Gamma_k$ such that:

- (i) $\Gamma_1, \ldots, \Gamma_k$ are complete graphs.
- (ii) Γ_i and Γ_j $(i \neq j)$ intersect in at most one vertex.
- (iii) Every vertex of Γ belongs to at most two of the subgraphs Γ_i .
- (iv) $\sum_{i=1}^{k} (|\Gamma_i| 1) = n 1.$

Remark 2.17. Note that a complete graph cannot be written as the union of proper subgraphs such that the properties (i)-(iv) of Corollary 2.16 hold. As a consequence, we obtain that the descomposition $\Gamma = \Gamma_1 \cup \ldots \cup \Gamma_k$ given by Corollary 2.16 is unique up to permutation of the factors.

Example 2.18. By Corollary 2.16, the graph



is a Carter diagram of type A_8 . To see this, let Γ_1 and Γ_2 be the complete graphs on three vertices intersecting the complete graph Γ_3 on four vertices in the center of the picture in the vertices v and w, respectively.

2.4.2. Carter diagrams of type B_n . Let W_{Φ} be a Weyl group with Φ of type B_n . It is well known (see for instance [5, Chapter 8.1]) that W_{Φ} can be realized by signed permutations, that is, as the group

$$S_n^B \coloneqq \{\pi \in \operatorname{Sym}([\pm n]) \mid \pi(-i) = -\pi(i)\},\$$

where the group operation is given by composition. The set of reflections can be identified with the set

(2)
$$T_n^B \coloneqq \{(i,j)(-i,-j) \mid 1 \le i < |j| \le n\} \cup \{(i,-i) \mid i \in [n]\}$$

The group homomorphism

$$\theta: \operatorname{Sym}([n]) \to \operatorname{Aut}(\mathbb{Z}_2^n)$$
$$\pi \mapsto [\mathbb{Z}_2^n \to \mathbb{Z}_2^n, (d_1, \dots, d_n) \mapsto (d_{\pi(1)}, \dots, d_{\pi(n)})]$$

yields an isomorphism

$$S_n^B \cong \mathbb{Z}_2^n \rtimes_{\theta} \operatorname{Sym}([n]).$$

For our purposes and for later use we state this isomorphism explicitly on the generating set T_n^B of S_n^B given in (2). Let $i, j \in \mathbb{N}$ with i < j:

(3)

$$\varphi_B : S_n^B \to \mathbb{Z}_2^n \rtimes_{\theta} \operatorname{Sym}([n])$$

$$(i, j)(-i, -j) \mapsto (0, (i, j))$$

$$(i, -j)(-i, j) \mapsto (e_i + e_j, (i, j))$$

$$(i, -i) \mapsto (e_i, \operatorname{id})$$

We will now describe how to obtain all Carter diagrams of type B_n by describing all Carter diagrams of reduced reflection factorizations of quasi-Coxeter elements in S_n^B (see also Remark 2.7). Note that in type B_n each quasi-Coxeter element is a Coxeter element [3, Lemma 6.4]. Therefore let (t_1, \ldots, t_n) be a reduced reflection factorization of a Coxeter element. By Lemma 2.8 and by the proof of [3, Lemma 6.4] we can assume that

$$\{t_1,\ldots,t_n\} = \{(1,-1),(2,i_2)(-2,-i_2),\ldots,(n,i_n)(-n,-i_n)\} =: R,$$

where $i_j \in \{1, \ldots, j-1\}$ for each $j \in \{2, \ldots, n\}$. Put

$$R' \coloneqq \{(2, i_2)(-2, -i_2), \dots, (n, i_n)(-n, -i_n)\} \subseteq R.$$

Proposition 2.19. The Carter diagram on vertex set R' is (isomorphic to) a Carter diagram of type A_{n-1} .

Proof. Two elements $(j, i_j)(-j, -i_j), (k, i_k)(-k, -i_k) \in R'$ commute in S_n^B if and only if (j, i_j) and (k, i_k) commute in Sym([n]). The set $\{(2, i_2), \ldots, (n, i_n)\}$ generates Sym([n]) and therefore yields a Carter diagram of type A_{n-1} .

Denote by Γ' the Carter diagram induced by R' and let $\{k_1, \ldots, k_\ell\}$ be the subset of $\{2, \ldots, n\}$ such that $i_{k_j} = 1$ for all $j \in [\ell]$. By property (i) in Corollary 2.16, the graph Γ' decomposes as the union of complete graphs.

Proposition 2.20. The full subgraph Γ'' of Γ' on vertex set

$$R'' \coloneqq \{(k_1, 1)(-k_1, -1), \dots, (k_{\ell}, 1)(-k_{\ell}, -1)\} \subseteq R'$$

is one of the complete graphs in the decomposition of Γ' .

Proof. It is easy to see that Γ'' is a complete graph. Therefore the assertion is true if R' = R''. Thus assume that $R'' \not\subseteq R'$. To show that Γ'' respects the properties (i)-(iv) of Corollary 2.16 it is enough to show that Γ'' is connected by exactly one edge with the rest of the graph Γ' . Since Γ' is connected there exists at least one of those edges. Now assume that there exists $(i, i_j)(-i, -i_j) \in R' \setminus R''$ and $p, q \in [\ell], p \neq q$ such that $(i, i_j)(-i, -i_j)$ is connected to both $(k_p, 1)(-k_p, -1) \in R''$ and $(k_q, 1)(-k_q, -1) \in R''$ by an edge. This implies that $\{i, i_j\} = \{k_p, k_q\}$ and therefore $(k_p, 1)(-k_p, -1)^{(k_q, 1)(-k_q, -1)} = (i, i_j)(-i, -i_j)$, contradicting the fact that $\langle R \rangle = S_n^B$.

Let Γ be the Carter diagram on vertex set R. By Proposition 2.19 the induced subgraph Γ' on vertex set R' is a Carter diagram of type A_{n-1} . This graph is described by the construction in Section 2.4.1. By Proposition 2.20 the induced subgraph Γ'' of Γ' on vertex set R'' is a complete graph in the decomposition of Γ' . The element $(1, -1) \in R$ commutes with all elements in $R' \setminus R''$ and does not commute with any element in R''. The full subgraph of Γ on vertex set $R'' \cup \{(1, -1)\}$ is a complete graph on $\ell + 1$ vertices. Denote by $\Gamma^{(1)}$ the graph obtained from Γ by suppressing the weights of the edges (that is, all weights are equal to 1). Our previous arguments show that $\Gamma^{(1)}$ is a Carter diagram of type A_n . The element $(1, -1) \in R$ corresponds to a reflection s_{α} in W_{Φ} with $\alpha \in \Phi$ a short root. All elements in $R \setminus \{(1, -1)\}$ correspond to reflections s_{β} with $\beta \in \Phi$ a long root. Therefore all edges in Γ adjacent with the vertex corresponding to (1, -1) have the weight 2.

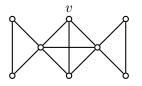
We summarize our construction:

Theorem 2.21 (Carter diagrams of type B_n). All Carter diagrams of type B_n are obtained by the following construction:

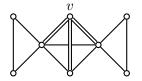
- Take any possible Carter diagram Γ of type A_n .
- Take any vertex v of Γ such that $\Gamma \setminus \{v\}$ is still connected.
- All edges adjacent with v have weight 2.

We call v the distinguished vertex of Γ .

Example 2.22. Consider the type A_n Carter diagram from Example 2.18.



If we remove the vertex v, then the diagram is still connected. We choose v to be the distinguished vertex. The resulting type B_n Carter diagram is the following one.



2.4.3. Carter diagrams of type D_n . Let W_{Φ} be a Weyl group of type D_n . It is well known (see for instance [5, Chapter 8.2]) that W_{Φ} can be realized as the group of even signed permutations. We denote this group by S_n^D . For our purposes it will be convenient to see S_n^D as the subgroup of S_n^B generated by the set

(4)
$$T_n^D \coloneqq \{(i,j)(-i,-j) \mid 1 \le i < |j| \le n\}.$$

The set T_n^D can also be identified with the set of reflections for S_n^D . We denote by φ_D the restriction of the map φ_B given in (3) to the subgroup $S_n^D \leq S_n^B$. Further we put $\varphi \coloneqq \operatorname{pr}_2 \circ \varphi_D$, where

$$\operatorname{pr}_2: \mathbb{Z}_2^n \rtimes_{\theta} \operatorname{Sym}([n]) \to \operatorname{Sym}([n]), (d, \pi) \mapsto \pi,$$

and

 $\Xi_{D_n} \coloneqq \{(t_1,\ldots,t_n) \mid t_i \in T_n^D, \langle t_1,\ldots,t_n \rangle = S_n^D \}.$

Note that for $i, j \in \mathbb{N}$ with i < j we have $\varphi((i, j)(-i, -j)) = \varphi((i, -j)(-i, j)) = (i, j)$. Therefore and since φ is surjective, φ induces a map

 $\overline{\varphi}: \Xi_{D_n} \to \Xi^{n-1,n}, \ (t_1, \dots, t_n) \mapsto (\varphi(t_1), \dots, \varphi(t_n)).$

This map is well defined. Since the tuple (t_1, \ldots, t_n) generates the group S_n^D and since φ is surjective, the tuple $(\varphi(t_1), \ldots, \varphi(t_n))$ generates the group Sym([n]). Therefore $\varphi(t_1) \cdots \varphi(t_n)$ is quasi-Coxeter, hence an *n*-cycle (see [3, Lemma 6.3]).

The aim of this section is to show the following.

1

Theorem 2.23 (Carter diagrams of type D_n). All Carter diagrams of type D_n are given by the set $\mathcal{A}^{n-1,n}$.

In particular, Theorem 2.15 provides a procedure to construct all Carter diagrams of type D_n .

The strategy of the proof is the following: Each Carter diagram of type D_n is the Carter diagram of a reduced reflection factorization in Ξ_{D_n} . We first show that Carter diagrams are preserved under the map $\overline{\varphi}$. We then complete the proof of Theorem 2.23 by showing that $\overline{\varphi}$ is surjective. We state these observations separately.

Proposition 2.24. Carter diagrams are preserved under the map $\overline{\varphi}$, that is, if $(t_1, \ldots, t_n) \in \Xi_{D_n}$ then the Carter diagram associated to (t_1, \ldots, t_n) is the same as the Kluitmann diagram associated to $(\varphi(t_1), \ldots, \varphi(t_n)) \in \Xi^{n-1,n}$.

Proposition 2.25. The map $\overline{\varphi}$ is surjective.

Definition 2.26. For a reflection $t = (i, j)(-i, -j) \in T_n^B$ (resp. $t = (i, -i) \in T_n^B$) we define the support of t as

 $supp(t) := \{|i|, |j|\} \text{ (resp. } supp(t) := \{|i|\}.\text{).}$

Proof of Proposition 2.24. Let $(t_1, \ldots, t_n) \in \Xi_{D_n}$ and $i, j \in [n]$ with i < j. We have to show that there is an edge between t_i and t_j in the Carter diagram associated to (t_1, \ldots, t_n) if and only if there is an edge between $\varphi(t_i)$ and $\varphi(t_j)$ in the Kluitmann diagram associated to $(\varphi(t_1), \ldots, \varphi(t_n))$.

Let us first assume that there is an edge between t_i and t_j . By Carter's Lemma 2.2 this is equivalent to $t_i t_j \neq t_j t_i$. We conclude

$$t_i t_j \neq t_j t_i \text{ and } t_i \neq t_j \iff |\operatorname{supp}(t_i) \cap \operatorname{supp}(t_j)| = 1$$
$$\Leftrightarrow |\operatorname{supp}(\varphi(t_i)) \cap \operatorname{supp}(\varphi(t_j))| = 1$$
$$\Leftrightarrow \varphi(t_i)\varphi(t_j) \neq \varphi(t_j)\varphi(t_i) \text{ and } \varphi(t_i) \neq \varphi(t_j),$$

that is, $\varphi(t_i)$ and $\varphi(t_i)$ are connected by an edge in the Kluitmann diagram.

Now consider the case that there is no edge between t_i and t_j . This is equivalent to

 $|\operatorname{supp}(t_i) \cap \operatorname{supp}(t_j)| \in \{0, 2\}.$

By the definition of φ we have

$$\operatorname{supp}(t_i) \cap \operatorname{supp}(t_j) = \operatorname{supp}(\varphi(t_i)) \cap \varphi(\operatorname{supp}(t_j)).$$

Hence there is no edge between t_i and t_j if and only if there is no edge between $\varphi(t_i)$ and $\varphi(t_j)$.

As a preparation for the proof of Proposition 2.25 we show:

Lemma 2.27. The map $\overline{\varphi}$ is equivariant with respect to the Hurwitz action.

Proof. Let
$$\underline{t} := (t_1, \ldots, t_i, t_{i+1}, \ldots, t_n) \in \Xi_{D_n}$$
 and $i \in [n-1]$. It is enough to show that $\sigma_i(\overline{\varphi}(\underline{t})) = \overline{\varphi}(\sigma_i(\underline{t})).$

Let $t_i = (k_1, \ell_1)(-k_1, -\ell_1)$ and $t_{i+1} = (k_2, \ell_2)(-k_2, -\ell_2)$ with $1 \le k_j < |\ell_j| \le n$ for $j \in \{1, 2\}$.

Let us first assume that $t_i t_{i+1} = t_{i+1} t_i$. Then $\sigma_i(\underline{t}) = (\dots, t_{i+1}, t_i, \dots)$, thus $\overline{\varphi}(\sigma_i(\underline{t})) = (\dots, (k_2, |\ell_2|), (k_1, |\ell_1|), \dots)$. On the other hand we have

$$\sigma_i(\overline{\varphi}(\underline{t})) = \sigma_i(\ldots, (k_1, |\ell_1|), (k_2, |\ell_2|), \ldots) = (\ldots, (k_2, |\ell_2|)^{(k_1, |\ell_1|)}, (k_1, |\ell_1|), \ldots).$$

But $(k_2, |\ell_2|)^{(k_1, |\ell_1|)} = (k_2, |\ell_2|)$, since $|\operatorname{supp}(t_i) \cap \operatorname{supp}(t_{i+1})| \in \{0, 2\}$ (see also the proof of Proposition 2.24). Hence $\sigma_i(\overline{\varphi}(\underline{t})) = \overline{\varphi}(\sigma_i(\underline{t}))$.

Now assume that t_i and t_{i+1} do not commute. This implies $|\operatorname{supp}(t_i) \cap \operatorname{supp}(t_{i+1})| = 1$. Let us assume that $\ell_1 = k_2$ (the other cases can be treated analogously). Then

$$\overline{\varphi}(\sigma_i(\underline{t})) = \overline{\varphi}(\dots, (k_2, \ell_2)(-k_2, -\ell_2)^{(k_1, \ell_1)(-k_1, -\ell_1)}, (k_1, \ell_1)(-k_1, -\ell_1), \dots)$$

$$= \overline{\varphi}(\dots, (k_2, \ell_2)(-k_2, -\ell_2)^{(k_1, k_2)(-k_1, -k_2)}, (k_1, k_2)(-k_1, -k_2), \dots)$$

$$= \overline{\varphi}(\dots, (k_1, \ell_2)(-k_1, -\ell_2), (k_1, k_2)(-k_1, -k_2), \dots)$$

$$= (\dots, (k_1, |\ell_2|), (k_1, k_2), \dots)$$

and

$$\sigma_{i}(\overline{\varphi}(\underline{t})) = \sigma_{i}(\dots, (k_{1}, |\ell_{1}|), (k_{2}, |\ell_{2}|), \dots)$$

= $\sigma_{i}(\dots, (k_{1}, k_{2}), (k_{2}, |\ell_{2}|), \dots)$
= $(\dots, (k_{2}, |\ell_{2}|)^{(k_{1}, k_{2})}, (k_{1}, k_{2}), \dots)$
= $(\dots, (k_{1}, |\ell_{2}|), (k_{1}, k_{2}), \dots)$

Proof of Proposition 2.25. Let $(\tau_1, \ldots, \tau_n) \in \Xi^{n-1,n}$ be arbitrary. By Lemma 2.27 and by [17, Corollary 1.4], we can apply the Hurwitz action and assume that

(5)
$$\tau_{n-1} = \tau_n \text{ and } \langle \tau_1, \dots, \tau_{n-1} \rangle = \operatorname{Sym}([n]).$$

Let $\tau_i = (k_i, \ell_i)$ with $k_i, \ell_i \in [n]$ and $k_i < \ell_i$ for all $i \in [n-1]$. Put

$$\overline{\tau}_i := (k_i, \ell_i)(-k_i, -\ell_i) \text{ for } 1 \le i \le n - 1,$$

$$\overline{\tau}_n := (k_{n-1}, -\ell_{n-1})(-k_{n-1}, \ell_{n-1}).$$

Since $\varphi(\overline{\tau}_i) = \tau_i$ for all $i \in [n]$, it remains to show that $(\overline{\tau}_1, \ldots, \overline{\tau}_{n-1}, \overline{\tau}_n) \in \Xi_{D_n}$, that is

$$W \coloneqq \langle \overline{\tau}_1, \dots, \overline{\tau}_{n-1}, \overline{\tau}_n \rangle = S_n^D.$$

Equivalentely, we have to show that $\varphi_D(W) \cong \mathbb{Z}_2^{n-1} \rtimes_{\theta} \operatorname{Sym}([n])$, where we identify \mathbb{Z}_2^{n-1} with the subgroup $\{(d_1, \ldots d_n) \in \mathbb{Z}_2^n \mid d_1 + \ldots + d_n \text{ is even}\} \leq \mathbb{Z}_2^n$. We have

$$\varphi_D(\overline{\tau}_i) = (0, \tau_i) \text{ for } 1 \le i \le n - 1,$$

$$\varphi_D(\overline{\tau}_n) = (e_{k_{n-1}} + e_{\ell_{n-1}}, \tau_{n-1}).$$

Choose $\pi \in \text{Sym}([n])$ with $\pi(k_{n-1}) = 1$ and $\pi(\ell_{n-1}) = 2$. By (5) there exist $i_1, \ldots, i_m \in [n-1]$ with $\pi = \tau_{i_1} \cdots \tau_{i_m}$.

$$((0,\tau_{i_1}),\ldots,(0,\tau_{i_m})) \cdot (e_{k_{n-1}} + e_{\ell_{n-1}},\tau_{n-1}) = (0,\pi) \cdot (e_{k_{n-1}} + e_{\ell_{n-1}},\tau_{n-1})$$
$$= (e_{\pi(k_{n-1})} + e_{\pi(\ell_{n-1})},\pi\tau_{n-1})$$
$$= (e_1 + e_2,\pi\tau_{n-1}) \in \varphi_D(W).$$

By (5) we have $(0, (\pi \tau_{n-1})^{-1}(1, 2)) \in \varphi_D(W)$. Therefore we obtain

$$(e_1 + e_2, \pi\tau_{n-1}) \cdot (0, (\pi\tau_{n-1})^{-1}(1, 2)) = ((e_1 + e_2) + \theta(\pi\tau_{n-1})(0), (\pi\tau_{n-1})(\pi\tau_{n-1})^{-1}(1, 2))$$
$$= (e_1 + e_2, (1, 2)) \in \varphi_D(W).$$

By (5) we have $(0, (i, i + 1)) \in \varphi_D(W)$ for all $i \in [n - 1]$. These elements together with the element $(e_1 + e_2, (1, 2)) \in \varphi_D(W)$ are a generating set of $\mathbb{Z}_2^{n-1} \rtimes_{\theta} \operatorname{Sym}([n])$.

2.4.4. Carter diagrams of exceptional types. We list all non-admissible Carter diagrams of the exceptional types E_6 and F_4 in Figure 2 and Figure 5, respectively. The admissible ones can be found in [9]. The only Carter diagram of type G_2 is the corresponding Dynkin diagram. For type E_7 there are up to isomorphism 233 Carter diagrams, some examples are shown in Figure 3. For type E_8 there are up to isomorphism 1242 Carter diagrams, one example is shown in Figure 4. The complete lists for the types E_7 and E_8 can be found on the author's webpage:

http://www-user.rhrk.uni-kl.de/~wegener/

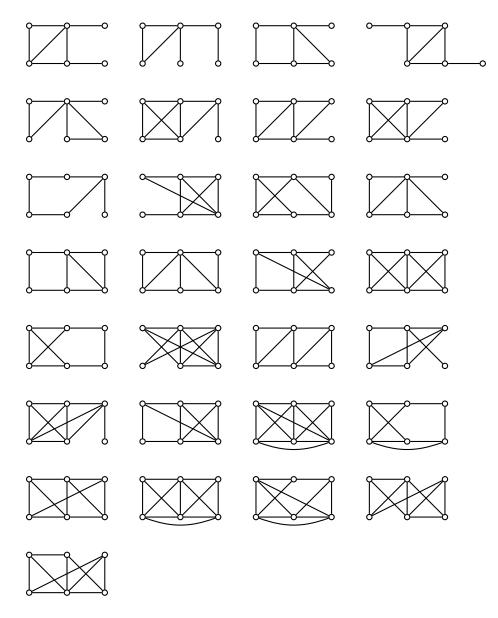


FIGURE 2. Non-admissible Carter diagrams of type E_6

14

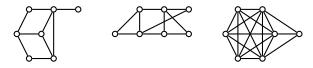


FIGURE 3. Examples of Carter diagrams of type E_7



FIGURE 4. A Carter diagram of type E_8



FIGURE 5. Non-admissible Carter diagrams of type F_4

Remark 2.28. Let us explain how we carried out the computations to obtain all Carter diagrams (up to isomorphism) of an exceptional type $X_n \in \{E_6, E_7, E_8, F_4\}$. By Remark 2.7 we just have to consider Carter diagrams associated to reduced reflection factorizations of quasi Coxeter elements in a Coxeter group of type X_n . By Lemma 2.8, we just have to consider one fixed quasi-Coxeter element for each conjugacy class. Given a quasi-Coxeter element w, all reduced reflection factorizations of w are precisely given by the Hurwitz orbit of one given reduced reflection factorization [3, Theorem 1.1]. The programs to carry out these computations in GAP [11] can be found at:

https://www.math.uni-bielefeld.de/~baumeist/Dual-Coxeter/dual-Coxeter.html Given a reduced reflection factorization (t_1, \ldots, t_n) , the computation of the Carter diagram associated to this factorization is easily done by computing the order of $t_i t_j$ for all $1 \le i < j \le n$. Finally we used Sage [19] to obtain the complete list of Carter diagrams up to isomorphism. Sage provides the command "G.is_isomorphic(H)" to check whether two graphs G and H are isomorphic.

3. Quiver Mutation

The aim of this section is to establish a connection between Carter diagrams and the mutation classes of Dynkin quivers. Namely we prove Theorem 1.1 in this section

Quiver mutation appears as an important concept in the theory of cluster algebras. We will shortly review the necessary definitions. A quiver $Q = (Q_0, Q_1, s, t)$ is a directed graph on vertex set Q_0 , edges given by the set Q_1 and maps $s, t : Q_1 \to Q_0$ such that $s(\alpha) = i$ and $t(\alpha) = j$ whenever $\alpha \in Q_1$ is an arrow from $i \in Q_0$ to $j \in Q_0$.

We will assume throughout that quivers do not have loops or 2-cycles.

Definition 3.1. Let $Q = (Q_0, Q_1, s, t)$ be a quiver. The mutation at vertex $k \in Q_0$ is the quiver $\mu_k(Q) = (Q_0^*, Q_1^*, s^*, t^*)$ obtained as follows:

- all arrows incident with k are reversed (that is, $s^*(\alpha) = t(\alpha)$ and $t^*(\alpha) = s(\alpha)$ for all $\alpha \in Q_1$ incident with k);
- whenever $i, j \in Q_0$ are such that there are m > 0 arrows from i to k (in Q) and n > 0 arrows from k to j (in Q), first add mn arrows from i to j. Then remove a maximal number of 2-cycles.

Definition 3.2. Let Γ be an undirected graph.

- (a) A cycle in Γ is a subgraph which is isomorphic to the graph on vertex set [n] whose edges are $(1,2), \ldots, (n-1,n), (n,1)$.
- (b) A full subgraph of Γ which is a cycle is called **chordless cycle**.
- (c) The graph Γ is called cyclically orientable if it admits an orientation in which every chordless cycle of Γ is cyclically oriented.

Example 3.3. None of the graphs in Figure 3 is cyclically orientable. For instance, this can be easily seen by using a criterion provided by Gurvich [12].

We divide the proof of Theorem 1.1 into three parts. Since the types A_n and B_n are closely related, we prove them together. Then we will prove Theorem 1.1 for the type D_n . Lastly we treat the exceptional types.

Definition 3.4. Let Γ be a graph (possibly directed or with weighted edges). Let v be a vertex of Γ . We define the valency of v, denoted by val(v), to be the number of vertices of Γ which are connected by a (directed or weighted) edge with v.

For example, in both graphs shown in Example 2.22 we have val(v) = 3.

Proposition 3.5. Theorem 1.1 is true for type A_n (resp. type B_n).

More precisely, let Q be a quiver which is mutation-equivalent to an orientation of the Dynkin diagram of type A_n (resp. B_n). Then the underlying undirected graph \overline{Q} is a Carter diagram of type A_n (resp. B_n).

Moreover, let Γ be a Carter diagram of type A_n (resp. B_n). Then there exists a quiver Q which is mutation-equivalent to an orientation of the Dynkin diagram of type A_n (resp. B_n) such that Γ is isomorphic to \overline{Q} if and only if Γ is cyclically orientable.

Proof. We begin with the A_n -case. By [7] the mutation class of quivers of type A_n is given by the connected quivers on n vertices such that the following properties hold:

- (I) All non-trivial cycles are oriented and of length 3.
- (II) A vertex has valency at most 4.
- (III) If a vertex has valency 4, then two of its adjacent arrows belong to one 3-cycle, the other two belong to another 3-cycle.
- (IV) If a vertex has valency 3, then two of its adjacent arrows belong to a 3-cycle, the third arrow does not belong to another cycle.

Let Q be a quiver on n vertices fulfilling the properties (I)-(IV) above. By Corollary 2.16 we have to show that \overline{Q} belongs to $\mathcal{A}^{n,n}$, that is \overline{Q} fulfills the properties (i)-(iv) of Corollary 2.16. The claim is obvious for n = 1. So let n > 1. By (I) we conclude that we can write Γ as the union

$$\Gamma = \Gamma_1 \cup \cdots \cup \Gamma_k \ (k \in \mathbb{N}),$$

where each Γ_i is a complete graph on two or three vertices, $\Gamma_i \notin \Gamma_j$ for $i \neq j$ and k is minimal (that is, for instance, we exclude the possibility that the union of three complete graphs on two vertices is a complete graph on three vertices).

Let $i \neq j$ be such that $\Gamma_i \cap \Gamma_j \neq \emptyset$ and let v be a vertex in $\Gamma_i \cap \Gamma_j$. By the previous arguments and by (II) we have $2 \leq \operatorname{val}(v) \leq 4$. By distinguishing all possible cases for the value of $\operatorname{val}(v)$, we can show that v is the only vertex in $\Gamma_i \cap \Gamma_j$, hence (ii) holds. We exhibit the case $\operatorname{val}(v) = 4$. In this case, condition (III) implies that Γ_i and Γ_j are both 3-cycles intersecting just in the vertex v.

Next we want to show (iii). Let v be a vertex of Γ . If $val(v) \leq 2$, then (iii) holds obviously for v. If val(v) = 3 (resp. val(v) = 4) then condition (IV) (resp. (III)) implies that v belongs to exactly two of the subgraphs Γ_i . Thus (iii) holds.

Finally we have to show (iv). Since (iii) holds, we know that $\cap_{i \in I} \Gamma_i = \emptyset$ for $I \subseteq [k]$ with $|I| \ge 3$. By the inclusion-exclusion principle we conclude that

(6)
$$n = |\Gamma| = \sum_{i=1}^{k} |\Gamma_i| - \sum_{\substack{\{i,j\} \subseteq [k]\\i\neq j}} |\Gamma_i \cap \Gamma_j|.$$

If k = 1, we are done. Therefore let k > 1. Since Γ is connected, the graph Γ_1 has non-trivial intersection with one of the graphs Γ_i with i > 1. After possible renumbering we can assume that $|\Gamma_1 \cap \Gamma_2| = 1$ by (ii). Again, if k = 2, we are done. Therefore let k > 2. Since Γ is connected, one of the graphs Γ_i with i > 2 has non-trivial intersection with Γ_1 or Γ_2 . Again, after possible renumbering, we can assume that i = 3 and $|\Gamma_2 \cap \Gamma_3| = 1$ by (ii). Using the conditions (I)-(IV) and the minimality of k, it is straightforward to see that $\Gamma_1 \cap \Gamma_3 = \emptyset$. Proceeding in this manner we obtain that $|\Gamma_i \cap \Gamma_{i+1}| = 1$ for $i \in [k-1]$, while $\Gamma_i \cap \Gamma_j = \emptyset$ for $j \neq i, i+1$. We leave the details to the reader. Hence

$$\sum_{\substack{\{i,j\} \subseteq [k]\\ i \neq j}} |\Gamma_i \cap \Gamma_j| = k - 1$$

and we conclude by (6) that (iv) holds.

Now let Q be a quiver which is mutation-equivalent to an orientation of the Dynkin diagram of type B_n . By [18, Proposition 3.2] and what we have shown above for the A_n -case, \overline{Q} is given by one of the graphs in Figure 6, where Γ_1 and Γ_2 are cyclically orientable Carter diagrams of type A_{k_1} and A_{k_2} for some $k_1, k_2 \ge 1$.

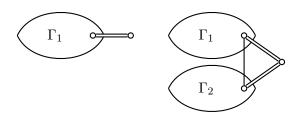


FIGURE 6. Quiver-mutation class B_n .

It follows immediately from our description of type B_n Carter diagrams that \overline{Q} is a Carter diagram of type B_n .

To show the other assertion first note, that if Q is a quiver which is mutation-equivalent to an orientation of the Dynkin diagram of type A_n (resp. B_n), then in particular Q admits a cyclic orientation. By what we have shown above, \overline{Q} is a cyclically orientable Carter diagram. For the other direction let us begin with a Carter diagram Γ of type A_n , that is Γ lies in $\mathcal{A}^{n,n}$ by Theorem 2.15, and assume that Γ is cyclically orientable. We choose a cyclic orientation of Γ and show that the conditions (I)-(IV) hold.

The complete graph on four vertices is not cyclically orientable. In particular, the complete graph on $\ell \ge 4$ vertices is not cyclically orientable. Therefore condition (i) from Theorem 2.15 yields that Γ is the union of complete graphs on two or three vertices. Hence (I) holds. Conditions (ii) and (iii) imply (II), while conditions (ii)-(iv) imply (III) and (IV). We leave the details again to the reader.

Now let Γ be a Carter diagram of type B_n which is cyclically orientable. By our description of the type B_n Carter diagrams, there is an unique vertex v such that all edges adjacent with v have weight 2 and such that $\Gamma \setminus \{v\}$ is connected. Let us denote by Γ_0 the diagram obtained from Γ by replacing edges of weight two with edges of weight one. By our description of the type B_n Carter diagrams, the graph Γ_0 is a cyclically orientable Carter diagram of type A_n . In particular, Γ is cyclically orientable.

Before we show that Theorem 1.1 holds for type D_n , let us recall the description of the quiver mutation-class of type D_n given by Vatne.

Lemma 3.6 ([20, Theorem 3.1]). For $n \ge 4$, a quiver Q is mutation equivalent to an orientation of the Dynkin diagram of type D_n if and only if Q is one of the types (D1)-(D4) shown in Figure 7

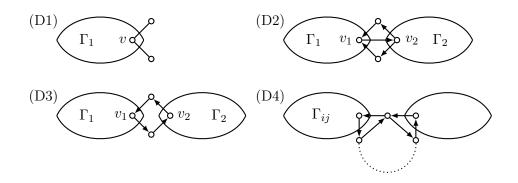


FIGURE 7. Quiver-mutation class D_n .

Let us make this description more precise (see [20, Chapter 2]). Therefore denote by \mathcal{M}_{A_n} the type A_n mutation-class described by the properties (I)-(IV) in the proof of Proposition 3.5. Call a vertex v of a quiver Q a connecting vertex if v has valency at most 2 and, moreover, if v has valency 2, then v is a vertex in a 3-cycle in Q.

- (D1): Γ_1 is in $\mathcal{M}_{A_{n-2}}$ and v is a connecting vertex for Γ_1
- (D2): Γ_1 (resp. Γ_2) is in $\mathcal{M}_{A_{n_1}}$ (resp. $\mathcal{M}_{A_{n_2}}$) for some $n_1 \in \mathbb{N}$ (resp. $n_2 \in \mathbb{N}$) and v_1 (resp. v_2) is a connecting vertex for Γ_1 (resp. Γ_2).
- (D3): See (D2).
- (D4): The quiver Q described by this type has a full subquiver which is a directed k-cycle $(k \ge 3)$, called central cycle. For each arrow $\alpha : i \rightarrow j$ in Q, there may (and may not)

be a vertex c_{ij} which is not in the central cycle, such that there is an oriented 3-cycle $i \stackrel{\alpha}{\to} j \rightarrow v_{ij} \rightarrow i$. This 3-cycle is a full subquiver. It is called **spike**. There are no more arrows starting or ending in vertices on the central cycle. To each spike $i \stackrel{\alpha}{\to} j \rightarrow v_{ij} \rightarrow i$ there is a quiver Γ_{ij} from $\mathcal{M}_{A_{n_{ij}}}$ attached, for some $n_{ij} \in \mathbb{N}$. The vertex v_{ij} is a connecting vertex for Γ_{ij} .

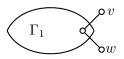
Note that in types (D2)-(D4), the subquivers Γ_i resp. Γ_{ij} might be in \mathcal{M}_{A_1} .

Proposition 3.7. Theorem 1.1 is true for type D_n .

Proof. Let us first recall that by Theorem 2.23, all Carter diagrams of type D_n are given by the set $\mathcal{A}^{n-1,n}$. By Theorem 2.15 the shape of a diagram Γ in $\mathcal{A}^{n-1,n}$ depends on the choice of an integer m', which is either equal to n-1 or to n. If m' = n-1, we call Γ to be of type (D.I). In this type the diagram Γ is given by a Carter diagram of type A_{n-1} to which we attach a "duplicated" vertex. If m' = n, we call Γ to be of type (D.II).

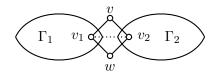
Let us start with a quiver Q which is mutation-equivalent to an orientation of the Dynkin diagram of type D_n . We have to show that the underlying undirected graph \overline{Q} is a Carter diagram of type D_n . We do this by showing that all four possible types of underlying undirected graphs in the mutation-class given by Lemma 3.6 can be realized by a Carter diagram of type D_n .

Let Q be of type (D1). Then \overline{Q} is given by the following picture.



By Proposition 3.5, the graph Γ_1 is a Carter diagram of type A_{n-2} . In particular, the full subgraph $\Gamma_1 \cup \{v\}$ is a Carter diagram of type A_{n-1} . Duplication of the vertex v yields the above graph, which is therefore of type (D.I).

Let Q be of type (D2) or (D3). Then \overline{Q} is given by the following picture (for type (D2) the vertices v_1 and v_2 are not connected, while for type (D3) they are).



By Proposition 3.5, the full subgraph $\Gamma_1 \cup \Gamma_2 \cup \{v\}$ is a Carter diagram of type A_{n-1} . Duplication of the vertex v yields the above graph, which is therefore again of type (D.I).

Let Q be of type (D4). We want to show that \overline{Q} is of type (D.II). By [16, Proposition 5 (iii) a)] any connected graph on n vertices that is the union of complete graphs which are arranged in the form of a circle with some side branches, is a graph of type (D.II). In particular, if we assume that all of these complete graphs are complete graphs on two or three vertices, eventually we will end up with the graph \overline{Q} .

Finally, let Γ be a Carter diagram of type D_n which is cyclically orientable. We have to show that Γ is ismorphic to \overline{Q} for some quiver Q which is mutation-equivalent to an orientation of the Dynkin diagram of type D_n .

Let us first assume that Γ is of type (D.I), that is $\Gamma = \Gamma' \cup \{w\}$, where Γ' is a Carter diagram of type A_{n-1} and w is the "duplication" of a vertex $v \in \Gamma'$. In particular, Γ' is cyclically orientable and therefore val $(v) \leq 4$. If val(v) = 1, then it is easy to see that Γ is isomorphic to \overline{Q} for some quiver Q of type (D1). Similarly, if val(v) = 2, then Γ is isomorphic to \overline{Q} for some quiver Q of type (D2) or (D3). Let val(v) = 3. All three vertices v_1, v_2, v_3 adjacent to v have to be vertices of Γ' . Since Γ' is cyclically orientable of type A_{n-1} , property (IV) from the proof of Proposition 3.5 holds. Let us assume that we have the following situation in Γ' :



Duplication of v yields the following full subgraph of Γ :



But this full subgraph is not cyclically orientable, hence Γ cannot be cyclically orientable. Therefore the case that v has valency 3 does not occur. Similarly, we can show that the case that v has valency 4 does not occur.

Let us assume that Γ is of type (D.II). By [16, Proposition 5 (iii) a)] the graph Γ is the union of complete graphs which are arranged in the form of a circle with some side branches. Each of these complete graphs has to be a complete graph on 2 or 3 vertices, since complete graphs on $\ell \geq 4$ vertices are not cyclically orientable and Γ is cyclically orientable. Therefore Γ is isomorphic to \overline{Q} for some quiver Q of type (D4).

Proposition 3.8. Theorem 1.1 is true for the exceptional types E_6 , E_7 , E_8 , F_4 and G_2 .

Proof. This is done by inspection of our lists of Carter diagrams of exceptional type X_n and the mutation classes of Dynkin quivers of type X_n . The latter ones can be computed using Keller's quiver mutation applet [15].

We have given a complete classification of Carter diagrams of Dynkin types. Thereafter we have seen that the cyclically orientable Carter diagrams are precisely the underlying undirected graphs of quivers which appear in the seeds of finite type cluster algebras. This leads to the following question:

Question 3.9. Let Φ be a crystallographic root system. Given a set of linearly independent roots $\{\beta_1, \ldots, \beta_m\} \subseteq \Phi$ and let Γ be its associated Carter diagram. Is there a criterion to determine whether Γ is cyclically orientable purely in terms of the root system?

4. PRESENTATIONS OF REFLECTION GROUPS

In [1] it is shown that each quiver which is mutation-equivalent to an orientation of a Dynkin diagram encodes a natural presentation of the corresponding finite Coxeter group (like the Dynkin diagram does; see Section 2.1).

We have seen in the previous chapters that the cyclically orientable Carter diagrams exactly provide the underlying graphs of quivers which are mutation-equivalent to a Dynkin diagram. The aim of this section is to show that all Carter diagrams, even those which are not cyclically orientable or simply-laced (that is, of type A_n, D_n, E_6, E_7 or E_8), provide a natural presentation (as given by Barot–Marsh) of the corresponding finite Coxeter group.

Let us begin with the observation that Theorem 1.2 holds for admissible Carter diagrams.

Proposition 4.1. Let Φ be a crystallographic root system and let Γ be an admissible Carter diagram of the same Dynkin type as Φ . Then $W(\Gamma)$ is isomorphic to the Weyl group W_{Φ} .

Proof. For the cyclically orientable Carter diagrams, the assertion is a consequence of Theorem 1.1 and [1, Theorem A]. Inspection of Carter's list of admissible diagrams in [9] yields that all of them are cyclically orientable except for $E_7(a_4), E_8(a_7)$ and $E_8(a_8)$. For these three cases it has been checked using GAP [11] that the assertion holds.

Before we start to explain the idea and to carry out the proof of Theorem 1.2, let us remark the following fact about the relations (R3) given in Section 1.

Proposition 4.2 ([1, Lemma 4.1, Proposition 4.6]). For any chordless cycle C in a Carter diagram Γ , all relations of type (R3) attached to C are equivalent to one fixed relation of type (R3) attached to C (in the presence of the relations (R1) and (R2)). In particular, relation (R3) does neither depend on the choice of the vertex i_0 in the cycle C nor on the direction of the cycle.

Let us make this statement more precise by considering the following example.

Example 4.3. Consider the following cycle.



Attach to it the relations (R1) and (R2) and the relation

$$(t_1 t_2 t_3 t_4 t_3 t_2)^2 = 1$$

of type (R3) attached to the following numbering and direction of the cycle:

$$1 - 2 - 3 - 4 - 1$$
.

Using realtions (R1) and (R2), we obtain:

$$t_1t_2t_3t_4t_3t_2 = t_2t_3t_4t_3t_2t_1$$
$$\Leftrightarrow t_1t_2t_4t_3t_4t_2 = t_2t_4t_3t_4t_2t_1$$

$$\Leftrightarrow t_1 t_2 t_4 t_3 t_4 t_2 = t_2 t_4 t_3 t_4 t_2 t_1$$

$$\Leftrightarrow \iota_1 \iota_4 \iota_2 \iota_3 \iota_2 \iota_4 - \iota_2 \iota_4 \iota_3 \iota_4 \iota_2 \iota_1$$

 $\Leftrightarrow t_1 t_4 t_3 t_2 t_3 t_4 = t_2 t_4 t_3 t_4 t_2 t_1.$

Conjugation by t_4 and the relation $t_2t_4 = t_4t_2$ yield

$$t_4 t_1 t_4 t_3 t_2 t_3 = t_2 t_3 t_2 t_4 t_1 t_4.$$

Conjugation by t_3 and the relation $t_3t_2t_3t_2 = t_2t_3$ yield

 $t_3 t_4 t_1 t_4 t_3 t_2 = t_2 t_3 t_4 t_1 t_4 t_3.$

Finally, conjugation by t_2 yields

$$t_2 t_3 t_4 t_1 t_4 t_3 = t_3 t_4 t_1 t_4 t_3 t_2,$$

that is, the relation (R3) attached to the following numbering and direction of the cycle:

$$2 - 3 - 4 - 1 - 2$$
.

Similarly, starting with same relation of type (R3) as above and using the relations of types (R1) and (R2), we obtain:

$$t_{1}t_{2}t_{3}t_{4}t_{3}t_{2} = t_{2}t_{3}t_{4}t_{3}t_{2}t_{1}$$

$$\Leftrightarrow t_{1}t_{2}t_{4}t_{3}t_{4}t_{2} = t_{2}t_{4}t_{3}t_{4}t_{2}t_{1}$$

$$\Leftrightarrow t_{1}t_{4}t_{2}t_{3}t_{2}t_{4} = t_{4}t_{2}t_{3}t_{2}t_{4}t_{1}$$

$$\Leftrightarrow t_{1}t_{4}t_{3}t_{2}t_{3}t_{4} = t_{4}t_{3}t_{2}t_{3}t_{4}t_{1},$$

that is, the relation (R3) attached to the following numbering and direction of the cycle:

$$1 - 4 - 3 - 2 - 1$$
.

The Hurwitz action will play an important role in our following arguments. Let us therefore give two examples which illustrate this fact.

Example 4.4. Consider a Coxeter system (W, S) of type D_6 and let (t_1, \ldots, t_6) be a tuple of reflections such that the corresponding Carter diagram is given by the left diagram in Figure 8. Note that this is in fact a Carter diagram of type D_6 by Theorem 2.23. We apply the Hurwitz move

$$(t_1,\ldots,t_6) \stackrel{o_3}{\sim} (t_1,t_2,t_3t_4t_3,t_3,t_5,t_6) =: (r_1,\ldots,r_6).$$

The resulting diagram is given by the diagram on the right side in Figure 8.

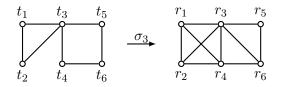


FIGURE 8. Hurwitz move applied to a Carter diagram

Note that the diagram on the left side is cyclically orientable, while the diagram on the right side is not. Therefore the arguments of Barot–Marsh just yield a presentation attached to the diagram on the left.

Let $\langle t_1, \ldots, t_6 | R \rangle$ (resp. $\langle r_1, \ldots, r_6 | R' \rangle$) be the presentation attached to the diagram on the left side (resp. to the diagram on the right side) as described in Section 1 and consider the map

22

$$\varphi : \langle t_1, \dots, t_6 \mid R \rangle \to \langle r_1, \dots, r_6 \mid R' \rangle$$
$$t_j \mapsto \begin{cases} r_j & \text{if } j \neq 3, 4 \\ r_4 & \text{if } j = 3 \\ r_4 r_3 r_4 & \text{if } j = 4. \end{cases}$$

The relations R are preserved under the map φ . We exhibit some examples:

• We have the relation $(t_2t_4)^2 = 1$ in R, but also

$$(\varphi(t_2)\varphi(t_4))^2 = (r_1r_4r_3r_4)^2 = 1,$$

since we have the chordless cycle $r_1 - r_4 - r_3 - r_1$. • We have the relation $(t_4t_3t_5t_6t_5t_3)^2 = 1$ in R, which is induced by the cycle of length 4. But also

$$(\varphi(t_4)\varphi(t_3)\varphi(t_5)\varphi(t_6)\varphi(t_5)\varphi(t_3))^2 = (r_4r_3r_4r_4r_5r_6r_5r_4)^2$$
$$= (r_4r_3r_5r_6r_5r_4)^2$$
$$= r_4(r_3r_5r_6r_5)^2r_4 = r_4^2 = 1,$$

where we used in the last line the relation in R' given by the cycle $r_3 - r_5 - r_6 - r_3$. By [14, Ch. 4, Proposition 3] we obtain that the map φ extends to a surjective group homomorphism. Likewise we see that

$$\psi : \langle r_1, \dots, r_6 \mid R' \rangle \to \langle t_1, \dots, t_6 \mid R \rangle$$
$$r_j \mapsto \begin{cases} t_j & \text{if } j \neq 3, 4\\ t_3 t_4 t_3 & \text{if } j = 3\\ t_3 & \text{if } j = 4 \end{cases}$$

extends to a surjective group homomorphism. Since $\psi(\varphi(t_j)) = t_j$ and $\varphi(\psi(r_j)) = r_j$ for all $j \in \{1, \ldots, 6\}$, we obtain

$$\langle t_1,\ldots,t_6 \mid R \rangle \cong \langle r_1,\ldots,r_6 \mid R' \rangle.$$

Example 4.5. We consider a root system Φ of type B_3 and use the description of W_{Φ} as group of signed permutations S_3^B given in Section 2.4.2. Consider

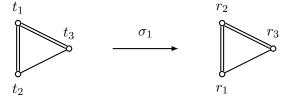
$$(t_1, t_2, t_3) \coloneqq ((1, -1), (1, 2)(-1, -2), (1, 3)(-1, -3))$$

This is a reduced reflection factorization of a Coxeter element. We have

$$\sigma_1((1,-1),(1,2)(-1,-2),(1,3)(-1,-3)) = ((1,-2)(-1,2),(1,-1),(1,3)(-1,-3))$$

=: (r₁, r₂, r₃).

The effect of this Hurwitz move on the Carter diagram is as follows.



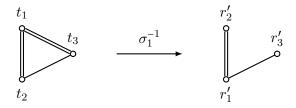
That is, we obtain the same diagram. This comes from the fact that the distinguished vertex $t_1 = (1, -1) = r_2$ has not changed under the Hurwitz move σ_1 .

On the other hand, we have

$$\sigma_1^{-1}((1,-1),(1,2)(-1,-2),(1,3)(-1,-3)) = ((1,2)(-1,-2),(2,-2),(1,3)(-1,-3))$$

=: $(r'_1,r'_2,r'_3).$

The effect of this Hurwitz move on the Carter diagram is different since we change the distinguished vertex from (1,-1) to (2,-2).



Let W_{Φ} be a Weyl group, $w \in W_{\Phi}$ and $(t_1, \ldots, t_m) \in \operatorname{Red}_T(w)$ with Carter diagram Γ . For every braid $\sigma \in \mathcal{B}_m$, the Hurwitz action yields a new reduced reflection factorization $\sigma(t_1, \ldots, t_m) \in \operatorname{Red}_T(w)$ with Carter diagram Γ' . We put $\sigma(\Gamma) := \Gamma'$

Remark 4.6. Let Φ be a simply-laced root system (that is, of type A_n, D_n, E_6, E_7 or E_8). Let $w \in W_{\Phi}$ and $(t_1, \ldots, t_m) \in \text{Red}_T(w)$ with associated Carter diagram Γ . We can describe the impact of an elementary Hurwitz move on Γ , that is, how to obtain $\sigma_i(\Gamma)$ from Γ as follows:

Let $\sigma_i(t_1, \ldots, t_m) = (r_1, \ldots, r_m)$. Hence we have $t_j = r_j$ for $j \in [m] \setminus \{i, i+1\}$, $r_i = t_i t_{i+1} t_i$ and $r_{i+1} = t_i$. If $(t_i t_{i+1})^2 = 1$, then Γ and $\sigma_i(\Gamma)$ are identical. Therefore let us assume that $(t_i t_{i+1})^2 \neq 1$. The diagram $\sigma_i(\Gamma)$ is obtained as follows:

- The vertices of $\sigma_i(\Gamma)$ correspond to r_1, \ldots, r_m .
- For $j, k \in [m] \setminus \{i, i+1\}$, there is an edge between r_j and r_k if and only if there is an edge between t_j and t_k .
- For $j \in [m] \setminus \{i, i+1\}$, there is an edge between r_j and r_{i+1} if and only if there is an edge between t_j and t_i .
- There is an edge between r_i and r_{i+1} .
- For $j \in [m] \setminus \{i, i+1\}$, there is an edge between r_j and r_i if and only if either t_j and t_i or t_j and t_{i+1} (but not both) are connected by an edge in Γ .

Proof. Most of the assertions can be checked directly. Let us assume that $(t_i t_{i+1})^2 \neq 1$. We only show that if both t_j and t_i as well as t_j and t_{i+1} are connected by an edge, then r_j and r_i are not connected by an edge. Since Φ is simply-laced, we assume that $(\beta \mid \beta) = 2$ for all $\beta \in \Phi$. Put $t_k = s_{\beta_k}$ with $\beta_k \in \Phi$ ($k \in \{i, i+1, j\}$). The case

$$(\beta_i \mid \beta_j) = (\beta_{i+1} \mid \beta_j) = (\beta_i \mid \beta_{i+1}) = -1$$

can not occur. Otherwise we would have $s_{\beta_i}(\beta_{i+1}) = \beta_i + \beta_{i+1} \in \Phi$ and

$$(\beta_j \mid \beta_i + \beta_{i+1}) = (\beta_j \mid \beta_i) + (\beta_j \mid \beta_{i+1}) = -2,$$

which is not possible. If we have

$$(\beta_i \mid \beta_j) = (\beta_{i+1} \mid \beta_j) = (\beta_i \mid \beta_{i+1}) = 1,$$

24

then $s_{\beta_i}(\beta_{i+1}) = \beta_{i+1} - \beta_i$ and

$$(\beta_j \mid \beta_i - \beta_{i+1}) = (\beta_j \mid \beta_i) - (\beta_j \mid \beta_{i+1}) = 0.$$

In particular, s_{β_i} and $s_{\beta_i}s_{\beta_{i+1}}s_{\beta_i}$ commute as desired. Therefore let us assume that

$$(\beta_i | \beta_j) = 1, \ (\beta_{i+1} | \beta_j) = (\beta_i | \beta_{i+1}) = -1.$$

We have $s_{\beta_i}(\beta_{i+1}) = \beta_{i+1} + \beta_i$ and

$$(\beta_j \mid \beta_i + \beta_{i+1}) = (\beta_j \mid \beta_i) + (\beta_j \mid \beta_{i+1}) = 0.$$

Again, s_{β_j} and $s_{\beta_i}s_{\beta_{i+1}}s_{\beta_i}$ commute as desired. If

$$(\beta_i | \beta_j) = (\beta_{i+1} | \beta_j) = 1, \ (\beta_i | \beta_{i+1}) = -1$$

We still have $s_{\beta_i}(\beta_{i+1}) = \beta_{i+1} + \beta_i \in \Phi$, but

$$(\beta_j \mid \beta_i + \beta_{i+1}) = (\beta_j \mid \beta_i) + (\beta_j \mid \beta_{i+1}) = 2$$

This is not possible since $\beta_j \neq \beta_i + \beta_{i+1}$ by Carter's Lemma 2.2. All other cases are analogous.

In the B_n -case, the Hurwitz action on Carter diagrams might behave different, see also Example 4.5.

Remark 4.7. Let Φ be a root system of type B_n . Let $w \in W_{\Phi}$ and $(t_1, \ldots, t_m) \in \operatorname{Red}_T(w)$ with associated Carter diagram Γ . As in Remark 4.6 we describe how to obtain $\sigma_i(\Gamma)$ from Γ :

Let $\sigma_i(t_1, \ldots, t_m) = (r_1, \ldots, r_m)$. Hence we have $t_j = r_j$ for $j \in [m] \setminus \{i, i+1\}$, $r_i = t_i t_{i+1} t_i$ and $r_{i+1} = t_i$. If $(t_i t_{i+1})^2 = 1$, then Γ and $\sigma_i(\Gamma)$ are identical. Therefore let us assume that $(t_i t_{i+1})^2 \neq 1$. The diagram $\sigma_i(\Gamma)$ is obtained as follows:

- (1) If t_i does not correspond to the distinguished vertex of Γ , then the diagram $\sigma_i(\Gamma)$ is obtained from Γ as decribed in Remark 4.6. We just have to take care of the labeling. If t_{i+1} is the distinguished vertex in Γ , then r_i is the distinguished vertex in $\sigma_i(\Gamma)$. If t_j is the distinguished vertex in Γ for some $j \in [n] \setminus \{i, i+1\}$, then r_j is the distinguished vertex in $\sigma_i(\Gamma)$.
- (2) If t_i is the distinguished vertex, then we obtain $\sigma_i(\Gamma)$ as follows:
 - The vertices of $\sigma_i(\Gamma)$ correspond to r_1, \ldots, r_m .
 - For $j, k \in [m] \setminus \{i, i+1\}$, there is an edge between r_j and r_k if and only if there is an edge between t_j and t_k .
 - For $j \in [m] \setminus \{i, i+1\}$, there is an edge between r_j and r_{i+1} if and only if there is an edge between t_j and t_i .
 - There is an edge between r_i and r_{i+1} .
 - For $j \in [m] \setminus \{i, i+1\}$, there is an edge between r_j and r_i if and only if there is an edge between t_j and t_{i+1} : Since t_i is the distinguished vertex, we have

$$\operatorname{supp}(t_{i+1}) = \operatorname{supp}(t_i t_{i+1} t_i) = \operatorname{supp}(r_i),$$

and since (t_1, \ldots, t_m) is reduced, we have $t_j \neq t_{i+1}$ for all $j \neq i+1$.

• The distinguished vertex of $\sigma_i(\Gamma)$ is r_{i+1} .

In particular, we see that Γ and $\sigma_i(\Gamma)$ are isomorphic.

As a direct consequence of this remark we obtain:

Proposition 4.8. If Φ is of type B_n and t_i is the distinguished vertex of Γ , then $W(\Gamma) \cong W(\sigma_i(\Gamma))$.

Before we begin with the proof of Theorem 1.2, let us emphasize again that the simplylaced case is already covered by the work of Cameron, Seidel and Tsaranov [8]. Therefore we just sketch how one may proceed in this case. The case that the Carter diagram is cyclically orientable is covered by the work of Barot and Marsh [1]. Our proof will fill in the missing gaps and will prove the assertion in full generality for all Carter diagrams.

Lemma 4.9. Let Γ be a Carter diagram of simply-laced type or type B_n with vertex set corresponding to t_1, \ldots, t_m and $i \in [m-1]$. If $(t_i t_{i+1})^2 \neq 1$ (and, in the B_n -case, if t_i is not the distinguished vertex of Γ), then the map

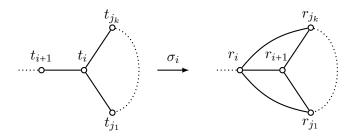
$$\varphi: W(\Gamma) \to W(\sigma_i(\Gamma)), \ t_j \mapsto \begin{cases} r_j & \text{if } j \neq i, i+1 \\ r_{i+1} & \text{if } j = i \\ r_{i+1}r_ir_{i+1} & \text{if } j = i+1 \end{cases}$$

extends to a (surjective) group homomorphism.

Proof. We argue with the "substitution test" [14, Ch. 4, Proposition 3]. We therefore investigate all possible constellations in Γ and how these might change under the action of σ_i . We show that the relations in $W(\Gamma)$ are preserved under the map φ . We denote by $W(\sigma_i(\Gamma))$ the group with generators $r_1, \ldots r_m$ subject to the relations induced by the Carter diagram $\sigma_i(\Gamma)$.

By assumption, the vertices corresponding to t_i and t_{i+1} will be connected by an edge in Γ . Depending on whether the weight is 2 or not, we have $(t_i t_{i+1})^3 = 1$ or $(t_i t_{i+1})^4 = 1$. By Remark 4.6 and Remark 4.7 the relation $(\varphi(t_i)\varphi(t_{i+1}))^3 = 1$ or $(\varphi(t_i)\varphi(t_{i+1}))^4 = 1$ will always hold. Also by these remarks it is enough to just consider those relations which actually involve t_i and t_{i+1} . Therefore one would have to consider all possible constellations of t_i and t_{i+1} in Γ . To give an idea for the proof of the simply-laced case, we carry out two possible cases.

1) The vertex t_i is part of a cycle, while t_{i+1} is not part of that cycle.

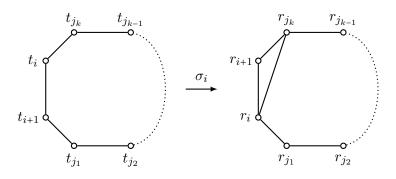


- (t_{i+1}t_{j1})² = 1 → (φ(t_{i+1})φ(t_{j1}))² = (r_{i+1}r_ir_{i+1}r_{j1})² = 1, since r_i, r_{i+1} and r_{j1} are the vertices of a 3-cycle. Analogously we can argue for (t_{i+1}t_{jk})² = 1.
 (t_it_{j1})³ = 1 → (φ(t_i)φ(t_{j1}))³ = (r_{i+1}r_{j1})³ = 1. Analogously we can argue for (t_it_{jk})³ = 1.
 (t_it_{j1}···t_{jk-1}t_{jk}t_{jk-1}···t_{j1})² = 1. Applying φ yields

$$(r_{i+1}r_{j_1}\cdots r_{j_{k-1}}r_{j_k}r_{j_{k-1}}\cdots r_{j_1})^2 = 1,$$

which is exactly the realtion of type (R3) for the "big" cycle in $\sigma_i(\Gamma)$.

2) t_i and t_{i+1} are both vertices of a full subgraph which is an ℓ -cycle ($\ell \ge 4$).



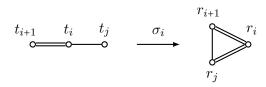
- $(t_i t_{j_k})^3 = 1 \rightarrow (\varphi(t_i)\varphi(t_{j_k}))^3 = (r_{i+1}r_{j_k})^3 = 1$, since r_{i+1} and r_{j_k} are connected by an edge.
- $(t_i t_{j_1})^2 = 1 \rightarrow (\varphi(t_i)\varphi(t_{j_1}))^2 = (r_{i+1}r_{j_1})^2 = 1$, since r_{i+1} and r_{j_1} are not connected by
- $(t_{i+1}t_{j_k})^2 = 1 \rightarrow (\varphi(t_{i+1})\varphi(t_{j_k}))^2 = (r_{i+1}r_ir_{i+1}r_{j_k})^2 = 1$, since the vertices are part of a
- $(t_{i+1}t_{j_1})^3 = 1 \rightarrow (\varphi(t_{i+1})\varphi(t_{j_1}))^3 = (r_{i+1}r_ir_{i+1}r_{j_1})^3 = (r_{i+1}r_ir_{j_1}r_{i+1})^3 = r_{i+1}(r_ir_{j_1})^3r_{i+1} = 1.$
- $(t_i t_{i+1} t_{j_1} \cdots t_{j_{k-1}} t_{j_k} t_{j_{k-1}} \cdots t_{j_1} t_{i+1})^2 = 1$. Applying φ yields

$$(r_{i+1}r_{i+1}r_ir_{i+1}r_{j_1}\cdots r_{j_{k-1}}r_{j_k}r_{j_{k-1}}\cdots r_{j_1}r_{i+1}r_ir_{i+1})^2 = (r_ir_{i+1}r_{j_1}\cdots r_{j_{k-1}}r_{j_k}r_{j_{k-1}}\cdots r_{j_1}r_ir_{i+1}r_i)^2$$
$$= r_ir_{i+1}(r_{j_1}\cdots r_{j_{k-1}}r_{j_k}r_{j_{k-1}}\cdots r_{j_1}r_i)^2r_{i+1}r_i$$
$$= r_ir_{i+1}r_{i+1}r_i = 1,$$

since $(r_{j_1}\cdots r_{j_{k-1}}r_{j_k}r_{j_{k-1}}\cdots r_{j_1}r_i)^2 = 1$ is equivalent to $(r_ir_{j_1}\cdots r_{j_{k-1}}r_{j_k}r_{j_{k-1}}\cdots r_{j_1})^2 = 1$, which is precisely the relation induced by the "big" cycle.

In the following we will consider all possible constellations in type B_n .

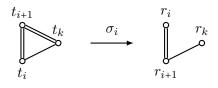
1) The vertices t_i and t_{i+1} are part of a full subgraph which is a line. We excluded the case that t_i is the distinguished vertex. If t_{i+1} is the distinguished vertex, then it has to be of valency one, because otherwise $\Gamma \setminus \{t_i\}$ would be disconnected.



- $(t_i t_j)^3 = 1 \rightarrow (\varphi(t_i)\varphi(t_j))^3 = (r_{i+1}r_j)^3 = 1,$ $(t_{i+1}t_j)^2 = 1 \rightarrow (\varphi(t_{i+1})\varphi(t_j))^2 = (r_{i+1}r_ir_{i+1}r_j)^2$. But $(r_{i+1}r_ir_{i+1}r_j)^2 = 1$ is equivalent to $(r_jr_{i+1}r_ir_{i+1})^2 = 1$ and this relation holds because of the cycle in $\sigma_i(\Gamma)$.

By the description of Carter diagrams of type B_n in Section 2.4.2, we know that if Γ contains a chordless cycle, then it has to be a 3-cycle.

2) The vertices t_i and t_{i+1} are part of a full subgraph which is a 3-cycle. The vertex t_{i+1} is the distinguished vertex.



$$(\varphi(t_{i+1})\varphi(t_k))^4 = (r_{i+1}r_ir_{i+1}r_k)^4$$

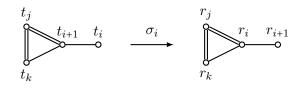
= $(r_{i+1}r_i\underbrace{r_{i+1}r_k}_{=r_kr_{i+1}r_k})(r_{i+1}r_i\underbrace{r_i\underbrace{r_{i+1}r_k}_{=r_kr_{i+1}r_k}}_{=r_kr_{i+1}r_k}\underbrace{r_{i+1}r_k}_{=r_kr_{i+1}r_k}(r_{i+1}r_k)(r_{i+1}r_k)(r_{i+1}r_k))$
= $r_{i+1}r_ir_kr_{i+1}\underbrace{r_kr_ir_k}_{=r_i}r_{i+1}\underbrace{r_kr_ir_k}_{=r_i}r_{i+1}r_kr_ir_{i+1}r_kr_ir_{i+1}r_k$
= $r_{i+1}r_k\underbrace{r_ir_{i+1}r_ir_{i+1}r_ir_{i+1}r_k}_{r_{i+1}}r_kr_{i+1}r_k$
= $r_{i+1}r_k\underbrace{r_ir_{i+1}r_ir_{i+1}r_ir_{i+1}r_k}_{r_{i+1}}r_kr_{i+1}r_k$
= $(r_{i+1}r_k)^3 = 1.$

• $(t_i t_k t_{i+1} t_k)^2 = 1 \rightarrow \text{applying the map } \varphi \text{ yields:}$

$$(\varphi(t_{i})\varphi(t_{k})\varphi(t_{i+1})\varphi(t_{k}))^{2} = (r_{i+1}r_{k}r_{i+1}r_{i}r_{i+1}r_{k})^{2}$$

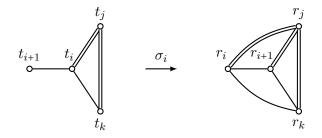
= $(r_{i+1}r_{k}r_{i+1}r_{i}\underbrace{r_{i+1}r_{k})(r_{i+1}r_{k}r_{i+1}}_{=r_{k}}r_{i}r_{i+1}r_{k})$
= $r_{i+1}r_{k}r_{i+1}\underbrace{r_{i}r_{k}r_{i}}_{=r_{k}}r_{i+1}r_{k}$
= $(r_{i+1}r_{k})^{3} = 1.$

3) The vertex t_{i+1} is part of a full subgraph which is a 3-cycle and which contains the distinguished vertex t_i , while t_i is not a vertex of that 3-cycle.



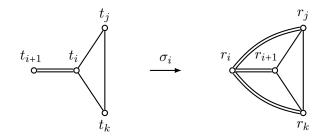
- $(t_i t_j)^2 = 1 \rightarrow (\varphi(t_i)\varphi(t_j))^2 = (r_{i+1}r_j)^2 = 1,$ $(t_{i+1}t_j)^4 = 1 \rightarrow (\varphi(t_{i+1})\varphi(t_j))^4 = (r_i r_j)^4 = 1.$ $(t_{i+1}t_k t_j t_k)^2 \rightarrow (\varphi(t_{i+1})\varphi(t_k)\varphi(t_j)\varphi(t_k))^2 = (r_{i+1}r_i r_{i+1}r_k r_j r_k)^2 = r_{i+1}(r_i r_k r_j r_k)^2 r_{i+1} = 1,$ where $(r_i r_k r_j r_k)^2 = 1$ holds because of the cycle in $\sigma_i(\Gamma)$.

4) The vertex t_i is part of a full subgraph which is a 3-cycle and which contains the distinguished vertex t_j , while t_{i+1} is not a vertex of that 3-cycle.



- $(t_i t_j)^4 = 1 \rightarrow (\varphi(t_i)\varphi(t_j))^4 = (r_{i+1}r_j)^4 = 1$. Analogously we can argue for $(t_i t_k)^4 = 1$. $(t_j t_k)^4 = 1 \rightarrow (\varphi(t_j)\varphi(t_k))^4 = (r_j r_k)^4 = 1$.
- $(t_i t_k t_j t_k)^2 \rightarrow (\varphi(t_i)\varphi(t_k)\varphi(t_j)\varphi(t_k))^2 = (r_{i+1}r_k r_j r_k)^2 = 1$, where $(r_{i+1}r_k r_j r_k)^2 = 1$ by one of the cycles in $\sigma_i(\Gamma)$.
- $(t_{i+1}t_j)^2 = 1 \rightarrow (\varphi(t_{i+1})\varphi(t_j))^2 = (r_{i+1}r_ir_{i+1}r_j)^2$, but the equation $(r_{i+1}r_ir_{i+1}r_j)^2 = 1$ is equivalent to $(r_ir_{i+1}r_jr_{i+1})^2 = 1$, which holds by one of the cycles in $\sigma_i(\Gamma)$. Analogously we can argue for $(t_{i+1}t_k)^2 = 1$.

5) The vertex t_i is part of a full subgraph which is a 3-cycle, while t_{i+1} is not a vertex of that 3-cycle but t_{i+1} is the distinguished vertex.



- $(t_i t_j)^3 = 1 \rightarrow (\varphi(t_i)\varphi(t_j))^3 = (r_{i+1}r_j)^3 = 1$. Analogously we can argue for $(t_i t_k)^3 = 1$. $(t_j t_k)^3 = 1 \rightarrow (\varphi(t_j)\varphi(t_k))^3 = (r_j r_k)^3 = 1$. $(t_i t_k t_j t_k)^2 \rightarrow (\varphi(t_i)\varphi(t_k)\varphi(t_j)\varphi(t_k))^2 = (r_{i+1}r_k r_j r_k)^2 = 1$, where $(r_{i+1}r_k r_j r_k)^2 = 1$ by one of the cycles in $\sigma_i(\Gamma)$.
- $(t_{i+1}t_j)^2 = 1 \rightarrow (\varphi(t_{i+1})\varphi(t_j))^2 = (r_{i+1}r_ir_{i+1}r_j)^2$, but the equation $(r_{i+1}r_ir_{i+1}r_j)^2 = 1$ is equivalent to $(r_ir_{i+1}r_jr_{i+1})^2 = 1$, which holds by one of the cycles in $\sigma_i(\Gamma)$. Analogously we can argue for $(t_{i+1}t_k)^2 = 1$.

We have $\sigma_i^{-1}(t_1, ..., t_m) = (r_1, ..., r_m)$, where $t_j = r_j$ for $j \in [m] \setminus \{i, i+1\}, r_i = t_{i+1}$ and $r_{i+1} = t_{i+1}t_it_{i+1}$. Similar to Remarks 4.6 and 4.7 we can describe how to obtain the Carter diagram $\sigma_i^{-1}(\Gamma)$ on vertex set $\{r_1, \ldots, r_m\}$ from Γ . The same arguments as in the proof of Lemma 4.9 lead to the following result.

Lemma 4.10. Let Γ be a Carter diagram of simply-laced type or type B_n with vertex set corresponding to t_1, \ldots, t_m and $i \in [m-1]$. If $(t_i t_{i+1})^2 \neq 1$ (and, in the B_n -case, if t_{i+1} is not

the distinguished vertex of Γ), then the map

$$\psi: W(\Gamma) \to W(\sigma_i^{-1}(\Gamma)), \ t_j \mapsto \begin{cases} r_j & \text{if } j \neq i, i+1\\ r_i r_{i+1} r_i & \text{if } j = i\\ r_i & \text{if } j = i+1 \end{cases}$$

extends to a (surjective) group homomorphism.

The maps φ from Lemma 4.9 and ψ from Lemma 4.10 are mutually inverse group homomorphisms. Therefore we obtain the following.

Proposition 4.11. The groups $W(\Gamma)$ and $W(\sigma_i(\Gamma))$ (resp. $W(\sigma_i^{-1}(\Gamma))$) are isomorphic.

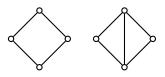
Proof of Theorem 1.2. Let us begin with the case that the root system Φ is simply-laced or of type B_n . Let Γ' be a Carter diagram of the same Dynkin type as Φ . By Lemma 2.12, the Carter diagram Γ' can be realized by a reduced reflection factorization $(r_1, \ldots, r_m) \in$ $\operatorname{Red}_T(w)$ for some quasi-Coxeter element $w \in W_{\Phi}$. By [3, Theorem 1.1 and Remark 8.3] we find (t_1, \ldots, t_m) and $\sigma \in \mathcal{B}_m$ such that $\sigma(t_1, \ldots, t_m) = (r_1, \ldots, r_m)$ and the Carter diagram Γ corresponding to (t_1, \ldots, t_m) is admissible. In particular we have $\sigma(\Gamma) = \Gamma'$. By Proposition 4.1 we have $W(\Gamma) \cong W_{\Phi}$ and repeated use of Proposition 4.11 yields $W(\Gamma) \cong W(\Gamma')$.

Remark 4.12. We used the Hurwitz action to prove Theorem 1.2, but we did not define a Hurwitz action on Carter diagrams. In fact, it might happen that there are elements $x, y \in W$ and reduced reflection factorizations $\underline{t} \in \operatorname{Red}_T(x)$, $\underline{r} \in \operatorname{Red}_T(y)$ such that \underline{t} and \underline{r} give rise to the same Carter diagram, but the set of Carter diagrams associated to the Hurwitz orbit of \underline{t} and the set of Carter diagrams associated to the Hurwitz orbit of \underline{r} are **not** equal (see the next example). The reason for this is that the Hurwitz orbit of a reflection factorization $\underline{t} = (t_1, \ldots, t_m)$ depends on the actual tuple, while the associated Carter diagram only depends on the set $\{t_1, \ldots, t_m\}$.

Example 4.13. Consider a Coxeter system $(W, \{s_1, s_2, s_3, s_4\})$ of type D_4 , where s_2 does not commute with any of the other simple reflections. Let T be its set of reflections and $c = s_1 s_2 s_3 s_4$ be a Coxeter element. Inside the Hurwitz orbit of the corresponding factorization we find

 $(s_1, s_2, s_3, s_4) \sim (s_2, s_2 s_1 s_2, s_3, s_4).$

The Carter diagram associated to $(s_2, s_2s_1s_2, s_3, s_4)$ is shown on the right side of the following picture, while the Carter diagram of (s_1, s_2, s_3, s_4) is the corresponding Dynkin diagram.



The element $w \coloneqq (s_2s_3s_2)s_1(s_1s_2s_1)(s_1s_2s_4s_2s_1) \in W$ is a quasi-Coxeter element, but not a Coxeter element. Inside the Hurwitz orbit we find

 $(s_2s_3s_2, s_1, s_1s_2s_1, s_1s_2s_4s_2s_1) \sim (s_2s_3s_2s_1s_2s_3s_2, s_2s_3s_2, s_1s_2s_1, s_1s_2s_4s_2s_1).$

The Carter diagram associated to the left factorization is the one on the right side of the above picture, while the Carter diagram associated to the right factorization is the one on the left side. These two are the only Carter diagrams which appear in the Hurwitz orbit of $(s_2s_3s_2, s_1, s_1s_2s_1, s_1s_2s_4s_2s_1)$. In particular, the sets $\operatorname{Red}_T(c)$ and $\operatorname{Red}_T(w)$ have both diagrams shown above as associated Carter diagrams, while the Dynkin diagram of type D_4 just appears as a Carter diagram associated to a reduced reflection factorization in $\operatorname{Red}_T(c)$.

4.1. The non-crystallographic reflection groups. Let (W, S) be an arbitrary Coxeter system of rank n with set of reflections T. We generalize the definiton of a Carter diagram as follows.

Definition 4.14. Let $w \in W$ and $(t_1, \ldots, t_n) \in \text{Red}_T(w)$. We define the Carter diagram Γ corresponding to this reduced reflection factorization to be the graph on n vertices corresponding to t_1, \ldots, t_n . Two vertices corresponding to t_i and t_j $(i \neq j)$ are joined by $w_{ij} \coloneqq m_{ij} - 2$ edges, where m_{ij} is the order of $t_i t_j$.

Note that this definion is consistent with Definition 2.3 if $W = W_{\Phi}$ is a Weyl group (by Remark 2.7).

We call Γ to be of type $I_2(m)$ (resp. H_3 resp. H_4) if $\langle t_1, \ldots, t_n \rangle$ is a Coxeter group of type $I_2(m)$ (resp. H_3 resp. H_4).

The only Carter diagram of type $I_2(m)$ is the corresponding Coxeter diagram. For the types H_3 and H_4 we list all Carter diagrams in Figures 9 and 10.



FIGURE 9. Carter diagrams of type H_3

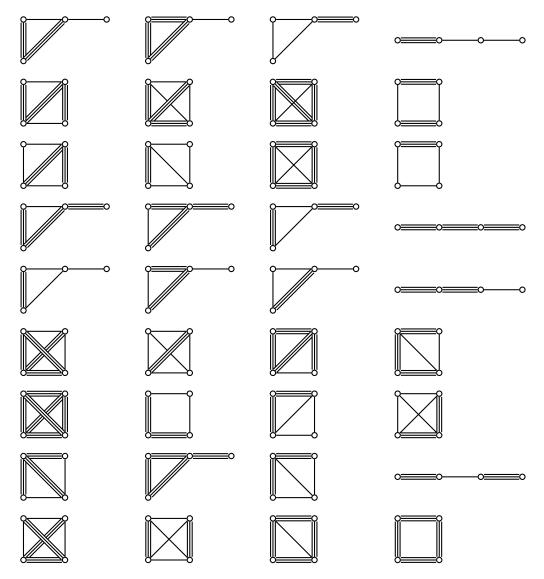


FIGURE 10. Carter diagrams of type H_4

For these class of Carter diagrams, in general we do not obtain a presentation as for the crystallographic types. First we have to restrict ourselves to those Carter diagrams which are induced by reduced reflection factorizations of Coxeter elements. Those diagrams are given by the three leftmost diagrams in Figure 9 and by the diagrams in the first two lines in Figure 10. Then we have to replace the relation (R3) of Section 1 by the following two relations

(R3') for any chordless cycle

$$i_0 \xrightarrow{w_{i_0i_1}} i_1 \xrightarrow{w_{i_1i_2}} \dots \xrightarrow{w_{i_{d-2}i_{d-1}}} i_{d-1} \xrightarrow{w_{i_{d-1}i_0}} i_0,$$

where either all weights are 1 or $w_{i_{d-1}i_0} = 3$, but not all of the other weights are 3, we have

$$(t_{i_0}t_{i_1}\cdots t_{i_{d-2}}t_{i_{d-1}}t_{i_{d-2}}\cdots t_{i_1})^2 = 1.$$

(R3") for any chordless 3-cycle

$$i_0 = i_1 = i_2 = i_0$$

we have the relations

$$(t_{i_0}t_{i_1}t_{i_2}t_{i_1})^3 = 1$$
$$(t_{i_1}t_{i_0}t_{i_1}t_{i_2}t_{i_1}t_{i_2})^2 = 1.$$

Using GAP [11] we arrive at the following statement.

Proposition 4.15. Let (W, S) be a Coxeter system of type H_3, H_4 or $I_2(m)$, Γ a Carter diagram of the same type with vertex set given by the reduced reflection factorization of a Coxeter element in W. Then the group $W(\Gamma)$ with generators t_i , i a vertex of Γ , subject to the relations (R1), (R2), (R3') and (R3'') is isomorphic to W.

Remark 4.16. The statement of the preceding proposition is wrong if we replace the Coxeter element by a quasi-Coxeter element. That is, the diagrams in Figures 9 and 10 which are not induced by reduced reflection factorizations of a Coxeter element, do not yield a presentation of W given by the relations (R1), (R2), (R3') and (R3'').

References

- Michael Barot and Robert J. Marsh, Reflection group presentations arising from cluster algebras, Trans. Amer. Math. Soc. 367 (2015), no. 3, 1945–1967. MR 3286504
- Barbara Baumeister, Matthew Dyer, Christian Stump, and Patrick Wegener, A note on the transitive Hurwitz action on decompositions of parabolic Coxeter elements, Proc. Amer. Math. Soc. Ser. B 1 (2014), 149–154. MR 3294251
- Barbara Baumeister, Thomas Gobet, Kieran Roberts, and Patrick Wegener, On the Hurwitz action in finite Coxeter groups, J. Group Theory 20 (2017), no. 1, 103–131. MR 3592608
- Barbara Baumeister and Patrick Wegener, A note on Weyl groups and root lattices, Arch. Math. (Basel) 111 (2018), no. 5, 469–477. MR 3859428
- Anders Björner and Francesco Brenti, Combinatorics of Coxeter groups, Graduate Texts in Mathematics, vol. 231, Springer, New York, 2005. MR 2133266
- Nicolas Bourbaki, Lie groups and Lie algebras. Chapters 4-6, Elements of Mathematics (Berlin), Springer-Verlag, Berlin, 2002, Translated from the 1968 French original by Andrew Pressley. MR 1890629
- Aslak Bakke Buan and Dagfinn F. Vatne, Derived equivalence classification for cluster-tilted algebras of type A_n, J. Algebra **319** (2008), no. 7, 2723–2738. MR 2397404
- P. J. Cameron, J. J. Seidel, and S. V. Tsaranov, Signed graphs, root lattices, and Coxeter groups, J. Algebra 164 (1994), no. 1, 173–209. MR 1268332
- 9. R. W. Carter, Conjugacy classes in the Weyl group, Compositio Math. 25 (1972), 1–59. MR 0318337
- A. A. Felikson, Spherical simplexes that generate discrete reflection groups, Mat. Sb. 195 (2004), no. 4, 127–142. MR 2086667
- 11. The GAP Group, GAP Groups, Algorithms, and Programming, Version 4.10.2, 2019, https://www.gap-system.org.
- 12. Vladimir Gurvich, On cyclically orientable graphs, Discrete Math. 308 (2008), no. 1, 129–135. MR 2370526
- James E. Humphreys, *Reflection groups and Coxeter groups*, Cambridge Studies in Advanced Mathematics, vol. 29, Cambridge University Press, Cambridge, 1990. MR 1066460
- D. L. Johnson, *Presentations of groups*, London Mathematical Society Student Texts, vol. 15, Cambridge University Press, Cambridge, 1990. MR 1056695
- Bernhard Keller, Quiver mutation in java, available at http://people.math.jussieu.fr/keller/quivermutation, 2018.
- Paul Kluitmann, Hurwitz action and finite quotients of braid groups, Braids (Santa Cruz, CA, 1986), Contemp. Math., vol. 78, Amer. Math. Soc., Providence, RI, 1988, pp. 299–325. MR 975086

- Joel Brewster Lewis and Victor Reiner, Circuits and Hurwitz action in finite root systems, New York J. Math. 22 (2016), 1457–1486. MR 3603073
- Tomoki Nakanishi and Salvatore Stella, Diagrammatic description of c-vectors and d-vectors of cluster algebras of finite type, Electron. J. Combin. 21 (2014), no. 1, Paper 1.3, 107. MR 3177498
- 19. The Sage Developers, Sagemath, the Sage Mathematics Software System (Version 8.1), 2017, https://www.sagemath.org.
- 20. Dagfinn F. Vatne, The mutation class of D_n quivers, Comm. Algebra **38** (2010), no. 3, 1137–1146. MR 2650396

PATRICK WEGENER, TECHNISCHE UNIVERSITÄT KAISERSLAUTERN, GERMANY *E-mail address*: wegener@mathematik.uni-kl.de

34