Phase Retrieval via Smooth Amplitude Flow

Qi Luo^{*} Hongxia Wang[†]

April 2, 2024

Abstract

Phase retrieval (PR) is an inverse problem about recovering a signal from phaseless linear measurements. This problem can be effectively solved by minimizing a nonconvex amplitudebased loss function. However, this loss function is non-smooth. To address the non-smoothness, a series of methods have been proposed by adding truncating, reweighting and smoothing operations to adjust the gradient or the loss function and achieved better performance. But these operations bring about extra rules and parameters that need to be carefully designed. Unlike previous works, we present a smooth amplitude flow method (SAF) which minimizes a novel loss function, without additionally modifying the gradient or the loss function during gradient descending. Such a new heuristic can be regarded as a smooth version of the original nonsmooth amplitude-based loss function. We prove that SAF can converge geometrically to a global optimal point via the gradient algorithm with an elaborate initialization stage with a high probability. Substantial numerical tests empirically illustrate that the proposed heuristic is significantly superior to the original amplitude-based loss function and SAF also outperforms other state-of-the-art methods in terms of the recovery rate and the converging speed. Specially, it is numerically shown that SAF can stably recover the original signal when number of measurements is smaller than the information-theoretic limit for both the real and the complex Gaussian models.

1 Introduction

In various science and engineering fields, one often encounters the problem of reconstructing a signal from phaseless measurements, known as the phase retrieval (PR) problem. Specific applications of PR include X-ray crystallography [1], molecular imaging [2], biological imaging [3] and astronomy [4].

Mathematically, PR is to solve a system of quadratic equations of the form:

$$b_i = |\langle \boldsymbol{a}_i, \boldsymbol{x} \rangle|, \quad i = 1, \cdots, m, \tag{1}$$

where $\boldsymbol{x} \in \mathbb{R}^n/\mathbb{C}^n$ is the unknown signal to be found, the measurements $\boldsymbol{b} := [b_i]_{1 \leq i \leq m} \in \mathbb{R}^m$, and $\boldsymbol{a}_i \in \mathbb{R}^n/\mathbb{C}^n$ denotes the measuring vector, forming the $m \times n$ measuring matrix $\boldsymbol{A} := [\boldsymbol{a}_i]_{1 \leq i \leq m}$. Because $e^{j\theta}\boldsymbol{x}$ with $j := \sqrt{-1}$ also satisfies (1) for all $\theta \in \mathbb{R}$, the uniqueness of the phase retrieval problem is defined up to a global phase.

^{*}College of Science, National University of Defense Technology, Changsha, Hunan, 410073, P.R.China. Email: luoqi10@nudt.edu.cn

[†]College of Science, National University of Defense Technology, Changsha, Hunan, 410073, P.R.China. Email: wanghongxia@nudt.edu.cn

A usually corresponds to the discrete Fourier transform in optics. To consider more general cases, recent works focus more on the generic measurements. The most widely studied generic measuring model is the Gaussian model, i.e. a_i sampled from independently and identically distributed (i.i.d.) $\mathcal{N}(0, \mathbf{I}_n)$ for the real Gaussian model, or $\mathcal{CN}(0, \mathbf{I}_n) = \mathcal{N}(0, \mathbf{I}_n/2) + j\mathcal{N}(0, \mathbf{I}_n/2)$ for the complex Gaussian model. Under this setting, it has been proved that m should be at least 4n - 4 in complex case or 2n - 1 in real case to ensure uniqueness of solution \boldsymbol{x} . In this sense, m = 2n - 1 and m = 4n - 4 can be regarded as the information-theoretical limits in the real case and the complex case respectively for a PR problem to be uniquely solvable.

Although PR has a simple form and wide applications across many fields, solving it meets tremendous difficulties both theoretically and numerically since it has been proved to be NP-hard in general situations [5].

1.1 Prior art

The mainstream classical methods to solve PR are error-reduction algorithms including the Gerchberg-Saxton, hybrid input and output methods, based on constantly alternated projections. However, fundamental mathematical questions about the convergence of these methods still remained unsolved. Recently, a convex formulation of PR was found in [6] relying on the so-called matrix-lifting technique, and several methods abbreviated as PhaseLift [6, 7], PhaseCut [8] and CoRK [9] were proposed based on this. Many solid guarantees about perfect recovery and convergence have been established for this convex approach, but its large computational complexity makes it unpractical when the signal dimension is large. Another convex formulation was proposed in [10] via PhaseMax, which solved a linear program in the natural parameter space. However, PhaseMax is markedly uncompetitive with other state-of-the-art methods in terms of the empirical recovery rate.

More attention was paid to non-convex formulations directly instead of convex relaxation in recent years. Relevant works include Alternating Minimization (AltMin) [11], Wirtinger Flow (WF) [12], Amplitude Flow method (AF) [13] and their variants [14, 15, 16]. Specifically, WF is a gradient descent method based on minimizing the following intensity-based loss function:

$$\ell_{\rm WF}(\boldsymbol{z}) := \frac{1}{2m} \sum_{i=1}^{m} (|\langle \boldsymbol{a}_i, \boldsymbol{z} \rangle|^2 - b_i^2)^2$$
(2)

WF with spectral initialization method can recover the original perfectly from $\mathcal{O}(n \log n)$ measurements. Its two variants truncated WF (TWF) and reweighted WF reduce this number to $\mathcal{O}(n)$. Zhang found that better performance can be obtained by minimizing the following amplitude-based loss function:

$$\ell_{\rm AF}(\boldsymbol{z}) := \frac{1}{2m} \sum_{i=1}^{m} (|\langle \boldsymbol{a}_i, \boldsymbol{z} \rangle| - b_i)^2, \tag{3}$$

and this method is known as reshaped WF (RWF). RWF is shown to achieve perfect recovery from $\mathcal{O}(n)$ measurements, which is better than the original WF. RWF is also known as AF since it minimizes the amplitude-based loss function. To further improve the performance of AF, Wang proposed two variants, truncated AF (TAF) and reweighted AF (RAF) which respectively adopt truncating and reweighting operation during gradient researching. In terms of convergence speed and rate of recovery, TAF and RAF exhibit a superior performance over the state-of-the-art methods. However, TAF requires a carefully selected parameter for truncation procedure up the gradient function. The reweighting procedure in RAF also requires designing several parameters to obtain a desired performance.

The non-smooth absolute value term in (3) can deteriorate the numerical performance of AF. To tackle this, Pinilla proposed a smoothing conjugate gradient method (PR-SCG) [17] that adjusts the loss function slightly to make the loss function smooth. PR-SCG is a direct application of smoothing projected gradient method [18] in the PR problem. The critical technique of PR-SCG is replacing |x| with a smooth function $\sqrt{|x|^2 + \epsilon}$. Then the loss function of PR-SCG becomes:

$$\ell_{\text{PR-SCG}}(\boldsymbol{z}) := \frac{1}{2m} \sum_{i=1}^{m} \left(\left(\left| \langle \boldsymbol{a}_i, \boldsymbol{z} \rangle \right|^2 + \epsilon \right)^{\frac{1}{2}} - b_i \right)^2.$$
(4)

Obviously, the optimization problem in PR-SCG is not equivalent to the original problem. A well-selected ϵ and a diminishing rule for ϵ is needed to ensure that the adjusted loss function (4) converge to the original AF loss function (3).

With enough measurements, the state-of-the-art methods empirically achieve perfect recovery using $\mathcal{O}(n)$ measurements under random Gaussian settings. However, all these methods require at least the information-limit number of measurements to ensure this. How to further improve the rate of recovery under the information limit remains to be exploited.

1.2 This work

We construct a novel loss function, which is a natural smooth version of the original amplitudebase loss function. And SAF is proposed based on minimizing such novel heuristic by the gradient descent method with a delicate initialization. This method is simple to implement as it does not need extra operations upon the gradient or loss function as many other state-of-the-art methods do. Theoretical analysis shows that SAF will converge to the global optimum geometrically given $m = \mathcal{O}(n)$ measurements. Numerical simulations show that our SAF approach performs better than the original AF and other state-of-the-art methods in respect with the sampling complexity and time cost.

The remainder of the paper is organized as follows. In Section 2, we propose the SAF algorithm. Section 3 gives the theoretical analysis of the proposed method. In section 4, various experiments are implemented to compare SAF with other gradient descent solvers.

As regards notation used in this paper, the bold capital lowercase letters, e.g. $\boldsymbol{x}, \boldsymbol{z}$ denote represent vectors. The bold capital uppercase letters such as \boldsymbol{A} represent matrices. \boldsymbol{x}' denotes the conjugate transpose of \boldsymbol{x} . $\langle \boldsymbol{x}, \boldsymbol{y} \rangle$ denotes the inner product of vector $\boldsymbol{x}, \boldsymbol{y}$ calculated by $\langle \boldsymbol{x}, \boldsymbol{y} \rangle = \boldsymbol{x}' \boldsymbol{y}$. $\|\boldsymbol{x}\|$ is the Euclidean norm. The cardinality of the set \mathcal{I} is denoted by $|\mathcal{I}|$. The distance between two vectors up to a global phase is defined as dist $(\boldsymbol{x}_1, \boldsymbol{x}_2) := \min_{\boldsymbol{\theta} \in \mathbb{R}} \|\boldsymbol{e}^{j\boldsymbol{\theta}} \boldsymbol{x}_1 - \boldsymbol{x}_2\|$.

2 Smooth amplitude flow method

The intuition and the principles of SAF will be presented in detail in this section. For concreteness, only the real Gaussian model is analyzed. However, with the aid of Wirtinger derivative SAF can be easily applied to the complex model directly.

2.1 The smooth amplitude-based loss function

Similar to PR-SCG, we bring in the smooth function

$$g_{k,\epsilon}(x) = \sqrt[k]{|x|^k + \epsilon^k},\tag{5}$$

where $k \geq 2, \epsilon > 0$. Since only replacing $|a'_i z|$ with $g_{k,\epsilon}(a'_i z)$ in the original loss function (3) will lead to a loss function with different global optimum, we consider replacing the b_i in (3) with $g_{k,\epsilon}(b_i)$ symmetrically. In addition, we set ϵ to be the proportional to b_i . As a result, we obtain the following globally smooth loss function:

$$\ell_{\text{SAF}}(\boldsymbol{z}) := \frac{1}{2m} \sum_{i=1}^{m} \ell_i(\boldsymbol{z}), \quad \ell_i(\boldsymbol{z}) = \left(g_{k,\gamma b_i}(\boldsymbol{a}'_i \boldsymbol{z}) - g_{k,\gamma b_i}(b_i) \right)^2, \tag{6}$$

where $k \ge 2, \gamma > 0$ are preselected parameters. The utilization of the smooth function (5) makes the original amplitude-based loss function (3) smooth. Therefore, our method is called the smooth amplitude flow method, abbreviated as SAF. When $\gamma = 0$, $\ell_{\text{SAF}}(z)$ degenerates to the original non-smooth loss function (3). Obviously, the original AF loss function and the SAF loss function (6) have the same global minimizers that satisfy $|\langle a_i, z \rangle| = b_i$, for $i = 1, \dots, m$. The gradient of the loss function (6) is

$$\nabla \ell_{\text{SAF}}(\boldsymbol{z}) = \frac{1}{m} \sum_{i=1}^{m} \left(g_{k,\gamma b_i}(\boldsymbol{a}'_i \boldsymbol{z}) - g_{k,\gamma b_i}(b_i) \right) \left(|\boldsymbol{a}'_i \boldsymbol{z}|^k + \gamma^k b_i^k \right)^{\frac{1}{k} - 1} \left| \boldsymbol{a}'_i \boldsymbol{z} \right|^{k-2} \boldsymbol{a}_i \boldsymbol{a}'_i \boldsymbol{z}.$$
(7)

It is hard to analytically determine the best setting of parameters k and γ . Therefore we simply take k = 4 and $\gamma = 1$ based on extensive numerical experiments.

An earlier work proposed a similar loss function method in view of adding perturbation [19]. However, our method is proposed from the view of utilizing a smooth alternative of |x| and is more generalized. Besides (5), SAF can also adopt other smooth alternative of |x| such as the well-known log-cosh function [20].

SAF can be seen as a natural improved version of the original AF method. According to [13], amplitude-based loss function (3) can be regarded as a direct application of traditional least squares method to phase retrieval, and shows to be better than WF (2). However, jumps of gradient $\nabla \ell_i(z)$ exist in the vicinity of the line $\{z : a'_i z = 0\}$, which may unstabilize the gradient descent algorithm, especially when the measurement number is around the information-theoretical limit. To tackle this, AF's variants TAF and RAF modifies the gradient function, and have achieved better empirical performance. The idea of this paper is similar, but we demonstrate that directly adjusting the loss function with a smooth function (5) can also be feasible.

Fig. 1 presents a two-dimensional real-valued PR example to demonstrate the difference between the loss functions of AF and SAF. The original solution is $\boldsymbol{x} = (\frac{\sqrt{2}}{2}, \frac{\sqrt{2}}{2})'$, and the measuring vectors are $\boldsymbol{a}_i = (\sin \theta_i, \cos \theta_i)'$, where $\theta_i = \frac{i\pi}{5}, i = 0, \dots, 4$. It can be seen that two global minima marked with circles are surrounded by dense contours for AF and SAF as shown in Fig. 1a and Fig. 1c. However, there are two extra local minima marked with crosses for AF as shown in Fig. 1a. Furthermore, the contours of AF are not smooth or regular which can cause difficulties for some gradient-descending solvers, while SAF is infinitely differentiable which makes high order optimization methods applicable.

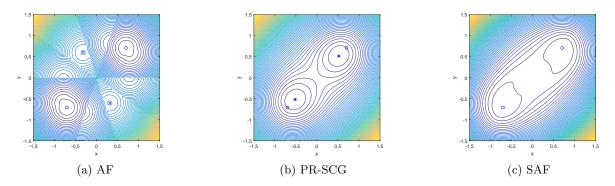


Figure 1: Contour plot of loss functions. SAF has no local minimum while AF has another 2 spurious minima marked with crosses.

Fig. 1b presents the contours of PR-SCG loss function with $\epsilon = 0.3$ in (4). The global optimal points is marked with '*' and obviously deviate from the true solution of PR. Therefore, an iteratively shrinking rule for ϵ is necessary for PR-SCG to ensure the convergency to the original solution. In contrast, the loss function of SAF has same global minima with (3). Besides, current results only demonstrate that PR-SCG converges to some Clark stationary point, but the convergency to the global minima has not been established yet.

2.2 Algorithm

Since the loss function (6) is non-convex, an elaborate initialization is needed to obtain a good initial estimate for global convergence. Because the initialization method is not the focus of this paper, we simply choose the weighted maximal correlation initialization method proposed by Wang [15]. This method first calculates $\eta = \sqrt{\sum_{i=1}^{m} b_i^2/m}$ as the estimate of $||\boldsymbol{x}||$. Then the direction of \boldsymbol{x} is estimate by the leading eigenvector $\tilde{\boldsymbol{z}}$ of the matrix $\boldsymbol{M} := \sum_{i \in \mathcal{I}} \sqrt{b_i} \boldsymbol{a}_i \boldsymbol{a}'_i / ||\boldsymbol{a}_i||^2$, where \mathcal{I} is the set of indices corresponding to the largest values of $b_i / ||\boldsymbol{a}_i||$. Proposition 1 in [15] tells that the estimate $\boldsymbol{z}_0 = \eta \tilde{\boldsymbol{z}} / ||\tilde{\boldsymbol{z}}||$ satisfying

dist
$$(\boldsymbol{z}_0, \boldsymbol{x}) \leq \frac{1}{20} \|\boldsymbol{x}\|,$$
 (8)

with probability at least $1 - C \exp(-c_1 m)$, if $m \ge c |\mathcal{I}| \ge c_2 n$ for some constants c_0, c_1, c_2, C and sufficiently large n.

We use the gradient descent method to search for the global minimizer from the above initializer; that is

$$\boldsymbol{z}_{t+1} = \boldsymbol{z}_t - \mu_t \nabla \ell(\boldsymbol{z}_t), \tag{9}$$

where μ_t is the learning rate. In the next section we show that a proper fixed μ_t suffices to ensure the global convergence under a good initialization. To obtain a faster convergence rate, we use the backtracking strategy to determine μ_t in numerical experiments. The details of SAF is presented in Algorithm 1. Algorithm 1 SAF: Smooth Amplitude Flow Method

Input: $\{a_i\}_{i=1}^m, \{b_i\}_{i=1}^m$; maximum number of iterations T; step length μ ; backtracking parameters α, β and s_{\max} ; truncation parameter I.

- 1: Construct \mathcal{I} which includes indices corresponding to the *I* largest entries among $\{b_i\}_{i=1}^m$.
- 2: Initialize $z_0 := \sqrt{\frac{1}{m} \sum_{i=1}^m b_i^2} \tilde{z}$, where \tilde{z} is the normalized leading eigenvector of

$$oldsymbol{M} := \sum_{i \in \mathcal{I}} \sqrt{b_i} rac{oldsymbol{a}_i oldsymbol{a}_i'}{\|oldsymbol{a}_i\|^2}$$

3: for t = 0 : T - 1 do Compute gradient $\boldsymbol{g}_t = \nabla_{\text{SAF}} \ell(\boldsymbol{z}_t)$ according to (7) 4: 5: s = 0while $\ell_{\text{SAF}}(\boldsymbol{z}_t - \beta^s \mu \boldsymbol{g}_t) > \ell_{\text{SAF}}(\boldsymbol{z}_t) - \alpha \beta^s \mu \|\boldsymbol{g}_t\|^2$ and $s < s_{\text{max}}$ do 6: s = s + 1▷ backtracking 7: end while 8: $\mu_t = \mu \beta^s$ 9: $\boldsymbol{z}_{t+1} = \boldsymbol{z}_t - \mu_t \boldsymbol{g}_t$ 10:11: **end for** Output: z_T

3 Theoretical guarantees for global convergence

This section establishes the global convergence of Algorithm 1 for the real Gaussian model. This proof can also be extended to the complex Gaussian naturally using the Wirtinger gradient. For simplicity, we write $\ell_{\text{SAF}}(\boldsymbol{z})$ simply as $\ell(\boldsymbol{z})$ in the following text.

The geometric convergence of SAF is characterized by the following theorem.

Theorem 1. Consider the problem of finding arbitrary $\mathbf{x} \in \mathbb{R}^n$ from the phaseless measurements (1) with real Gaussian measurement vectors. If $m \ge c_0 n$ and we adopt a fixed learning rate $\mu \le \tilde{\mu}$, then with probability at least $1 - C \exp(-c_1 m)$, the SAF estimates \mathbf{z}_t in Algorithm 1 obey the geometric convergence:

dist
$$(\boldsymbol{z}_t, \boldsymbol{x}) \le \frac{1}{20} (1 - \nu)^t \|\boldsymbol{x}\|, \quad t = 0, 1, \cdots$$
 (10)

where $c_0, c_1, C > 0, 0 < \nu < 1$ and $\tilde{\mu}$ are some certain constants.

Combining Theorem 1 and the error of initialization (8), SAF can recover the original signal given $\mathcal{O}(n)$ measurements. Moreover, starting from an elaborate initial estimate, $\mathcal{O}(\log 1/\epsilon)$ iterations suffice to give a solution with RMSE error less than ϵ . Combined with the per-iteration complexity $\mathcal{O}(mn)$ we conclude that SAF solves PR in time $\mathcal{O}(mn \log \frac{1}{\epsilon})$, which is proportional to the time required by the processor to read the entire data $\{A; b\}$.

The proof of Theorem 1 hinges on proving the local regularity condition $RC(\mu, \lambda, c)$, i.e.

$$\langle \nabla \ell(\boldsymbol{z}), \boldsymbol{h} \rangle \ge \frac{\mu}{2} \| \nabla \ell(\boldsymbol{z}) \|^2 + \frac{\lambda}{2} \| \boldsymbol{h} \|^2$$
 (11)

for all \boldsymbol{z} such that $\|\boldsymbol{h}\| = \|\boldsymbol{z} - \boldsymbol{x}\| \le \epsilon \|\boldsymbol{x}\|$ for some constant $0 < \epsilon < 1$. As shown in [21], the ball $\{\boldsymbol{z} : \|\boldsymbol{z} - \boldsymbol{x}\| \le \epsilon \|\boldsymbol{x}\|\}$ can be seen as a basin of attraction towards the global optimum; once the initialization lands into this neighborhood, geometric convergence can be guaranteed, i.e.,

dist
$$(\boldsymbol{z} + \mu \nabla \ell(\boldsymbol{z}), \boldsymbol{x})^2 \le (1 - \mu \lambda) \operatorname{dist} (\boldsymbol{z}, \boldsymbol{x})^2$$
. (12)

Evidently, Theorem 1 holds asthmatically once the $RC(\mu, \lambda, \epsilon)$ is proved.

Lemma 1 and Lemma 2 in A respectively demonstrate that

$$\|\nabla \ell(\boldsymbol{z})\| \le (1+\delta) \|\boldsymbol{h}\|, \qquad (13)$$

and

$$\langle \nabla \ell(\boldsymbol{z}), \boldsymbol{h} \rangle \ge (0.07 - \epsilon) \|\boldsymbol{h}\|^2,$$
(14)

hold with probability at least $1 - C \exp(-c_1 m)$ given $m \ge c_0 n$. Using the above two bounds we can reach the regularity condition if μ and λ satisfy

$$0.07 - \epsilon \ge \frac{\mu}{2} (1+\delta)^2 + \frac{\lambda}{2},$$
(15)

which indicates an upper bound $\mu \leq 2 \times 0.07 = 0.14$, which suggests the range of the step size. In practice, the step size μ can be significantly larger while still ensuring the global convergence, since several bound results in our proof can be further tighten with more delicate techniques.

4 Numerical results

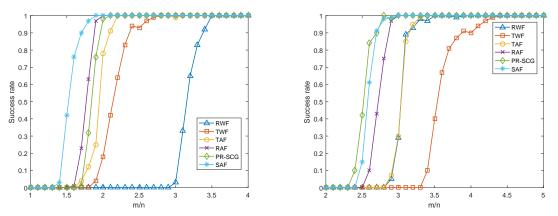
This section presents several numerical experiments to verify our theoretical analysis. We also compare SAF with other state-of-the-art gradient descent methods including WF, RWF, TAF and RAF in terms of the empirical rate of recovery and the convergence rate. All the experiments were conducted with Matlab 2016a on a personal laptop with Intel Core i7 6820HQ. Not only the real-valued Gaussian model, but also the complex-valued Gaussian model and the CDP model are tested. In following experiments, the learning rate $\mu = 4$ and 7 for the real model and the complex model respectively, $\alpha = 0.4$, $\beta = 0.2$, truncation parameter $I = \lfloor \frac{3m}{13} \rfloor$ in the initialization stage and $s_{\text{max}} = 2$ for the backtracking parameters. The maximum iteration number T is set as 5000. We define the normalized mean-square error NMSE := $\text{dist}^2(\mathbf{z}, \mathbf{x}) / \|\mathbf{x}\|^2$ for numerical comparison. To avoid the influence of initialization methods, all tested algorithms are seeded with the same maximal correlation methods.

For readers to reproduce the numerical tests conveniently, the Matlab codes are available at https://github.com/qiluo10/smooth-amplitude-flow.

4.1 Comparison of empirical success rate

We compare SAF with other state-of-the-art gradient methods for the noiseless Gaussian model under varying m/n in terms of empirical success rate. Each success rate are calculated over 100 independent trials and a trial is declared successful if NMSE of the returned result is smaller than 10^{-5} . The results are depicted in Fig. 2. It is shown that less number of measurements suffice for SAF to recover the true signal \boldsymbol{x} in comparison with AF method and its variants in real case. In the complex case, SAF is second only to PC-SCG by a narrow gap. It should be pointed out that the convergence to global optimum has not been established for PR-SCG. Particularly, Fig. 2 illustrates that SAF achieves a high success rate of over 95% when $m/n \ge 1.8$ and a perfect recovery when $m/n \ge 1.9$ in the real case. In the complex case, both SAF and PR-SCG achieve a recovery rate larger than 95% when $m/n \ge 2.8$ and a 100% recovery when $m/n \ge 3$.

It is noteworthy that SAF is the only method that achieves a 100% with a sampling complexity lower than the information-theoretical limit in both the real and complex cases. Moreover, it is enlightening that SAF simply minimizing a novel loss function can outperform other existing algorithms with complicated operations upon the gradient or loss function.



(a) Noiseless real-valued model with \boldsymbol{x} and \boldsymbol{a}_i independently sampled from $\mathcal{N}(0, \boldsymbol{I}_n)$ (b) Noiseless complex-valued model with \boldsymbol{x} and \boldsymbol{a}_i independently sampled from $\mathcal{N}(0, \frac{1}{2}\boldsymbol{I}_n) + j\mathcal{N}(0, \frac{1}{2}\boldsymbol{I}_n)$.

Figure 2: Empirical rate of success versus $\frac{m}{n}$ with n = 1000.

4.2 Computational cost

We compare the convergence rate and the time cost of SAF with other gradient descent methods, under information-theoretic limits m = 2n and m = 4n for the real and complex cases respectively. To accelerate convergence for SAF, a larger step $\mu = 6$ and 10 separately for the real and complex case, while stilling achieving a 100% success rate in this experiment. Table 1 presents the number of iterations and time cost before achieving a NMSE of 10^{-14} for each algorithm, averaged over 100 successful trials. The optimal value is shown in bold and the second-best result is underlined in each column. It can be observed that SAF is the second best algorithm in terms of convergence, next only to the conjugate gradient method PR-SCG. SAF ranks first and second in terms of the time cost in complex and real cases separately.

4.3 Robustness to noise

To show the robustness of SAF against additive noise, Fig.. 3 illustrates the NMSE as a function of the signal-to-noise ratio (SNR) under different m/n. The data under the Gaussian model was generated as $b_i = (|\langle \boldsymbol{a}_i, \boldsymbol{x} \rangle|^2 + \eta_i)^{1/2}$, with η_i independently sampled from $\mathcal{N}(0, \sigma^2)$, where σ^2 is set to achieved certain SNR = $10 \log_{10}(||\boldsymbol{A}\boldsymbol{x}||^2/m\sigma^2)$. For all choices of m, the NMSE scale decrease proportionally to the SNR, which demonstrates the stability of SAF. It is noteworthy that SAF

Algorithms	Real Case $(m/n = 2)$		Complex Case $(m/n = 4)$		
	Iterations	Time (s)	Iterations	Time (s)	
TWF	-	-	1273.68	14.20	
RWF	-	-	859.72	9.86	
TAF	745.51	0.97	752.74	<u>9.01</u>	
RAF	1865.22	2.39	1206.10	13.64	
PR-SCG	138.28	1.29	132.90	9.44	
\mathbf{SAF}	$\underline{294.25}$	1.08	306.39	7.43	

Table 1: Comparison of computational costs.

performs robustly even under information-theoretic limit for both the real and complex Gaussian models, which has not been observed for other algorithms to the best of our knowledge.

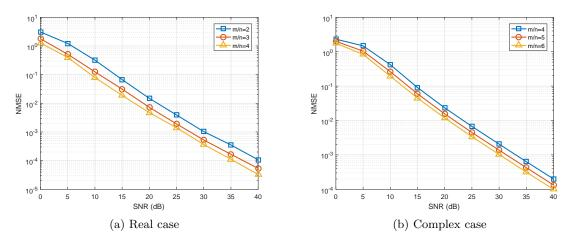


Figure 3: NMSE vs SNR for SAF under the noise Gaussian model with n = 1000.

4.4 Image reconstructions

To demonstrate the feasibility and scalability of SAF in phase retreival of real images, we compare SAF with other state-of-the-arts on recovering the Lena image from masked Fourier intensity measurements. This image is gray-scale that can be represented by a matrix $\boldsymbol{X} \in \mathbb{R}^{256 \times 256}$. Denoting $\boldsymbol{x} \in \mathbb{R}^n$ be a vectorization of \boldsymbol{X} , the CDP model with K masks is


$$\boldsymbol{b}^{(k)} = |\boldsymbol{F}\boldsymbol{D}^{(k)}\boldsymbol{x}|, \quad k = 1, \cdots, K,$$
(16)

where \mathbf{F} represents the discrete Fourier transform matrix, and the diagonal matrix $\mathbf{D}^{(k)}$ is the mask, with diagonal entries sampled uniformly at random from $\{1, -1, j, -j\}$. When using more than 4 masks, SAF and other exiting methods like RAF, PR-SCG with the maximum correlation initializer can recover the original image successfully. Is it possible to adopt an ever smaller K? Fig. 4 gives a recovered result of SAF after 200 gradient iterations in CDP model with 3 masks. Then we compare SAF with other algorithms in terms of the recovery rate. All algorithms are

Table 2: Comparisons of the success rate among algorithms on Lena image (K=3)

Algorithms	SAF	RAF	PR-SCG	TAF	RWF	TWF
Success Rate	0.95	0.84	0.70	0.51	0.52	0

seeded with the reweighted maximal correlation initialization and output results. The comparison of success rate is shown in Table 2. It is noteworthy that all presented algorithm SAF enjoys the highest success rate and can recover the image nearly perfectly.



(a) Ground truth

(b) Initialization

(c) Recovered result

Figure 4: Recovered result by SAF after 200 gradient iterations from the initialization. The RMSE of initialization is 1.04 and the final RMSE is 1.04×10^{-3} .

5 Conclusion

This paper put forward SAF to solve the phase retrieval problem based on a novel smooth amplitudebased loss function. This loss function utilizes a smooth function to get rid of the non-smoothness of the original amplitude-based loss function. We prove the global geometric convergence of SAF with an elaborate initialization. Our SAF approach is conceptually simple and can be easily implemented since it does not need extra truncating or reweighing operations upon the gradient function as many other state-of-the-art solvers do. Substantial numerical tests were conducted and illustrated that our new loss function enjoys advantages in sampling complexity and computational efficiency. SAF also has potential to be extended to other scenarios, e.g. recovering signals the sparsity or nonnegativity constraint. We preliminarily analyze the reason behind the dramatic improvement brought by such a new loss function. It will be of great interest to deeply investigate theoretical advantages of our SAF approach when measuring times is lower than the information-theoretic limit.

Acknowledgments

This work was supported in part by National Natural Science foundation (China): 61571008. The authors would like to thank Samuel Pinilla for kindly sharing the codes and helpful discussion about PR-SCG.

References

- J. Miao, P. Charalambous, J. Kirz, D. Sayre, Extending the methodology of x-ray crystallography to allow imaging of micrometre-sized non-crystalline specimens, Nature 400 (6742) (1999) 342344.
- [2] Y. Shechtman, Y. C. Eldar, O. Cohen, H. N. Chapman, J. Miao, M. Segev, Phase retrieval with application to optical imaging: a contemporary overview, IEEE Signal Processing Magazine 32 (3) (2015) 87–109.
- [3] M. Stefik, Inferring dna structures from segmentation data, Artificial Intelligence 11 (1-2) (1978) 85–114.
- [4] C. Fienup, J. Dainty, Phase retrieval and image reconstruction for astronomy, Academic, New York, 1987, pp. 231–275.
- [5] A. Ben-Tal, A. Nemirovski, Lectures on modern convex optimization: analysis, algorithms, and engineering applications, Vol. 2, Siam, 2001.
- [6] E. J. Candes, T. Strohmer, V. Voroninski, Phaselift: Exact and stable signal recovery from magnitude measurements via convex programming, Communications on Pure and Applied Mathematics 66 (8) (2013) 1241–1274.
- [7] E. J. Candès, X. Li, Solving quadratic equations via phaselift when there are about as many equations as unknowns, Foundations of Computational Mathematics 14 (5) (2014) 1017–1026.
- [8] I. Waldspurger, A. dAspremont, S. Mallat, Phase recovery, maxcut and complex semidefinite programming, Mathematical Programming 149 (1-2) (2015) 47–81.
- [9] K. Huang, Y. C. Eldar, N. D. Sidiropoulos, Phase retrieval from 1d fourier measurements: Convexity, uniqueness, and algorithms, IEEE Transactions on Signal Processing 64 (23) (2016) 6105–6117.
- [10] T. Goldstein, C. Studer, Phasemax: Convex phase retrieval via basis pursuit, IEEE Transactions on Information Theory 64 (4) (2018) 2675–2689.
- [11] P. Netrapalli, P. Jain, S. Sanghavi, Phase retrieval using alternating minimization, in: Advances in Neural Information Processing Systems, 2013, pp. 2796–2804.
- [12] E. J. Candes, X. Li, M. Soltanolkotabi, Phase retrieval via wirtinger flow: Theory and algorithms, IEEE Transactions on Information Theory 61 (4) (2015) 1985–2007.
- [13] H. Zhang, Y. Liang, Reshaped wirtinger flow for solving quadratic system of equations, in: Advances in Neural Information Processing Systems, 2016, pp. 2622–2630.
- [14] G. Wang, G. B. Giannakis, Y. C. Eldar, Solving systems of random quadratic equations via truncated amplitude flow, IEEE Transactions on Information Theory.
- [15] G. Wang, G. B. Giannakis, Y. Saad, J. Chen, Phase retrieval via reweighted amplitude flow, IEEE Transactions on Signal Processing 66 (11) (2018) 2818–2833.

- [16] H. Zhang, Y. Chi, Y. Liang, Provable non-convex phase retrieval with outliers: Median truncatedwirtinger flow, in: International conference on machine learning, 2016, pp. 1022–1031.
- [17] S. Pinilla, J. Bacca, H. Arguello, Phase retrieval algorithm via nonconvex minimization using a smoothing function, IEEE Transactions on Signal Processing 66 (17) (2018) 4574–4584.
- [18] C. Zhang, X. Chen, Smoothing projected gradient method and its application to stochastic linear complementarity problems, SIAM Journal on Optimization 20 (2) (2009) 627–649.
- [19] B. Gao, Y. Wang, Z. Xu, Solving a perturbed amplitude-based model for phase retrieval, arXiv preprint arXiv:1904.10307.
- [20] K. Choo, G. Carleo, N. Regnault, T. Neupert, Symmetries and many-body excitations with neural-network quantum states, Physical review letters 121 (16) (2018) 167204.
- [21] Y. Chen, E. Candes, Solving random quadratic systems of equations is nearly as easy as solving linear systems, in: Advances in Neural Information Processing Systems, 2015, pp. 739–747.
- [22] E. J. Candes, T. Strohmer, V. Voroninski, Phaselift: Exact and stable signal recovery from magnitude measurements via convex programming, Communications on Pure and Applied Mathematics 66 (8) (2013) 1241–1274.
- [23] Y. C. Eldar, G. Kutyniok, Compressed sensing: theory and applications, Cambridge university press, 2012.

A Supporting Lemmas for Section 3

For clarity, we give a convergence analysis for SAF with $\gamma = 1, k = 4$, and we conjecture that SAF adopting other reasonable setting of γ and k can also be proved with the similar routine.

For convenience, we rewrite the gradient function $\{\nabla \ell_i(z)\}_{i=1}^m$ into a unified form by a bivariate function f:

$$\nabla \ell_i(\boldsymbol{z}) = f(\boldsymbol{a}_i' \boldsymbol{z}, b_i) \boldsymbol{a}_i,$$

where

$$f(x,y) = \left((x^4 + y^4)^{1/4} - 2^{1/4}y \right) (x^4 + y^4)^{-3/4} x^3.$$
(17)

 $f(\cdot, b_i)$ has the following properties:

Property 1. $f(x, b_i) = f(-x, b_i)$.

Property 2. For any $x \in [-b_i, b_i]$, we have $f(\pm b_i + x, b_i)x \ge 0$.

Property 3. $f(\pm b_i + x, b_i) x \ge 0.18x^2$ holds for any $x \in [-b_i/5, b_i/5]$.

Property 4. $|f(\pm b_i + x, b_i)/x| \le 1$.

Property 1 is obvious. The details of proving other properties are put in the Appendix B. These four properties are the key intergradients in the proof of global convergence. For SAF with other setting of $\gamma > 0$ and k > 2, one can also establish these 4 properties.

The regularity condition can be proved by finding the upper bound on $\|\nabla \ell(\boldsymbol{z})\|$ using the property 3 in Lemma 1, and finding the lower bound on $\langle \nabla \ell(\boldsymbol{z}), \boldsymbol{h} \rangle$ based on Property 2 in Lemma 2.

Lemma 1. Fix $\delta > 0$, given $m > c_0 n$,

$$\|\nabla \ell(\boldsymbol{z})\| \le (1+\delta) \,\|\boldsymbol{h}\| \tag{18}$$

holds with probability at least $1-C \exp(-c_1 m)$, where c_0, c_1 and C > 0 are some universal constants. Proof. Since $\nabla \ell_1(\mathbf{z}) = f(\mathbf{a}' \mathbf{x} + \mathbf{a}' \mathbf{h} \ \mathbf{h}_1) \mathbf{a}_1$

$$\nabla \ell_i(\boldsymbol{z}) = f(\boldsymbol{a}_i' \boldsymbol{x} + \boldsymbol{a}_i' \boldsymbol{h}, b_i) \boldsymbol{a}_i$$

= $\left(f(\boldsymbol{a}_i' \boldsymbol{x} + \boldsymbol{a}_i' \boldsymbol{h}, b_i) / (\boldsymbol{a}_i' \boldsymbol{h}) \right) \boldsymbol{a}_i \boldsymbol{a}_i' \boldsymbol{h}$ (19)

and $|f(\pmb{a}_i'\pmb{x}+\pmb{a}_i'\pmb{h},b_i)/(\pmb{a}_i'\pmb{h})|\leq 1$, then we have

$$\|\nabla \ell(\boldsymbol{z})\| = \left\| \sum_{i=1}^{m} \frac{1}{m} \left(f(\boldsymbol{a}'_{i}\boldsymbol{x} + \boldsymbol{a}'_{i}\boldsymbol{h}, b_{i}) / (\boldsymbol{a}'_{i}\boldsymbol{h}) \right) \boldsymbol{a}_{i}\boldsymbol{a}'_{i}\boldsymbol{h} \right\|$$

$$\leq \left\| \sum_{i=1}^{m} \frac{1}{m} \left(f(\boldsymbol{a}'_{i}\boldsymbol{x} + \boldsymbol{a}'_{i}\boldsymbol{h}, b_{i}) / (\boldsymbol{a}'_{i}\boldsymbol{h}) \right) \boldsymbol{a}_{i}\boldsymbol{a}'_{i} \right\| \|\boldsymbol{h}\|$$

$$\leq \left\| \sum_{i=1}^{m} \frac{1}{m} \left| f(\boldsymbol{a}'_{i}\boldsymbol{x} + \boldsymbol{a}'_{i}\boldsymbol{h}, b_{i}) / (\boldsymbol{a}'_{i}\boldsymbol{h}) \right| \boldsymbol{a}_{i}\boldsymbol{a}'_{i} \right\| \|\boldsymbol{h}\|$$

$$\leq \left\| \sum_{i=1}^{m} \frac{1}{m} \boldsymbol{a}_{i}\boldsymbol{a}'_{i} \right\| \|\boldsymbol{h}\|$$
(20)

The last inequality is induced by Property 3.

By Lemma 3.1 in [22], as long as $m > c_0 n$ for sufficiently large c_0 , we have

$$\left\|\sum_{i=1}^{m} \frac{1}{m} \boldsymbol{a}_{i} \boldsymbol{a}_{i}'\right\| \|\boldsymbol{h}\| \leq \sqrt{1+\delta} \|\boldsymbol{h}\| \leq (1+\delta) \|\boldsymbol{h}\|$$
(21)

with probability at least $1 - C \exp(-c_1 m)$.

Lemma 2. For any sufficiently small constant $\epsilon > 0$, there exist some universal constants c_0, c_1, C such that, given $m \ge c_0 n$,

$$\langle \nabla \ell(\boldsymbol{z}), \boldsymbol{h} \rangle \ge \tau \|\boldsymbol{h}\|^2$$
 (22)

holds with probability at least $1 - C \exp(-c_1 m)$ for all $\mathbf{h} \in \mathbb{R}^n$ obeying $\|\mathbf{h}\| \leq \|\mathbf{x}\|/20$. Here $\tau = 0.07 - \epsilon$.

Proof. We introduce the following events for $i = 1, \dots, m$:

$$egin{aligned} \mathcal{A} &:= \left\{ i: |oldsymbol{a}_ioldsymbol{h}| < rac{1}{5} \, |oldsymbol{a}_ioldsymbol{x}|
ight\}, \ \mathcal{B} &:= \left\{ i: rac{1}{5} \, |oldsymbol{a}_ioldsymbol{x}| \leq |oldsymbol{a}_ioldsymbol{h}| < |oldsymbol{a}_ioldsymbol{x}|
ight\}, \end{aligned}$$

and

$$\mathcal{C} := \left\{ i : |\boldsymbol{a}_i \boldsymbol{h}| > |\boldsymbol{a}_i \boldsymbol{x}|
ight\}.$$

Using Lemma

Then we have

$$\langle \nabla \ell(\boldsymbol{z}), \boldsymbol{h} \rangle = \frac{1}{m} \sum_{i=1}^{m} f(\boldsymbol{a}_{i}'\boldsymbol{z}, b_{i}) \boldsymbol{a}_{i}' \boldsymbol{h} = \frac{1}{m} \sum_{i \in \mathcal{A} \cup \mathcal{B} \cup \mathcal{C}} f(\boldsymbol{a}_{i}'\boldsymbol{z}, b_{i}) \boldsymbol{a}_{i}' \boldsymbol{h}$$
(23)

According to Property 2, we have

$$\frac{1}{m}\sum_{i\in\mathcal{B}}f(\boldsymbol{a}_{i}^{\prime}\boldsymbol{z},b_{i})\boldsymbol{a}_{i}^{\prime}\boldsymbol{h}\geq0.$$
(24)

Therefore

$$\langle \nabla \ell(\boldsymbol{z}), \boldsymbol{h} \rangle \geq \frac{1}{m} \sum_{i \in \mathcal{A}} f(\boldsymbol{a}'_{i}\boldsymbol{z}, b_{i}) \boldsymbol{a}'_{i}\boldsymbol{h} + \frac{1}{m} \sum_{i \in \mathcal{C}} f(\boldsymbol{a}'_{i}\boldsymbol{z}, b_{i}) \boldsymbol{a}'_{i}\boldsymbol{h}$$

$$\geq \frac{1}{m} \sum_{i \in \mathcal{A}} s |\boldsymbol{a}'_{i}\boldsymbol{h}|^{2} - \frac{1}{m} \sum_{i \in \mathcal{C}} |f(\boldsymbol{a}'_{i}\boldsymbol{z}, b_{i})\boldsymbol{a}'_{i}\boldsymbol{h}|^{2}$$

$$\geq \frac{1}{m} \sum_{i \in \mathcal{A}} s |\boldsymbol{a}'_{i}\boldsymbol{h}|^{2} - \frac{1}{m} \sum_{i \in \mathcal{C}} |\boldsymbol{a}'_{i}\boldsymbol{h}|^{2}$$

$$= \frac{1}{m} \sum_{i = 1}^{m} s |\boldsymbol{a}'_{i}\boldsymbol{h}|^{2} - \frac{1}{m} \sum_{i \in \mathcal{A}^{c}} s |\boldsymbol{a}'_{i}\boldsymbol{h}|^{2} - \frac{1}{m} \sum_{i \in \mathcal{C}} |\boldsymbol{a}'_{i}\boldsymbol{h}|^{2} ,$$

$$(25)$$

and the last two terms has the same form and can be bounded by the Lemma 3. Then we have

$$\langle \nabla \ell(\boldsymbol{z}), \boldsymbol{h} \rangle \ge 0.18 (\|\boldsymbol{h}\|^2 - 0.25 \|\boldsymbol{h}\|^2) - 0.065 \|\boldsymbol{h}\|^2 - \epsilon \|\boldsymbol{h}\|^2$$

= (0.07 - \epsilon) \|\boldsymbol{h}\|^2. (26)

Lemma 3. For any $\epsilon > 0$, given $m > c_0 n \epsilon^{-2} \log \epsilon^{-1}$, then

$$\frac{1}{m} \sum_{i=1}^{m} (\boldsymbol{a}_{i}^{\prime} \boldsymbol{h})^{2} \cdot \mathbf{1}_{\frac{1}{5} |\boldsymbol{a}_{i}^{\prime} \boldsymbol{x}| \leq |\boldsymbol{a}_{i}^{\prime} \boldsymbol{h}|} \leq (0.25 + \epsilon) \|\boldsymbol{h}\|^{2}$$
(27)

$$\frac{1}{m} \sum_{i=1}^{m} (\boldsymbol{a}_{i}'\boldsymbol{h})^{2} \cdot \mathbf{1}_{|\boldsymbol{a}_{i}'\boldsymbol{x}| \leq |\boldsymbol{a}_{i}'\boldsymbol{h}|} \leq (0.065 + \epsilon) \|\boldsymbol{h}\|^{2}$$
(28)

hold simultaneously with probability at least $1 - C \exp(-c_1 \epsilon^2 m)$ for all vectors $\mathbf{h} \in \mathbb{R}^n$ obeying $\|\mathbf{h}\| \leq \frac{1}{20} \|\mathbf{x}\|$, where c_0, c_1, C are some universal constants.

Proof. We only give the detailed proof of (27) here since the proof of (28) is almost the same. We first prove the bound for any fixed vector \boldsymbol{h} obeying $\|\boldsymbol{h}\| \leq \frac{1}{20} \|\boldsymbol{x}\|$ and then establish a uniform bound using an ϵ -net for all vectors.

To proceed, we introduce a Lipschitz function

$$\chi_{i}(t) := \begin{cases} t, & \text{if } t > r^{2}(\boldsymbol{a}_{i}'\boldsymbol{x})^{2}; \\ \frac{1}{\delta}(t - r^{2}(\boldsymbol{a}_{i}'\boldsymbol{x})^{2}) + r^{2}(\boldsymbol{a}_{i}'\boldsymbol{x})^{2}, & \text{if } (1 - \delta)(\boldsymbol{a}_{i}'\boldsymbol{x})^{2} \le t \le r^{2}(\boldsymbol{a}_{i}'\boldsymbol{x})^{2}; \\ 0, & \text{else}, \end{cases}$$
(29)

for $i = 1 \cdots, m$, where r > 0. The Lipschitz constant of $\chi_i(t)$ is $\frac{1}{\delta}$. We further have

$$\left(\boldsymbol{a}_{i}^{\prime}\boldsymbol{h}\right)^{2}\boldsymbol{1}_{r|\boldsymbol{a}_{i}^{\prime}\boldsymbol{x}|\leq|\boldsymbol{a}_{i}^{\prime}\boldsymbol{h}|}\leq\chi_{i}\left(|\boldsymbol{a}_{i}^{\prime}\boldsymbol{h}|^{2}\right)\leq|\boldsymbol{a}_{i}^{\prime}\boldsymbol{h}|^{2}\boldsymbol{1}_{\sqrt{1-\delta}\,r|\boldsymbol{a}_{i}^{\prime}\boldsymbol{x}|\leq|\boldsymbol{a}_{i}^{\prime}\boldsymbol{h}|\tag{30}$$

For convenience, we denote $\theta := \|\boldsymbol{h}\| / \|\boldsymbol{x}\|$ and construct random variables

$$\gamma_i := rac{|oldsymbol{a}_ioldsymbol{h}|^2}{{\left\|oldsymbol{h}
ight\|}^2} \mathbf{1}_{\sqrt{1-\delta}r|oldsymbol{a}_i'oldsymbol{x}| \leq |oldsymbol{a}_i'oldsymbol{h}|}.$$

We next compute the expectation of γ_i , via the conditional expectation,

$$\mathbf{E}[\gamma_i] = \iint_{-\infty}^{\infty} \mathbf{E}\left[\gamma_i \big| \boldsymbol{a}_i' \boldsymbol{x} = \tau_1 \, \| \boldsymbol{x} \|, \, \boldsymbol{a}_i' \boldsymbol{h} = \tau_2 \, \| \boldsymbol{h} \| \right] q(\tau_1, \tau_2) d\tau_1 d\tau_2, \tag{31}$$

where $q(\tau_1, \tau_2)$ is the probability density of two joint Gaussian random variables with correlation $\rho = \frac{h'x}{\|h\|\|x\|} \neq \pm 1$. Next, we calculate $E[\gamma_i]$ as a function of ρ :

$$\begin{split} \mathbf{E}[\gamma_{i}] &= \iint_{-\infty}^{\infty} \tau_{2}^{2} \cdot \mathbf{1}_{\sqrt{1-\delta}r|\tau_{1}|<|\tau_{2}|\theta} \cdot q(\tau_{1},\tau_{2})d\tau_{1}d\tau_{2} \\ &= \frac{1}{2\pi\sqrt{1-\rho^{2}}} \int_{-\infty}^{\infty} \tau_{2}^{2} \exp\left(-\frac{\tau_{2}^{2}}{2}\right) \int_{-\frac{-|\tau_{2}|\theta}{r\sqrt{1-\delta}}}^{-\frac{|\tau_{2}|\theta}{r\sqrt{1-\delta}}} \exp\left(-\frac{(\tau_{1}-\rho\tau_{2})^{2}}{2(1-\rho^{2})}\right) d\tau_{1}d\tau_{2} \\ &= \frac{1}{2\pi} \int_{-\infty}^{\infty} \tau_{2}^{2} \exp\left(-\frac{\tau_{2}^{2}}{2}\right) \int_{-\frac{|\tau_{2}|\theta}{r\sqrt{1-\delta}}}^{\frac{|\tau_{2}|\theta}{r\sqrt{1-\delta}}-\rho\tau_{2}} \exp\left(-\frac{\tau^{2}}{2}\right) d\tau d\tau_{2} \end{split}$$
(32)
$$&= \frac{1}{2\pi} \int_{-\infty}^{\infty} \tau_{2}^{2} \exp\left(-\frac{\tau_{2}^{2}}{2}\right) \cdot \sqrt{\frac{\pi}{2}} \left(\operatorname{erf}\left(\frac{\frac{|\tau_{2}|\theta}{r\sqrt{1-\rho^{2}}}-\rho\tau_{2}}{\sqrt{2(1-\rho^{2})}}\right) - \operatorname{erf}\left(-\frac{\frac{|\tau_{2}|\theta}{r\sqrt{1-\delta}}-\rho\tau_{2}}{\sqrt{2(1-\rho^{2})}}\right) \right) d\tau_{2} \\ &= \frac{1}{2\pi} \int_{0}^{\infty} \tau_{2}^{2} \exp\left(-\frac{\tau_{2}^{2}}{2}\right) \left(\operatorname{erf}\left(\frac{\left(\frac{\theta}{r\sqrt{1-\delta}}-\rho\right)\tau_{2}}{\sqrt{2(1-\rho^{2})}}\right) + \operatorname{erf}\left(\frac{\left(\frac{\theta}{r\sqrt{1-\delta}}+\rho\right)\tau_{2}}{\sqrt{2(1-\rho^{2})}}\right) \right) d\tau_{2} \end{split}$$

To prove (27), we let $r = \frac{1}{5}$ and take $\delta = 0.01$ and $\theta = 1/20$. Then for $\rho = \pm 1$, $E[\gamma_i] = 0$. As for $\rho \in (-1, 1)$, we calculate it numerically using Mathematica. The result is shown in Fig. 5 and we can see that $E[\gamma_i] \leq 0.25$ for $\rho \in [-1, 1]$.

Moreover, the second term of (32) indicates that $E[\gamma_i]$ is increasing with θ . Therefore we have $E[\gamma_i] \leq 0.25$ for $\theta \leq \frac{1}{20}$ and $\delta = 0.01$, which further indicates $E[\chi_i(|\boldsymbol{a}'_i\boldsymbol{h}|^2)] \leq 0.25$ for $\theta < 1/20$ and $\delta = 0.01$. Furthermore, $\chi_i(|\boldsymbol{a}'_i\boldsymbol{h}|^2)$ is sub-exponential. By the Bernstein-type sub-exponential tail bound [23],

$$\frac{1}{m}\sum_{i=1}^{m}\frac{\chi_i(|\boldsymbol{a}_i'\boldsymbol{h}|^2)}{\|\boldsymbol{h}\|^2} \le 0.25 + \epsilon$$
(33)

holds with probability at least $1 - \exp(-c_1 m \epsilon^2)$ for some universal constant c_1 if $\|\boldsymbol{h}\| \leq \frac{1}{20} \|\boldsymbol{x}\|$.

Thus we have proved that (27) holds for a fixed h. Now we show that this claim about a fixed h can be extended to all h. We prove this claim on the sphere $S := \{h : ||h|| = ||x||/20\}$, and then explain this remains true inside this sphere.

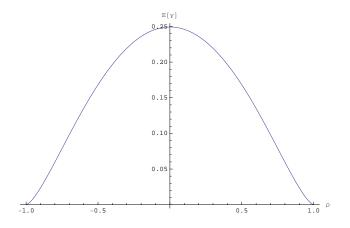


Figure 5: The figure of $E[\gamma_i]$ for $\theta = 1/20$, with respect to ρ .

Let $\epsilon' = \frac{1}{20} \epsilon \| \boldsymbol{x} \|$, and we construct a ϵ' -net $\mathcal{N}_{\epsilon'}$ covering the sphere \mathcal{S} . The cardinality $|\mathcal{N}_{\epsilon'}| \leq (1 + \frac{2}{\epsilon})^n$. For any vector $\boldsymbol{h} \in \mathcal{S}$, there exists $\boldsymbol{h}_0 \in \mathcal{N}_{\epsilon'}$ satisfying $\| \boldsymbol{h} - \boldsymbol{h}_0 \| \leq \epsilon' = \epsilon \| \boldsymbol{h} \|$. For all points on the $\mathcal{N}_{\epsilon'}$, we have

$$\frac{1}{m}\sum_{i=1}^{m} \left(\left| \boldsymbol{a}_{i}^{\prime} \boldsymbol{h}_{0} \right|^{2} \right) \leq \left(0.31 + \epsilon \right) \left\| \boldsymbol{h}_{0} \right\|^{2}, \quad \forall \boldsymbol{h}_{0} \in \mathcal{N}_{\epsilon^{\prime}}$$
(34)

with probability at least $1 - (1 + \frac{2}{\epsilon})^2 \exp(-c_1 m \epsilon^2)$. By Lemma 1 and Lemma 2 in [21],

$$\sum_{i=1}^{m} \frac{1}{m} \left(\left| \boldsymbol{a}_{i}' \boldsymbol{h} \right|^{2} - \left| \boldsymbol{a}_{i}' \boldsymbol{h}_{0} \right|^{2} \right) \le c_{2} \left\| \boldsymbol{h}' \boldsymbol{h} - \boldsymbol{h}_{0}' \boldsymbol{h} \right\|_{F} \le 3 \left\| \boldsymbol{h} - \boldsymbol{h}_{0} \right\|$$
(35)

holds with probability at least $1 - C \exp(-c_1 m)$ as long as $m > c_0 n$, with some universal constants $C, c_0, c_1, c_2 > 0$. Then we have

$$\left|\frac{1}{m}\sum_{i=1}^{m}\chi_{i}\left(\left|\boldsymbol{a}_{i}^{\prime}\boldsymbol{h}\right|^{2}\right)-\frac{1}{m}\sum_{i=1}^{m}\chi_{i}\left(\left|\boldsymbol{a}_{i}^{\prime}\boldsymbol{h}_{0}\right|^{2}\right)\right|$$

$$\leq\sum_{i=1}^{m}\frac{1}{m}\left|\chi_{i}\left(\left|\boldsymbol{a}_{i}^{\prime}\boldsymbol{h}\right|^{2}\right)-\chi_{i}\left(\left|\boldsymbol{a}_{i}^{\prime}\boldsymbol{h}_{0}\right|^{2}\right)\right|$$

$$\leq\frac{1}{\delta}\sum_{i=1}^{m}\frac{1}{m}\left\|\left|\boldsymbol{a}_{i}^{\prime}\boldsymbol{h}\right|^{2}-\left|\boldsymbol{a}_{i}^{\prime}\boldsymbol{h}_{0}\right|^{2}\right\|\qquad\left(\chi_{i}(t)\text{ is }\frac{1}{\delta}\text{-Lipschitz}\right)$$

$$\leq c_{2}\frac{1}{\delta}\left\|\boldsymbol{h}^{\prime}\boldsymbol{h}-\boldsymbol{h}_{0}\boldsymbol{h}\right\|_{F}\leq\frac{3}{\delta}\left\|\boldsymbol{h}-\boldsymbol{h}_{0}\right\|\cdot\left\|\boldsymbol{h}\right\|\leq\frac{3c_{2}\epsilon}{\delta}\left\|\boldsymbol{h}\right\|^{2}$$
(36)

On the event that both (34) and (36) hold, we have

$$\frac{1}{m}\sum_{i=1}^{m}\chi_{i}(\left|\boldsymbol{a}_{i}^{\prime}\boldsymbol{h}\right|^{2}) \leq \left(0.25 + \epsilon + 3c_{2}\epsilon/\delta\right)\|\boldsymbol{h}\|^{2},\tag{37}$$

for all $\|\boldsymbol{h}\|$ with $\|\boldsymbol{h}\| = \frac{1}{20} \|\boldsymbol{x}\|$.

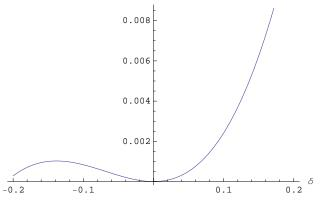


Figure 6: Plot of g(x)

As for the situation when $\|\boldsymbol{h}\| < \frac{1}{20} \|\boldsymbol{x}\|$, find $\boldsymbol{h} = \frac{1}{w} \boldsymbol{h}' \in \mathcal{S}$ and $w \in (0, 1)$. One can easily verify that

$$\chi_{i}(|\boldsymbol{a}_{i}'\boldsymbol{h}|^{2}) = \chi_{i}(|\boldsymbol{a}_{i}'w\boldsymbol{h}|^{2}) \leq w^{2}\chi_{i}(|\boldsymbol{a}_{i}'\boldsymbol{h}|^{2})$$

$$\leq (0.25 + \epsilon + 3c_{2}\epsilon/\delta) \|\boldsymbol{h}'\|^{2}, \qquad (38)$$

on the same event that (37) holds.

So far we have proved the (27). One can find that $E[\gamma_i] \leq 0.065$ when r takes 1 and reproduce the proof of (27) to prove (28).

B The proof of properties of SAF loss function

Property 1 holds because

$$f(-x,y) = \left(((-x)^4 + y^4)^{1/4} - 2^{1/4}y \right) ((-x)^4 + y^4)^{-3/4} (-x)^3 = -f(x,y).$$
(39)

As for Property 2, we have

$$f(b_i + x, b_i)x = \left(((b_i + x)^4 + b_i^4)^{1/4} - 2^{1/4}b_i \right) ((b_i + x)^4 + b_i^4)^{-3/4} (b_i + x)^3 x.$$
(40)

 $((b_i + x)^4 + b_i^4)^{-3/4}$ is always non-negative. $(b_i + x)^3 \ge 0$ when $x \ge -b_i$. And it is easy to check that

$$\left(\left((b_i + x)^4 + b_i^4 \right)^{1/4} - 2^{1/4} b_i \right) x \ge 0$$

for any x. Therefore the $f(b_i + x)x \ge 0$ holds for all $x \ge -b_i$. Because of Property 1, we have

$$f(-b_i + x, b_i)x = f(b_i - x, b_i)x \ge 0$$

when $x \leq b_i$. Hence Property 2 is proved.

It can be difficult to prove the Property 3 analytically. Here we demonstrate this property by directly plotting the graph of $g(x) = f(1+x, 1)x - 0.18x^2$ in Fig. 6.

Now we focus on Property 4. Because of Property 1, we need only prove the case $|f(b_i + \delta, b_i)/\delta| \le 1$. Then Property 4 holds since

$$\begin{aligned} |f(b_{i}+\delta,b_{i})| &= \left| ((b_{i}+\delta)^{4} + b_{i}^{4})^{1/4} - 2^{1/4}b_{i} \right| \frac{|b_{i}+\delta|^{3}}{((b_{i}+\delta)^{4} + b_{i}^{4})^{3/4}} \\ &= \left| ((b_{i}+\delta)^{4} + b_{i}^{4})^{1/4} - (b_{i}^{4} + b_{i}^{4})^{1/4} \right| \frac{|b_{i}+\delta|^{3}}{((b_{i}+\delta)^{4} + b_{i}^{4})^{3/4}} \\ &\leq ||b_{i}+\delta| - b_{i}| \frac{|b_{i}+\delta|^{3}}{((b_{i}+\delta)^{4} + b_{i}^{4})^{3/4}} \\ &\leq |\delta| \,. \end{aligned}$$
(41)