# Automated Data Integration, Cleaning and Analysis Using Data Mining and SPSS Tool For Technical School in Malaysia

#### Tajul Rosli Razak

Faculty of Computer and Mathematical Sciences Universiti Teknologi MARA(Perlis) 02600 Arau, Perlis, Malaysia.

#### Abdul Hapes Mohammed

Faculty of Computer and Mathematical Sciences Universiti Teknologi MARA(Perlis) 02600 Arau, Perlis, Malaysia.

#### Noorfaizalfarid Hj Mohd Noor

Faculty of Computer and Mathematical Sciences Universiti Teknologi MARA(Perlis) 02600 Arau, Perlis, Malaysia.

#### Muhamad Arif Hashim

Faculty of Computer and Mathematical Sciences Universiti Teknologi MARA(Perlis) 02600 Arau, Perlis, Malaysia. tajulrosli@perlis.uitm.edu.my

hapes232@perlis.uitm.edu.my

noorfaizal455@perlis.uitm.edu.my

muhamadarif487@perlis.uitm.edu.my

#### Abstract

Students' performance plays major role in determining the quality of our education system. Sijil Pelajaran Malaysia (SPM) is a public examination compulsory to be taken by Form 5 students in Malaysia. The performance gap is not only a school and classroom issue but also a national issue that must be addressed properly. This study aims to integrate, clean and analysis through automated data mining techniques. Using data mining techniques is one of the processes of transferring raw data from current educational system to meaningful information that can be used to help the school community to make a right decision to achieve much better results. This proved DM provides means to assist both educators and students, and improve the quality of education. The result and findings in the study show that automated system will give the same result compare with manual system of integration and analysis and also could be used by the management to make faster and more efficient decision in order to map or plan efficient teaching approach for students in the future.

Keywords: Data Integration, Data Cleaning, Data Analysis, Decision Support

## 1. INTRODUCTION

Examinations serve many purposes, which are to make assessment on the effectiveness of our education process, and subsequently facilitate improvement on the process. Examinations also serve the function of differentiations among students so that different groups of student with unique level learning ability can be grouped together for differentiated education.

Education is viewed as a critical factor in contributing to the long-term economic well-being of the country. Therefore, government realizes that the importance of maximizing the potential of each individual student, as well as the education system. In Malaysia, students generally are eligible in pursuing their higher education learning after finishing the secondary schools. From there, students have choices on how to pursuing their studies, either to join higher learning institutions such as polytechnic, public universities, private universities, community college or university college to enroll

the diploma or certificate level. On the other hand, students also may undertake the upper secondary program for two years in school and sit for Sijil Pelajaran Malaysia (SPM).

Students' performance plays major role in determining the quality of our education system. Sijil Pelajaran Malaysia (SPM) is a public examination compulsory to be taken by Form 5 students in Malaysia. The performance gap is not only a school and classroom issue but also a national issue that must be addressed properly [1]. As young generation, their performance in school is important to determine which schools that these children are streamed to further their studies either to daily school, boarding school, semi boarding school or religious school. In effect, this will influence their career path in the future. Factors such as gender [2,3], attendance [1,4], co-curricular activities [5] and family background [6] may influence their performance.

Generally, this study aims to integrate, clean and used that data for automated analysis through data mining techniques. Using data mining techniques is one of the processes of transferring raw data from current educational system to meaningful information that can be used to help the school community to make a right decision to achieve much better results. This proved DM provides means to assist both educators and students, and improve the quality of education. Unfortunately, using the traditional method not only increase the teaching load of the teachers, but also gives unnecessary burdens to students [7]. The result and findings in the study could be used by the management to make faster and more efficient decision in order to map or plan efficient teaching approach for students in the future.

## 2. PROBLEM STATEMENTS

Currently, most schools in Malaysia use Sistem Maklumat Murid (SMM) to collect their information related to family background, income and others as shown in Fig 1. The system gathered information including their names, birth certificate numbers, gender, age, parent's name, parent's job, parent's income, guidance status and sibilings. In order to get detail information about students, it is important to access to 'Borang Maklumat Murid' (BMM).

	SISTEM MAKLUMAT I Bahagia KEMENTERIAN PELAJARAN M	alaysia	MU 1993 3.82	
PILIN SEKOLAH	SK TAN SRI OHAZALI JAWI	11	#1.2608 18:23:59 PM	
	MAKLUMAT ASAS SEKOLAH	MAKLUMAT KE	ELAS	
SENOLAH	ABA7020 SIK TAN SRI GHAZALI JAWI	DARJAN RELAS	L P DL A	
ALAMAT	KAMPUNG AIR PANAS	D1 JAYA	16 15 31	
POSKOD (BANDAR	33328 GERIK	D1 MAJU	21 13 34	
NEGER	PERAK	D2 JAYA D2 MA.B	11 20 31	
LOKASI	LUAR BANDAR OFFICE A	07 560,00	14 19 32	
SESI	PAOI SAHAJA SRAL TIDAK	D3 MA.8	17 15 32	
JENIS SERVICIAN	SK	D4 JAYA	19 19 30	
PPD	PPD HULU PERAK	04 MA.83	18 21 39	
DAERAH	HULU PERAK	DS JAYA DS MA.RI	15 22 37	
DERMONAT SERVICE AN	BENDAH	DE JAXA	25 10 57	
NO TELEFON	067912151 NO FAX 057912151	DE MAJU	22 13 35	
NO AKAUN	001074-301164	PEA PEA I	16 9 25	
BINK	MAYBANK BERHAD	PEA FEA 2	14 11 25	
CAWANGAN	OERK			
KOD SEK	SERIOL ZH			
CARIAN	SCRULAR	JUMLAR RELAS 1 14	236 233 469	
Contraster 1	r			

FIGURE 1: Interface of SMM

Monthly examination marks are normally keyed-in by respective teacher and stored in Microsoft Excel. Analyses such as crosstabulation and prediction model development have not been explored since data has been key-in independently. School in general is rich with data which is beneficial if the later could be used to help teacher and management understand more about their student background based on their performance. Due to lack of effort in integrating table or database between SMM and student result, this study attempts to uncover the hidden information within SMM data and student result. This study also takes initiative to assist teacher upload their data file in the server for integration and analysis purposes will be done automatically by using automated web based with data mining facilities.

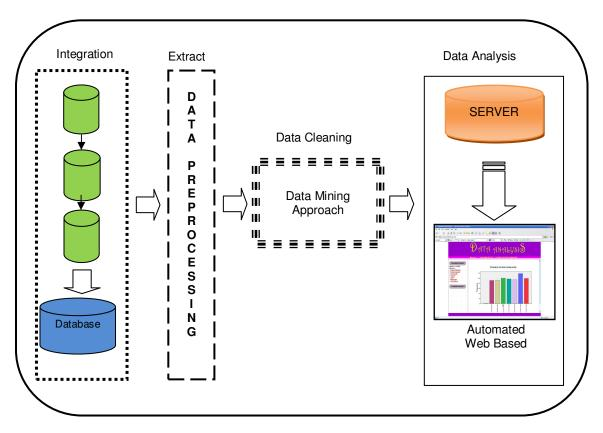
# 3. OBJECTIVE OF STUDY

Generally, the main objectives of this study are to perform integration, cleaning and automated analysis on school data management by using data mining approaches. The specific objectives are listed as:

- i. To integrate databases from different sources.
- ii. To preprocess data prior to mining process.
- iii. To design and implement the prototype of automated data integration.
- iv. To evaluate integrated data mining using data mining methods.

# 4. METHODOLOGY

The process flow of the study is illustrated as shown in Fig. 2 that consists of stage Integration, Extract, Cleaning.





#### 4.1 Data Integration

The initial phase is concerned with collection of data in Microsoft Excel format that integrate seven technical schools in Malaysia. These technical schools include SMK BELAGA SARAWAK, SMK INDERAPURA PAHANG, SMK KEPALA BATAS KEDAH, SMK KUALA KETIL KEDAH, SMK MARANG TERENGGANU, SMK SAMA GAGAH PULAU PINANG, and SMK TENGKU IDRIS SELANGOR. The data will be collected manually and was assist by Jabatan Pelajaran Negeri of each state. These technical schools were show in table 1 below. To analyze the results, descriptive statistics such as frequencies, cross tabulation, and charts were used to describe the output.

TECHNICAL SCHOOLS	STATE
SMK BELAGA	SARAWAK
SMK INDERAPURA	PAHANG
SMK KEPALA BATAS	KEDAH
SMK KUALA KETIL	KEDAH
SMK MARANG	TERENGGANU
SMK SAMA GAGAH	PULAU PINANG
SMK TENGKU IDRIS	SELANGOR

**Table 1**: Technical Schools that was selected to be samples

#### 4.2 Instrument

To make integration of that data, software SPSS 16.0 has been used to combine seven technical schools. The snapshot of the integration process is shown in Fig. 3.

🕞 🗐 🕰	- 	Potine Variable Prop	enties	899										
1 : Sekolah		Copy Data Properties										Visible: 108 of 108 Var		
		New Custom Attribut	e								1		Ť	
		🗟 Ogfine Dates		Nama	NOKP	TIN	JANT	KAUM	AGAMA	NOTEL	WARGA	NEGARA		
		🔡 Define Multiple Respo	inse Sets			G								
1	SMF	EE Interny Dublicate Car	101	SIN CHAMSUDDIN	940701115365		LELAKI	MELAYU	ISLAM	TIADA	MALAYSIA			
2	-			JI BIN MOHD ABDI KARIM	940302135462		LELAKI	MELAYU	ISLAM	TIADA	MALAYSIA			
0		Sgrt Cases		KAN	941116136491		LELAKI	MELAYU	ISLAM	TIADA	MALAYSIA			
4		III Sort Variables		NE AK SIBEK	948220135416				KRISTIAN	TIADA	MALAYSIA			
5		Transpose		JZIE AK SUHARTO	940803135133		LELAKI	BA	KRISTIAN	TIADA	MALAYSIA			
6		Restructure		RITANG	940125136365	5G	LELAKI	BA	PAGAN	TIADA	MALAYSIA			
7	SMF			🕼 Add Gases	94030813448	5G	PEREMPUAN	BA	KRISTIAN	TIADA	MALAYSIA			
8	SMP	Aggregate		Mariables	941109145247	5G	LELAKI	BA	KRISTIAN	TIADA	MALAYSIA			
9	SM	🔚 Copy Dataset		HACKIAC	940591136549	5G		BA	KRISTIAN	TIADA	MALAYSIA			
10	SM			CHEH AK RICKY	40912135567	5G	LELAKI	INDIA	KRISTIAN	TIADA	MALAYSIA			
1	DMM	Colort Course		A AK LUKEN	940116135312	5G	PEREMPUAN	BA	KRISTIAN	TIADA	MALAYSIA			
12	SMP	D weight Cases		HOOCHEE	940608135060	5G	PEREMPUAN	BA	KRISTIAN	TIADA	MALAYSIA			
13	SMR			IYMAN	940921135075	5G	LELAKI	BA	KRISTIAN	TIADA	MALAYSIA			
14	SMP	< BELAGA, SRWK	GLEN MAYE	R AK NYAWET	940515135459	5G	LELAKI	BA	ISLAM	TIADA	MALAYSIA			
15	SMP	< BELAGA, SRWK	GLORIA AK	GOLIP	941126135134	5G	PEREMPUAN	BA	KRISTIAN	TIADA	MALAYSIA			
16		< BELAGA, SRWK		N ABDUL HAMID	940419135061	5G		MELAYU	ISLAM	TIADA	MALAYSIA			
17	SMP	< BELAGA, SRWK	HAMIZAH BT	. Zaidi	940605135372	5G			ISLAM	TIADA	MALAYSIA			
18	SMP	< BELAGA, SRWK	HASNAIDAY	U BT. MUSTAFA	940423135478	5G	PEREMPUAN	BA	ISLAM	TIADA	MALAYSIA			
19	SMP	< BELAGA, SRWK	HENRY JUST	TINE AK JUTA	940611135651	5G	LELAKI	BA	ISLAM	TIADA	MALAYSIA			
20		< BELAGA, SRWK		HARNEY AK JITING	940503135531		LELAKI	BA	KRISTIAN	TIADA	MALAYSIA			
21	SMP	< BELAGA, SRWK	ISMA KHAILI	LIM	940616135555		LELAKI	CINA	ISLAM	TIADA	MALAYSIA			
22	SMP	< BELAGA, SRWK	JACKLY MEI	BRY AK ASUNG	941125135183	5G	LELAKI	BA	KRISTIAN	TIADA	MALAYSIA			
23	SMP	< BELAGA, SRWK	JELISON RU	SDDY AK JIKEN	940810135195	5G	LELAKI	BA	KRISTIAN	TIADA	MALAYSIA			
24	SMP	< BELAGA, SRWK	JUNITA AK A	NYIM	940821135502	5G	PEREMPUAN	BA	KRISTIAN	TIADA	MALAYSIA			
25		< BELAGA, SRWK	KETTY AK R	EMBAW	940831135100	5G	PEREMPUAN		PAGAN	TIADA	MALAYSIA			
26		< BELAGA, SRWK	KHAMIRUL S	SHAIRIZAL B. SAIDIN	930719135151	5G	LELAKI	MELAYU	ISLAM	TIADA	MALAYSIA			
	4													

FIGURE 3 : Snapshot of the integration process

#### 4.3 Respondents Data

There are seven technical schools in Malaysia that has been collected to represent as respondent data for this study which is SMK BELAGA SARAWAK (A), SMK INDERAPURA PAHANG (B), SMK KEPALA BATAS KEDAH (C), SMK KUALA KETIL KEDAH (D), SMK MARANG TERENGGANU (E), SMK SAMA GAGAH PULAU PINANG (F), and SMK TENGKU IDRIS SELANGOR (G) and all come in one format that is Microsoft Excel. These data must be integrated together by using SPSS 16.0 software and the flow of process was show in Fig 4 below.

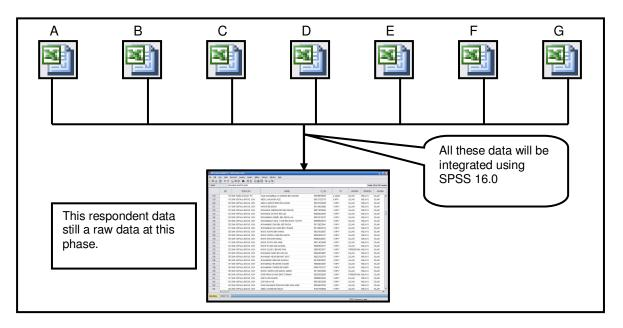


FIGURE 4: Flow of Integration in SPSS 16.0 Software

After the integration process, this respondent data are included all technical schools together and 691 respondent have successfully obtained. Before this samples will be process to the next phase which is data cleaning process, this data of all technical schools are show in Table 2.

Technical Schools	Frequency	%
SMK BELAGA, SRWK	91	13.2
SMK INDERAPURA, PHG	92	13.3
SMK KEPALA BATAS, KDH	100	14.5
SMK KUALA KETIL, KDH	97	14.0
SMK MARANG, TRG	94	13.6
SMK SAMA GAGAH, PG	118	17.1
SMK TENGKU IDRIS, SLGR	99	14.3
Total	691	100.0

#### **TABLE 2**: Respondent Data

## 4.4 Target

According to Shmueli [8], the target dependent variable can be denoted as one of the attributes being used to predict in supervised learning. In this study, SPM attribute's grade is used as the target. SPM attribute's grade was categorized into 5 groups as shown in Table 3.

SPM Grade	Class
1A ~ 2A	1
3B ~ 4B	2
5C ~ 6C	3
7D ~ 8E	4
9G	5

**TABLE 3:** SPM Grade categorized

## 4.5 Data Cleaning

The second phase which is extract and cleaning will be run together and will used data mining approach. Database that is stored in first phase maybe will have high probability of 'dirty data'. Data will be extracted from database and its need to do data preprocesses and then does cleaning. Data cleaning approach should satisfy several requirements. This process was carried out using SPSS version 16.0. Data selection was carried out in this phase and its purpose is to ensure that predicting model can produce more accurate results. Table 4 shows target and various attributes selected before converted to the purposes analysis.

Туре	Input Variable	Domain		
Target	SPM subjects	1A,2A,3B,4B,5C,6C,7D,8E,9G		
Attributes	Number of family members	Numeric		
Attributes	Number of family member still	Numeric		
	learning			
Attributes	Number of family member receive	Numeric		
	SPBT			
Attributes	Family Income	RM 500, RM 1200, RM 1900		
Attributes	SPBT	YA, TIDAK		

TABLE 4: The selected attributes before converted to nume	eric
---	------

Table 5 shows target and various attributes selected after converted for this analysis process. Then, the raw dataset will be changing into numerical forms for experiment sake.

Туре	Input Variable	Domain
Target	SPM subjects	1, 2, 3, 4, 5
Attributes	Number of family members	0, 1, 2, 3, 4, 5, 6, 7, 8, 9, 10, 11, 12, 13
Attributes	Number of family member still learning	0, 1, 2, 3, 4, 5, 6, 7
Attributes	Number of family member receive SPBT	0, 1, 2, 3, 4, 5, 6 7
Attributes	Total Income	1, 2, 3, 4, 5, 6
Attributes	SPBT	1, 2

**TABLE 5**: The selected attributes after converted to numeric

Meanwhile, the process of data transformation was done to ensure the data formats are in appropriate form that can using by SPSS 16.0 tool. (See Fig. 5 to Fig. 8)

Tajul Rosli Razak, Abdul Hapes Mohammed, Noorfaizalfarid Hj Mohd Noor, Muhamad Arif Hashim

	ed2 [DataSet1] - SPSS Data Editor						
	View Data Iransform Analyze						
≥ 🖬 🛱	📴 🖘 🖈 🔚 📭 📑 👭 📲 🏥	1 II II 🕸 🍥 🖤					
: NAMASE	KOLAH SMK SAMA GAGAH, PG						Visible:
	NAMASEKOLAH	NAMACALON	NOKP	TING	JANT	KAUM	AGAMA
1	SMK SAMA GAGAH, PG	MOHAMAD SHALAHUDIN B ABD RAHMAN	880207355553	5 AZAM	LELAKI	MELAYU	ISLAM
2	SMK SAMA GAGAH, PG	MOHAMAD SYAFIE B ABDUL AZIZ	880729075161	5 AZAM	LELAKI	MELAYU	ISLAM
3	SMK SAMA GAGAH, PG	MOHAMMAD AZRUL B MOHD RAHIM	880811355429	5 AZAM	LELAKI	MELAYU	ISLAM
4	SMK SAMA GAGAH, PG	MOHAMMAD SHOPIAN B KASIM	880723355605	5 AZAM	LELAKI	MELAYU	ISLAM
5	SMK SAMA GAGAH, PG	MOHD FARID B RODZI	880519355261	5 AZAM	LELAKI	MELAYU	ISLAM
6	SMK SAMA GAGAH, PG	MOHD FIRDAUS B ZAKARIAH	880401355637	5 AZAM	LELAKI	MELAYU	ISLAM
7	SMK SAMA GAGAH, PG	MOHAMAD SHAFIE B OMAR	880521355535	5 AZAM	LELAKI	MELAYU	ISLAM
8	SMK SAMA GAGAH, PG	MOHD SHAHROL AMRIN B SHAHIDAN	880131025717	5 AZAM	LELAKI	MELAYU	ISLAM
9	SMK SAMA GAGAH, PG	MOHD TAHIR B MD DESA	881003355345	5 AZAM	LELAKI	MELAYU	ISLAM
10	SMK SAMA GAGAH, PG	MUHAMAD FAUZI B MOHD NOR	880728075063	5 AZAM	LELAKI	MELAYU	ISLAM
11	SMK SAMA GAGAH, PG	MUHAMAD RAZIF B ABD KADIR	880701355233	5 AZAM	LELAKI	MELAYU	ISLAM
12	SMK SAMA GAGAH, PG	MUHAMMAD AMIRUDDIN B ISMAIL	880401355653	5 AZAM	LELAKI	MELAYU	ISLAM
13	SMK SAMA GAGAH, PG	MUHAMMAD NAAIN B ABD RASHID	880824355209	5 AZAM	LELAKI	MELAYU	ISLAM
14	SMK SAMA GAGAH, PG	MUHAMMAD SYAHFAIZ B MAHAD ALI	880225355063	5 AZAM	LELAKI	MELAYU	ISLAM
15	SMK SAMA GAGAH, PG	MUHAMMAD ZAINI B CHE AHMAD	880608355335	5 AZAM	LELAKI	MELAYU	ISLAM
16	SMK SAMA GAGAH, PG	NASRUL FAMI B ROSLAN	880411355171	5 AZAM	LELAKI	MELAYU	ISLAM
17	SMK SAMA GAGAH, PG	SHAHRIL AIZAT B NORDIN	880528355343	5 AZAM	LELAKI	MELAYU	ISLAM
18	SMK SAMA GAGAH, PG	WAN MOHAMMAD SYAMIL B HASHIM	880627086767	5 AZAM	LELAKI	MELAYU	ISLAM
19	SMK SAMA GAGAH, PG	YUVANESWARAN A/L SIVALINGAM	880723075377	5 AZAM	LELAKI	INDIAN	HINDU
20	SMK SAMA GAGAH, PG	ABDUL MUIZ B ARIFFIN	890707075063	5 AZAM	LELAKI	MELAYU	ISLAM
21	SMK SAMA GAGAH, PG	CHEW HUANG KEAT	880717355203	5 AZAM	LELAKI	CINA	BUDDHA

## FIGURE 5: Sample of raw dataset before select attributes and converted using SPSS 16.0

🚰 DATA.sav	v [DataSet1] - SPSS Data Editor							
<u>File</u> Edit	<u>V</u> lew <u>D</u> ata <u>T</u> ransform <u>A</u> nalyze <u>G</u>	jraphs ∐tillties Add-gns ∭indow <u>H</u> elp						
🗁 🖩 🔒 🕻	📴 🦛 神 🤚 📪 📑 🛤 📲 📩 🚟	40 📰 🕸 🙆 🌑						
1 : SCHOOLS	SMK SAMA GAGAH, PG							Visible: 150 d
	SCHOOLS	RESPONDENT_NAME	NUM_FAMILY_M EMBERS	NUM_FAMILY_M EMBERS_LEARN	NUM_FAMILY_M EMBERS_RECEI	FAMILY_INCOME	SP BT	
1	SMK SAMA GAGAH, PG	MOHAMAD SHALAHUDIN B ABD RAHMAN	4	2	2	1800	YΑ	6C
2	SMK SAMA GAGAH, PG	MOHAMAD SYAFIE B ABDUL AZIZ	3	1	1	1000	YΑ	7D
3	SMK SAMA GAGAH, PG	MOHAMMAD AZRUL B MOHD RAHIM	5	2	2	1500	YΑ	8E
4	SMK SAMA GAGAH, PG	MOHAMMAD SHOPIAN B KASIM	6	3	3	1000	YΑ	7D
5	SMK SAMA GAGAH, PG	MOHD FARID B RODZI	6	1	1	1200	YΑ	8E
6	SMK SAMA GAGAH, PG	MOHD FIRDAUS B ZAKARIAH	4	2	2	1000	YΑ	9G
7	SMK SAMA GAGAH, PG	MOHAMAD SHAFIE B OMAR	5	3	3	500	YΑ	6C
8	SMK SAMA GAGAH, PG	MOHD SHAHROL AMRIN B SHAHIDAN	6	3	3	750	YΑ	9G
9	SMK SAMA GAGAH, PG	MOHD TAHIR B MD DESA	3	1	1	650	YΑ	8E
10	SMK SAMA GAGAH, PG	MUHAMAD FAUZI B MOHD NOR	4	2	2	750	YΑ	7D
11	SMK SAMA GAGAH, PG	MUHAMAD RAZIF B ABD KADIR	5	2	2	500	YΑ	7D
12	SMK SAMA GAGAH, PG	MUHAMMAD AMIRUDDIN B ISMAIL	6	3	3	750	YΑ	7D
13	SMK SAMA GAGAH, PG	MUHAMMAD NAAIN B ABD RASHID	5	2	2	700	YΑ	7D
14	SMK SAMA GAGAH, PG	MUHAMMAD SYAHFAIZ B MAHAD ALI	4	2	2	1350	YΑ	9G
15	SMK SAMA GAGAH, PG	MUHAMMAD ZAINI B CHE AHMAD	6	3	3	650	YΑ	8E
16	SMK SAMA GAGAH, PG	NASRUL FAMI B ROSLAN	3	1	1	700	YΑ	5C
17	SMK SAMA GAGAH, PG	SHAHRIL AIZAT B NORDIN	4	2	2	700	YΑ	7D
18	SMK SAMA GAGAH, PG	WAN MOHAMMAD SYAMIL B HASHIM	6	3	3	500	YΑ	7D
19	SMK SAMA GAGAH, PG	YUVANESWARAN A/L SIVALINGAM	3	1	1	1000	YΑ	7D
20	SMK SAMA GAGAH, PG	ABDUL MUIZ B ARIFFIN	5	2	2	3000	YΑ	8E
21	SMK SAMA GAGAH, PG	CHEW HUANG KEAT	3	1	1	750	YΑ	9G
22	SMK SAMA GAGAH, PG	CHU WEN JIAN	4	2	2	450	YΑ	9G

FIGURE 6: The selected attributes

😫 CODING	SPSS.	sps - SP	SS Syntax	c Editor										🛛	3
<u>F</u> ile <u>E</u> dit	⊻iew	<u>D</u> ata	<u>T</u> ransform	<u>A</u> nalyze	<u>G</u> raphs	Utilities	<u>R</u> un	Add-o	ns <u>V</u>	<u>/</u> indow	<u>H</u> elp				٦
🗁 📕 🚔	<b></b> †	••	<u> </u>	<b>- ?</b>	44 🕨	<b>@</b>	12=1		•	Active:	DataSet0 💌				
GET FILE='E:' DATASET			DATA.sav' et1 WINDC	a the second second second	NT.										
RECODE st=6). EXECUTE		Y_INCO	ME (Lowe	st thru 50	0=1) (501	thru 100	0=2) (	(1001 tł	iru 200	0=3) (20	001 thru 3000	I=4) (3001 thru	i 5000=5) (500	00 thru Higł	
RECODE EXECUTE		('YA'='1')	) ('TIDAK'=	2).											
RECODE EXECUTE		('YA≒'1')	) (TIDAK'≒	2).											
RECODE	BM_SF	PM ('1A'	='1') ('2A'=	'1) (3B≒2	2') ('4B'='2	) (50=3	) (BC	'='3') (7	D'='4')	(8E'='4'	) (9G≒5).				1000
RECODE		M ('1A'='	'1) ('2A'⊨'1	) (3B'=2)	) ('48≒'2')	('5C'='3')	(6C=	3') (7C	'='4') ('	8E≒'4')	(9G≒5).				l
RECODE EXECUTE		M ('1A'='	'1) ('2A'='1	) (3B≒2)	) ('4B'='2')	('5C'='3')	('6C'=	3) (70	'='4') (1	BE'='4')	(9G≒5).				
RECODE EXECUTE		PM ('1A	'=1) (2A≒	='1') ('3B'=	'2') ('4B'='2	2) (50=3	3) (60	ວ≒3) (ລ	7D'='4')	('8E'='4	) (9G≒5).				
RECODE EXECUTE		SPM ('14	4≒1) (2A)	='1') ('3B'=	°2') ('4B'='	2') ('5C'=	3) (6	с≒з) (	7D'='4'	) (8E <i>⊨</i> 2	4) (9G≒5).				
RECODE EXECUTE		PM ('1A'	'='1') ('2A'=	'1') (3B≒:	2') ('4B'='2	) (SC=3	8) (6C	' <b>'</b> '∃') (7	D'='4')	('8E'='4	) (9G≒5).				
RECODE EXECUTE		D_SPM	('1A≒'1) ('	2A≒1) (3	3B'='2') ('4	3'='2') ('5	С≒З)	(6C=3	8) (7D	''4') ('8E	5='4') (9G'='5	Ŋ.			
SAVE OU	TFILE=	E:\TAJ		DATA_NC	) M. sav' /C	OMPRE:	SSED	i.							-

## FIGURE 7: Process of data set conversion using Syntax SPSS in SPSS 16.0

🔛 *DATA_N	0M.sav [DataSet1]	- SPSS Data Editor	r						
<u>File E</u> dit ⊻	jew <u>D</u> ata <u>T</u> ransfo	orm <u>A</u> nalyze <u>G</u> rap	ohs Utilities Add-g	ns <u>Window H</u> elp					
🗁 📙 📥 🗖	i <table-cell-rows> 🔿 🔿 🔚 🖬</table-cell-rows>	? 🗛 📲 🏦 📰 🗐	2 📰 🗞 💊 🍋 🗍						
1 : SEJ_SPM	4		,						Visible: 150
	NUM_FAMILY_M EMBERS		NUM_FAMILY_M EMBERS_RECEI VE_SPBT	FAMILY_INCOME	SPBT	BM_SPM	BI_SPM	PI_SPM	
1	4	2	2	3		3	4	3	
2	3	1	1	2		4	5	3	
3	5	2	2	3		4	5	5	
4	6	3	3	2		4	5	3	
5	6	1	1	3		4	5	5	
6	4	2	2			5	5	5	
7	5	3	3	1		3	5	3	
8	6	3	3	2		5	5	5	
9	3	1	1	2		4	5	5	
10	4	2	2	2	1	4	5	4	
11	5	2	2	1		4	4	3	
12	6	3	3	2		4	5	5	
13	5	2	2	2		4	5	4	
14	4	2	2			5	5	5	
15	6	3	3	2	1	4	5	5	
16	3	1	1	2	1	3	5	3	
17	4	2	2	2	1	4	5	4	
18	6	3	3	1	1	4	4	5	
19	3	1	1	2	1	4	4	4	
20	5	2	2	4	1	4	5	4	
21	3	1	1	2	1	5	5	4	
22	4	2	2	1	1	5	5	4	

#### FIGURE 8: Data set after converted in SPSS 16.0

## 5. RESULT AND FINDING

This section will illustrate the analysis and result gained from the data collected. The descriptive analysis has been carried out to get some information from the outcomes of each prediction variable aligned with the targeted output.

#### 5.1 Data Integration

This study has illustrate how the process of data integration on data set has been applied for make it for the data analysis part. As you know, if the process of data integration has some error or fail, it will lead to the wrong analysis and wrong result. This phase is so important and it will be used SPSS 16.0 (Syntax) instrument to make this process done. There are seven data set which from technical schools in Malaysia has been selected as respondent data and need to integrated all together include SMK BELAGA SARAWAK, SMK INDERAPURA PAHANG, SMK KEPALA BATAS KEDAH, SMK KUALA KETIL KEDAH, SMK MARANG TERENGGANU, SMK SAMA GAGAH PULAU PINANG, and SMK TENGKU IDRIS SELANGOR. SPSS 16.0 software can be used manually to integrated these data but for this study purpose, it will be used Syntax editor in SPSS 16.0 to make it automated integration for these data. The original sources of dataset are in Microsoft Excel format and it will be imported to SPSS 16.0 program by using Syntax editor. The process of integration will be show below.

😫 *aa.sps - SPSS Syntax Editor	
<u>F</u> ile <u>E</u> dit ⊻iew <u>D</u> ata <u>T</u> ransform <u>A</u> nalyze <u>G</u> raphs	<u>I</u> tilities <u>R</u> un Add- <u>o</u> ns <u>Wi</u> ndow <u>H</u> elp
🗁 🖬 📇 📅 🤝 🐡 💷 🐜 📭 🗚 🕨 🖤	🔨 🕅 🖅 🐨 🖶 Active: DataSet1 🗨
GET FILE=E\TAJUL\\$PS\$\\$MK_BELAGA, \$RWK.sav. DATASET NAME Data WINDOW=FRONT.	

FIGURE 9: Source code in syntax editor to import data into SPSS 16.0

NOKP	• • • 📩 🖬 📴 🐴									ble: 108 of 108	
NORP	1			_					Visi	ble. 108 01 108	van
	Sekolah	Nama	NOKP	TIN G	JANT	KAUM	AGAMA	NOTEL	WARGA	NEGARA	в
1	SMK BELAGA, SRWK	ABDUL MUIN BIN SHAMSUDDIN	940701115365	5G	LELAKI	MELAYU	ISLAM	TIADA	MALAYSIA		
2	SMK BELAGA, SRWK	AHMAD SARJI BIN MOHD ABDI KARIM	940302135462	5G	LELAKI	MELAYU	ISLAM	TIADA	MALAYSIA		
з	SMK BELAGA, SRWK	AZMI BIN LEMAN	941116136491	5G	LELAKI	MELAYU	ISLAM	TIADA	MALAYSIA		
4	SMK BELAGA, SRWK	BLONICA IRENE AK SIBEK	940320135416	5G	PEREMPUAN	BA	KRISTIAN	TIADA	MALAYSIA		
5	SMK BELAGA, SRWK	BRYAN HARLIZIE AK SUHARTO	940806135133	5G	LELAKI	BA	KRISTIAN	TIADA	MALAYSIA		
6	SMK BELAGA, SRWK	CHARLIE AK RITANG	940125135365	5G	LELAKI	BA	PAGAN	TIADA	MALAYSIA		
7	SMK BELAGA, SRWK	CYNTHIA AK SARIP	940308135448	5G	PEREMPUAN	BA	KRISTIAN	TIADA	MALAYSIA		
8	SMK BELAGA, SRWK	DAVIDSON AK PILE	941109135247	5G	LELAKI	BA	KRISTIAN	TIADA	MALAYSIA		
9	SMK BELAGA, SRWK	DECKON AK HACKIAC	940501136549	5G	LELAKI	BA	KRISTIAN	TIADA	MALAYSIA		
10	SMK BELAGA, SRWK	DOMINIC ANCHEH AK RICKY	940912135567	5G	LELAKI	INDIA	KRISTIAN	TIADA	MALAYSIA		
11	SMK BELAGA, SRWK	ELVINA FIONA AK LUKEN	940116135312	5G	PEREMPUAN	BA	KRISTIAN	TIADA	MALAYSIA		
12	SMK BELAGA, SRWK	FLORA AK CHOOCHEE	940608135060	5G	PEREMPUAN	BA	KRISTIAN	TIADA	MALAYSIA		
13	SMK BELAGA, SRWK	FRAN AK SEYMAN	940921135075	5G	LELAKI	BA	KRISTIAN	TIADA	MALAYSIA		
14	SMK BELAGA, SRWK	GLEN MAYER AK NYAWET	940515135459	5G	LELAKI	BA	ISLAM	TIADA	MALAYSIA		
15	SMK BELAGA, SRWK	GLORIA AK GOLIP	941126135134	5G	PEREMPUAN	BA	KRISTIAN	TIADA	MALAYSIA		
16	SMK BELAGA, SRWK	HADZRUL BIN ABDUL HAMID	940419135061	5G	LELAKI	MELAYU	ISLAM	TIADA	MALAYSIA		
17	SMK BELAGA, SRWK	HAMIZAH BT. ZAIDI	940605135372	5G	PEREMPUAN	BA	ISLAM	TIADA	MALAYSIA		
18	SMK BELAGA, SRWK	HASNAIDAYU BT. MUSTAFA	940423135478	5G	PEREMPUAN	BA	ISLAM	TIADA	MALAYSIA		
19	SMK BELAGA, SRWK	HENRY JUSTINE AK JUTA	940611135651	5G	LELAKI	BA	ISLAM	TIADA	MALAYSIA		
20	SMK BELAGA, SRWK	IGNATIUS CHARNEY AK JITING	940503135531	5G	LELAKI	BA	KRISTIAN	TIADA	MALAYSIA		
21	SMK BELAGA, SRWK	ISMA KHAILI LIM	940616135555	5G	LELAKI	CINA	ISLAM	TIADA	MALAYSIA		
22	SMK BELAGA, SRWK	JACKLY MELBRY AK ASUNG	941125135183	5G	LELAKI	BA	KRISTIAN	TIADA	MALAYSIA		
23	SMK BELAGA, SRWK	JELISON RUSDDY AK JIKEN	940810135195	5G	LELAKI	BA	KRISTIAN	TIADA	MALAYSIA		
24	SMK BELAGA, SRWK	JUNITA AK ANYIM	940821135502	5G	PEREMPUAN	BA	KRISTIAN	TIADA	MALAYSIA		
25	SMK BELAGA, SRWK	KETTY AK REMBAW	940831135100	5G	PEREMPUAN	BA	PAGAN	TIADA	MALAYSIA		
26	SMK BELAGA, SRWK	KHAMIRUL SHAIRIZAL B. SAIDIN	930719135151	5G	LELAKI	MELAYU	ISLAM	TIADA	MALAYSIA		

FIGURE 10: Dataset in SPSS 16.0 after import the data using syntax editor

Fig. 9 and 10 above have show how the dataset from Microsoft Excel format will be imported using SPSS syntax and will produce the output in SPSS 16.0 format by automatically without need used the manual from SPSS.

<u>SYNTAX EDITOR :</u>						
GET FILE='E:\TAJUL\SPSS\SMK_BELAGA, SRWK.sav'. DATASET NAME <del>Data WINDOW=FBONT.</del>						
MATCH FILES /FILE=* /FILE='E:\TAJUL\SPSS\SMK_INDERAPURA_PHG.sav' /RENAME (AGAMA ALAMAT AM BANDAR BI BI_A BI_B BI_C BI_D BI_E BI_F BI_G BI_H BIASISWA BILADIKBERADIKTERIMARMT BILADIKBERADIKTERIMASPBT BILADIKBERADIKTINGGALDIASRAMA BILISIKELUARGA BILYANGMASIHBELAJAR BM BM_A BM_B BM_C BM_D BM_E BM_F BM_G BM_H JANT JARAKSEKOLAH JENISASRAMA						
JENISBIASISWA JUMLAHPENDAPATAN KAUM MAT MAT_A MAT_B MAT_C MAT_D MAT_E MAT_F MAT_G MAT_H Nama NAMAWARIS NEGARA NEGERI NOKP NOKPWARIS NOTEL PAKAIANSERAGAM PEKERJAAN PEKERJAAN A PEKERJAAN B						
PENDAPATANBAPA PENDAPATANIBU PENDAPATANPENJAGA PENDO PENDO_A PENDO_B PENDO_C PENDO_D PENDO_E PENDO_F PENDO_G PENDO_H PERKAPITA PERALATANSEKOLAH PI PI_A PI_B PI_C PI_D PI E PI F PI G PI H						
POSKOD PSS RMT SCI SCI_A SCI_B SCI_C SCI_D SCI_E SCI_F SCI_G SCI_H SEJ SEJ_A SEJ_B SEJ_C SEJ_D SEJ_E SEJ_F SEJ_G SEJ_H Sekolah SPBT STATUSMURIDANAKYATIM STATUSPENJAGAMURID TING TINGGALDIASRAMA						
TUISYEN V108 WARGA YURAN = d0 d1 d2 d3 d4 d5 d6 d7 d8 d9 d10 d11 d12 d13 d14 d15 d16 d17 d18 d19 d20 d21 d22 d23 d24 d25 d26 d27 d28 d29 d30 d31 d32 d33 d34 d35 d36 d37 d38 d39 d40 d41 d42 d43 d44						
d45 d46 d47 d48 d49 d50 d51 d52 d53 d54 d55 d56 d57 d58 d59 d60 d61 d62 d63 d64 d65 d66 d67						

FIGURE 11: Source code in syntax editor to make integration of all the respondent data

Fig. 11 above is some the source code in syntax SPSS to make integration of all these dataset by automatically control in syntax SPSS. Fig 11 above not include all the source code in syntax SPSS because of the space here. So it just can show four technical schools that will integrate together and the output will be save to another file in SPSS format which is 'DATA\_COMBINE' as show in Fig. 12 below.

#### Tajul Rosli Razak, Abdul Hapes Mohammed, Noorfaizalfarid Hj Mohd Noor, Muhamad Arif Hashim

DATA_C	OMBINE.sav [DataSet4] - SPSS	Data Editor						
<u>File E</u> dit	⊻iew <u>D</u> ata <u>T</u> ransform <u>A</u> naly:	ze <u>G</u> raphs <u>U</u> tilities Add- <u>o</u> ns <u>W</u> indow <u>H</u> elp						
🗁 📕 🚑	📴 🦛 🐡 🏊 🎼 📴 🚧 📲 👔	ti 📰 🕸 🖼 👒 📎 🌑						
7 : BIL	7						V	isible: 248 of
	SEKOLAH	NAMA	IC_NO	V5	JANTINA	BANGSA	AGAMA	
1	SAMA GAGAH, PG	MOHAMAD SHALAHUDIN B ABD RAHMAN	880207355553	5 AZAM	LELAKI	MELAYU	ISLAM	TIADA
2	SAMA GAGAH, PG	MOHAMAD SYAFIE B ABDUL AZIZ	880729075161	5 AZAM	LELAKI	MELAYU	ISLAM	TIADA
3	SAMA GAGAH, PG	MOHAMMAD AZRUL B MOHD RAHIM	880811355429	5 AZAM	LELAKI	MELAYU	ISLAM	TIADA
4	SAMA GAGAH, PG	MOHAMMAD SHOPIAN B KASIM	880723355605	5 AZAM	LELAKI	MELAYU	ISLAM	TIADA
5	SAMA GAGAH, PG	MOHD FARID B RODZI	880519355261	5 AZAM	LELAKI	MELAYU	ISLAM	TIADA
6	SAMA GAGAH, PG	MOHD FIRDAUS B ZAKARIAH	880401355637	5 AZAM	LELAKI	MELAYU	ISLAM	TIADA
7	SAMA GAGAH, PG	MOHAMAD SHAFIE B OMAR	880521355535	5 AZAM	LELAKI	MELAYU	ISLAM	TIADA
8	SAMA GAGAH, PG	MOHD SHAHROL AMRIN B SHAHIDAN	880131025717	5 AZAM	LELAKI	MELAYU	ISLAM	TIADA
9	SAMA GAGAH, PG	MOHD TAHIR B MD DESA	881003355345	5 AZAM	LELAKI	MELAYU	ISLAM	TIADA
10	SAMA GAGAH, PG	MUHAMAD FAUZI B MOHD NOR	880728075063	5 AZAM	LELAKI	MELAYU	ISLAM	TIADA
11	SAMA GAGAH, PG	MUHAMAD RAZIF B ABD KADIR	880701355233	5 AZAM	LELAKI	MELAYU	ISLAM	TIADA
12	SAMA GAGAH, PG	MUHAMMAD AMIRUDDIN B ISMAIL	880401355653	5 AZAM	LELAKI	MELAYU	ISLAM	TIADA
13	SAMA GAGAH, PG	MUHAMMAD NAAIN B ABD RASHID	880824355209	5 AZAM	LELAKI	MELAYU	ISLAM	TIADA
14	SAMA GAGAH, PG	MUHAMMAD SYAHFAIZ B MAHAD ALI	880225355063	5 AZAM	LELAKI	MELAYU	ISLAM	TIADA
15	SAMA GAGAH, PG	MUHAMMAD ZAINI B CHE AHMAD	880608355335	5 AZAM	LELAKI	MELAYU	ISLAM	TIADA
16	SAMA GAGAH, PG	NASRUL FAMI B ROSLAN	880411355171	5 AZAM	LELAKI	MELAYU	ISLAM	TIADA
17	SAMA GAGAH, PG	SHAHRIL AIZAT B NORDIN	880528355343	5 AZAM	LELAKI	MELAYU	ISLAM	TIADA
18	SAMA GAGAH, PG	WAN MOHAMMAD SYAMIL B HASHIM	880627086767	5 AZAM	LELAKI	MELAYU	ISLAM	TIADA
19	SAMA GAGAH, PG	YUVANESWARAN A/L SIVALINGAM	880723075377	5 AZAM	LELAKI	INDIAN	HINDU	TIADA
20	SAMA GAGAH, PG	ABDUL MUIZ B ARIFFIN	890707075063	5 AZAM	LELAKI	MELAYU	ISLAM	TIADA
21	SAMA GAGAH, PG	CHEW HUANG KEAT	880717355203	5 AZAM	LELAKI	CINA	BUDDHA	TIADA
22	SAMA GAGAH, PG	CHU WEN JIAN	881019355403	5 AZAM	LELAKI	CINA	BUDDHA	TIADA
23	SAMA GAGAH, PG	HUNG WOOI NEIN	880420355253	5 AZAM	LELAKI	CINA	BUDDHA	TIADA

FIGURE 12: Output of data integration using Syntax SPSS.

## 5.2 Data Analysis

Data analysis for this study is involved of descriptive and predictive analysis that will be handling using Syntax SPSS code in SPSS 16.0. All the process in analysis part will be done by automatically using Syntax SPSS.

#### 5.3 Descriptive Analysis

The collected data in this study has been processed using Syntax SPSS in SPSS version 16.0 to produce the experimental results. The analysis is divided into five main factors, such as number of family members, number of family member still learning, number of family member receive SPBT, family income and SPBT.

#### 5.4 Number Of Family Members

The number of family members is one of the attribute of dataset that will be analyzed to see how it can influence the SPM result of student in technical schools. Initial analysis is done to make sure there is no missing value in the collected data. The analysis is shown below:

	Statistics :	Syntax SPSS Code :			
	NUM_FAMILY_MEMBERS	GET			
Ν	Valid	691	FILE='E:\TAJUL\DATA\DATA_COMBINE.sav'		
	Missing	0	DATASET NAME DataSet1 WINDOW=FRONT.		
			FREQUENCIES VARIABLES=NUM_FAMILY_MEMBERS /ORDER=ANALYSIS.		

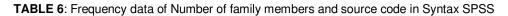


Table 6 denotes there is no missing value for this attribute for used in the experiment and it was generate using Syntax SPSS code. In this attribute, there are 691 students whose number of family member's distribution is shown in Table 7.

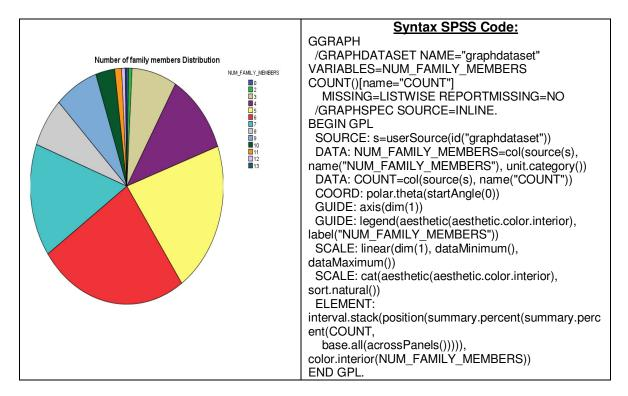


TABLE 7: Number of family members

Table 7 has shown the number of family members from 0 to 13 persons. The highest percentage of the number of family members is 6 persons with 24.9% and the lowest percentages of the number of family members are 13 persons with 0.3%. The breakdown of the relationship between number of family members and each SPM's subject is evidently shown in Table 8.

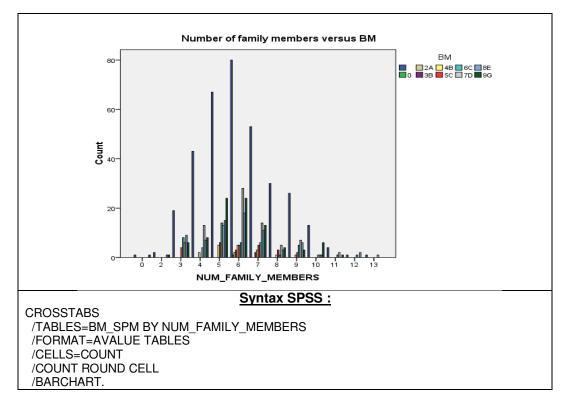


TABLE 8: Number of family members versus BM

The number of family members of 6 persons shows their contribution in score with all grades for subject Bahasa Malaysia (BM). There are 2 students that get grade 2A, 3 students get grade 3B, 5 students get grade 4B, 5 students get grade 5C, 6 students get grade 6C, 28 students get grade 7D, 18 students get grade 8E and 24 students get grade 9G. The overall of this group of number family members of 6 persons was contribute for score in all grades are around 92 students. This process is automated generate using Syntax SPSS in SPSS 16.0.

This process need to continue for attributes number of family member still learning, number of family member receive SPBT, family income and SPBT. But it will not be show in this study because this study just wants to proof of focus on automated analysis that are automatically generate using Syntax SPSS and will be publish on web base data analysis result as show below (Fig 13 ~ Fig 14).

Tajul Rosli Razak, Abdul Hapes Mohammed, Noorfaizalfarid Hj Mohd Noor, Muhamad Arif Hashim

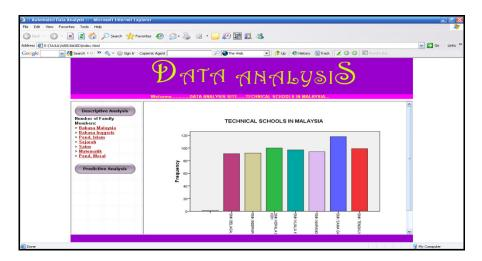


FIGURE 13: Main page on Data Analysis web based.

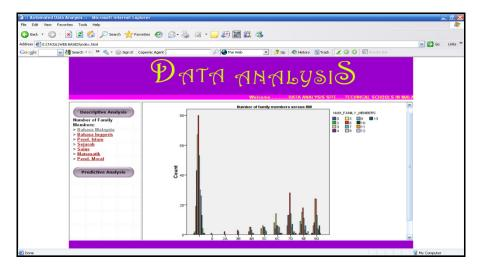


FIGURE 14: Description analysis on Number of family members versus BM

# 6. CONCLUSION

This study summarized the examination factors such as exam results and other factors such as SPM's subject, number of family members, number of family member still learning, number of family member receive SPBT, family income and SPBT that contribute to students' academic achievement in the future. These all factors show strong relationship between each other. The descriptive analysis was used to describe the frequency and cross tabulation between variables in this study.

As this study has illustrated, there is a potential of developing a system for centralizing the secondary technical schools student data. It also possible to perform automated descriptive analysis online that could reduce the time required to process the marks and perform manual analysis. The study also demonstrates that it is possible to integrate the proposed system with statistical analysis package in order to deliver intelligent business solutions.

Another finding from the study indicates that the analysis obtained could be used by the school management to make a suitable plan for their students' academic achievement program in the future. In addition, other data mining techniques like association rule also can be used to

measure the association between attributes. The finding could be used to further enhance the strength of each attribute with description variables and among attributes or independent variables.

# 7. ACKNOWLEDGMENT

This presented study is supported by the Jabatan Pelajaran Negeri Pulau Pinang for their support direct and indirect in order to complete this research.

## 8. REFERENCES

- [1] Terry E, Spradlin, Kirk R, Walcott C, Kloosterman P, Zaman K, McNabb S, Zapf J & associates, "Is The Achievement Gap in Indiana Narrowing", *Education Resources Information Center Journal,* September 2005.
- [2] Cripps A, "Using Artificial Neural Nets to Predict Academic Performance," *American Psychological Association Journal*, pp. 33 37, Feb.1996.
- [3] Beal, C. R. & Cohen, P. R. (2006). Temporal Data Mining for Educational Applications. Chapman, A. D. 2005. *Principles and Methods of Data Cleaning – Primary Species and Species-Occurrence Data*, version 1.0. Report for the Global Biodiversity Information Facility, Copenhagen.
- [4] Hayek, John C, Kuh, George D, "College Activities and Environmental Factors Associated with The Development of Life Long Learning Competencies of College Seniors" *Education Resources Information Center Journal*, November 1999.
- [5] Henchey, Norman, "Schools That Make A Difference : Final Report. Twelve Canadian Secondary Schools in Low Income Settings" *Education Resources Information Center Journal*, November 2001.
- [6] Gibson, Margaret A, "Improving Graduation Outcomes for Migrant Students", *Education Resources Information Center Journal*, July 2003.
- [7] Ma, Y., Liu, B., Wong, C. K., Yu, P. S. & Lee, S. M. (2000). Targeting the Right Students Using Data Mining.
- [8] Shmueli, G., Patel, N. R., & Bruce, P. C. (2007). *Data mining for business intelligence : concepts, techniques, and applications in Microsoft Office Excel with XLMiner.* Hoboken, NJ: John Wiley & Sons.