K2-291b: A ROCKY SUPER-EARTH IN A 2.2 DAY ORBIT.*

Molly R. Kosiarek,^{1,2} Sarah Blunt,^{3,4,2} Mercedes López-Morales,⁴ Ian J.M. Crossfield,^{1,5} Evan Sinukoff,^{3,6} Erik A. Petigura,^{3,7} Erica J. Gonzales,^{1,2} Ennio Poretti,^{8,9} Luca Malavolta,^{10,11} Andrew W. Howard,³ Howard Isaacson,¹² Raphaëlle D. Haywood,^{4,13} David R. Ciardi,¹⁴ Makennah Bristow,¹⁵ Andrew Collier Cameron,¹⁶ David Charbonneau,⁴ Courtney D. Dressing,^{12,17,13} Pedro Figueira,^{18,19} Benjamin J. Fulton,^{20,3} Bronwen J. Hardee,¹ Lea A. Hirsch,^{12,21} David W. Latham,⁴ Annelies Mortier,^{22,16} Court and Cou

CHANTANELLE NAVA,⁴ JOSHUA E. SCHLIEDER,²³ ANDREW VANDERBURG,^{24,4,13} LAUREN WEISS,^{6,25} ALDO S. BONOMO,²⁶ FRANÇOIS BOUCHY,²⁷ LARS A. BUCHHAVE,²⁸ ADRIEN COFFINET,²⁷ MARIO DAMASSO,²⁶ XAVIER DUMUSQUE,²⁷
 CHRISTOPHE LOVIS,²⁷ MICHEL MAYOR,²⁷ GIUSI MICELA,²⁹ EMILIO MOLINARI,^{8,30} FRANCESCO PEPE,²⁷ DAVID PHILLIPS,⁴
 GIAMPAOLO PIOTTO,^{11,10} KEN RICE,^{31,32} DIMITAR SASSELOV,⁴ DAMIEN SÉGRANSAN,²⁵ ALESSANDRO SOZZETTI,²⁶

STÉPHANE UDRY,²⁷ AND CHRIS WATSON³³

¹Department of Astronomy and Astrophysics, University of California, Santa Cruz, CA 95064, USA ²NSF Graduate Research Fellow

- ³California Institute of Technology, Pasadena, CA 91125, USA
- ⁴Harvard-Smithsonian Center for Astrophysics, 60 Garden Street, Cambridge, MA 01238, USA
- ⁵Department of Physics and Kavli Institute for Astrophysics and Space Research, Massachusetts Institute of Technology, Cambridge, MA 02139. USA
- ⁶Institute for Astronomy, University of Hawai'i at Mānoa, Honolulu, HI 96822, USA
- ⁷Hubble Fellow
- ⁸INAF Fundación Galileo Galilei, Rambla José Ana Fernandez Pérez 7, E-38712 Breña Baja, Tenerife, Spain
- ⁹INAF Osservatorio Astronomico di Brera, Via E. Bianchi 46, 23807 Merate (LC), Italy
- ¹⁰INAF Osservatorio Astronomico di Padova, Vicolo dell'Osservatorio 5, 35122 Padova, Italy
- ¹¹Dipartimento di Fisica e Astronomia "Galileo Galilei", Universita' di Padova, Vicolo dell'Osservatorio 3, I-35122 Padova, Italy
- ¹²Astronomy Department, University of California, Berkeley, CA 94720, USA
- ¹³NASA Sagan Fellow
- ¹⁴NASA Exoplanet Science Institute, Caltech/IPAC-NExScI, 1200 East California Blvd, Pasadena, CA 91125, USA
- ¹⁵Department of Physics, University of North Carolina at Asheville, Asheville, NC 28804, USA
- ¹⁶Centre for Exoplanet Science, SUPA, School of Physics and Astronomy, University of St Andrews, St Andrews KY16 9SS, UK
- ¹⁷Division of Geological & Planetary Sciences, California Institute of Technology, Pasadena, CA 91125
- ¹⁸European Southern Observatory, Alonso de Cordova 3107, Vitacura, Region Metropolitana, Chile
- ¹⁹Instituto de Astrofísica e Ciências do Espaço, Universidade do Porto, CAUP, Rua das Estrelas, PT4150-762 Porto, Portugal
- ²⁰IPAC-NASA Exoplanet Science Institute Pasadena, CA 91125, USA
- ²¹Kavli Institute for Particle Astrophysics and Cosmology, Stanford University, Stanford, CA 94305, USA
- ²²Astrophysics group, Cavendish Laboratory, University of Cambridge, JJ Thomson Avenue, Cambridge CB3 0HE, UK
- ²³NASA Goddard Space Flight Center, Greenbelt, MD 20771, USA
- ²⁴Department of Astronomy, The University of Texas at Austin, 2515 Speedway, Stop C1400, Austin, TX 78712, USA
- ²⁵Institut de Recherche sur les Exoplanètes, Université de Montréal, Montréal, QC, Canada
- ²⁶INAF Osservatorio Astrofisico di Torino, via Osservatorio 20, 10025 Pino Torinese, Italy
- ²⁷ Observatoire Astronomique de l'Université de Genève, Chemin des Maillettes 51, Sauverny, CH-1290, Switzerland
- ²⁸ Centre for Star and Planet Formation, Natural History Museum of Denmark, University of Copenhagen, DK-1350 Copenhagen, Denmark
- ²⁹INAF Osservatorio Astronomico di Palermo, Piazza del Parlamento 1, 90134 Palermo, Italy
- ³⁰INAF Osservatorio Astronomico di Cagliari, via della Scienza 5, 09047, Selargius, Italy

Corresponding author: Molly R. Kosiarek mkosiare@ucsc.edu

Based on observations made with the Italian Telescopio Nazionale Galileo (TNG) operated by the Fundación Galileo Galilei (FGG) of the Istituto Nazionale di Astrofisica (INAF) at the Observatorio del Roque de los Muchachos (La Palma, Canary Islands, Spain)

^{*} Based on observations obtained at the W..M.,Keck Observatory, which is operated jointly by the University of California and the California Institute of Technology. Keck time has been granted by NASA, the University of Hawaii, the California Institute of Technology, and the University of California.

 $\mathbf{2}$

Kosiarek et al. 2018

³¹SUPA, Institute for Astronomy, Royal Observatory, University of Edinburgh, Blackford Hill, Edinburgh EH93HJ, UK

³²Centre for Exoplanet Science, University of Edinburgh, Edinburgh, UK

³³Astrophysics Research Centre, School of Mathematics and Physics, Queen's University Belfast, Belfast, BT7 1NN, UK

(Received; Revised; Accepted)

ABSTRACT

K2-291 (EPIC 247418783) is a solar-type star with a radius of $R_* = 0.899 \pm 0.034 R_{\odot}$ and mass of $M_* = 0.934 \pm 0.038$ M_{\odot} . From the K2 C13 data, we found one super-Earth planet ($R_p = 1.589^{+0.095}_{-0.072} R_{\oplus}$) transiting this star on a short period orbit ($P = 2.225177^{+6.6e-5}_{-6.8e-5}$ days). We followed this system up with adaptive-optic imaging and spectroscopy to derive stellar parameters, search for stellar companions, and determine a planet mass. From our 75 radial velocity measurements using HIRES on Keck I and HARPS-N on Telescopio Nazionale Galileo, we constrained the mass of K2-291 b to $M_p = 6.49 \pm 1.16 M_{\oplus}$. We found it necessary to model correlated stellar activity radial velocity signals with a Gaussian process (GP) in order to more accurately model the effect of stellar noise on our data; the addition of the GP also improved the precision of this mass measurement. With a bulk density of $\rho = 8.84^{+2.50}_{-2.03}$ g cm⁻³, the planet is consistent with an Earth-like rock/iron composition and no substantial gaseous envelope. Such an envelope, if it existed in the past, was likely eroded away by photoevaporation during the first billion years of the star's lifetime.

Keywords: techniques: radial velocities, techniques: photometric, planets and satellites: composition,

NASA's *Kepler* and K_2 missions have have found hundreds of small, transiting planets with orbital periods less than 10 days. Planets with such short orbital periods are not represented among the solar system planets. In this paper, we describe the discovery and characterization of one such super-Earth sized planet, K2-291 b, orbiting close to its host star (P = $2.225177^{+6.6e-5}_{-6.8e-5}$ days).

With a radius of $R_p = 1.589^{+0.095}_{-0.072} R_{\oplus}$, K2-291 b lies between two peaks in planet occurrence (Fulton et al. 2017). This bimodality in radius space potentially corresponds to a divide in planet composition (Marcy et al. 2014; Weiss & Marcy 2014; Lopez & Fortney 2014; Rogers 2015). By determining the mass of K2-291 b, we explore this potential boundary between super-Earth and sub-Neptune planets.

Furthermore, one way that sub-Neptunes can transition across this divide to become rocky super-Earths is through photoevaporation, a process where high-energy photons from the star heat and ionize the envelope causing significant portions to escape. Low-mass planets receiving high stellar fluxes will lose a larger portion of their envelopes (Owen & Wu 2013; Lopez & Fortney 2013). This paper explores the potential occurrence of such a process for K2-291 b.

In Section 2 we describe the transit discovery and characterization from the K2 data. Next, we describe our stellar characterization using both spectra and adaptive optics (AO) imaging in Section 3. Our follow-up radial velocity observations are described and analyzed

in Section 4. We discuss implications of the bulk density of K2-291 b and potential planet evolution through photoevaporation in Section 5. Finally, we conclude in Section 6.

2. K2 LIGHT CURVE ANALYSIS

Photometry of K2-291 was collected during Campaign 13 of NASA's K2 mission between 2017 March 8 and 2017 May 27. We processed the K2 data using a photometric pipeline that has been described in detail in past works by members of our team (Petigura et al. 2018, and references therin). In short, we used the package k2phot to analyze the K2 light curves (Petigura et al. 2015; Aigrain et al. 2016), perform photometry on the K2 target pixel files, model the time and position dependent photometric variability, and choose the aperture that minimizes noise on three-hour timescales.

We find the signal of one transiting planet at a period of $P = 2.225177^{+6.6e-5}_{-6.8e-5}$ days (Figure 1, Table 1) in the light curve with the publicly available TERRA algorithm (Petigura et al. 2018). In short, TERRA flags targets with potential transit signals as threshold-crossing events (TCEs); once a TCE is flagged, TERRA masks the previous TCE and is run again on the target star to search for additional signals in the same system. For K2-291, TERRA finds one TCE with a signal-to-noise (S/N) ratio of 21; this signal is consistent with a super-Earth-sized planet transit. After determining the parameters of the host star, described below in Section 3.2, we perform a full Markov chain Monte Carlo (MCMC) analysis on the light curve using a custom Python wrapper of the batman¹ transit fitting code (Kreidberg 2015).

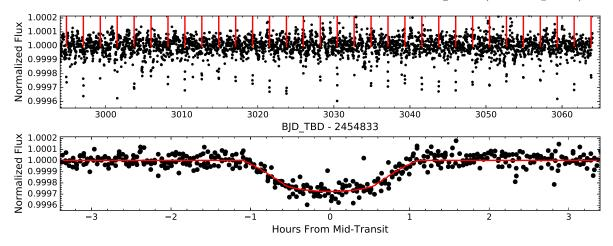


Figure 1. Top: normalized flux of K2 light curve with red tick-marks indicating the transit times. Bottom: phase-folded transit data (black points) including our model fit (red line).

¹ Available at https://github.com/lkreidberg/batman

Table 1. Transit Derived Parameters

Parameter	Name (units)	Value
T_0	Time of transit (BJD_{TDB})	$2457830.06163\substack{+0.00099\\-0.00104}$
P	Period (days)	$2.225177^{+0.000066}_{-0.000068}$
i	Inclination (degrees)	$85.26^{+0.23}_{-0.20}$
R_P/R_*	Radius of planet in	$1.614_{-0.033}^{+0.062}$
	stellar radii (%)	
T_{14}	Total duration (hr)	$1.719\substack{+0.041\\-0.032}$
T_{23}	Second-to-third contact	$1.625\substack{+0.043\\-0.035}$
	Transit duration (hr)	
R_*/a	Semimajor axis in stellar radii	$0.1283^{+0.0017}_{-0.0016}$
b	Impact parameter	$0.646\substack{+0.021\\-0.026}$
a	Semimajor axis (AU)	$0.03261\substack{+0.00044\\-0.00044}$
R_P	${\rm Radius}\;({\rm R}_\oplus)$	$1.589\substack{+0.095\\-0.072}$
S_{inc}	Incident stellar flux (S_{\oplus})	633^{+59}_{-56}

Our general approach is described further in our previous papers (e.g. Crossfield et al. 2016). In short, we initialize our batman fit with the best-fit parameters from TERRA to perform a maximum-likelihood fit and use emcee² (Foreman-Mackey et al. 2013) to determine errors. Our model parameters are the time of transit T_0 , orbital period P, inclination i, radius of planet in stellar radii (R_p/R_*) , transit duration T_{14} , second-to-third contact duration T_{23} , semimajor axis in stellar radii R_*/a , impact parameter b, and quadratic limb-darkening coefficients u_1 and u_2 . Figure 1 shows our best-fit transit model and Table 1 lists the parameters and uncertainties.

3. STELLAR CHARACTERIZATION

3.1. Collection of Spectra

We collected 75 radial velocity measurements of K2-291 (Table 2) with the High Resolution Echelle Spectrometer (HIRES; Vogt et al. 1994) on the Keck I Telescope on Maunakea and the High Accuracy Radial velocity Planet Searcher in the Northern hemisphere (HARPS-N; Cosentino et al. 2012) on the Telescopio Nazionale Galileo in La Palma (Table 2). HARPS-N is an updated version of HARPS at the European Southern Observatory (ESO) 3.6-m (Mayor et al. 2003). We obtained 50 measurements with HIRES between 2017 August and 2018 February. These data were collected with the C2 decker with a typical S/N of 150/pixel (125k on the exposure meter, ~ 10 minute exposures). An iodine cell was used for wavelength calibration (Butler et al. 1996). We also collected a higher resolution template observation with the B3 decker on 2017 September 6 with 0.8" seeing. The template was a triple exposure with a total S/N of 346/pixel (250k each on the exposure meter) without the iodine cell. See Howard et al. (2010) for more details on this data collection method.

We obtained 25 measurements with HARPS-N between 2017 November and 2018 March as part of the HARPS-N Collaboration's Guaranteed Time Observations (GTO) program. The observations follow a standard observing approach of one or two observations per GTO night, separated by 2–3 hours. The spectra have signal-to-noise ratios in the range S/N = 35 - 99 (average S/N = 66), seeing and sky transparency dependent, at 550 nm in 30 minute exposures. This separation was designed to well sample the planet's orbital period and to minimize the stellar granulation signal (Dumusque et al. 2011).

The HIRES data reduction and analysis followed the California Planet Search method described in Howard et al. (2010). The HARPS-N spectra were reduced with version 3.7 of the HARPS-N Data Reduction Software, which includes corrections for color systematics introduced by variations in seeing (Cosentino et al. 2014). The HARPS-N radial velocities were computed with a numerical weighted mask following the methodology outlined by Baranne et al. (1996) and Pepe et al. (2002). The resultant radial velocities are presented in Table 2 and in Figure 6.

The HIRES data were collected with three consecutive exposures of 10 minutes each to well sample the stellar pmode (acoustic) oscillations which occur on a timescale of a few minutes. The HARPS-N data were collected in single observations. Multiple exposures per night were frequently taken, separated by a few hours, to better sample the planet orbital period.

3.2. Stellar Parameters

We derived the stellar parameters by combining constraints from spectroscopy, astrometry, and photometry (Table 4). The methodology is described in detail in Fulton & Petigura (2018) and summarized in the following paragraphs. We used the HIRES template spectrum to determine the parameters described below. A comparison analysis performed on the HARPS-N data resulted in 3σ consistent parameters.

² Available at https://github.com/dfm/emcee

 Table 2. Radial Velocities

Time	RV^a	RV Unc.	S_{HK}	Instrument
(BJD_{TDB})	$(m \ s^{-1})$	$(m \ s^{-1})$		
2457984.09683	-14.53	1.10	0.2227	HIRES
2457985.06918	-7.19	1.33	0.2231	HIRES
2457985.07415	-3.85	1.45	0.2238	HIRES
2457985.07875	-6.89	1.37	0.2247	HIRES
2457994.11807	-7.74	1.28	0.2417	HIRES
2457994.12222	-10.25	1.27	0.2413	HIRES
2457994.12637	-7.25	1.32	0.243	HIRES
2457995.12506	-11.41	1.29	0.2359	HIRES
2457995.12929	-16.88	1.42	0.236	HIRES
2458000.11563	-9.38	1.37	0.2237	HIRES
2458001.12702	-9.92	1.3	0.2134	HIRES
2458001.13405	-13.23	1.33	0.2165	HIRES
2458003.11375	-5.1	1.33	0.2322	HIRES
2458003.11762	-1.76	1.34	0.2337	HIRES
2458003.12159	1.11	1.3	0.2347	HIRES
2458029.07456	-8.94	1.34	0.2629	HIRES
2458030.00982	-3.89	1.38	0.2583	HIRES
2458030.01466	-3.09	1.3	0.2579	HIRES
2458030.01926	-1.76	1.47	0.2595	HIRES
2458096.90078	0.95	1.41	0.2502	HIRES
2458096.90588	0.68	1.43	0.2493	HIRES
2458096.91035	3.57	1.55	0.2526	HIRES
2458097.86564	-3.54	1.34	0.2431	HIRES
2458097.87041	0.29	1.42	0.2414	HIRES
2458097.87537	1.91	1.45	0.2415	HIRES
2458098.89427	8.87	1.53	0.2367	HIRES
2458098.90096	9.69	1.48	0.2363	HIRES
2458098.90727	11.09	1.56	0.2407	HIRES
2458099.86349	1.95	1.37	0.244	HIRES
2458099.86835	5.28	1.38	0.245	HIRES
2458099.87328	4.51	1.44	0.2455	HIRES
2458111.81267	14.64	1.27	0.2229	HIRES
2458111.82241	14.9	1.23	0.2216	HIRES
2458112.83397	6.53	1.4	0.227	HIRES
2458112.83884	4.42	1.43	0.2268	HIRES
2458112.84365	6.73	1.43	0.2281	HIRES
2458113.82544	-0.66	1.09	0.2283	HIRES
2458113.83397	-2.47	1.22	0.2284	HIRES
2458113.84270	1.27	1.18	0.2283	HIRES

 Table 3. Radial Velocities (continued)

Time	RV^a	RV Unc.	S_{HK}	Instrument
(BJD_{TDB})	$(m \ s^{-1})$	$(m\ s^{-1})$		
2458116.77169	7.11	1.56	0.2331	HIRES
2458116.77956	5.75	1.46	0.2322	HIRES
2458116.78838	0.38	1.62	0.2308	HIRES
2458124.91011	-10.25	1.54	0.2131	HIRES
2458149.82066	8.42	1.43	0.2434	HIRES
2458149.82683	1.17	1.47	0.2412	HIRES
2458149.83294	6.7	1.44	0.238	HIRES
2458150.80509	-1.18	1.47	0.2428	HIRES
2458150.81242	-3.06	1.44	0.2394	HIRES
2458150.81994	-0.47	1.54	0.2403	HIRES
2458154.93207	-8.32	1.55	0.2267	HIRES
2458086.52993	25109.80	1.88	0.2471	HARPS-N
2458098.47831	25132.18	0.98	0.2768	HARPS-N
2458102.52715	25125.97	1.61	0.2586	HARPS-N
2458102.66850	25124.74	1.18	0.2663	HARPS-N
2458103.53734	25125.87	1.16	0.2546	HARPS-N
2458111.60905	25135.58	1.8	0.2614	HARPS-N
2458111.68070	25138.34	1.72	0.2659	HARPS-N
2458112.48304	25136.57	1.12	0.2654	HARPS-N
2458119.51674	25125.55	1.87	0.256	HARPS-N
2458120.53530	25128.33	2.08	0.2594	HARPS-N
2458121.58388	25126.18	1.96	0.2507	HARPS-N
2458122.54352	25127.78	2.15	0.2581	HARPS-N
2458143.41096	25128.72	4.73	0.2605	HARPS-N
2458143.50100	25122.77	3.18	0.2479	HARPS-N
2458144.42228	25122.56	1.14	0.2492	HARPS-N
2458144.52492	25120.91	1.94	0.2525	HARPS-N
2458145.42207	25128	1.04	0.2516	HARPS-N
2458145.53009	25123.64	1.41	0.2299	HARPS-N
2458147.53113	25124	1.39	0.2469	HARPS-N
2458172.44662	25122.83	1.18	0.2689	HARPS-N
2458174.35959	25120.61	1.3	0.2545	HARPS-N
2458184.41947	25131.24	1.2	0.2737	HARPS-N
2458187.45055	25150.7	2.91	0.2772	HARPS-N
2458188.44948	25134.35	1.58	0.2859	HARPS-N
2458189.42273	25127.76	1.63	0.2702	HARPS-N

NOTE—^{*a*} HIRES observations report radial velocity changes with respect to the systematic velocity of an observed spectrum whereas HARPS-N observations use a delta-function template with true rest wavelengths.

 Table 4. Stellar Parameters

Name & Magnitude" 291 $K2$ 291 EPIC 247418783 UCAC ID 558-013367 2MASS ID 05054699+2132552 Gaia DR2 340914874667659916 HD 285181 Kp mag 9.89 R mag 9.89 R mag 9.84 ± 0.14 J mag 8.35 ± 0.02 V mag 10.01 ± 0.03 K mag 8.35 ± 0.02 V mag 0.010 ± 0.03 K mag 10.01 ± 0.03 K mag 0.011076 ± 6.03e-05 DEC Declination (deg) +21 32 55.021 π Parallax (arcsec) 0.011076 ± 6.03e-05 d Distance (pc) 90.23 ^{+0.61} DEC Declination (deg) +21 32 55.021 π Parallax (arcsec) 0.011076 ± 6.03e-05 d Distance (pc) 90.23 ^{+0.616} d Distance (pc) 0.934 ± 0.038 k_* Luminosity (Leg) 0.682 ^{+0.0116}	Parameter	Name (units)	Value
EPIC 247418783 UCAC ID 558-013367 2MASS ID 05054699+2132552 Gaia DR2 340914874667659916 HD 285181 Kp mag 9.89 R mag 9.84 ± 0.14 J mag 8.765 ± 0.032 K mag 8.35 ± 0.02 V mag 10.01 ± 0.03 V mag 10.01 ± 0.03 V mag 0.010 ± 0.03 V mag 0.01076 ± 6.03e-05 Q Declination (deg) +21 32 55.021 π Parallax (arcsec) 0.011076 ± 6.03e-05 G Distance (pc) 90.23 $^{+0.51}_{-0.46}$ Stellar Properties A_v Extinction (mag) 0.11740 ± 0.00061 R_* Radius (\mathbb{R}_{\odot}) 0.934 ± 0.038 A_* A_v Extinction (mag) 0.034 ± 0.038 A_* A_v Mass (M_{\odot}) 0.934 ± 0.038 A_* A_v Stellar Properties A_* A_{00} A_{00} A_{00} A_{00} $A_$	Name & Magnitude ^{a}		
UCAC ID 558-013367 2MASS ID 05054699+2132552 Gaia DR2 340914874667659916 HD 285181 Kp mag 9.89 R mag 9.84 ± 0.14 J mag 8.765 ± 0.032 K mag 8.35 ± 0.02 V mag 10.01 ± 0.03 Location ^b V mag 10.01 ± 0.03 Location ^b V mag 10.01 ± 0.03 Ka Parallax (arcsec) 0.011076 ± 6.03e-05 0.01 d Declination (deg) +21 32 55.021 π π Parallax (arcsec) 0.011076 ± 6.03e-05 0.01 d Destance (pc) 90.23 $^{+0.51}_{-0.46}$ 0.02 π Parallax (arcsec) 0.011076 ± 0.00061 R_* A_v Extinction (mag) 0.11740 ± 0.00061 R_* A_v Extinction (mag) 0.11740 ± 0.0038 L L_* Luminosity (L_{\oplus}) 0.682 $^{+0.016}_{-0.016}$ R_* R_v Stellar Properties 0.033 R_*	K2		291
2MASS ID $05054699+2132552$ Gaia DR2 340914874667659916 HD 285181 Kp mag 9.89 R mag 9.84 ± 0.14 J mag 8.765 ± 0.032 K mag 8.765 ± 0.032 K mag 8.35 ± 0.02 K mag 0.01 ± 0.03 K Declination (deg) $0.1176\pm6.03e-05$ G Declination (deg) $0.01176\pm6.03e-05$ M Parallax (arcsec) 0.011076 ± 0.0061 π Distance (pc) 90.34 ± 0.035 A_v Extinction (mag) 0.11740 ± 0.0061 R_* Radius (\mathbb{R}_{\odot}) 0.934 ± 0.035 M_* Mass (M_{\odot}) 0.934 ± 0.035 L_* Luminosity (\mathbb{L}_{\oplus}) 0.682 ± 0.04 M_* Metallicity (dex)	EPIC		247418783
Gaia DR2 340914874667659916 HD 285181 Kp mag 9.89 R mag 9.84 ± 0.14 J mag 8.765 ± 0.032 K mag 8.35 ± 0.02 K mag 0.01 ± 0.03 V mag 10.01 ± 0.03 Location ^b V mag RA Right ascention (deg) $+21.32.5.021$ π Parallax (arcsec) $0.011076 \pm 6.03e-05$ d Declination (deg) $+21.32.5.021$ π Parallax (arcsec) $0.011076 \pm 6.03e-05$ d Distance (pc) $90.23^{+0.51}_{-0.46}$ R_v Extinction (mag) 0.11740 ± 0.0061 R_* Radius (R \odot) 0.934 ± 0.038 L_* Luminosity (L \oplus) $0.682^{+0.016}_{-0.016}$ L_{eff} Effective temp. (K) 5520 ± 60 log(g) Surface gravity (cgs) 4.50 ± 0.05 $[Fe/H]$ Metallicity (dex) 0.08 ± 0.04 vsini Rotation (km s^{-1}) < 2.0 log(age)	UCAC ID		558-013367
HD 285181 Kp mag 9.89 R mag 9.84 ± 0.14 J mag 8.765 ± 0.032 K mag 8.35 ± 0.02 K mag 0.01 ± 0.03 V mag 10.01 ± 0.03 Location ^b V mag RA Right ascention (deg) $0.50546.991$ DEC Declination (deg) $+21.3255.021$ π Parallax (arcsec) $0.011076 \pm 6.03e-05$ d Distance (pc) $90.23^{+0.61}_{-0.64}$ R_* Radius (R $_{\odot}$) $0.899 \stackrel{+0.035}_{-0.035}$ A_v Extinction (mag) 0.11740 ± 0.00061 R_* Radius (R $_{\odot}$) 0.934 ± 0.038 L_* Luminosity (L_{\oplus}) $0.682 \stackrel{+0.014}_{-0.016}$ L_{eff} Effective temp. (K) 5520 ± 60 log(g) Surface gravity (cgs) 4.50 ± 0.05 $[Fe/H]$ Metallicity (dex) 0.08 ± 0.04 vsini Rotation (km s^{-1}) < 2.0 log(age) Age (yr) $9.57 \stackrel{-0.49}{-0.49}$ <	2MASS ID		05054699 + 2132552
Kp mag 9.89 R mag 9.84 ± 0.14 J mag 8.765 ± 0.032 K mag 8.35 ± 0.02 V mag 10.01 ± 0.03 Location ^b Extinction (deg) 05 05 46.991 DEC Declination (deg) +21 32 55.021 π Parallax (arcsec) 0.011076 ± 6.03e-05 d Distance (pc) 90.23 $^{+0.51}_{-0.46}$ Stellar Properties A_v Extinction (mag) 0.11740 ± 0.00061 R_* Radius (\mathbb{R}_{\odot}) $0.899^{+0.035}_{-0.033}$ A_* A_v Extinction (mag) 0.11740 ± 0.00061 R_* Radius (\mathbb{R}_{\odot}) $0.899^{+0.035}_{-0.033}$ M_* Mass (M_{\odot}) 0.934 ± 0.038 L_* Luminosity (L_{\oplus}) $0.682^{+0.014}_{-0.016}$ $0g(g)$ Surface gravity (cgs) 4.50 ± 0.05 $[Fe/H]$ Metallicity (dex) 0.08 ± 0.04 vsini Rotation (km s^{-1}) < 2.0 log(age) Age (yr) $9.57^{+0.30}_{-0.49}$	Gaia DR2		340914874667659916
R mag 9.84 ± 0.14 J mag 8.765 ± 0.032 K mag 8.35 ± 0.02 V mag 10.01 ± 0.03 Location ^b Imag 10.01 ± 0.03 Location Declination (deg) $05 \ 05 \ 46.991$ DEC Declination (deg) $+21 \ 32 \ 55.021$ π Parallax (arcsec) $0.011076 \pm 6.03e \ 0.05$ d Distance (pc) $90.23^{+0.51}_{-0.46}$ Stellar Properties Imag 0.11740 ± 0.00061 R_* Radius (\mathbb{R}_{\odot}) $0.899^{+0.035}_{-0.033}$ M_* Mass (M_{\odot}) 0.934 ± 0.038 L_* Luminosity (\mathbb{L}_\oplus) $0.682^{+0.014}_{-0.016}$ T_{eff} Effective temp. (K) 5520 ± 60 log(g) Surface gravity (cgs) 4.50 ± 0.05 $[Fe/H]$ Metallicity (dex) 0.08 ± 0.04 vsini Rotation (km s^{-1}) < 2.0 log(age) Age (yr) $9.57^{+0.30}_{-0.49}$	HD		285181
J mag 8.765 ± 0.032 K mag 8.35 ± 0.02 V mag 10.01 ± 0.03 Location ^b 10.01 ± 0.03 Location ^b 10.01 ± 0.03 DEC Declination (deg) $+21.32.55.021$ π Parallax (arcsec) $0.011076 \pm 6.03e-05$ d Distance (pc) $90.23^{+0.51}_{-0.46}$ Stellar Properties $4.000011076 \pm 0.00001100000000000000000000000000000$	Kp	mag	9.89
K mag 8.35 ± 0.02 V mag 10.01 ± 0.03 Location ^b RA Right ascention (deg) $05\ 05\ 46.991$ DEC Declination (deg) $+21\ 32\ 55.021$ π π Parallax (arcsec) $0.011076 \pm 6.03e-05$ d Distance (pc) $90.23^{+0.51}_{-0.46}$ Stellar Properties A_v Extinction (mag) 0.11740 ± 0.00061 R_* Radius (\mathbb{R}_{\odot}) $0.899^{+0.035}_{-0.033}$ A_k L_* Luminosity (\mathbb{L}_{\oplus}) $0.682^{+0.014}_{-0.016}$ I_{eff} Effective temp. (K) 5520 ± 60 log(g) Surface gravity (cgs) 4.50 ± 0.05 $[Fe/H]$ Metallicity (dex) 0.08 ± 0.04 vsini Rotation (km s^{-1}) < 2.0 log(age) Age (yr) $9.57^{+0.30}_{-0.49}$	R	mag	9.84 ± 0.14
V mag 10.01 ± 0.03 Location ^b RA Right ascention (deg) $05\ 05\ 46.991$ DEC Declination (deg) $+21\ 32\ 55.021$ π Parallax (arcsec) $0.011076 \pm 6.03e-05$ d Distance (pc) $90.23^{+0.51}_{-0.46}$ Stellar Properties X_v Extinction (mag) 0.11740 ± 0.00061 R_* Radius (\mathbb{R}_{\odot}) $0.899^{+0.035}_{-0.033}$ M_* Mass (M_{\odot}) 0.934 ± 0.038 L_* Luminosity (L_{\oplus}) $0.682^{+0.014}_{-0.016}$ $Iog(g)$ Surface gravity (cgs) 4.50 ± 0.05 $[Fe/H]$ Metallicity (dex) 0.08 ± 0.04 vsini Rotation (km s^{-1}) < 2.0 $\log(age)$ Age (yr) $9.57^{+0.39}_{-0.49}$	J	mag	8.765 ± 0.032
Location ^b RA Right ascention (deg) 05 05 46.991 DEC Declination (deg) +21 32 55.021 π Parallax (arcsec) 0.011076 \pm 6.03e-05 d Distance (pc) 90.23 $^{+0.51}_{-0.46}$ Stellar Properties A_v Extinction (mag) 0.11740 \pm 0.00061 R_* Radius (\mathbb{R}_{\odot}) $0.899^{+0.035}_{-0.033}$ M_* A_v Extinction (mag) 0.11740 ± 0.00061 R_* Radius (\mathbb{R}_{\odot}) $0.899^{+0.035}_{-0.033}$ M_* Mass (M_{\odot}) 0.934 ± 0.038 L_* Luminosity (L_{\oplus}) $0.682^{+0.014}_{-0.016}$ I_{eff} Effective temp. (K) 5520 ± 60 log(g) Surface gravity (cgs) 4.50 ± 0.05 $[Fe/H]$ Metallicity (dex) 0.08 ± 0.04 vsini Rotation (km s^{-1}) < 2.0 log(age) Age (yr) $9.57^{+0.30}_{-0.49}$	K	mag	8.35 ± 0.02
RA Right ascention (deg) 05 05 46.991 DEC Declination (deg) +21 32 55.021 π Parallax (arcsec) 0.011076 ± 6.03e-05 d Distance (pc) 90.23 $^{+0.51}_{-0.46}$ Stellar Properties A_v Extinction (mag) 0.11740 ± 0.00061 R_* Radius (\mathbb{R}_{\odot}) $0.899^{+0.035}_{-0.033}$ M_* M_* Mass (M_{\odot}) 0.934 ± 0.038 L_* I_* Luminosity (L_{\oplus}) $0.682^{+0.014}_{-0.016}$ I_{eff} Effective temp. (K) 5520 ± 60 $\log(g)$ Surface gravity (cgs) 4.50 ± 0.05 $[Fe/H]$ Metallicity (dex) 0.08 ± 0.04 vsini Rotation (km s^{-1}) < 2.0 $\log(age)$ Age (yr) $9.57^{+0.30}_{-0.49}$	V	mag	10.01 ± 0.03
DECDeclination (deg) $+21\ 32\ 55.021$ π Parallax (arcsec) $0.011076\pm 6.03e-05$ dDistance (pc) $90.23^{+0.51}_{-0.46}$ Stellar Properties A_v Extinction (mag) 0.11740 ± 0.00061 R_* Radius (\mathbb{R}_{\odot}) $0.899^{+0.035}_{-0.033}$ M_* Mass (M_{\odot}) 0.934 ± 0.038 L_* Luminosity (\mathbb{L}_{\oplus}) $0.682^{+0.014}_{-0.016}$ log(g)Surface gravity (cgs) 4.50 ± 0.05 $[Fe/H]$ Metallicity (dex) 0.08 ± 0.04 vsiniRotation (km s^{-1}) < 2.0 log(age)Age (yr) $9.57^{+0.30}_{-0.49}$	$\mathbf{Location}^{b}$		
π Parallax (arcsec) $0.011076 \pm 6.03e-05$ d Distance (pc) $90.23^{+0.51}_{-0.46}$ Stellar Properties X_v Extinction (mag) 0.11740 ± 0.00061 R_* Radius (R_{\odot}) $0.899^{+0.035}_{-0.033}$ M_* Mass (M_{\odot}) 0.934 ± 0.038 L_* Luminosity (L_{\oplus}) $0.682^{+0.014}_{-0.016}$ T_{eff} Effective temp. (K) 5520 ± 60 log(g) Surface gravity (cgs) 4.50 ± 0.05 $[Fe/H]$ Metallicity (dex) 0.08 ± 0.04 vsini Rotation (km s^{-1}) < 2.0 log(age) Age (yr) $9.57^{+0.30}_{-0.49}$	RA	Right ascention (deg)	$05 \ 05 \ 46.991$
dDistance (pc) $90.23^{+0.51}_{-0.46}$ Stellar Properties A_v Extinction (mag) 0.11740 ± 0.00061 R_* Radius (\mathbb{R}_{\odot}) $0.899^{+0.035}_{-0.033}$ M_* Mass (M_{\odot}) 0.934 ± 0.038 L_* Luminosity (\mathbb{L}_{\oplus}) $0.682^{+0.014}_{-0.016}$ $T_{\rm eff}$ Effective temp. (K) 5520 ± 60 $\log(g)$ Surface gravity (cgs) 4.50 ± 0.05 $[Fe/H]$ Metallicity (dex) 0.08 ± 0.04 vsiniRotation (km s^{-1}) < 2.0 $\log(age)$ Age (yr) $9.57^{+0.30}_{-0.49}$	DEC	Declination (deg)	$+21 \ 32 \ 55.021$
Stellar Properties A_v Extinction (mag) 0.11740 ± 0.00061 R_* Radius (\mathbb{R}_{\odot}) $0.899^{+0.035}_{-0.033}$ M_* Mass (M_{\odot}) 0.934 ± 0.038 L_* Luminosity (\mathbb{L}_\oplus) $0.682^{+0.014}_{-0.016}$ T_{eff} Effective temp. (K) 5520 ± 60 log(g) Surface gravity (cgs) 4.50 ± 0.05 $[Fe/H]$ Metallicity (dex) 0.08 ± 0.04 vsini Rotation (km s^{-1}) < 2.0 log(age) Age (yr) $9.57^{+0.30}_{-0.49}$	π	Parallax (arcsec)	$0.011076 \pm 6.03e-05$
A_{v} Extinction (mag) 0.11740 ± 0.00061 R_{*} Radius (R_{\odot}) $0.899^{+0.035}_{-0.033}$ M_{*} Mass (M_{\odot}) 0.934 ± 0.038 L_{*} Luminosity (L_{\oplus}) $0.682^{+0.014}_{-0.016}$ T_{eff} Effective temp. (K) 5520 ± 60 $\log(g)$ Surface gravity (cgs) 4.50 ± 0.05 $[Fe/H]$ Metallicity (dex) 0.08 ± 0.04 vsiniRotation (km s^{-1}) < 2.0 $\log(age)$ Age (yr) $9.57^{+0.30}_{-0.49}$	d	Distance (pc)	$90.23\substack{+0.51 \\ -0.46}$
R_* Radius (R_{\odot}) $0.899^{+0.035}_{-0.033}$ M_* Mass (M_{\odot}) 0.934 ± 0.038 L_* Luminosity (L_{\oplus}) $0.682^{+0.014}_{-0.016}$ $T_{\rm eff}$ Effective temp. (K) 5520 ± 60 $\log(g)$ Surface gravity (cgs) 4.50 ± 0.05 $[Fe/H]$ Metallicity (dex) 0.08 ± 0.04 vsiniRotation (km s^{-1}) < 2.0 $\log(age)$ Age (yr) $9.57^{+0.30}_{-0.49}$	Stellar Properties		
$\begin{array}{lll} M_{*} & {\rm Mass} ({\rm M}_{\odot}) & 0.934 \pm 0.038 \\ L_{*} & {\rm Luminosity} ({\rm L}_{\oplus}) & 0.682^{+0.014}_{-0.016} \\ T_{\rm eff} & {\rm Effective \ temp.} ({\rm K}) & 5520 \pm 60 \\ \log({\rm g}) & {\rm Surface \ gravity} ({\rm cgs}) & 4.50 \pm 0.05 \\ [Fe/H] & {\rm Metallicity} ({\rm dex}) & 0.08 \pm 0.04 \\ vsini & {\rm Rotation} ({\rm km \ s^{-1}}) & < 2.0 \\ \log({\rm age}) & {\rm Age} ({\rm yr}) & 9.57^{+0.30}_{-0.49} \end{array}$	A_v	Extinction (mag)	0.11740 ± 0.00061
L_* Luminosity (L_{\oplus}) $0.682^{+0.014}_{-0.016}$ T_{eff} Effective temp. (K) 5520 ± 60 $\log(g)$ Surface gravity (cgs) 4.50 ± 0.05 $[Fe/H]$ Metallicity (dex) 0.08 ± 0.04 vsini Rotation (km s^{-1}) < 2.0 $\log(age)$ Age (yr) $9.57^{+0.30}_{-0.49}$	R_*	Radius (R_{\odot})	$0.899\substack{+0.035\\-0.033}$
$T_{\rm eff}$ Effective temp. (K) 5520 ± 60 log(g) Surface gravity (cgs) 4.50 ± 0.05 $[Fe/H]$ Metallicity (dex) 0.08 ± 0.04 vsini Rotation (km s ⁻¹) < 2.0 log(age) Age (yr) $9.57^{+0.30}_{-0.49}$	M_*	Mass (M_{\odot})	0.934 ± 0.038
log(g) Surface gravity (cgs) 4.50 ± 0.05 $[Fe/H]$ Metallicity (dex) 0.08 ± 0.04 vsini Rotation (km s ⁻¹) < 2.0 log(age) Age (yr) $9.57^{+0.30}_{-0.49}$	L_*	Luminosity (L_{\oplus})	$0.682\substack{+0.014\\-0.016}$
$[Fe/H]$ Metallicity (dex) 0.08 ± 0.04 vsini Rotation (km s ⁻¹) < 2.0 log(age) Age (yr) $9.57^{+0.30}_{-0.49}$	$T_{\rm eff}$	Effective temp. (K)	5520 ± 60
vsini Rotation (km s ⁻¹) < 2.0 log(age) Age (yr) $9.57^{+0.30}_{-0.49}$	$\log(g)$	Surface gravity (cgs)	4.50 ± 0.05
log(age) Age (yr) $9.57^{+0.30}_{-0.49}$	[Fe/H]	Metallicity (dex)	0.08 ± 0.04
	vsini	Rotation (km s^{-1})	< 2.0
$\log(R'_{\rm HK})$ Chromospheric activity -4.726	$\log(age)$	Age (yr)	$9.57\substack{+0.30 \\ -0.49}$
	$\log(R_{ m HK}^{'})$	Chromospheric activity	-4.726

NOTE—^a MAST, ^b Gaia DR2 (Gaia Collaboration et al. 2018)

Stellar radius is derived from the Stefan Boltzman Law given an absolute bolometric magnitude $M_{\rm bol}$ and an effective temperature. We derived stellar effective temperature $T_{\rm eff}$, surface gravity $\log(g)$, and metallicity [Fe/H] by fitting our iodine-free template spectrum using the Spectroscopy Made Easy³ (SME) spectral synthesis code (Valenti & Piskunov 2012) following the prescriptions of Brewer et al. (2016). Stellar mass is then calculated using the package isoclassify⁴ (Huber et al. 2017). We then derived bolometric magnitudes according to

$$M_{\rm bol} = m_K - A_k - \mu + BC,\tag{1}$$

where m_K is the apparent K-band magnitude, A_k is 552 the line-of-sight K-band extinction, μ is the distance 9168 modulus, and BC is the K-band bolometric correction.

In our modeling, constraints on m_K come from 2MASS (Skrutskie et al. 2006) and constraints on μ come from the *Gaia* DR2 parallax measurement (Gaia Collaboration et al. 2018). We derived *BC* by interpolating along a grid of T_{eff}, logg, [Fe/H], and A_V in the MIST/C3K grid ⁵ (C. Conroy et al., in prep.; Dotter 2016; Choi et al. 2016). To find A_k, we first estimate A_v from a 3D interstellar dust reddening map by Green et al. (2018), then convert to A_k using the extinction vector from Schlafly et al. (2018).

The stellar rotation velocity $v \sin i$, is computed using the SpecMatch-Syn code (Petigura 2015). Due to the resolution of the instrument the code has been calibrated down to 2 km s⁻¹; values smaller should be considered as an upper limit. Although we measured a value of 0.2 km s⁻¹, we adopt $v \sin i < 2$ km s⁻¹. To determine the chromospheric activity measurement $\log(R'_{\rm HK})$, we measured the flux in the calcium H and K lines relative to the continuum as described in Isaacson & Fischer (2010). Small differences are noted as S_{HK} and are tracked to determine if the stellar activity is influencing the radial velocity data.

3.3. Search for Stellar Companions

We searched for stellar companions and blended background stars to K2-291 since these stars could contaminate the stellar flux in the K2 aperture, resulting in an inaccurate planet radius and affecting our radial velocity data if bound.

⁻ We searched for secondary spectral lines with the Rea-Match algorithm (Kolbl et al. 2015). This algorithm searches for faint orbiting companion stars or background stars that are contaminating the spectrum of the target star. There are no companions detected down to 1% of the brightness of K2-291 with a radial velocity offset of less than 10 km s⁻¹.

³ Available at http://www.stsci.edu/~valenti/sme.html

⁴ Available at https://github.com/danxhuber/isoclassify

⁵ Available at http://waps.cfa.harvard.edu/MIST/model_ grids.html

We further looked for stellar companions to K2-291 with adaptive optics (AO). We observed K2-291 on 2017 August 3 UT with NIRC2 on the Keck II AO system (Wizinowich et al. 2000). We obtained images with a 3-point dither pattern in the Br- γ and J_{cont} filters at an airmass of 1.71. We do not detect any companions down to Δ Br- $\gamma = 6.41$ at 1.03" as shown in Figure subsection 3.3.

Complementary follow-up observations were taken on 2017 September 7 UT with PHARO-AO on the Hale telescope (Hayward et al. 2001). We obtained images with a five-point dither pattern in the Br- γ filter at an airmass of 1.04. The conditions of our observations allowed us to be sensitive down to Δ Br- $\gamma = 8.05$ at 1.05" as shown in Figure subsection 3.3 and confirm that we detect no companions to EPIC 247418783 above our limits; this also suggests that the transit signal detected is not by a background eclipsing binary.

3.4. Stellar Activity Analysis

Stars produce intrinsic radial velocity variations due to their internal and surface processes that can be mistaken as planetary signals. The timescales of these radial velocity variations range from a few minutes or hours (pmodes and granulation) to days or years (stellar rotation and large-scale magnetic cycle variations) (Schrijver & Zwaan 2000).

We examine the K2 light curve periodicity (Figure 3) with a Lomb-Scargle periodogram from scipy (Jones et al. 2001) and attribute the clear signal at 18.1 days to rotational modulation of stellar surface features (e.g. spots). There is a secondary peak at half of the strongest peak, and no other significant peaks.

One must consider these timescales when planning radial velocity data collection and analysis to adequately average out or monitor these signals (Dumusque et al. 2011). As described in Section 3.1, we chose the exposure time, spacing, and number of exposures to reduce the effects of p-modes and granulation. We investigated the potential radial velocity signal from the stellar rotation by examining the Calcium II H and K lines (S_{HK}, Table 2) in the HIRES and HARPS-N data (Isaacson & Fischer 2010).

We found a clear signal in both the S_{HK} and radial velocity data that matches the timescale of the rotation period of K2-291 (Figure 4), as determined from the K2 light curve; therefore we need to account for this signal in our radial velocity analysis.

We then estimated the correlation coefficient between the measured radial velocity and activity indexes. Due to different zero-points in both radial velocity and $S_{\rm HK}$, we performed the analysis for the two instruments,

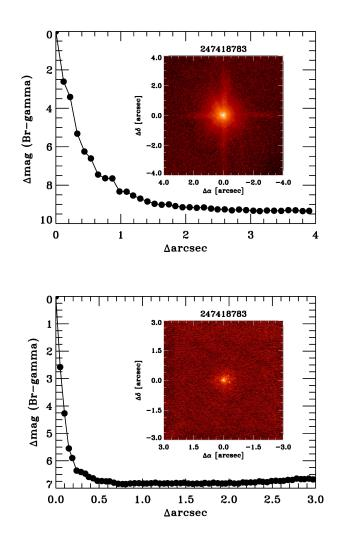


Figure 2. We detect no objects near K2-291 with PHARO-AO on the Hale telescope (top) or with Keck/NIRC2 adaptive optics (bottom), as shown in the inset images and the resultant Br- γ contrast curves. The curves plotted correspond to a five- σ detection limit.

HARPS-N and HIRES, independently. From the calculation of the correlation coefficient value and the knowledge of the sample size, *p*-value analysis is often used to reject the null hypothesis of non-correlation at a given significance level. We calculated the *p*-value for both datasets using scipy.stats.pearsonr (Jones et al. 2001). The HARPS-N radial velocity and S_{HK} data have a *p*-value of 0.01 allowing us to reject the null hypothesis, therefore suggesting a correlation. The HIRES data, however, have a *p*-value of 0.45 which does not support a correlation.

To check any potential flaws in the *p*-value test we also used the Bayesian framework described in Figueira et al. (2016) that allows us to estimate the probability distri-

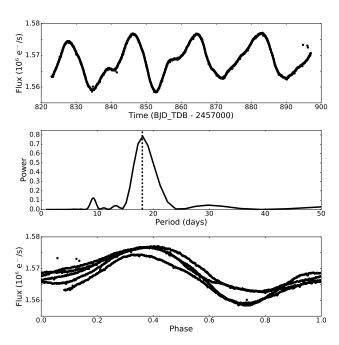


Figure 3. Top: light curve of K2-291 from K2 C13. We attribute the periodicity to stellar rotation and the variation to star spot modulation. Transits are too shallow to be seen by eye, and are shown in Figure 1. Middle: Lomb-Scargle periodogram of K2 data, illustrating clear periodicity at 18.1 days (dotted line). Bottom: K2 data phase-folded over 18.1 days.

bution of the coefficient, providing important insight on the correlation presence. This framework calculates the Pearson's correlation coefficient to test for the presence of a linear correlation, and the Spearman's rank to test for the presence of a monotonic correlation.

On HARPS-N data we obtain a Pearson's correlation coefficient of 0.56 with a 95% highest probability density (HPD) between the values [0.29, 0.79], and a Spearman's rank of 0.63 with 95% HPD of [0.39, 0.83]. This shows that not only the correlation coefficient is large but that its distribution populates essentially positive correlation values. As such, the correlation is strong and significant, both in linear and monotonic terms. On the other hand, for HIRES we obtain an average value of 0.10 with 95% HPD of $[-0.17,\,0.35]$ and 0.13 with 95%HPD of [-0.12, 0.39] for Pearson's correlation coefficient and Spearman's rank, respectively. The correlation coefficients are low in absolute value and distributed from negative to positive values; its distribution does not support the presence of a correlation. Different instrument properties, such as wavelength ranges and resolution, may explain the differences in the S_{HK} values and correlation strengths.

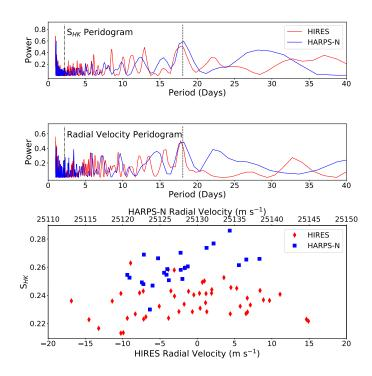


Figure 4. Periodograms of S_{HK} (top), radial velocity (middle), and S_{HK} vs. radial velocity (bottom). The stellar rotation period (dashed line) and planet orbital period (dashed dotted line) are shown. There is a strong signal at the stellar rotation period in both datasets.

4. RADIAL VELOCITY ANALYSIS

4.1. Radial Velocity Planet Search

We first searched for K2-291 b in the combined HIRES and HARPS-N datasets without any priors from our transit analysis to provide an independent planet detection. The radial velocity datasets from HIRES and HARPS-N are merged using the γ values reported in Table 5 to adjust for their different zero-points in this search. The 75 datapoints thus obtained are then analyzed in frequency (Figure 5) using the Iterative Sine-Wave fitting (Vaníček 1971), by computing the fractional reduction in the residual variance after each step (reduction factor). This is an iterative process; peaks should be directly compared within an iteration but not between them. The power spectrum immediately supplies the rotational period at $f=0.055 \text{ day}^{-1}$ (top panel), corresponding to $P_{\rm rot}=18.1$ days. The light curve is very asymmetrical (Figure 3) and therefore signals are visible at the harmonics values, f, 2f, 3f, and 4f. We were successful in detecting the expected frequency of the planet signal at $f=0.45 \text{ d}^{-1}$ after including the stellar rotational frequencies in a simultaneous fit (middle panel). We also searched for any other additional signals, but we did not detect any clear peaks (bottom panel). Indeed,

the interaction of the noise with the spectral window (insert in the top panel) prevents any reliable further identification.

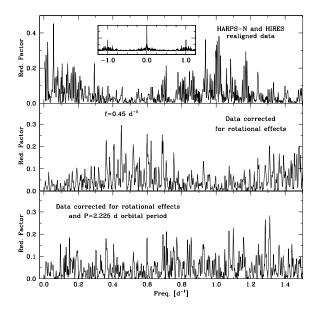


Figure 5. Top panel: power spectrum of the radial velocity data of EPIC 247418783; the spectral window is shown in the insert. Middle panel: power spectrum obtained considering a long-term trend and $f=0.0098 \text{ d}^{-1}$, 2f, 3f, 4f (but not its amplitude and phase) as known constituents. The planet signal is seen at $f=0.45 \text{ d}^{-1}$. Bottom panel: power spectrum obtained considering f, 2f, 3f, 4f and the planet orbital frequency (but not their amplitudes and phases) as known constituents. No clear peaks suggesting additional signals are detected.

4.2. Radial Velocity Fit with RadVel

After this initial, transit-blind radial velocity analysis, we analyzed the radial velocity data using RadVel⁶ (Fulton et al. 2018). RadVel is an open source Python package that models Keplerian orbits to fit radial velocity data by first performing a maximum-likelihood fit to the data and then determining errors through an MCMC analysis. We use the default number of walkers, number of steps, and criteria for burn-in and convergence as described in Fulton et al. (2018).

A single planet at an orbital period of $P=2.225177^{+6.6e-5}_{-6.8e-5}$ days was found in the K2 photometry (Section 2); we

include a Gaussian prior on the orbital period P and time of transit $T_{\rm conj}$ from the K2 data (Table 1). We first modeled this system using a one-planet fit including a constant offset for each dataset γ . This fit results in a semi-amplitude for the 2.2 day planetary signal of $K_p=3.1\pm1.7$ m s⁻¹.

Next, we tested models including an additional trend $(\dot{\gamma})$, curvature $(\ddot{\gamma})$, and eccentricity (e, ω) . We used the Bayesian Information Criteria (BIC) to evaluate if the fit improved sufficiently to justify the additional free parameters; a positive Δ BIC indicates an improved fit. The trend is the only additional parameter which has a noticeable Δ BIC (Δ BIC = 8.29); the trend is $\dot{\gamma} = 0.07\pm0.02$ m s⁻². There is nearly no change for the curvature (Δ BIC = 0.84) or eccentric (Δ BIC = -1.90) cases. All three additional parameters result in semi-amplitudes within 1 σ of the circular fit.

4.3. Gaussian Process Inclusion and Training

Stellar activity of K2-291 has an appreciable effect on our measured radial velocities. As discussed in Section 3.4, there is a periodic signal in the radial velocity data that matches both the stellar rotation period determined from the K2 data and the periodicity in the Calcium H and K lines (S_{HK}). We modeled this stellar signal simultaneously with our planet fit using a Gaussian process (GP) with the default GP model available in RadVel (Blunt et al. in prep). GP regression is a nonparametric statistical technique for modeling correlated noise in data. GP regression enables the determination of physical parameter posterior distributions with uncertainties that reflect the confounding effects of stellar activity noise (e.g. Haywood et al. 2014; Grunblatt et al. 2015; López-Morales et al. 2016).

Stellar noise characteristics in GP models are controlled by a kernel function with one or more hyperparameters, but radial velocity data are often too sparse to confidently determine the values of these hyperparameters (see Faria et al. (2016) for a counterexample). To address this problem, authors in the literature use other data sources to constrain the values of the hyperparameters, then incorporate this information into the radial velocity fit as priors on the hyperparameters (e.g. Haywood et al. 2014; Rajpaul et al. 2015). In this paper, we constrain the values of the hyperparameters in our GP model using K2 photometry.

We modeled the correlated noise introduced from the stellar activity using a quasi-periodic GP with a covariance kernel of the form

⁶ Available at California-Planet-Search/radvel

https://github.com/

$$k(t,t') = \eta_1^2 \exp\left[-\frac{(t-t')^2}{\eta_2^2} - \frac{\sin^2(\frac{\pi(t-t')}{\eta_3})}{\eta_4^2}\right], \quad (2)$$

where the hyper-parameter η_1 is the amplitude of the covariance function, η_2 is the active-region evolutionary time scale, η_3 is the period of the correlated signal, η_4 is the length scale of the periodic component (López-Morales et al. 2016; Haywood et al. 2014).

We explore these hyperparameters for this system by performing a maximum-likelihood fit to the K2 light curve with the quasi-periodic kernel (Equation 2) then determine the errors through an MCMC analysis. We find $\gamma_{K2} = 1567969.00^{+1766.12}_{-1830.87}$, $\sigma = 54.60 \pm 9.57$, $\eta_1 =$ $4429.95^{+897.65}_{-673.95}$, $\eta_2 = 25.18^{-3.59}_{-3.59}$, $\eta_3 = 19.41^{+0.68}_{-1.14}$, and $\eta_4 = 0.42^{+0.03}_{-0.03}$. This stellar rotation period (η_3) is consistent with the results of our periodogram analysis in Section 3.4.

4.4. Gaussian Process Radial Velocity Fit

We then perform a radial velocity fit including a GP to account for the affects of stellar activity on our measurements. We model our GP as a sum of two quasiperiodic kernels, one for each instrument as HIRES and HARPS-N have different properties, such as wavelength ranges, that could alter the way that stellar activity affects the data. Each kernel includes identical η_2 , η_3 , and η_4 parameters but allows for different η_1 values.

We inform the priors on these hyperparameters from the GP light curve fit (Section 4.3). η_1 is left as a free parameter as light curve amplitude cannot be directly translated to radial velocity amplitude. η_2 has a Gaussian prior describing the exponential decay of the spot features (25.18 ± 3.59). η_3 has a Gaussian prior constrained from the stellar rotation period (19.14 ± 1.14). η_4 constrains the number of maxima and minima per rotation period with a Gaussian prior (0.42 ± 0.04), as described in López-Morales et al. (2016). We do not include a prior on the phase of the periodic component of the stellar rotation because spot modulation tends to manifest in radial velocity data with a relative phase shift.

The planet parameters derived from our GP analysis are consistent with our original, non-GP fit within 1σ . The uncertainty on the semi-amplitude of the planet signal has decreased by a factor of three to $K_p = 3.33\pm0.59$ m s⁻¹. We then investigate the inclusion of additional parameters with our GP fit. All of the tested models increased the BIC value, therefore none of them justified the additional parameters. We adopt the model including the GP with no additional parameters as our best fit, all other models have results within 1σ ; our best-fit parameters are listed in Table 5 and the fit is shown in Figure 6.

We choose to include a GP in our analysis to improve the accuracy of our results by including the affects of

Table 5. Radial Velocity Fit Parameters

Parameter	Name (Units)	Value
P_b	Period (days)	$2.225172^{+6.9e-05}_{-7e-05}$
$T \mathrm{conj}_\mathrm{b}$	Time of conjunction	$2457830.0616\substack{+0.0011\\-0.0010}$
	(BJD_{TDB})	
e_b	Eccentricity	$\equiv 0.0$
ω_b	Argument of periapse	$\equiv 0.0$
	(radians)	
K_b	Semi-amplitude (m s^{-1})	3.33 ± 0.59
M_b	Mass (M_{\oplus})	6.49 ± 1.16
$ ho_b$	Density (g $\rm cm^{-3}$)	$8.84^{+2.50}_{-2.03}$
$\gamma_{ m HIRES}$	Mean center-of-mass	-3.5 ± 3.2
	velocity (m s^{-1})	
$\gamma_{\mathrm{HARPS}-\mathrm{N}}$	Mean center-of-mass	$25126.2\substack{+3.4\\-3.5}$
	velocity (m s^{-1})	
$\dot{\gamma}$	Linear acceleration	$\equiv 0.0$
	$(m \ s^{-1} \ day^{-1})$	
$\ddot{\gamma}$	Quadratic acceleration	$\equiv 0.0$
	$({\rm m~s^{-1}~day^{-2}})$	
$\sigma_{ m HIRES}$	Jitter (m s^{-1})	$1.85_{-0.37}^{+0.43}$
$\sigma_{\rm HARPS-N}$	Jitter (m s^{-1})	$1.43_{-0.67}^{+0.85}$
$\eta_{1,\mathrm{HIRES}}$	Amplitude of covariance	$8.45^{+2.21}_{-1.65}$
	$(m \ s^{-1})$	
$\eta_{1,\mathrm{HARPS}-\mathrm{N}}$	Amplitude of covariance	$8.59^{+2.23}_{-1.77}$
	$(m \ s^{-1})$	
η_2	Evolution timescale	$26.09^{+3.50}_{-3.62}$
	(days)	
η_3	Recurrence timescale	$18.66\substack{+0.95\\-0.79}$
	(days)	
η_4	Structure parameter	$0.41{\pm}0.04$

stellar activity. The GP was able to also improve the precision of the mass measurement by a factor of three since the planet orbital period is far from the stellar rotation period, both periods were well sampled with the data, and the stellar activity is dominated by the rotation signal.

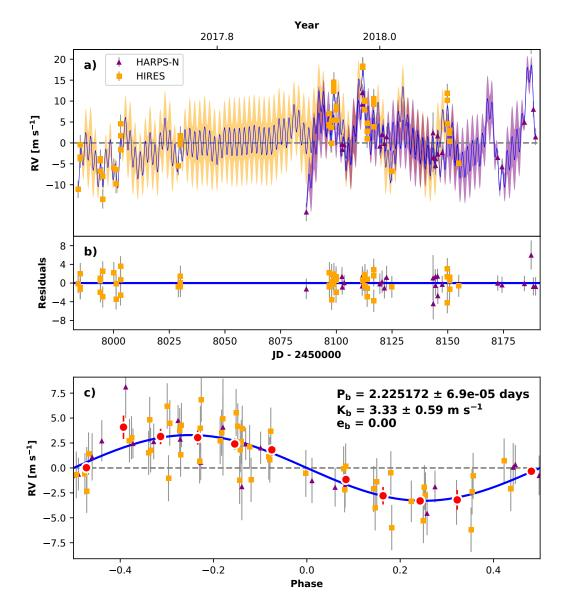


Figure 6. Best-fit one-planet Keplerian orbital model for K2-291. The maximum-likelihood model is plotted while the orbital parameters listed in Table 5 are the median values of the posterior distributions. The thin blue line is the best-fit one-planet model with the mean GP model; the colored area surrounding this line includes the 1σ maximum-likelihood GP uncertainties. We add the radial velocity jitter term(s) listed in Table 5 in quadrature with the measurement uncertainties for all radial velocities. b) Residuals to the best-fit one-planet model and GP model. c) Radial velocities phase-folded to the ephemeris of planet b. The small point colors and symbols are the same as in panel **a**. Red circles are the same velocities binned in 0.08 units of orbital phase. The phase-folded model for planet b is shown as the blue line.

We perform an independent radial velocity analysis using the PyORBIT code ⁷ (Malavolta et al. 2016, 2018) with results well within 1σ with respect to those reported in Table 5.

5. DISCUSSION

5.1. Mass, Radius, and Bulk Density

Planet compositional models and radial velocity observations of small *Kepler* planets have shown a dividing line between super-Earth and sub-Neptune planets at 1.5-2 R_{\oplus} (Marcy et al. 2014; Weiss & Marcy 2014; Lopez & Fortney 2014; Rogers 2015; Dressing & Charbonneau 2015). *Kepler* planet radii also display a bimodality in sub-Neptune-sized planets that matches the location of this divide (Fulton et al. 2017). K2-291 b is near the inner edge of the divide $(1.589^{+0.095}_{-0.072} R_{\oplus})$, which makes its composition particularly interesting.

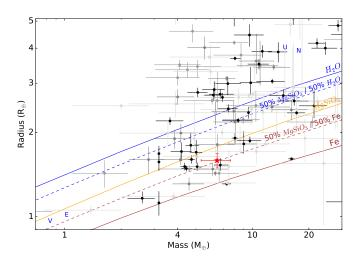


Figure 7. Mass-radius diagram for planets between the size of Earth and Neptune with greater than 2σ measurements (darker points for lower error). The lines show models of different compositions (Zeng et al. 2016), with solid lines indicating single composition planets and dashed lines for a 50/50 mixture. K2-291 b is shown as a red star along with 1σ uncertainties. K2-291 b is consistent with a predominantly rocky composition including an iron core.

As shown in the mass-radius diagram (Figure 7), the composition of K2-291 b is consistent with a silicate planet containing an iron core and lacking substantial volatiles (Zeng et al. 2016). We investigated its composition further using Equation 8 from Fortney et al.

(2007), which assumes a pure silicate and iron composition, to estimate the mass fraction of each. For our mean mass and radius, the mass fraction of silicates is 0.61 and the mass fraction of iron is 0.39, similar to the 0.35 iron core mass fraction of the Earth. For a high gravity case (1σ low radius, 1σ high mass), the mass fraction of silicates would be 0.39. For a low gravity case (1σ high radius, 1σ low mass), the mass fraction of silicates would be 0.94. In all cases, no volatiles are needed to explain the mass and radius of K2-291 b.

We also estimated the maximum envelope mass fraction of K2-291 b through a model grid from Lopez & Fortney (2014). This grid assumes a solar metallicity envelope with a minimum envelope mass fraction of 0.1%. We generated 100,000 random samples of the envelope fraction from our normal distributions on the mass, radius, age, and flux of K2-291 b. From this, we determined that the 3- σ upper limit on the envelope fraction is 0.3%.

Similarly, *Kepler* planets within 0.15 AU and smaller than 2 R_{\oplus} have an envelope fraction less than 1% (Wolfgang & Lopez 2015). Figure 8 shows the relationship between density and stellar insolation for planets smaller than 4 R_{\oplus} . K2-291 b exhibits a density similar to other small, close-in planets.

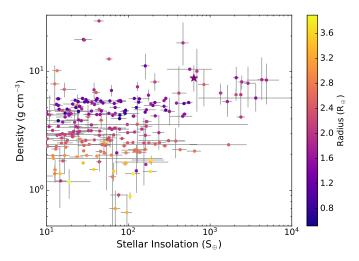


Figure 8. Density vs. stellar insolation for planets with radii smaller than 4 R_{\oplus} . Point color indicates the radius of the planet. K2-291 b (star) exhibits a density similar to other small, close-in planets.

5.2. Photoevaporation

K2-291 b's lack of a substantial volatile envelope could be explained by atmospheric loss. For lower mass planets experiencing a large amount of stellar insolation,

⁷ Available at http://www.github.com/LucaMalavolta/ PyORBIT/

13

photoevaporation (hydrodynamic escape) is the dominant atmospheric loss process. Photoevaporation occurs when high-energy photons from the host star ionize and heat the atmosphere causing it to expand and escape (Owen & Wu 2013).

K2-291 b is potentially the core of a sub-Neptune planet that underwent photoevaporation. We cannot, however, rule out a scenario where K2-291 b formed with a high density from its onset. In that case, perhaps K2-291 b formed after the gas disk had dissipated, or giant impacts by planetesimals stripped the envelope early in its formation. Although these two scenarios cannot yet be distinguished for an individual planet, population studies can be of use. Swain et al. (2018) finds two separate groups of small planets in radius-insolation-density space. One group is consistent with small solar system bodies and likely has an Earth-like formation, the other forms a bulk density continuum with sub-Neptunes and is likely composed of remnant cores produced by photoevaporation. Another large-scale approach is to look for a radius trend among close orbiting planets of different ages; a trend of smaller young planets compared to larger old planets would suggest photoevaporation. David et al. (2018) finds one such planet and Mann et al. (2017) finds seven close orbiting young planets. There is an emerging trend that these young planets are larger but more planets will need to be found to be statistically significant.

We examine here the possibility that K2-291 b formed by photevaporation. Due to the hydrodynamic escape of the envelope for close-in planets, the boundary between complete loss and retention of 1% of the envelope is at 0.1 AU for a 6 M_{\oplus} planet orbiting a solar mass star (Owen & Wu 2013). K2-291 b orbits within this boundary at a = 0.03261±0.00044 AU. For the mass (M_p = $6.49\pm1.16 M_{\oplus}$) and stellar insolation (S_{inc} = $633^{+59}_{-56} S_{\oplus}$) of K2-291 b specifically, all of its hydrogen and helium should have been lost between 100 Myr and 1 Gyr, depending on the original hydrogen-helium mass fraction and mass loss efficiency (Lopez & Fortney 2013). We determined an age from the HIRES spectra of $3.7^{+3.7}_{-2.5}$ Gyr, longer than this photevaporation timescale.

We ran additional models using the Lopez & Fortney (2014) model grid to calculate the radius K2-291 b would have with an additional hydrogen-helium envelope. Adding 0.1% H/He by mass would result in a planet radius of $R_p = 1.82 R_{\oplus}$. Similarly, an additional 1% or 10% would equal a radius of $R_p = 2.2 R_{\oplus}$ or R_p = 3.7 R_{\oplus} , respectively. Therefore, a small addition of between 1% and 10% H/He would increase the radius of K2-291 b enough to move the planet across the Fulton gap to the sub-Neptune side. Together, these analyses imply that K2-291 b may have formed as a sub-Neptune with a substantial volatile envelope and transitioned across the Fulton gap to a super-Earth planet through photevaporation.

6. CONCLUSION

In this paper, we described the discovery and characterization of K2-291 b. From our K2 analysis (Section 2), we discover K2-291 b, a super-Earth planet with a radius of $R_p = 1.589^{+0.095}_{-0.072} R_{\oplus}$. We collected followup AO images and spectra to characterize the stellar properties (Section 3). Our radial velocity analysis (Section 4) determined a planet mass of $M_p = 6.49 \pm 1.16$ M_{\oplus} .

We accounted for quasi-periodic radial velocity variations induced by the host star's moderate activity levels using GP regression (S. Blunt et al. in prep, Haywood et al. 2014). This improves the accuracy of our mass determination (e.g. Haywood et al. 2018). In our case, the GP framework also increases the precision of our mass determination over an uncorrelated-noise-only treatment. The increased precision likely results from favorable sampling of the rotational and active-region timescales (López-Morales et al. 2016), combined with the fact that the orbital period is very distinct from these activity timescales.

The density of K2-291 b ($\rho = 8.84^{+2.50}_{-2.03} \text{ g cm}^{-3}$) is consistent with a rock and iron composition. The high density of the planet, along with the high solar flux received by the planet (S_{inc} = $633^{+59}_{-56} S_{\oplus}$), indicate that if K2-291 b formed with a substantial envelope, it has been eroded away by photoevaporation.

Acknowledgements: This research has made use of the NASA Exoplanet Archive, which is operated by the California Institute of Technology, under contract with the National Aeronautics and Space Administration under the Exoplanet Exploration Program. A.W.H., I.J.M.C., and C.D.D. acknowledge support from the K2 Guest Observer Program. A.W.H. acknowledges support for our K2 team through a NASA Astrophysics Data Analysis Program grant and observing support from NASA at Keck Observatory. We would also like to thank the anonymous referee for providing constructive feedback on the manuscript. This work was performed in part under contract with the California Institute of Technology (Caltech)/Jet Propulsion Laboratory (JPL) funded by NASA through the Sagan Fellowship Program executed by the NASA Exoplanet Science Institute (R.D.H., C.D.D., A.V.). Some of this work has been carried out within the framework of the NCCR PlanetS, supported by the Swiss National Science Foundation. M.R.K is supported by the NSF Graduate Research Fellowhsip, grant No. DGE 1339067. A.C.C. acknowledges support from STFC consolidated grant number ST/M001296/1. D.W.L. acknowledges partial support from the Kepler mission under NASA Cooperative Agreement NNX13AB58A with the Smithsonian Astrophysical Observatory. X.D. is grateful to the Society in Science-Branco Weiss Fellowship for its financial support. C.A.W. acknowledges support by STFC grant ST/P000312/1. L.M. acknowledges the support by INAF/Frontiera through the "Progetti Premiali" funding scheme of the Italian Ministry of Education, University, and Research.

This material is based upon work supported by the National Aeronautics and Space Administration under grants No. NNX15AC90G and NNX17AB59G issued through the Exoplanets Research Program. The research leading to these results has received funding from the European Union Seventh Framework Programme (FP7/2007-2013) under grant Agreement No. 313014 (ETAEARTH). The HARPS-N project has been funded by the Prodex Program of the Swiss Space Office (SSO), the Harvard University Origins of Life Initiative (HUOLI), the Scottish Universities Physics Alliance (SUPA), the University of Geneva, the Smithsonian Astrophysical Observatory (SAO), and the Italian National Astrophysical Institute (INAF), the University of St Andrews, Queen's University Belfast, and the University of Edinburgh. This paper includes data collected by the *Kepler* mission. Funding for the *Kepler* mission is provided by the NASA Science Mission directorate. Some of the data presented in this paper were obtained from the

Mikulski Archive for Space Telescopes (MAST). STScI is operated by the Association of Universities for Research in Astronomy, Inc., under NASA contract NAS5–26555. Support for MAST for non–HST data is provided by the NASA Office of Space Science via grant NNX13AC07G and by other grants and contracts. This research has made use of NASA's Astrophysics Data System and the NASA Exoplanet Archive, which is operated by the California Institute of Technology, under contract with the National Aeronautics and Space Administration under the Exploration Program. This research has made use of the corner.py code by Dan Foreman-Mackey at github.com/dfm/corner.py. This publication received support from a grant from the John Templeton Foundation. The opinions expressed are those of the authors and do not necessarily reflect the views of the John Templeton Foundation.

The authors wish to recognize and acknowledge the very significant cultural role and reverence that the summit of Maunakea has always had within the indigenous Hawaiian community. We are most fortunate to have the opportunity to conduct observations from this mountain.

Facilities: Kepler/K2, Keck, TNG:HARPS-N

Software: batman (Kreidberg 2015), corner.py (Foreman-Mackey 2016), emcee (Foreman-Mackey et al. 2013), isoclassify (Huber et al. 2017), k2phot, scipy (Jones et al. 2001), PyORBIT (Malavolta et al. 2016, 2018), RadVel (Fulton et al. 2018), ReaMatch algorithm (Kolbl et al. 2015), SpecMatch-Syn (Petigura 2015), Spectroscopy Made Easy (SME) (Valenti & Piskunov 2012), TERRA algorithm (Petigura et al. 2018).

REFERENCES

- Aigrain, S., Parviainen, H., & Pope, B. J. S. 2016, MNRAS, 459, 2408
- Baranne, A., Queloz, D., Mayor, M., et al. 1996, A&AS, 119, 373
- Brewer, J. M., Fischer, D. A., Valenti, J. A., & Piskunov, N. 2016, ApJS, 225, 32
- Butler, R. P., Marcy, G. W., Williams, E., et al. 1996, PASP, 108, 500
- Choi, J., Dotter, A., Conroy, C., et al. 2016, ApJ, 823, 102
- Cosentino, R., Lovis, C., Pepe, F., et al. 2012, in Proc. SPIE, Vol. 8446, Ground-based and Airborne Instrumentation for Astronomy IV, 84461V
- Cosentino, R., Lovis, C., Pepe, F., et al. 2014, in Proc. SPIE, Vol. 9147, Ground-based and Airborne Instrumentation for Astronomy V, 91478C

- Crossfield, I. J. M., Ciardi, D. R., Petigura, E. A., et al. 2016, ApJS, 226, 7
- David, T. J., Mamajek, E. E., Vanderburg, A., et al. 2018, AJ, 156, 302

Dotter, A. 2016, ApJS, 222, 8

- Dressing, C. D., & Charbonneau, D. 2015, ApJ, 807, 45
- Dumusque, X., Udry, S., Lovis, C., Santos, N. C., & Monteiro, M. J. P. F. G. 2011, A&A, 525, A140
- Faria, J. P., Haywood, R. D., Brewer, B. J., et al. 2016, A&A, 588, A31
- Figueira, P., Faria, J. P., Adibekyan, V. Z., Oshagh, M., & Santos, N. C. 2016, Origins of Life and Evolution of the Biosphere, 46, 385
- Foreman-Mackey, D. 2016, The Journal of Open Source Software, 1, doi:10.21105/joss.00024

- Foreman-Mackey, D., Hogg, D. W., Lang, D., & Goodman, J. 2013, PASP, 125, 306
- Fortney, J. J., Marley, M. S., & Barnes, J. W. 2007, ApJ, 659, 1661
- Fulton, B. J., & Petigura, E. A. 2018, ArXiv e-prints, arXiv:1805.01453
- Fulton, B. J., Petigura, E. A., Blunt, S., & Sinukoff, E. 2018, PASP, 130, 044504
- Fulton, B. J., Petigura, E. A., Howard, A. W., et al. 2017, AJ, 154, 109
- Gaia Collaboration, Brown, A. G. A., Vallenari, A., et al. 2018, ArXiv e-prints, arXiv:1804.09365
- Green, G. M., Schlafly, E. F., Finkbeiner, D., et al. 2018, MNRAS, 478, 651
- Grunblatt, S. K., Howard, A. W., & Haywood, R. D. 2015, ApJ, 808, 127
- Hayward, T. L., Brandl, B., Pirger, B., et al. 2001, PASP, 113, 105
- Haywood, R. D., Collier Cameron, A., Queloz, D., et al. 2014, MNRAS, 443, 2517
- Haywood, R. D., Vanderburg, A., Mortier, A., et al. 2018, AJ, 155, 203
- Howard, A. W., Johnson, J. A., Marcy, G. W., et al. 2010, ApJ, 721, 1467
- Huber, D., Zinn, J., Bojsen-Hansen, M., et al. 2017, ApJ, 844, 102
- Isaacson, H., & Fischer, D. 2010, ApJ, 725, 875
- Jones, E., Oliphant, T., Peterson, P., et al. 2001, SciPy: Open source scientific tools for Python, , , [Online; accessed jtoday,]
- Kolbl, R., Marcy, G. W., Isaacson, H., & Howard, A. W. 2015, AJ, 149, 18
- Kreidberg, L. 2015, PASP, 127, 1161
- Lopez, E. D., & Fortney, J. J. 2013, ApJ, 776, 2
- —. 2014, ApJ, 792, 1
- López-Morales, M., Haywood, R. D., Coughlin, J. L., et al. 2016, AJ, 152, 204
- Malavolta, L., Nascimbeni, V., Piotto, G., et al. 2016, A&A, 588, A118
- Malavolta, L., Mayo, A. W., Louden, T., et al. 2018, AJ, 155, 107
- Mann, A. W., Gaidos, E., Vanderburg, A., et al. 2017, AJ, 153.64 Marcy, G. W., Isaacson, H., Howard, A. W., et al. 2014, ApJS, 210, 20 Mayor, M., Pepe, F., Queloz, D., et al. 2003, The Messenger, 114, 20 Owen, J. E., & Wu, Y. 2013, ApJ, 775, 105 Pepe, F., Mayor, M., Rupprecht, G., et al. 2002, The Messenger, 110, 9 Petigura, E. A. 2015, ArXiv e-prints, arXiv:1510.03902 Petigura, E. A., Schlieder, J. E., Crossfield, I. J. M., et al. 2015, ApJ, 811, 102 Petigura, E. A., Crossfield, I. J. M., Isaacson, H., et al. 2018, AJ, 155, 21 Rajpaul, V., Aigrain, S., Osborne, M. A., Reece, S., & Roberts, S. 2015, MNRAS, 452, 2269 Rogers, L. A. 2015, ApJ, 801, 41 Schlafly, E. F., Green, G. M., Lang, D., et al. 2018, ApJS, 234, 39 Schrijver, C. J., & Zwaan, C. 2000, Solar and Stellar Magnetic Activity Skrutskie, M. F., Cutri, R. M., Stiening, R., et al. 2006, AJ, 131, 1163 Swain, M., Estrela, R., Sotin, C., Roudier, G., & Zellem, R. 2018, arXiv e-prints, arXiv:1811.07919 Valenti, J. A., & Piskunov, N. 2012, SME: Spectroscopy Made Easy, Astrophysics Source Code Library, , , ascl:1202.013 Vaníček, P. 1971, Ap&SS, 12, 10 Vogt, S. S., Allen, S. L., Bigelow, B. C., et al. 1994, in Proc. SPIE, Vol. 2198, Instrumentation in Astronomy VIII, ed. D. L. Crawford & E. R. Craine, 362 Weiss, L. M., & Marcy, G. W. 2014, ApJL, 783, L6 Wizinowich, P., Acton, D. S., Shelton, C., et al. 2000, PASP, 112, 315 Wolfgang, A., & Lopez, E. 2015, ApJ, 806, 183 Zeng, L., Sasselov, D. D., & Jacobsen, S. B. 2016, ApJ, 819, 127