## Angle-differential elastic electron scattering off $C_{60}$ : A simple semi-empirical theory versus experiment

M. Ya. Amusia<sup>1,2</sup>, L. V. Chernysheva<sup>2</sup>, and V. K. Dolmatov<sup>3</sup>

<sup>1</sup>Racah Institute of Physics, Hebrew University, 91904 Jerusalem, Israel

<sup>2</sup>A. F. Ioffe Physical-Technical Institute, 194021 St. Petersburg, Russia and

<sup>3</sup>Department of Physics and Earth Science, University of North Alabama, Florence, AL 35632, USA

We prove in the present paper that a simple modeling of a complicated highly polarizable  $C_{60}$  target by a rectangular (in a radial coordinate) square well potential in combination with the static polarization potential provides a viable approximation for a low-energy elastic electron scattering off this target. The proof is based on the results of the comparison of the calculated angle-differential elastic electron scattering cross section off  $C_{60}$  versus corresponding experimental data.

PACS numbers:

Low-energy elastic electron scattering off a  $C_{60}$ fullerene or  $A@C_{60}$  endohedral fullerene has been in the focus of theorists for some time now, see, e.g., [1–8] and references therein. Whereas works [1, 2] addressed the problem from the first ab initio principles, a part of the work [2] as well as works [4–6, 8] used a semi-empirical approach where the  $C_{60}$  cage was modeled by a rectangular (in a radial coordinate) square well potential,  $U_C(r)$ , of certain inner radius,  $r_0$ , thickness,  $\Delta$ , and depth,  $U_0$ , to address a low-energy elastic  $e^- + C_{60}$  scattering [2, 4–6] or  $e^- + A@C_{60}$  scattering [6, 8]:

$$U_{\rm C}(r) = \begin{cases} -U_0, & \text{if } r_0 \le r \le r_0 + \Delta \\ 0 & \text{otherwise.} \end{cases}$$
(1)

Works [2, 4, 5] suffered a serious drawback because of not accounting for polarization of a highly polarizable  $C_{60}$  cage by a scattering electron; the dipole static polarizability,  $\alpha_{\rm C}$ , of  $C_{60}$  is approximately 850 *a.u.* [9] (*a.u.* stands for "atomic units" which is the system of units used throughout the present paper unless stated otherwise). Further corrections to the model, made in works [6, 8], improved the approximation considerably by introducing a new model potential,  $U_{C\alpha}(r)$ , of a polarizable  $C_{60}$  as the sum of the  $U_C(r)$  potential and the static polarization potential  $V_{\alpha}(r)$ :

$$U_{\mathrm{C}\alpha}(r) = U_{\mathrm{C}}(r) + V_{\alpha}(r), \qquad (2)$$

$$V_{\alpha}(r) = -\frac{\alpha_{\rm C}}{2(r^2 + b^2)^2}.$$
(3)

Here, b is a cut-off parameter of the order of the size of the target (C<sub>60</sub>, in our case) to prevent divergence of the potential at  $r \to 0$ . In the present paper, the b parameter is put to  $b \approx 8$  which is approximately the size of C<sub>60</sub>.

The polarization potential  $V_{\alpha}(r)$  originates from physics of atom, where it was introduced in studies of a concrete negative ion O<sup>-</sup> with  $\alpha_{\rm C}$  treated as an adjustable parameter in [10] yet in 1943. This potential was developed by introducing energy dependence of  $\alpha_{\rm C}$ , but has remained a phenomenological one [11]. A new approach, based on a many-body diagrammatic technique suitable for atoms, leads to good results without any adjustable parameters (see [12] and references therein).

Although quite accurate, the *ab initio* approach is difficult to apply to such a tremendously complex objects as fullerenes or endohedrals. This justifies using an approach that is much less accurate but at the same time much simpler [6]. However, in the absence of the comparison with corresponding experimental data for elastic  $e^- + C_{60}$  or  $e^- + A@C_{60}$  scattering it has remained unclear how viable are the approximations above, Eqs. (1)-(3), in the application to the scattering process in question. Whereas we are not aware of the existence of experimental data for the integral, i.e. total elastic scattering cross section,  $\sigma_{tot}$ , we have become aware of a long-time existing experimental data [14] for the angle-differential elastic scattering cross section,  $\frac{d\sigma}{d\Omega}$ , in the energy region up to about 12 eV of the electron impact energy. It is the aim of the present paper to demonstrate the viability of the simple phenomenological model, Eqs. (1)-(3). To meet the goal, we calculate in the present work  $\frac{d\sigma}{d\Omega}$ for  $e^- + C_{60}$  scattering, obtained with the utilization of Eqs. (2) and (3), and compare the thus obtained result with experiment [14] for a number of scattering angles  $\theta~=~30,70,80$  and  $90^{\rm o}.$  We demonstrate a reasonably good agreement between measured and calculated data.

The angle-differential scattering cross section is calculated using the well-known formula, see, e.g., [15]:

$$\frac{d\sigma}{d\Omega} = \frac{1}{k^2} \sum_{\ell,\ell'=0}^{\infty} (2\ell+1)(2\ell'+1)\sin\delta_{\ell}\sin\delta_{\ell'} \\
\times \cos(\delta_{\ell}-\delta_{\ell'})P_{\ell}(\cos\theta)P_{\ell'}(\cos\theta).$$
(4)

Here, and everywhere else in the paper, k is the electron momentum,  $\theta$  and  $\Omega$  are the scattering angle and solid angle, respectively,  $\delta_{\ell}$ s are scattering phase shifts and  $P_{\ell}(\cos \theta)$  is the Legendre polynomial of the  $\ell$ th order.

The total electron elastic-scattering cross section,  $\sigma_{\text{tot}}(\epsilon)$ , is calculated in accordance with the standard formula for electron scattering by a central-potential field:

$$\sigma_{\rm tot}(k) = \frac{4\pi}{k^2} \sum_{\ell=0}^{\infty} (2\ell+1) \sin^2 \delta_{\ell}(k).$$
 (5)

70°

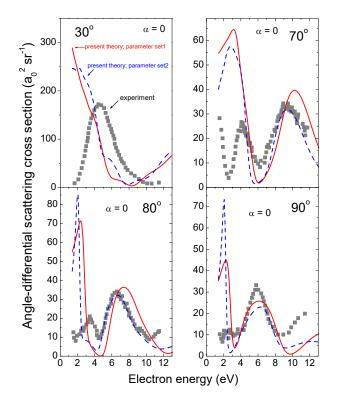


FIG. 1: (Color online)  $e^- + C_{60} \frac{d\sigma}{d\Omega}$  (in units  $a_0^2 s r^{-1}$ ,  $a_0$  being the first Bohr radius) at  $\theta = 30$ , 70, 80 and 90°. Solid and dashed lines, results of the present calculation obtained without account for polarizability of  $C_{60}$  with the use of, respectively, the set1 and set2 for  $r_0$ ,  $\Delta$  and  $U_0$ . Solid squares, experiment [14]. Note, the experimental points are copied from [1] "as is" in order to not distort the comparison of theory [1] with experiment in other parts of the present paper.

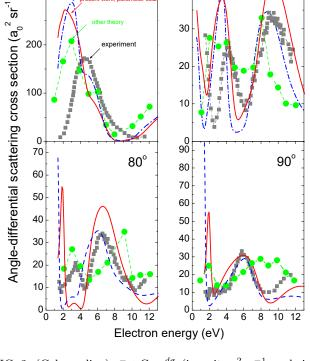
The radial parts,  $R_{\epsilon\ell}(r)$ , of the wave functions of scattering states with the definite energy  $\epsilon = k^2/2$ ,  $\Psi_{\epsilon,\ell,m_\ell}(r) = (R_{\epsilon\ell}(r)/r)Y_{\ell,m_\ell}(\theta,\phi)$ , are obtained by solving the corresponding radial Schrödinger equation:

$$-\frac{1}{2}\frac{d^2 R_{\epsilon\ell}}{dr^2} + \left[\frac{\ell(\ell+1)}{2r^2} + U_{C\alpha}(r)\right] R_{\epsilon\ell}(r) = E_{\epsilon\ell} R_{\epsilon\ell}(r).$$
(6)

Once  $R_{\ell\ell}(r)$  are determined, the needed electron elasticscattering phase shifts,  $\delta_{\ell}(k)$ , are found by referring to  $R_{k\ell}(r)$  at  $r \gg 1$ :

$$R_{k\ell}(r) \to \sqrt{\frac{2}{\pi}} \sin\left(kr - \frac{\pi\ell}{2} + \delta_{\ell}(k)\right).$$
 (7)

The determination of the scattering phase  $\delta_{\ell}(k)$  from a numerically derived wave function  $R_{k\ell}(r)$  requires a special programm, presented in [13]. In the calculations, we use two different sets of the adjustable parameters  $r_0$ ,  $\Delta$ and  $U_0$  for the  $U_{\rm C}$  cage potential, Eq. (1). One of the two sets of the parameters, referred to as the "set1", is  $r_0^{(1)} = 5.8$ ,  $\Delta^{(1)} = 1.9$ ,  $U_0^{(1)} = 0.302$  a.u., as in, e.g., Refs. [17] and references therein, the other one, referred



40

30°

300

FIG. 2: (Color online)  $e^- + C_{60} \frac{d\sigma}{d\Omega}$  (in units  $a_0^2 s r^{-1}$ ,  $a_0$  being the first Bohr radius) at  $\theta = 30$ , 70, 80 and 90°. Solid and dashed lines, results of the present calculation obtained with account for polarization potential of C<sub>60</sub> with the use of, respectively, the set1 and set2 for  $r_0$ ,  $\Delta$  and  $U_0$ . Solid squares, experiment [14]. Solid circles, results of the *ab initio* theory [1]. As in Fig. 1, both the experimental points (solid squares) and results of the *ab initio* theory [1] (solid circles) have been copied from [1] "as is" in order to not distort the comparison of theory [1] with experiment in any way.

to as the "set2", is  $r_0^{(2)} = 5.26$ ,  $\Delta^{(2)} = 2.91$ ,  $U_0^{(2)} = 0.260$ a.u., as in, e.g., Refs. [2, 8] and references therein. The use of two sets of parameters permits to test the sensitivity of the results to parameters variation. The utilization of the energy independent  $U_{C\alpha}(r)$ , as well as the omission of electron exchange potential, simplifies the calculations drastically. Contrary to the *ab initio* many-body approach [16], potential  $U_{C\alpha}(r)$  permits easily calculate scattering phases  $\delta_{\ell}$  almost irrespectively to the value of l. So, we performed a trial calculation that showed that 32 partial electronic waves with the orbital momentum  $\ell$  up to  $\ell = 31$  is the enough number of terms to be accounted in the calculation of  $\frac{d\sigma}{d\Omega}$  in order to ensure the convergence of the sum in Eqs. (4) and (5).

Corresponding calculated data for  $\frac{d\sigma}{d\Omega}$ , obtained without account for the  $V_{\alpha}$  polarization potential potential, Eq. )3), i.e., with the use of  $U_{\rm C}(r)$  determined by Eq. (1) alone, are depicted in Fig. 1, whereas those obtained with the account for the  $V_{\alpha}$  potential, i.e., with the use of  $U_{\rm C\alpha}(r)$ , Eq. (2), are depicted in Fig. 2. One can see, that the account for C<sub>60</sub> polarization potential, Fig. 2, corrects  $\frac{d\sigma}{d\Omega}$  considerably, especially at  $\theta = 30$  and 70°,

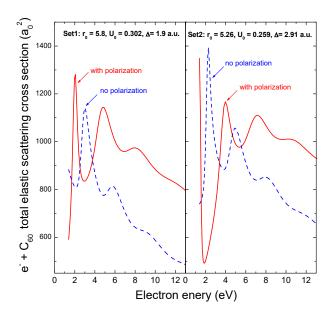


FIG. 3: (Color online)  $e^- + C_{60}$  total elastic scattering cross section (in units  $a_0^2$ ,  $a_0$  being the first Bohr radius) calculated with and without account for polarizability of  $C_{60}$ . Solid line (dashed line) - results obtained with the use of the parameterset1 (parameter-set2) in the calculation, respectively.

making the agreement between the present theory and experiment be quite reasonable. This agreement, the authors dare to state, is, in the whole, even somewhat better than that between the *ab initio* theory [1] and experiment. As for the comparison of results, obtained with the use of the parameter-set1 and parameter-set2 for  $r_0$ ,  $U_0$ , and  $\Delta$ ), it is difficult to give an unambiguous preference to the one over the other.

To let the reader get a better insight into differences be-

- F. A. Gianturco, R. R. Lucchese, and N. Sanna, Computed Elastic Cross Sections And Angular Distributions Of Low-Energy Electron Scattering From Gas Phase C<sub>60</sub> Fullerene, J. Phys. B **32**, 2182 (1999).
- [2] C. Winstead and V. McKoy, Elastic electron scattering by fullerene, C<sub>60</sub>, Phys. Rev. A **73**, 012711 (2006).
- [3] Z. Felfli and A.Z. Msezane, Simple method for determining binding energies of fullerene negative ions, Eur. Phys. J. D 72, 78 (2018).
- [4] V. K. Dolmatov, M. B. Cooper, and M. E. Hunter, Electron elastic scattering off endohedral fullerenes A@C60: the initial insight, J. Phys. B 47, 115002 (2014).
- [5] V. K. Dolmatov, C. Bayens, M. B.Cooper, and M. E. Hunter, Electron elastic scattering and low-frequency bremsstrahlung on A@C<sub>60</sub>: A model static-exchange approximation, Phys. Rev. A **91**, 062703 (2015).
- [6] M. Ya. Amusia and L. V. Chernysheva, On the behavior of scattering phases in collisions of electrons with multiatomic objects, JETP Lett. 101, 503 (2015).
- [7] M. Ya. Amusia and L. V. Chernysheva, The role of fullerene shell upon stuffed atom polarization potential,

3

tween a static ("frozen",  $\alpha = 0$ ) and polarizable ( $\alpha \neq 0$ ) C<sub>60</sub> fullerene cage, in Fig. 3 depicted are the  $e^- + C_{60}$ elastic total scattering cross sections calculated with and without account for polarizability of C<sub>60</sub> in the approximations described above. One can see that the effect of C<sub>60</sub> polarization potential acting upon the elastically scattered electron alters the cross section considerably.

The usual estimation of the required upper value of the partial wave taken into account is  $l_{\max} \simeq kr_0$ . In the considered case,  $l_{\max} \simeq 6$  even for the highest considered incoming electron energy. This is well below the upper l value 32, included in our calculations. This estimation is valid for all short-range potentials, namely those that decrease faster than  $1/r^2$  with distance r growth. Note, however, that the  $d\sigma/d\Omega$  requires more phases than the total cross-section  $\sigma$ , since the smallest phase  $\delta_{l_{max}}$  that is taken into account contributes to  $d\sigma/d\Omega$  a term  $\sin \delta_{l_{max}}$ , while to  $\sigma$  the contribution of this same phase is much smaller, since it is  $(\sin \delta_{l_{max}})^2 \ll \sin \delta_{l_{max}}$  for  $\delta_{l_{max}} \ll 1$ .

In conclusion, the provided in the present paper results prove the applicability of the  $U_{C\alpha}$  potential (2) to tackling problems of electron scattering off a highly polarizable  $C_{60}$  fullerene. Note that, obviously, by a fine-tuning of the parameters  $r_0$ ,  $U_0$  and  $\Delta$ , as well the polarization parameters  $\alpha$  and b, one can achieve a yet better agreement between theory and experiment than the present one. One would have been too naive to have expected more from the utilized simple modeling of  $C_{60}$ , and yet its surprising viability is obvious, at least in the aim of getting the initial insight into the polarization potential effects in electron scattering of  $C_{60}$ .

## References

JETP Lett. 103, 286 (2016)

- [8] V. K. Dolmatov, M. Ya. Amusia, and L. V. Chernysheva, Effects of target polarization in electron elastic scattering off endohedral A@C<sub>60</sub>, Phys. Rev. A **95**, 012709 (2017).
- [9] M. Ya. Amusia and A. S. Baltenkov, On the possibility of considering the fullerene shell  $C_{60}$  as a conducting sphere, Phys. Lett. A **360**, 294 (2006).
- [10] D. R. Bates and H. S. Massey, Trans. R. Soc. A 239, 269 (1943).
- [11] G. F. Drukarev, Collisions of Electrons with Atoms and Molecules, Physics of Atoms and Molecules (Springer, New York, 1987)
- [12] M. Ya. Amusia, L. V. Chernysheva, and V. G. Yarzhemsky, Handbook of theoretical Atomic Physics, Data for photon absorption, electron scattering, and vacancies decay (Springer, Berlin, 2012) pp. 812.
- [13] M. Ya. Amusia and L. V. Chernysheva Computation of Atomic Processes: A Handbook for the ATOM Programs(Institute of Physics, Bristol, UK, 1997).
- [14] H. Tanaka, L. Boesten, K. Onda, and O. Ohashi, Crossed-beam experiment for the scattering of low-

energy electron from gas phase  $\mathrm{C}_{60},\,\mathrm{J}.$  Phys. Soc. Japan $\mathbf{63},\,485$  (1994).

- [15] L. D. Landau and E. M. Lifshitz, Quantum mechanics, 3rd Edition, Non-Relativistic Theory (Butterworth-Heinemann, 1981)
- [16] M. Ya. Amusia and N. A. Cherepkov, Slow Electron-

Atom Elastic Scattering, Case Studies in Atomic Physics (North-Holland Publishing Company, 1975), **5**, 47.

[17] J. P. Connerade, V. K. Dolmatov, and S. T. Manson, A unique situation for an endohedral metallofullerene, J. Phys. B **32**, L395 (1999).