(will be inserted by the editor)

Krylov projection methods for linear Hamiltonian systems

Elena Celledoni · Lu Li

Received: date / Accepted: date

Abstract We study geometric properties of Krylov projection methods for large and sparse linear Hamiltonian systems. We consider in particular energy-preservation. We discuss the connection to structure preserving model reduction. We illustrate the performance of the methods by applying them to Hamiltonian PDEs.

Keywords Hamiltonian · Energy-preserving · Krylov · Model reduction

1 Introduction

Large and sparse linear Hamiltonian systems arise in many fields of science and engineering, examples are models in network dynamics [1] and the semi-discretization of Hamiltonian partial differential equations (PDEs), like the wave equation [2,3] and Maxwell's equations [4,5]. In the context of Hamiltonian PDEs, the energy conservation law often plays a crucial role in the proof of existence and uniqueness of solutions [6]. Energy-preservation under numerical discretization can be advantageous as it testifies correct qualitative behaviour of the numerical solution, and it is also useful to prove convergence of numerical schemes [7]. There is an extensive literature on energy-preserving methods for ordinary differential equations (ODEs) [8,9,10,11], but these methods need to be implemented efficiently to be competitive for large and sparse systems arising in numerical PDEs. Krylov projection methods are attractive for discrete

Elena Celledoni

Department of Mathematical Sciences, NTNU, 7491 Trondheim, Norway

Tel.: +47 73593541

E-mail: elena.celledoni@ntnu.no

Lu Li

Department of Mathematical Sciences, NTNU, 7491 Trondheim, Norway

 $Tel.: +47 73591650 \\ E-mail: lu.li@ntnu.no$

PDE problems because they are iterative, accurate and they allow for restart and preconditioning strategies. But their structure preserving properties are not completely understood and should be further studied.

It is well known that integration methods cannot be simultaneously symplectic and energy-preserving on general Hamiltonian systems [12]. However, the situation changes when we restrict to linear systems. An example is the midpoint rule which is symplectic and is also energy-preserving on linear problems because it coincides with the AVF method [13]. The midpoint method is implicit and requires the solution of one linear system of algebraic equations at each time step. The structure preserving properties are then retained only to the precision of the linear iterative solver. In this paper, we investigate preservation of geometric properties in Krylov projection methods. These are attractive methods for the solution of large systems arising in PDEs [14], but because of the Krylov projection, symplecticity is only preserved to the accuracy of the method. On the other hand, we show that some of these methods can be energy-preserving to a higher level of precision, and can preserve several first integrals simultaneously. We finally discuss the connections to structurepreserving model reduction and variational principles. Previous work in the context of structure preserving Krylov projection methods can be found in [15,16] and for Hamiltonian eigenvalue problems for example in [17].

The structure of this paper is as follows. We discuss symplecticity in section 2. Section 3 is devoted to the preservation of first integrals. Section 4 is devoted to projection methods based on block J-orthogonal bases and their connection to structure preserving model reduction. In Section 5, the geometric properties of the considered methods are illustrated by numerical examples.

2 Krylov projection and symplecticity

Consider a linear Hamiltonian initial value problem of the form

$$\dot{y} = JH y, \quad y(0) = y_0, \qquad \qquad J = J_m = \begin{bmatrix} 0 & I_m \\ -I_m & 0 \end{bmatrix}, \qquad (1)$$

where $y(t) \in \mathbb{R}^{2m}$, $H \in \mathbb{R}^{2m \times 2m}$ is symmetric, $y_0 \in \mathbb{R}^{2m}$, and I_m is the $m \times m$ identity matrix. In what follows we denote by A the product A = JH. The skew-symmetric matrix J defines a symplectic inner product on \mathbb{R}^{2m} , $\omega(x,y) := x^T J y$. The vector field of equation (1) is a Hamiltonian vector field. The flow of a Hamiltonian vector field is a symplectic map. This means that $\varphi_t : \mathbb{R}^{2m} \to \mathbb{R}^{2m}$, $y_0 \mapsto y(t)$, is such that $\Psi_{y_0}(t) = \frac{\partial \varphi_t(y_0)}{\partial y_0}$ satisfies

$$\Psi_{y_0}(t)^T J \Psi_{y_0}(t) = J. (2)$$

In other words, $\Psi_{y_0}(t)$ is an element of the symplectic group $\mathrm{Sp}(2m)$, and $y(t)=\Psi_{y_0}(t)y_0$. Crucially, any element of $U\in\mathrm{Sp}(2m)$ is such that the change of variables x=Uy sends Hamiltonian systems to Hamiltonian systems. Denote by $\mathcal{H}(y)=\frac{1}{2}y^TJ^{-1}Ay$ the energy function. Another fundamental property of

the system (1) is that \mathcal{H} is constant along solution trajectories, i.e., $\frac{d \mathcal{H}(y(t))}{dt} = 0$. An approximation method for (1) is said to be energy-preserving if \mathcal{H} is constant along the numerical solution, and symplectic if the numerical flow $\phi_h: \mathbb{R}^{2m} \to \mathbb{R}^{2m}, \ y_0 \mapsto \tilde{y}$ with $\tilde{y} \approx y(h)$, is such that $\frac{\partial \phi_h(y_0)}{\partial y_0}^T J \frac{\partial \phi_h(y_0)}{\partial y_0} = J$. The idea of Krylov projection methods is to build numerical approxima-

The idea of Krylov projection methods is to build numerical approximations for (1) in the Krylov subspace:

$$\mathcal{K}_r(A, y_0) := \text{span}\{y_0, Ay_0, \cdots, A^{r-1}y_0\},\$$

which is a subspace of \mathbf{R}^{2m} of dimension r << 2m. Let us consider even dimension r = 2n. A basis of $\mathcal{K}_{2n}(A, y_0)$ is constructed. The most well known Krylov projection method is the one based on the Arnoldi algorithm [18] generating an orthonormal basis for $\mathcal{K}_{2n}(A, y_0)$. The method gives rise to a $2m \times 2n$ matrix V_{2n} with orthonormal columns, and to an upper Hessenberg $2n \times 2n$ matrix H_{2n} such that $I_{2n} = V_{2n}^T V_{2n}$, and $H_{2n} = V_{2n}^T A V_{2n}$. The approximation of y(t) is

$$y_A := V_{2n}z(t)$$
, where $\dot{z} = H_{2n}z$, $z(0) = z_0 = V_{2n}^T y_0$. (3)

We will denote this method by Arnoldi projection method (APM). Consider J_{2n} and the symplectic inner product in \mathbb{R}^{2n} , $\bar{\omega}(\bar{x},\bar{y})=\bar{x}^TJ_{2n}\bar{y}$. If n< m, unless we make further assumptions on H, the projected system (3) is not a Hamiltonian system in \mathbb{R}^{2n} , this can be seen because $J_{2n}^{-1}H_{2n}=J_{2n}^{-1}V_{2n}^TJHV_{2n}$ is in general not symmetric.

Instead of using an orthonormal basis, one can construct a J-orthogonal basis for $\mathcal{K}_{2n}(A, y_0)$ using the symplectic Lanczos algorithm [19]. The matrix S_{2n} whose columns are the vectors of this J-orthogonal basis satisfies

$$S_{2n}^T J S_{2n} = J_{2n}.$$

We will denote the corresponding Krylov projection method by Symplectic Lanczos projection method (SLPM). The projected system for SLPM is analog to (3), with V_{2n} replaced by S_{2n} , H_{2n} by $J_{2n}S_{2n}^THS_{2n}$ and an appropriate z_0 (see Section 3.3). This projected system is a Hamiltonian system. But for n < m, the approximation $y_S(t) := S_{2n}z(t)$ is not symplectic. In fact, y_S is the solution of the system

$$\dot{y}_S = (S_{2n}J_{2n}S_{2n}^T)Hy_S, \quad y_S(0) = y_0, \tag{4}$$

which is a Poisson system with Poisson structure given by the skew-symmetric matrix $(S_{2n}J_{2n}S_{2n}^T)$ which depends on the initial condition¹. For $n=m, S_{2m} \in \operatorname{Sp}(2m)$, $J_{2m}=J$, and $y_S=y$. However, the case n < m is the most relevant for the use of the method in practice. In spite of not preserving ω , SLPM clearly shares important structural properties with the exact solution of (1) and is energy-preserving, see Section 3.3.

¹ A Poisson system in \mathbb{R}^d is a system of the type $\dot{y} = \Omega \nabla \mathcal{H}(y)$, where Ω is skew-symmetric, not necessarily invertible and can depend on y. In our case, Ω depends on y_0 .

The symplectic Lanczos algorithm is not the only way to obtain a *J*-orthogonal basis of the Krylov subspace. We will consider block *J*-orthogonal bases in Section 4 and show that they can be viewed as techniques of structure preserving model reduction, in the spirit of [20]. We propose one Krylov algorithm based on these ideas.

3 Preservation of first integrals and energy

We first present a result about the first integrals for a general linear Hamiltonian system.

Proposition 1 For A = JH where J is skew symmetric and invertible, and H is symmetric and invertible, the system $\dot{y} = Ay$, $y(0) = y_0$ has m independent first integrals in involution, $\mathcal{H}_k(y) = \frac{1}{2} \langle y, A^{2k} y \rangle_H$ for k = 0, 1, ..., m-1. The Hamiltonian of the system is $\mathcal{H} = \mathcal{H}_0$.

Proof We have

$$\frac{d}{dt}\mathcal{H}_k(y) = \frac{1}{2} \left[\dot{y}^T H (JH)^{2k} y + y^T H (JH)^{2k} \dot{y} \right]
= \frac{1}{2} \left[-y^T H J H (JH)^{2k} y + y^T H (JH)^{2k} J H y \right]
= \frac{1}{2} \left[-y^T H (JH)^{2k+1} y + y^T H (JH)^{2k+1} y \right] = 0,$$

so \mathcal{H}_k , $k = 0, \dots, m-1$ are preserved along solutions of $\dot{y} = Ay$, $y(0) = y_0$. The integrals are in involution because their Poisson bracket is zero,

$$\{\mathcal{H}_k, \mathcal{H}_p\} = (\nabla \mathcal{H}_k)^T J \nabla \mathcal{H}_p = y^T ((JH)^{2k})^T H J H (JH)^{2p} y$$

= $y^T H (JH)^{2(k+p)+1} y = 0$,

where we have used the skew-symmetry of $H(JH)^{2(k+p)+1}$. The integrals are functionally independent because, when J and H are invertible, $J^{-1}\nabla\mathcal{H}_k=2J^{-1}A^{2k}y$ for $k=0,\ldots,m-1$ are linearly independent vectors²

In what follows, we will discuss the preservation of the first integrals of Proposition 1 when applying Krylov projection methods.

3.1 Preservation of first integrals for the APM

It can be observed from numerical simulations that the APM fails in general to preserve energy when applied to Hamiltonian systems, Figure 1a, Section 5, but structure-preserving properties can be ensured for such method via a simple change of inner product. Assume that H is symmetric and positive definite

 $^{^2}$ Note that the invertibility of J and H is needed only to prove that the integrals are functionally independent in this proof.

so that $\langle \cdot, \cdot \rangle_H := \langle \cdot, H \cdot \rangle$ defines an inner product. We modify the Arnoldi algorithm by replacing the usual inner product $\langle \cdot, \cdot \rangle$ by $\langle \cdot, \cdot \rangle_H$. We then show that the numerical solution given by this method preserves to machine accuracy certain first integrals. The modified Arnoldi algorithm (see Algorithm 1a) generates a H-orthonormal basis, which is stored in the $2m \times n$ matrix V_n , satisfying $V_n^T H V_n = I_n$. This algorithm generates an upper Hessenberg matrix H_n such that

$$AV_n = V_n H_n + w_{n+1} e_n^T, \quad w_{n+1} = h_{n+1,n} v_{n+1},$$

$$V_n^T H V_n = I_n, \quad V_n^T H w_{n+1} = 0.$$

In what follows, we consider the Krylov projection method

$$y_H := V_n z$$
, where z satisfies $\dot{z} = H_n z$, $z(0) = V_n^T H y_0$.

Proposition 2 The numerical approximation y_H for the solution y of (1) preserves the following first integrals:

$$\mathcal{H}_{k}(y_{H}) = \frac{1}{2} y_{H}^{T} H V_{n}(H_{n})^{2k} V_{n}^{T} H y_{H}$$
 (5)

for all k = 0, 1, ..., r, where $r = [\frac{n}{2}] - 1$.

Proof We observe that $H_n = V_n{}^T H J H V_n$ is skew-symmetric. So the ODE system for z has first integrals: $\mathcal{I}_k(z) = \frac{1}{2} z^T (H_n)^{2k} z$, for all $k = 0, 1, \ldots, r$ with r = n/2 - 1 if n is even and r = (n-1)/2 - 1 if n is odd. Therefore $\mathcal{H}_k(y_H) = \frac{1}{2} y_H^T H V_n(H_n)^{2k} V_n^T H y_H = \frac{1}{2} z^T (H_n)^{2k} z$ are preserved.

Remark 1 If n is even, the above Krylov projection method induces a projected problem which is conjugate to a Hamiltonian system, i.e., it can be written in the form (1) via change of variables. Since H_n is skew-symmetric, H_n can be factorized as $H_n = U_n J_n D_n U_n^{-1}$ where D_n is diagonal. Then, H_n can be transformed to a Hamiltonian matrix by a similarity transformation using U_n .

3.2 Hamiltonian system with JA = AJ

We now consider J given by (1). Assume that A and J commute, then A is skew-symmetric, and the Hamiltonian system (1) has two Hamiltonian structures, one associated to A with Hamiltonian $\frac{1}{2}y^Ty$, the other to J with Hamiltonian $\frac{1}{2}y^THy$. The APM with Euclidean inner product $\langle \cdot, \cdot \rangle$ preserves modified first integrals. To proceed, we first give without proof the following result.

Proposition 3 Suppose A is a Hamiltonian matrix. Then J and A commute if and only if the matrix A is skew-symmetric.

The first integrals of the system (1) are given by the following proposition.

Proposition 4 If JA = AJ, the Hamiltonian system (1) has m independent first integrals in involution, $\mathcal{H}_k(y) = \frac{1}{2}y^T A^{2k}y$ for k = 0, 1, ..., m-1, and in involution with the Hamiltonian $\mathcal{H}(y) = \frac{1}{2}y^T Hy$.

Proof From Proposition 3 we know that A is skew-symmetric. Then Proposition 1 holds with J replaced by A, and H replaced by the identity matrix. The integrals are in involution with the Hamiltonian $\mathcal{H}(y) = \frac{1}{2}y^T H y$ in fact using the commutativity of A and J

$$\{\mathcal{H}_k, \mathcal{H}\} = y^T A^{2k} J A y = y^T A^k (J A) A^k y = 0, \quad k = 0, \dots, m-1.$$

Remark 2 By a direct application of Proposition 2, the APM to the Hamiltonian system (1), under the assumption JA = AJ, gives a numerical approximation $y_A := V_n z$ which preserves the following modified first integrals

$$\tilde{\mathcal{H}}_k(y_A) := \frac{1}{2} y_A^T V_n(H_n)^{2k} V_n^T y_A, \quad k = 0, 1, \dots, n.$$

We next prove that the Hamiltonian of (1) is bounded by y_A under the assumption that J and A commute.

Proposition 5 Assume the APM is applied to (1). Under the assumption JA = AJ, the energy $\mathcal{H}(y) = \frac{1}{2}y^TJ^{-1}Ay$, is bounded along the numerical solution.

Proof This result follows directly from Remark 2 with k = 0, i.e.,

$$\frac{1}{2} y_A{}^T J^{-1} A y_A \le \frac{1}{2} y_A{}^T y_A \|J^{-1} A\|_2 = \frac{1}{2} y_0{}^T y_0 \|J^{-1} A\|_2.$$

Proposition 5 explains the good behaviour of the APM in [21].

3.3 Symplectic Lanczos projection method

We now introduce the symplectic Lanczos projection method (SLPM). For this method the projected system (3) is a Hamiltonian system. We prove that the SLPM preserves the energy of the original system.

Given $A \in \mathbb{R}^{2m,2m}$ and the starting vector $y_0 \in \mathbb{R}^{2m}$, the symplectic Lanczos method generates a sequence of matrices

$$S_{2n} = [v_1, ..., v_n, w_1, ...w_n]$$
 satisfying $AS_{2n} = S_{2n}H_{2n} + r_{n+1}e_{2n}^T$, (6)

where H_{2n} is a tridiagonal Hamiltonian matrix, and $r_{n+1} = \zeta_{n+1}v_{n+1}$ is J-orthogonal with respect to the columns of S_{2n} . Since S_{2n} has J-orthogonal columns, i.e., $S_{2n}^T J S_{2n} = J_{2n}$, we know that

$$H_{2n} = J_{2n}^{-1} S_{2n}^T J A S_{2n} = J_{2n} S_{2n}^T H S_{2n}, \tag{7}$$

and the projected system is a Hamiltonian system, where $z_0 = J_{2n}^{-1} S_{2n}^T J y_0$. Moreover, we have

$$\mathcal{H}_S(z) = \frac{1}{2} z^T J_{2n}^{-1} H_{2n} z \equiv \frac{1}{2} z_0^T J_{2n}^{-1} H_{2n} z_0.$$
 (8)

Proposition 6 The SLPM is an energy-preserving method for (1).

Proof The result follows by computing the Hamiltonian of (1) along numerical trajectories $y_S = S_{2n}z$, $\mathcal{H}(y_S) = \frac{1}{2}y_S^T J^{-1}Ay_S$, and then using (6) and (8).

4 Projection methods based on block J-orthogonal basis

We now consider a general strategy for Krylov projection methods to obtain J-orthogonal bases. In what follows we will use the notation $(q^T, p^T)^T = y$ and write H in block form, and rewrite (1) accordingly:

$$\dot{q} = H_{12}^T q + H_{22} p,
\dot{p} = -H_{11} q - H_{12} p,$$

$$H = \begin{bmatrix} H_{11} & H_{12} \\ H_{12}^T & H_{22} \end{bmatrix}.$$
(9)

Assume that we can construct two matrices with linearly independent columns $V_n \in \mathbb{R}^{m \times n}$ and $W_n \in \mathbb{R}^{m \times n}$ such that $V_n^T W_n = I_n$. Then the matrix

$$S_{2n} := \begin{bmatrix} V_n & 0 \\ 0 & W_n \end{bmatrix} \tag{10}$$

has J-orthogonal columns. We will approximate y by the following projection method: $y \approx y_B$ defined by

$$y_B = S_{2n} z$$
, where z satisfies $\dot{z} = J_{2n} S_{2n}^T J^{-1} A S_{2n}$, $z(0) = z_0$, (11)

and for the SLPM $z_0 = J_{2n}^{-1} S_{2n}^T J y_0$.

Proposition 7 If $y_0 = S_{2n}z(0)$, then the energy of the original Hamiltonian system (1) will be preserved by the numerical solution (10)-(11).

Proof Notice that $\mathcal{H}(S_{2n}z) = \frac{1}{2}z^T S_{2n}^T J^{-1} A S_{2n} z$ is a constant because z is the solution of a Hamiltonian system with energy $\mathcal{K}(z) = \frac{1}{2}z^T (S_{2n}^T J^{-1} A S_{2n}) z$. The result then follows directly from the fact that $\mathcal{K}(z) \equiv \mathcal{K}(z_0) = \mathcal{H}(y_0)$.

We here propose one strategy to construct S_{2n} as in (10) with $W_n^T V_n = I_n$ and $V_n = W_n$. Let K_n be the Krylov matrix $2m \times n$, and consider the first m rows of K_n and the last m separately:

$$K_n := [y_0, Ay_0, \dots, A^{n-1}y_0], \qquad K_n = \begin{bmatrix} K_n^q \\ K_n^p \end{bmatrix}.$$

We then find an orthonormal basis V_n for span $\{K_n^q, K_n^p\} \subset \mathbb{R}^m$ by either a QR-factorisation (algorithm 1b in the Appendix 3) or a Gram-Schmidt process.

³ Notice that to obtain a stable algorithm it is an advantage to replace the Krylov matrix with an orthonormal matrix obtained by the Arnoldi algorithm.

4.1 Structure preserving model reduction using Krylov subspaces

In this section we consider the variational principle lying behind the presented techniques. This allows to draw connections to the techniques of structure preserving model reduction of [20], see also [22]. Assuming additional structure for H, we will also show that the usual APM applied to the resulting system coincides with a structure preserving model reduction method.

Assume $[q^T, p^T]^T := y$ and q and p are m-dimensional vectors belonging to \mathbf{R}^m and its dual respectively, and that the Hamiltonian $\mathcal{H} : \mathbf{R}^m \times (\mathbf{R}^m)^* \to \mathbf{R}$ is $\mathcal{H}(q, p) := \mathcal{H}(y)$. Considering the action functional $\mathcal{S} : \mathbf{R}^m \times (\mathbf{R}^m)^* \to \mathbf{R}$

$$\mathcal{S}(q, p) := \int_{t_0}^{t_{end}} \left(p(t)^T \dot{q}(t) - \mathcal{H}(q(t), p(t)) \right) dt,$$

Hamilton's phase space variational principle states that

$$\delta S = 0$$

for fixed $q_0 = q(t_0)$ and $q_{end} = q(t_{end})$, and it is equivalent to Hamilton's equations (1). By projecting q(t) and p(t) separately on appropriate subspaces $\operatorname{span}\{V_n\} \subset \mathbf{R}^m$ and $\operatorname{span}\{W_n\} \subset (\mathbf{R}^m)^*$, i.e., $q(t) \approx V_n \, \hat{q}(t)$ and $p(t) \approx W_n \, \hat{p}(t)$, one restricts the variational principle to $\operatorname{span}\{V_n\} \times \operatorname{span}\{W_n\}$: $\hat{\mathcal{S}}(\hat{q}, \hat{p}) := \mathcal{S}(V_n \, \hat{q}, W_n \, \hat{p})$. By taking variations

$$0 = \delta \hat{\mathcal{S}}(\hat{q}, \hat{p}) = \delta \int_{t_0}^{t_{end}} (V_n \hat{p})^T W_n \dot{\hat{q}}(t) - H(V_n \hat{p}, W_n \hat{q}) dt$$

for fixed endpoints $\hat{q}_0 = \hat{q}(t_0)$ and $\hat{q}_{end} = \hat{q}(t_{end})$, we obtain the Hamiltonian equations associated to this reduced variational principle

$$\dot{\hat{p}} = -V_n^T H_{12} W_n \hat{p} - V_n^T H_{11} V_n \hat{q},
\dot{\hat{q}} = W_n^T H_{22} W_n \hat{p} + W_n^T H_{12}^T V_n \hat{q},$$
(12)

which coincide with the system for z in (11).

4.2 Special case $H_{1,2} = O, H_{2,2} = I.$

This special case is directly related to the setting in [20]. Denoting $y = (q^T, p^T)^T$, we consider the action functional associated to the Lagrangian

$$L(q(t), \dot{q}(t)) = \frac{1}{2} \dot{q}(t)^{T} \dot{q}(t) - \frac{1}{2} q(t)^{T} H_{11} q(t)$$
(13)

and the corresponding Hamiltonian system

$$\dot{y} = Ay$$
 with $A = \begin{bmatrix} 0 & I \\ -H_{11} & 0 \end{bmatrix}$. (14)

⁴ The duality pairing between \mathbf{R}^m and $(\mathbf{R}^m)^*$ is here simply $\langle p,q\rangle:=p^Tq$.

Let V_n be the basis of the Krylov subspace $\mathcal{K}_n(-H_{11}, p_0)$ obtained via the Arnoldi algorithm. The reduced Lagrangian becomes

$$L(\hat{q}(t), \dot{\hat{q}}(t)) = \frac{1}{2}\dot{\hat{q}}(t)^{T}\dot{\hat{q}}(t) - \frac{1}{2}\hat{q}(t)^{T}V_{n}^{T}H_{11}V_{n}\hat{q}(t),$$
(15)

and the corresponding Hamiltonian equations are

$$\dot{\hat{q}} = \hat{p},
\dot{\hat{p}} = -V_n^T H_{11} V_n \hat{q}(t).$$
(16)

By solving (16), we obtain $(\hat{q}^T, \hat{p}^T)^T$ and then can construct the model reduction approximation $((V_n \hat{q})^T, (V_n \hat{p})^T)^T \approx (q^T, p^T)^T$.

Proposition 8 When applied to (14) with $y_0 = (0, p_0^T)^T$, the model reduction procedure outlined in (13)-(16) coincides with the APM.

Proof Let $\mathbf{e}_1, \mathbf{e}_2 \in \mathbf{R}^2$ be the two vectors of the canonical basis in \mathbf{R}^2 . Denote by \otimes the Kronecker tensor product. We have

$$\mathcal{K}_{2n}(A, y_0) = \operatorname{span}\{\mathbf{e}_1 \otimes p_0, \mathbf{e}_2 \otimes p_0, \mathbf{e}_1 \otimes (-H_{11}p_0), \mathbf{e}_2 \otimes (-H_{11})p_0, \dots\}.$$

Denote by $\mathbb{U}_{2n} \in \mathbb{R}^{2m \times 2n}$ the orthogonal matrix generated by the usual Arnoldi algorithm with matrix A, vector $y_0 = (0, p_0^T)^T$ and Euclidean inner product. Then \mathbb{U}_{2n} is given by

$$\mathbb{U}_{2n} = \begin{bmatrix} 0 & v_1 & 0 & v_2 & 0 & \dots & 0 & v_n \\ v_1 & 0 & v_2 & 0 & v_3 & \dots & v_n & 0 \end{bmatrix},$$

and satisfies

$$\mathbb{U}_{2n}{}^TA\mathbb{U}_{2n} = \boldsymbol{\varPi}_{2n} \begin{bmatrix} 0 & \boldsymbol{I}_n \\ -\boldsymbol{V}_n^T\boldsymbol{H}_{11}\boldsymbol{V}_n & 0 \end{bmatrix} \boldsymbol{\varPi}_{2n}{}^T \quad \text{and} \quad \mathbb{U}_{2n}\boldsymbol{\varPi}_{2n} = \begin{bmatrix} \boldsymbol{V}_n & O \\ O & \boldsymbol{V}_n \end{bmatrix},$$

where $v_1, v_2, \ldots v_n$ are the columns of V_n and Π_{2n} is a $2n \times 2n$ permutation matrix. After a permutation of the variables $w = \Pi_{2n}^T z$, the projected system by APM $\dot{z} = \mathbb{U}_{2n}^T A \mathbb{U}_{2n} z$, $z(0) = \mathbb{U}_{2n}^T y_0$ can be rewritten in the form (10)-(11).

5 Numerical Examples

In this section, several numerical examples are presented to illustrate the behavior of the methods described above. We will use the following methods:

- APM: Arnoldi projection method using Euclidean inner product, Section 3.
- APMH: Arnoldi projection method using the inner product $\langle \cdot, \cdot \rangle_H$, Section 3;
- SLPM: symplectic Lanczos projection method, Section 3.3;
- BJPM: block J-orthogonal projection method QR factorization, Section 4.1.

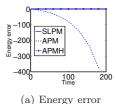
These methods are applied to solve randomly generated linear Hamiltonian systems, and linear systems arising from the discretization of Hamiltonian PDEs.

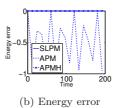
5.1 Randomly generated Hamiltonian matrices

We consider numerical experiments on randomly generated linear Hamiltonian systems. If not mentioned otherwise, the dimension of the Krylov subspace is chosen to be 2n = 4 and is the same for all the Krylov methods compared. The reference exact solution is computed using the Cayley transformation with step-size 0.004. The solution of the projected system (3) is obtained with the same approach and step-size used for the reference exact solution. To obtain a desired global error accuracy on [0,T] for large T, we either use a sufficiently large dimensions of the Krylov subspace or perform a restart procedure using the Krylov projection methods on sufficiently small subintervals. More precisely, the considered restart procedure consists in subdividing [0,T] into subintervals $[t_k, t_{k+1}]$ and performing the projection on each subinterval recomputing the basis of the Krylov subspace with starting vector y_k , where y_k is the numerical solution at $t = t_k$. The restart procedure is of practical interest because it allows to use a Krylov subspace of low dimension. However, the restart destroys the preservation of the first integrals of Propositions 2 and 4 for APM and APMH because the basis V_n is recomputed on each subinterval. Experiments comparable to the ones performed in this section can be found in [22] for model reduction techniques without restart.

5.1.1 Case JA = AJ: APM

In the experiments reported in Figure 1a, $H = J^{-1}A$ is block diagonal, symmetric and positive definite but with no particular extra structure. We observe in Figure 1a that there is a drift in the energy for the APM, and the advantage of APMH and SLPM is evident in this example. The global errors are not reported here, but we find that the global errors of APMH and SLPM are bounded, meanwhile there is a substantial drift in the global error of the APM in this case. In Figure 1b and 1c, we apply the APM to an example where JA = AJ. The experiments confirm the good behaviour of the APM in this case. Figure 1b shows that the energy error for the APM is bounded even though the energy is not preserved exactly. The global error, which we do not report here, is also bounded for all three methods in this example. For such matrices, we observe in Figure 1c that the two first integrals of Proposition 2 for k = 0 and k = 1 are preserved for the APM, see also Remark 2.





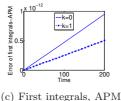


Fig. 1: Methods without restart. In Figure $\frac{1}{2}$ a block diagonal Hamiltonian matrix is considered. In Figure $\frac{1}{2}$ and $\frac{1}{2}$, we consider a skew-symmetrix, Hamiltonian matrix A.

5.1.2 Full matrices: Comparison of APMH, SLPM, BJPM

In this subsection, we consider a randomly generated, full Hamiltonian matrix A = JH. In Figure 3, we use the methods without restart. Figure 3a shows that the first integrals of Proposition 2 are preserved by APMH on a moderately large time interval and for a general Hamiltonian matrix (i.e. imposing only that JA is symmetric). However, even if the error is of size 10^{-14} , there is a clear drift in the first integrals. A similar drift is observed also in the energy error for all methods without restart. In Figure 2 we use the restart technique. The energy is well preserved for all three methods, the global error grows slowly and linearly (and it remains bounded also for larger times intervals). Here and in other experiments, the BJPM perform better in the energy error and global error compared to the other considered methods. As previously mentioned, the restart procedure destroys the preservation of first integrals of Proposition 2.

In Figure 3b, we report convergence plots for APMH, SLPM and BJPM, showing how the global error decreases when the dimension of the Krylov subspace increases and the end time T is fixed. We observe that the global error decreases to almost 10^{-15} , and all the methods converge. T is equal to 2 in this experiment, but the methods converge well also for larger end time, such as T=200.

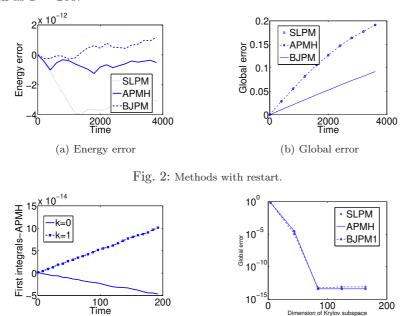


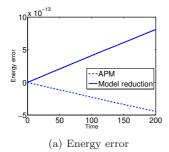
Fig. 3: Methods without restart. In Figure 3b, the global error at the end time T=2 is shown.

(b) Convergence

(a) First integrals, APMH

5.1.3 Case $H_{1,2} = O$, $H_{2,2} = I$: Model reduction

In Figure 4, we consider a Hamiltonian matrix A of the special form (14) with an initial vector of the form $y_0 = (0, p_0^T)^T$. We use the Arnoldi algorithm with matrix $-H_{11}$ and vector p_0 to generate the orthogonal matrix V_n in the model reduction procedure described in Section 4.2. The methods behave as predicted. The APM behaves very well in this case and similarly to the methods based on model reduction, see Sec 4.2. Energy preservation is shown in Figure 4a and bounded numerical error is shown in Figure 4b. Notice that we cannot apply the restart technique in this case because the special form of the initial vector will in general not be maintained from the first to the second subinterval.



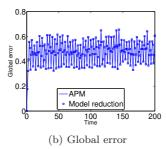


Fig. 4: APM compared to a procedure of model reduction.

5.2 Hamiltonian PDEs

In this section we apply the methods to the wave equations and the Maxwell's Equations.

5.2.1 Wave equation

We consider the 2D wave equations

$$\dot{\phi} = \psi, \qquad \dot{\psi} = \triangle \phi, \tag{17}$$

on $[0,1] \times [0,1]$ with homogeneous Dirichlet boundary conditions $\phi(t,0,y) = \phi(t,1,y) = \phi(t,x,0) = \phi(t,x,1) = 0$ and a randomly generated initial vector. Semi-discretizing on an equispaced grid $x_i = i \, \Delta x$ and $y_j = j \, \Delta y$, $\Delta x = \Delta y$, $i,j=0,\ldots,N$ and assuming $u(x_i,y_j) \approx U_{i,j}$, we obtain a system

$$\dot{U} = AU, \quad U(0) = U_0, \qquad A = \begin{bmatrix} 0 & I \\ G & 0 \end{bmatrix}$$
 (18)

with G the discrete 2D Laplacian obtained by using central differences. This is a Hamiltonian system with energy $\mathcal{H} = \frac{1}{2}U^TJAU \equiv \frac{1}{2}U(0)^TJAU(0)$. We perform experiments with all the Krylov projection methods discussed in this paper. Figure 5a shows that all the methods are energy-preserving. Figure 5b, shows that first integrals are preserved by APMH.

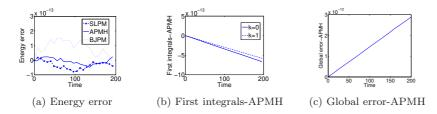


Fig. 5: Wave equation in 2d. Figure 5a energy error, methods with restart. Figure 5b, first integrals, methods without restart. Maxwell's equations in 1d, Figure 5c, global error, methods without restart.

5.2.2 1D Maxwell's equations

We consider 1D Maxwell's equations

$$\partial_t E = \partial_x B,
\partial_t B = \partial_x E$$
(19)

for $x \in [0,1]$ and t > 0 with boundary conditions E(0,t) = E(1,t) = 0, $B_x(0,t) = B_x(1,t) = 0$ and initial conditions $E(x,0) = \sin(\pi x)$ and $B(x,0) = \cos(\pi x)$. After semi-discretization with $E(x_i,t) \approx E_i(t)$ and $B(x_i,t) \approx B_i(t)$, $i = 0,\ldots,N$, we get a system of ODEs

$$\dot{U} = \bar{S}DU, \quad U(0) = U_0,$$
 (20)

where $U = [E_1, ..., E_{N-1}, B_0, ..., B_N]^T$ and

$$\bar{S} = \frac{1}{2h} \begin{bmatrix} 0_{N-1,N+1} & G \\ & & \\ -G^T & 0_{N+1,N-1} \end{bmatrix}, \qquad G = \begin{bmatrix} -2 & 0 & 1 \\ & -1 & 0 & 1 \\ & & \ddots & \ddots & \\ & & & -1 & 0 & 1 \\ & & & & & -1 & 0 & 2 \end{bmatrix}$$

and $D = \operatorname{diag}(I_{N-1}, \frac{1}{2}, I_{N-1}, \frac{1}{2})$. Equation (20) fits the framework of section 3, with \bar{S} skew-symmetric and D symmetric and positive definite, therefore APMH can be applied to this problem. The numerical approximation of U obtained applying the APMH preserves the first integrals $\mathcal{H}_k(\bar{U})$ of Proposition 2. The first integrals are preserved with an error of about 10^{-13} (not reported here). In Figure 5c, we show the global error and observe that the problem is solved with high accuracy.

5.3 Numerical results for 3D Maxwell's equations

We consider 3D Maxwell's equations in CGS units for the electromagnetic field in a vacuum

$$\partial_t E = -c\nabla \times B,$$

$$\partial_t B = c\nabla \times E.$$
(21)

The boundary conditions are zero and the initial conditions are randomly generated for both fields. We consider c=1. We get the following Hamiltonian system after semi-discretization:

$$\dot{U} = AU, \qquad U(0) = U_0, \qquad \qquad A = \begin{bmatrix} 0 & -G_1 \\ G_1 & 0 \end{bmatrix}, \qquad (22)$$

where $U = [E_{1,1,1}, ..., E_{N-1,N-1,N-1}, B_{1,1,1}, ..., B_{N-1,N-1,N-1}]^T$ and G_1 , symmetric and of the size $(N-1)^3$, is the discretization of the curl operator $\nabla \times$.

Remark 3 The matrix A is skew-symmetric in equation (22). Therefore the APMH with J=A, H=I applied to the system (22), equals the APM and preserves the first integrals $\mathcal{H}_k(\bar{U})$ of Proposition 2.

Remark 4 Equation (22) can be rewritten as a Hamiltonian equation $\dot{U}=JHU$, with $H=J^{-1}A$ a symmetric matrix. Therefore we can also apply SLPM and BJPM to system (21) and the energy $\mathcal{H}(U)=\frac{1}{2}U^TJ^{-1}AU$ is preserved. However, APMH cannot be used here because H is not a positive definite matrix, and the inner product $\langle\cdot,\cdot\rangle_H$ is degenerate. This can lead to instabilities and both global error and energy error might blow up during the iteration.

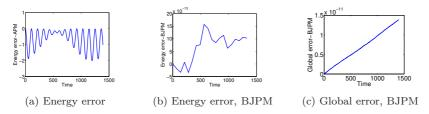


Fig. 6: The dimension of Krylov subspace is set to be 4 in Figure 6a and 16 in Figure 6b and 6c. In Figure 6b and 6c, the methods with the restart technique are used. Figure 6a corresponds to the energy error considered as in Remark 3, while figure 6b to the energy error considered in Remark 4.

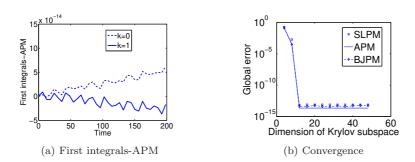


Fig. 7: In Figure 7a, the dimension of Krylov subspace is set to be 4. In Figure 7b we consider L^2 norm of the global error at t = T = 2 as a function of the dimension of the Krylov subspace.

Figure 6a shows that the energy error of APM is bounded as stated in Remark 3. The energy error of APM will decrease to 10^{-12} when we increase the dimension of the Krylov subspace from 4 to 16 (not shown here). Figure 6b shows that the energy $\mathcal{H}(U) = \frac{1}{2}U^TJ^{-1}AU$ is preserved for BJPM as stated in Remark 4. The problem is solved to high accuracy by BJPM with dimension of Krylov space 16. As shown in Figure 7a, APM preserves the first integrals in Remark 3. In Figure 7b, we report convergence plots for the methods. As the dimension of the Krylov subspace increases, the global error decreases very fast for all the methods.

Acknowledgment

This work was supported by the European Union's Horizon 2020 research and innovation programme under the Marie Sklodowska-Curie, grant agreement No. 691070. The second author would like to thank Dr. Long Pei for helpful discussions and suggestions on previous versions of this paper.

References

- A. van der Schaft, D. Jeltsema, Port-Hamiltonian systems theory: An introductory overview, Foundations and Trends in Systems and Control 1(2-3), 173 (2014)
- K. Feng, M.z. Qin, in Numerical methods for partial differential equations (Springer, 1987), pp. 1–37
- 3. R. McLachlan, Symplectic integration of Hamiltonian wave equations, Numerische Mathematik 66(1), 465 (1993)
- 4. J.E. Marsden, A. Weinstein, The Hamiltonian structure of the Maxwell-Vlasov equations, Physica D: nonlinear phenomena 4(3), 394 (1982)
- Y. Sun, P. Tse, Symplectic and multisymplectic methods for Maxwell's equations, J. Comp. Phys. 230(5), 2076 (2010). DOI 10.1016/j.jcp.2010.12.006
- 6. E. Taylor Michael, Partial differential equations i. Basic theory, Applied Mathematical Sciences 115
- 7. R.D. Richtmyer, K.W. Morton, Difference methods for initial-value problems (1967)
- 8. R.A. LaBudde, D. Greenspan, Energy and momentum conserving methods of arbitrary order for the numerical integration of equations of motion, Numerische Mathematik **25**(4), 323 (1975)
- R.I. McLachlan, G. Quispel, N. Robidoux, Geometric integration using discrete gradients, Philosophical Transactions of the Royal Society of London A: Mathematical, Physical and Engineering Sciences 357(1754), 1021 (1999)
- L. Brugnano, F. Iavernaro, D. Trigiante, Hamiltonian boundary value methods (energy preserving discrete line integral methods), J. Numer. Anal. Ind. Appl. Math 5(1), 17 (2010)
- E. Celledoni, V. Grimm, R.I. McLachlan, D. McLaren, B. Owren, D. O'Neale, G. Quispel, Preserving energy resp. dissipation in numerical PDEs using the "Average Vector Field" method, Journal of Computational Physics 231(20), 6770 (2012)
- Z. Ge, J. Marsden, Lie-Poisson Hamilton-Jacobi theory and Lie-Poisson integrators, Phys. Lett. A 133, 134?139 (1988)
- 13. G. Quispel, D. McLaren, A new class of energy-preserving numerical integration methods, J. of Phys. A: Math. and Theor. $\bf 41(4)$, 045206, 7 (2008). DOI 10.1088/1751-8113/41/4/045206
- M.A. Botchev, J.G. Verwer, Numerical integration of damped Maxwell equations, SIAM Journal on Scientific Computing 31(2), 1322 (2009)
- L. Lopez, V. Simoncini, Preserving geometric properties of the exponential matrix by block Krylov subspace methods, BIT Numerical Mathematics 46(4), 813 (2006)

- 16. A. Archid, A.H. Bentbib, Approximation of the matrix exponential operator by a structure-preserving block Arnoldi-type method, Appl. Numer. Math. 75, 37 (2014). DOI 10.1016/j.apnum.2012.11.008. URL https://doi.org/10.1016/j.apnum.2012.11.008
- P. Benner, V. Mehrmann, H. Xu, A numerically stable structure-preserving method for computing the eigenvalues of real Hamiltonian or symplectic pencils, Numerische Mathematik 78(3), 329 (1998)
- 18. W.E. Arnoldi, The principle of minimized iterations in the solution of the matrix eigenvalue problem, Quarterly of applied mathematics 9(1), 17 (1951)
- P. Benner, H. Faßbender, M. Stoll, A Hamiltonian Krylov–Schur-type method based on the symplectic Lanczos process, Linear Algebra and its Applications 435(3), 578 (2011)
- S. Lall, P. Krysl, J.E. Marsden, Structure-preserving model reduction for mechanical systems, Physica D: Nonlinear Phenomena 184(1), 304 (2003)
- 21. E. Celledoni, L. Li, Energy-preserving Krylov projection methods for large and sparse linear Hamiltonian systems, Proceedings of the ECMI conference $\mathbf{X}(X)$, YY (2016)
- 22. L. Peng, K. Mohseni, Symplectic model reduction of Hamiltonian systems, SIAM Journal on Scientific Computing 38(1), A1 (2016)

6 Appendix

(a) Arnoldi's algorithm with modified inner product

```
1: Input: a matrix J \in \mathbb{R}^{m \times m}, H \in \mathbb{R}^{m \times m},
                                                                    (b) Algorithm to generate V_n (by QR fac-
     a vector b \in \mathbb{R}^m, a number n \in \mathbb{N} and a
                                                                    torization)
     tolerance \iota \in \mathbb{R}.
 2: A = JH
                                                                1: Matrix A \in \mathbb{R}^{2m \times 2m}, vector b \in \mathbb{R}^{2m},
 3: v_1 = \frac{b}{b}
            \langle b, b \rangle_H^{\frac{1}{2}}
                                                                    number n \in \mathbb{N}.
                                                                2:\ v=b
 4: for j = 1 : n do
                                                                3: K_n = v
 5:
          compute w_j = Av_j
                                                                4: for i = 1 : n - 1 do
 6:
          for k = 1:2 do
                                                                5:
                                                                       v = Av
              for i = 1 : j do
 7:
                                                                        K_n = [K_n, v]
                                                                6:
 8:
                  h_{i,j} = \langle v_i, w_j \rangle_H
                                                                7: end for
 9:
                   w_j = w_j - h_{i,j} v_i
                                                                8: K_n^q = K_n(1:m,:)
              end for
10:
                                                              9: K_n^p = K_n(m+1:2m,:)
10: [Q,R] = qr([K_n^q,K_n^p])
11:
          end for
12:
          h_{j+1,j} = \langle w_j, w_j \rangle_H^{\frac{1}{2}}
                                                               11: V_n = Q(:, 1:k), \quad k = \text{rank}([K_n^q, K_n^p]) \le
          if h_{j+1,j} < \iota then
13:
                                                                    2n
14:
              Stop
                                                              12: Output V_n.
          end if
15:
16:
          v_{j+1} = w_j/h_{j+1,j}
17: end for
18: Output: H_n, V_n, v_{n+1}, h_{n+1,n}.
```