Phase retrieval using alternating minimization in a batch setting

Teng Zhang
Department of Mathematics
University of Central Florida
teng.zhang@ucf.edu

March 7, 2024

Abstract

This paper considers the problem of phase retrieval, where the goal is to recover a signal $z \in \mathbb{C}^n$ from the observations $y_i = |a_i^*z|, i = 1, 2, \dots, m$. While many algorithms have been proposed, the alternating minimization algorithm is still one of the most commonly used and the simplest methods. Existing works have proved that when the observation vectors $\{a_i\}_{i=1}^m$ are sampled from a complex norm distribution $CN(0, \mathbf{I})$, the alternating minimization algorithm recovers the underlying signal with a good initialization when m = O(n), or with random initialization when $m = O(n^2)$, and it is conjectured that random initialization succeeds with m = O(n) [26]. This work proposes a modified alternating minimization method in a batch setting and proves that when $m = O(n \log^5 n)$, the proposed algorithm with random initialization recovers the underlying signal with high probability. The proof is based on the observation that after each iteration of alternating minimization, with high probability, the correlation between the direction of the estimated signal and the direction of the underlying signal increases.

1 Introduction

This article concerns the phase retrieval problem as follows: let $z \in \mathbb{C}^n$ be an unknown vector; given m known sensing vectors $\{a_i\}_{i=1}^m \in \mathbb{C}^n$ and the observations

$$y_i = |\boldsymbol{a}_i^* \boldsymbol{z}|, i = 1, 2, \cdots, m,$$

then can we reconstruct z from the observations $\{y_i\}_{i=1}^m$? This problem is motivated from the applications in imaging science, and we refer interested readers to [21] for more detailed discussions on the background in engineering. In addition, this problem has applications in other areas of sciences and engineering as well, as discussed in [6].

Because of the practical ubiquity of the phase retrieval problem, many algorithms and theoretical analysis have been developed for this problem. For example, an interesting recent approach is based on convex relaxation [8, 7, 27], that replaces the non-convex measurements by convex measurements through relaxation. Since the associated optimization problem is convex, it has interesting properties such as convergence to the global minimizer, and it has been shown that under some assumptions on the sensing vectors, this method recovers the correct z [5, 15]. However, since these algorithms involve semidefinite programming for $n \times n$ positive semidefinite matrices, the computational cost could be prohibitive when n is large. Recently, several works [1, 14, 16, 17] proposed and analyzed an alternate convex method that uses linear programming instead of semidefinite programming, which is more computationally efficient, but the program itself requires an "anchor vector", which needs to be a good approximate estimation of z.

Another line of works are based on Wirtinger flows, i.e., gradient flow in the complex setting [6, 9, 29, 30, 4, 28, 22]. Some theoretical justifications are also provided [6, 22]. However, since the objective functions are nonconvex, these algorithms require careful initializations, which are usually only justified when the measurement vectors follow a very specific model, for example, when the observation vectors $\{a_i\}_{i=1}^m$ are sampled from a complex normal distribution $CN(0, \mathbf{I})$. That is, both its real component and its imaginary component follows from a real Gaussian distribution of $N(0, \mathbf{I}/2)$. In addition, there are technical issues in implementation such as choosing step sizes, which makes the implementation slightly more complicated.

To cope with the nonconvexity of the phase retrieval problem, Sun et al. [23] tries to understand the geometric landscape of a nonconvex objective function associated with phase retrieval, and proved that when $m = O(n \log^3 n)$, their cost function has no bad critical point, and as a result, arbitrary initialization is sufficient and a trust-region method (TRM) can be applied to obtain the solution. However, this method is more complicated than the alternate minimization algorithm as described below, due to its specific objective function and the associated trust-region method.

The most widely used method is perhaps the alternate minimization algorithm and its variants [13, 11, 12], that is based on alternating projections onto nonconvex sets [3]. This method is very simple to implement and is parameter-free. However, since it is a nonconvex algorithm, its properties such as convergence are only partially known. Netrapalli et al. [19] studied a resampling version of this algorithm and established its convergence as the number of measurements m goes to infinity when the measurement vectors are independent standard complex normal vectors. Marchesini et al. [18] studied and demonstrated the necessary and sufficient conditions for the local convergence of this algorithm. Recently, Waldspurger [26] showed that when $m \geq Cn$ for sufficiently large C, the alternating minimization algorithm succeeds with high probability, provided that the algorithm is carefully initialized. In addition, with random initialization, the algorithm succeeds with $m \geq Cn^2$. This work also conjectured that the alternate minimizations algorithm with random initialization succeeds with $m \geq Cn$.

The contribution of this work is to show that a modified version of the alternating minimization algorithm and random initialization succeeds with high probability when $m = O(n \log^3 n)$, which partially verifies the conjecture that the alternating minimization algorithm succeeds with high probability when m = O(n). Compared with the previous methods based on Wirtinger flows and linear programming, the proposed algorithm is more practical since it does not require a good initialization, and compared with the existing works that also do not depend on good initializations such as semidefinite programming and [23], the proposed alternating minimization algorithm is simpler and easier to implement.

The paper is organized as follows. Section 2 presents the algorithm and the main results of the paper, and the proof of the key component, Theorem 2.4, is given in Section 3. We run simulations to verify Theorem 2.4 in Section 4.

2 Algorithm and Main Results

The alternating minimization method is one of the earliest methods that was introduced for phase retrieval problems [13, 11, 12], and it is based on alternating projections onto nonconvex sets [3]. Let $\mathbf{A} \in \mathbb{C}^{m \times n}$ be a matrix with rows given by $\mathbf{a}_1^*, \mathbf{a}_2^*, \cdots, \mathbf{a}_m^*$, the goal of this algorithm is to find a vector in \mathbb{C}^m such that it lies in both the set $\mathcal{S} = \text{range}(\mathbf{A}) \in \mathbb{C}^m$ and the set of correct amplitude $\mathcal{A} = \{\mathbf{w} \in \mathbb{C}^m : |\mathbf{w}_i| = y_i\}$. For this purpose, the algorithm picks an initial guess in \mathbb{C}^m ,

and alternatively projects it to both sets. The projections $P_{\mathcal{S}}, P_{\mathcal{A}}: \mathbb{C}^m \to \mathbb{C}^m$ can be defined by

$$P_{\mathcal{S}}(\boldsymbol{w}) = \boldsymbol{A}(\boldsymbol{A}^*\boldsymbol{A})^{-1}\boldsymbol{A}^*\boldsymbol{w}, \ [P_{\mathcal{A}}(\boldsymbol{w})]_i = y_i \frac{\boldsymbol{w}_i}{|\boldsymbol{w}_i|},$$

and the alternating minimization algorithm is given by

$$\boldsymbol{w}^{(k+1)} = P_{\mathcal{S}} P_{\mathcal{A}} \boldsymbol{w}^{(k)}. \tag{1}$$

In fact, the alternating minimization method can be explicitly written down as follows. Writing $\boldsymbol{w}^{(k)} = \boldsymbol{A}\boldsymbol{x}^{(k)}$ and let $\boldsymbol{e}_i \in \mathbb{C}^m$ be the indicator vector of the *i*-th coordinate, then the update formula is

$$m{A}m{x}^{(k+1)} = m{A}(m{A}^*m{A})^{-1}m{A}^*\left(\sum_{i=1}^m |m{a}_i^*m{z}| rac{m{a}_i^*m{x}^{(k)}}{|m{a}_i^*m{x}^{(k)}|}m{e}_i
ight) = m{A}(m{A}^*m{A})^{-1}\left(\sum_{i=1}^m rac{|m{a}_i^*m{z}|}{|m{a}_i^*m{x}^{(k)}|}m{a}_i^*m{x}^{(k)}m{a}_i
ight),$$

which implies

$$\mathbf{x}^{(k+1)} = (\mathbf{A}^* \mathbf{A})^{-1} \left(\sum_{i=1}^m \frac{|\mathbf{a}_i^* \mathbf{z}|}{|\mathbf{a}_i^* \mathbf{x}^{(k)}|} \mathbf{a}_i \mathbf{a}_i^* \mathbf{x}^{(k)} \right). \tag{2}$$

Define

$$g_i(\mathbf{x}) = \frac{|\mathbf{a}_i^* \mathbf{z}|}{|\mathbf{a}_i^* \mathbf{x}|} \mathbf{a}_i \mathbf{a}_i^* \mathbf{x}, \quad g(\mathbf{x}) = \sum_{i=1}^m g_i(\mathbf{x}), \quad T(\mathbf{x}) = (\mathbf{A}^* \mathbf{A})^{-1} g(\mathbf{x})$$
(3)

then the algorithm (2) can be written as

$$\boldsymbol{x}^{(k+1)} = T(\boldsymbol{x}^{(k)}). \tag{4}$$

In this work, we will consider the algorithm (2) in a batch setting. Similar to AltMinPhase [19], we divide the sampling vectors \mathbf{a}_i (the rows of the matrix \mathbf{A}) and corresponding observations y_i into B disjoint blocks $(\mathbf{y}^{(1)}, \mathbf{A}^{(1)}), \dots, (\mathbf{y}^{(B)}, \mathbf{A}^{(B)})$ of roughly equal size, and perform alternating minimization (1) to the disjoint blocks cyclically. The procedure is summarized as Algorithm 1, where $T^{(k)}$ represents the alternating minimization operator with the k-th block $(\mathbf{y}^{(k)}, \mathbf{A}^{(k)})$. We remark that while it is similar to AltMinPhase, this algorithm uses partitions cyclically, rather than only using each partition once. As a result, it only requires finite observations to estimate \mathbf{z} exactly, which is different than the method in [19].

Algorithm 1 Alternating minimization in a batch setting

Input: The sampling vectors $\mathbf{A} \in \mathbb{C}^{m \times n}$ and corresponding observations $\mathbf{y} \in \mathbb{C}^m$ partitioned into B disjoint blocks $(\mathbf{y}^{(1)}, \mathbf{A}^{(1)}), \dots, (\mathbf{y}^{(B)}, \mathbf{A}^{(B)})$ of roughly equal size.

Output: An estimator of the underlying signal z.

Steps:

1: Let $x^{(0)}$ be a random unit vector in \mathbb{C}^n , k=0.

2: Repeat

3: $x^{(k+1)} \leftarrow T^{(\text{mod}(k,B)+1)}x^{(k)}, k = k+1$

4: Until Convergence

Output: $\lim_{k\to\infty} x^{(k)}$.

2.1 Main Result

Before we state our main result, we present an auxiliary function and its related properties as follows. We remark that in the following statements and proofs, we use c, c', C, C' to denote any fixed constants as $m, n \to \infty$. Depending on the context, they might denote different values in different equations and expressions.

Theorem 2.1. There exists C_0, C'_0, C_1, C_2, C_3 that does not depend on n and m, such that when $m > C_0C'_0n\log^5 n$ and $B = C_0\log n$ satisfies $n > C_3\log m$ and $m/B > C_3n$, then with probability at least $1-C/\log n - \exp(-Cn) - 2B/\log^2 n - BC_1 \exp(-C_2m/B)$, Algorithm 1 recovers the underlying z multiplication by a global phase in the sense that $\lim_{k\to\infty} |z^*x^{(k)}| = 1$.

We remark that when n and m goes to infinity together under the assumption that $\frac{m}{n\log^5 n} \to \infty$ and $\frac{n}{\log m} \to \infty$, then the conditions in Theorem 2.1 are satisfied and the probability in Theorem 2.1 goes to 1.

2.2 Sketch of the proof

The proof of the main result, Theorem 2.1, can be divided into three steps. First, the random initialization in step 1 Algorithm 1 exhibits a slight correlation with the ground truth. Then one may run a batched version of alternating projections by partitioning the measurements into $O(\log n)$ batches. Since the batches are independent of each other, the second step proves that projecting onto the measurements of each batch will (with high probability) iteratively improve the estimation until it has a constant correlation with the ground truth. Finally, Theorem 3.1 of [25] gives that (with high probability) alternating projections converges to the ground truth provided the seed has a constant correlation with the ground truth.

2.2.1 Step 1: random initialization

Throughout the paper, we define the $\theta(x)$ by $\sin^{-1}(|x^*z|/||x||||z||)$, which can be understood as the "angle" between x with the hyperplane that is orthogonal z (though here the angle is not well defined since x and z are complex-valued). For example, when $\theta(x) = \pi/2$, then there exists a constant $c \in \mathbb{C}$ such that x = cz; when $\theta(x) = 0$, then x is orthogonal to z in the sense that $x^*z = 0$.

For Algorithm 1, the random initialization has a slight correlation with z as follows:

Lemma 2.2. For any fixed $z \in \mathbb{C}^n$ and random unit vector $x_0 \in \mathbb{C}^n$, with probability $1 - C/\log n - \exp(-Cn)$, $\theta(x^{(0)}) > \sin^{-1}(\frac{1}{2\log n\sqrt{n}})$.

Proof of Lemma 2.2. WLOG assume $\mathbf{z} = (1, 0, \dots, 0)$, then $|\mathbf{x}^{(0)*}\mathbf{z}| = |\mathbf{x}_1^{(0)}|/\|\mathbf{x}^{(0)}\|$. Using Hanson-Wright inequality [20] with $\|\mathbf{x}^{(0)}\|^2 = \mathbf{x}^{(0)*}\mathbf{I}\mathbf{x}^{(0)}$, we have that with probability $1 - \exp(-Cn)$, $\|\mathbf{x}^{(0)}\| < 2\sqrt{n}$. In addition, with probability at least $1 - C/\log n$, $|\mathbf{x}_1^{(0)}| > 1/\log n$. Combing these two observations, Lemma 2.2 is proved. We remark that while [20] presents the Hanson-Wright inequality for real-valued vectors and matrices, it is straightforward to generalize it to the complex-valued vectors and matrices, by writing any complex number as a pair of real numbers. \square

2.3 Step 2: iterative improvement

In the second step, we prove that the correlation between $\boldsymbol{x}^{(i)}$ and \boldsymbol{z} over each iteration improves (with high probability). We first introduce a function $h(\theta) : \mathbb{R} \to \mathbb{R}$ and an auxiliary lemma on the property of $h(\theta)$.

Lemma 2.3. Let a_1 and a_2 be two complex variables independently sampled from a complex normal distribution CN(0,1). Let $h(\theta) = \mathbb{E}_{a_1,a_2 \sim CN(0,1)} |a_1| |a_1 \sin \theta + a_2 \cos \theta|$, then there exists c > 0 such that for all $0 < \theta < \pi/2$, $h'(\theta) \ge c \min(\theta, \pi/2 - \theta)$. In addition, there exists c' > 0 such that $\min_{0 \le \theta < \pi/2} h(\theta) < c'$.

For the main result in this step, we investigate T(x) as defined in (4), rather than $T^{(k)}$ as defined in Algorithm 1. However, T is a random operator that exhibits the same distribution as each $T^{(k)}$.

Theorem 2.4. Assuming that $\{a_i\}_{i=1}^m$ are i.i.d. sampled from complex normal distribution CN(0,1), then there exists $C_3, C_4 > 0$ such that if $m > C_3 n$ and $n > C_3 \log m$, then for any fixed $\mathbf{x} \in \mathbb{C}^n$, with probability at least $1 - 2/\log^2 n$,

$$\theta(T(\boldsymbol{x})) > \left(1 - C_4 \frac{n}{\theta(\boldsymbol{x})\sqrt{m}}\right) \left(\theta(\boldsymbol{x}) + \tan^{-1} \frac{h'(\theta(\boldsymbol{x}))}{h(\theta(\boldsymbol{x}))}\right).$$

Theorem 2.4 is the key element of this work since it describes the performance of the alternating minimization in each iteration. Its proof is rather technical and it is deferred to Section 3.

2.4 Step 3: complete the proof

To complete the proof of Theorem 2.1, we apply the following lemma, which is a result of [26, Theorem 3.1]. Similar to Theorem 2.4, it is a result for the operator T defined in (4), instead of $T^{(i)}$ as defined in Algorithm 2.4.

Lemma 2.5 (Theorem 3.1 in [26]). Assuming that $\{a_i\}_{i=1}^m$ are i.i.d. sampled from complex normal distribution CN(0,1), then there exists $\epsilon, C_1, C_2, M > 0$ and $0 < \delta < 1$ such that if $m \ge Mn$, then with probability $1 - C_1 \exp(-C_2 m)$, for all \boldsymbol{x} such that

$$\inf_{\varphi \in \mathbb{R}} \|e^{i\varphi} \boldsymbol{z} - \boldsymbol{x}\| \le \epsilon \|\boldsymbol{z}\|,$$

then

$$\inf_{\varphi \in \mathbb{R}} \|e^{i\varphi} \boldsymbol{z} - T(\boldsymbol{x})\| \le \delta \inf_{\varphi \in \mathbb{R}} \|e^{i\varphi} \boldsymbol{z} - \boldsymbol{x}\|.$$

Combining this result with the previous steps, we proved Theorem 2.1.

Proof of Theorem 2.1. Applying Lemma 2.5 to the B operators $T^{(i)}$ with $i=1,\cdots,B$, then we have the following result: if m/B>Mn, then with probability $1-BC_1\exp(-C_2m)$, for all \boldsymbol{x} such that

$$\inf_{\varphi \in \mathbb{R}} \|e^{i\varphi} \boldsymbol{z} - \boldsymbol{x}\| \le \epsilon \|\boldsymbol{z}\|,$$

and for all $1 \le i \le B$,

$$\inf_{\varphi \in \mathbb{R}} \|e^{i\varphi} \boldsymbol{z} - T^{(i)}(\boldsymbol{x})\| \le \delta \inf_{\varphi \in \mathbb{R}} \|e^{i\varphi} \boldsymbol{z} - \boldsymbol{x}\|.$$
 (5)

Then as long as

$$\inf_{\varphi \in \mathbb{R}} \|e^{i\varphi} \boldsymbol{z} - \boldsymbol{x}^{(i)}\| \le \epsilon \|\boldsymbol{z}\|, \text{ for some } 0 \le i \le B$$
 (6)

then the sequence $\inf_{\varphi \in \mathbb{R}} \|e^{i\varphi} z - x^{(k)}\|$ for $k = i, i + 1, \cdots$ will converge linearly to zero.

Consider that the operator $T^{(i)}(\boldsymbol{x})$ are invariant to the scale of \boldsymbol{x} and $\inf_{\varphi \in \mathbb{R}, c \in \mathbb{C}} \|e^{i\varphi}\boldsymbol{z} - c\boldsymbol{x}^{(i)}\| \le \theta(\boldsymbol{x}^{(i)})\|\boldsymbol{z}\|$, the sufficient condition in (6) can be further reduced to

$$\theta(\mathbf{x}^{(i)}) \le \epsilon$$
, for some $0 \le i \le B$ (7)

That is, it is sufficient to prove that (7) holds with high probability. If for all $0 \le i < B$, $\theta(\boldsymbol{x}^{(i)}) < \frac{\pi}{2} - \epsilon$, then Lemma 2.3 implies that there exists $c_{\epsilon} > 0$ such that $\tan^{-1} \frac{h'(\theta(\boldsymbol{x}^{(i)}))}{h(\theta(\boldsymbol{x}^{(i)}))} > c_{\epsilon}\theta(\boldsymbol{x}^{(i)})$ for all $0 \le i < B$. Since each batch has m/B observations and for $1 \le i \le B$, $T^{(i)}$ is independent with $\boldsymbol{x}^{(i)}$, $m/B > C_3 n$, and $n > C_3 \log m$, Theorem 2.4 implies that for each $0 \le i < B$, with probability $1 - 2/\log^2 n$,

$$\theta(\boldsymbol{x}^{(i+1)}) > \left[(1 + c_{\epsilon}) \left(1 - C_4 \frac{\log n\sqrt{B}}{\theta(\boldsymbol{x}^{(i)})\sqrt{m}} \right) \right] \theta(\boldsymbol{x}^{(i)}). \tag{8}$$

We choose C_0 such that $(1 + c_{\epsilon}/2)^{C_0 \log n} \sin^{-1}(1/2 \log n \sqrt{n}) > \pi/2 - \epsilon$, and C'_0 such that

$$(1 + c_{\epsilon}) \left(1 - C_4 \frac{1}{\theta(\boldsymbol{x}^{(0)}) \sqrt{C_0'}} \right) > 1 + c_{\epsilon}/2, \tag{9}$$

then when $B = C_0 \log n$ and $m = C_0 C_0' \log^5 n$, applying (8) and induction we can prove that with probability $1 - 2B/\log^2 n$,

$$\theta(\boldsymbol{x}^{(B)}) > \left[1 + \frac{c_{\epsilon}}{2}\right]^{B} \theta(\boldsymbol{x}^{(0)}) > \frac{\pi}{2} - \epsilon. \tag{10}$$

then this is a contradiction to the assumption that (7) does not hold, i.e., $\theta(\boldsymbol{x}^{(B)})$ can not be larger than $\pi/2 - \epsilon$. Therefore, there exist $0 \le i < B$ such that $\theta(\boldsymbol{x}^{(i)}) > \frac{\pi}{2} - \epsilon$, and Theorem 2.1 is proved. The probabilistic estimation in Theorem 2.1 comes from the union bound of Lemma 2.2, (5) and (10).

2.5 Discussion

Theorem 2.1 has several interesting connections with the results within the current literature. First of all, it complements the analysis of AltMinPhase in [19]. While the analysis of AltMinPhase in [19] is one of the first theoretical guarantees for the alternating minimization algorithm, the work has no instruction on how we should divide the samples into distinct blocks, or how we should choose the number of size of blocks. In addition, the analysis requires infinite observations to recover z exactly. In comparison, Theorem 2.1 gives an estimation of the number of blocks to use. In addition, Theorem 2.4 also shows that when the size of each block is on the order of O(n) up to a logarithmic factor, then each iteration of the algorithm improves the estimation of z, in the sense that every iteration decreases the angle between z and the estimator.

Our work also partially answers the conjecture from the work [26] that when the initialization is randomly chosen and m = O(n), the alternating minimization algorithm succeeds with high probability. In comparison, we proved that the alternating minimization algorithm in a batch setting succeeds with $m = O(n \log^5 n)$, which is an improvement from the estimation $m = O(n^2)$ in [26] (though we remark that the result in [26] is for the non-batch setting).

An interesting observation from [26] is the existence of stationary points when $m < O(n^2)$. In comparison, Theorem 2.1 shows that the algorithm avoids these stationary points from random initialization. In this sense, Theorem 2.1 is very different from most existing theoretical guarantees for phase retrieval, which are based on the observations that there is no stationary point (or there is no stationary point within a neighborhood of z).

We also emphasize the result in this work can be applied to settings other than $a_i \sim CN(0, \mathbf{I})$. In fact, most existing works on algorithms that succeed with m = O(n) requires a good initialization, which is constructed under the setting $\mathbf{a}_i \sim CN(0, \mathbf{I})$. For example, [19] uses the top eigenvector of $\sum_{i=1}^{m} |\mathbf{a}_i^* \mathbf{z}|^2 \mathbf{a}_i \mathbf{a}_i^*$, and [9] applies a similar estimator with a thresholding-based scheme by using the top eigenvector of

$$\sum_{i=1}^m |a_i^*z|^2 a_i a_i^* 1_{|a_i^*z|^2 \le \frac{9}{m} \sum_{j=1}^m |a_i^*z|^2},$$

and a similar scheme is also used in [4]. The only exception that we are aware of is [28], which introduces an orthogonality-promoting initialization that is obtained with a few simple power iterations and the initialization works when the distribution of a_i is heavy-tailed. In comparison, random initialization is a much simpler procedure and can be used in the setting that $\{a_i\}_{i=1}^m$ are i.i.d. sampled from the complex normal distribution $CN(0, \Sigma)$ in Corollary 2.6 as follows, which suggests that Theorem 2.1 still holds under the setting $a_i \sim CN(0, \Sigma)$.

Corollary 2.6. Assuming that $\mathbf{a}_i \sim CN(0,\Sigma)$, $\frac{\|\Sigma \mathbf{z}\|}{\|\Sigma^{\frac{1}{2}}\mathbf{z}\|\sqrt{\operatorname{tr}(\Sigma)}} > \frac{c'}{\sqrt{n}}$, $\operatorname{tr}(\Sigma) \geq \|\Sigma\|_F \log n$, and Σ is nonsingular, then Algorithm 1 converges to the underlying \mathbf{z} under the assumptions stated in Theorem 2.1.

Proof. The proof is based on the observation that it is equivalent to the setting where $\mathbf{a}_i \sim CN(0, \mathbf{I})$. If we let $\tilde{\mathbf{a}}_i = \Sigma^{-\frac{1}{2}} \mathbf{a}_i$, $\tilde{\mathbf{x}}^{(k)} = \Sigma^{\frac{1}{2}} \mathbf{x}^{(k)}$, and $\tilde{\mathbf{z}} = \Sigma^{\frac{1}{2}} \mathbf{z}$, then the update formula (2) is equivalent to the setting of estimating $\tilde{\mathbf{z}}$ with sensing vectors $\{\tilde{\mathbf{a}}_i\}_{i=1}^m$, with initialization $\tilde{\mathbf{x}}^{(0)} = \Sigma^{\frac{1}{2}} \mathbf{x}^{(0)}$ sampled from $CN(0, \Sigma)$.

Now let us investigate the angle between $\tilde{x}^{(0)}$ and $\tilde{z}^{(0)}$:

$$\frac{|\tilde{\boldsymbol{x}}^{(0)*}\tilde{\boldsymbol{z}}|}{\|\tilde{\boldsymbol{x}}^{(0)}\|\|\tilde{\boldsymbol{z}}\|} = \frac{|\boldsymbol{x}^{(0)*}\boldsymbol{\Sigma}\boldsymbol{z}|}{\|\boldsymbol{\Sigma}^{\frac{1}{2}}\boldsymbol{x}^{(0)}\|\|\boldsymbol{\Sigma}^{\frac{1}{2}}\boldsymbol{z}\|}.$$
(11)

WLOG we may assume that all elements of $\boldsymbol{x}^{(0)}$ are i.i.d. sampled from the complex normal distribution CN(0,1). Then $\boldsymbol{x}^{(0)*}\Sigma\boldsymbol{z}$ is distributed according to $CN(0,\|\Sigma\boldsymbol{z}\|^2)$, and $|\boldsymbol{x}^{(0)*}\Sigma\boldsymbol{z}| > \|\Sigma\boldsymbol{z}\|/\log n$ with probability $1 - C/\log n$. In addition, Hanson-Wright inequality implies that

$$\Pr\{|\|\Sigma^{\frac{1}{2}}\boldsymbol{x}^{(0)}\|^2 - \operatorname{tr}(\Sigma)| > t\} \le 2\exp(-c\min(\frac{t^2}{\|\Sigma\|_F^2}, \frac{t}{\|\Sigma\|})).$$

Since $\operatorname{tr}(\Sigma) \ge \|\Sigma\|_F \log n \ge \|\Sigma\| \log n$, with probability at least $1 - 2\exp(-c\log n)$, $\|\Sigma^{\frac{1}{2}}\boldsymbol{x}^{(0)}\|^2 - \operatorname{tr}(\Sigma)\| \le c\operatorname{tr}(\Sigma)$. As a result, the RHS of (11) is larger than

$$\frac{\|\Sigma \boldsymbol{z}\|}{\log n \|\Sigma^{\frac{1}{2}} \boldsymbol{z}\| \sqrt{\operatorname{tr}(\Sigma)}}.$$

If $\frac{\|\Sigma z\|}{\|\Sigma^{\frac{1}{2}}z\|\sqrt{\operatorname{tr}(\Sigma)}} > \frac{c'}{\sqrt{n}}$, this recovers Lemma 2.2. Following the proof of Theorem 2.1, $\tilde{x}^{(n)}$ converges to \tilde{z} . Since Σ is nonsingular, Corollary 2.6 is proved.

At last, we emphasize that Theorem 2.1 does not apply to the standard alternating minimization algorithm (i.e., not in a batch setting). The reason is that the probabilistic estimation in Theorem 2.4 only holds for a fixed \boldsymbol{x} that is independent of \boldsymbol{A} . However, in the standard alternating minimization algorithm, $\boldsymbol{x}^{(k)}$ for k>1 depends on \boldsymbol{A} , and Theorem 2.4 cannot be used to estimate $\theta(\boldsymbol{x}^{(k+1)})$. In comparison, Theorem 3.1 in [26] applies for all \boldsymbol{x} as long as $\boldsymbol{x}^{(k)}$ is sufficiently close to \boldsymbol{z} . It is unclear how we can find a method generalizing Theorem 2.1 to the standard alternating minimization algorithm, by "decoupling" the dependence of $\boldsymbol{x}^{(k)}$ and \boldsymbol{A} . This is an open question and we consider it as an interesting future direction.

3 Proof of Theorem 2.4

To prove Theorem 2.4, we first present Lemma 3.1, which gives the exact formula for the expectation of $g_i(\boldsymbol{x})$ for g_i defined in (3). We also present Lemma 3.2, which shows that the expectation of $T(\boldsymbol{x})$ is a scalar multiplication of the expectation of $g_i(\boldsymbol{x})$, and Lemma 3.4, which shows that $T(\boldsymbol{x})$ has a small variance. Combining these three results together, we proved Theorem 2.4. These lemmas apply the probabilistic setting of Theorem 2.4 by assuming that $\{a_i\}_{i=1}^m \sim CN(0,1)$ and \boldsymbol{x} is fixed. In the proof, we assume WLOG that $\|\boldsymbol{x}\| = \|\boldsymbol{z}\| = 1$.

Lemma 3.1. Let $\eta \in [0, 2\pi]$ and \boldsymbol{w} be chosen such that $\|\boldsymbol{w}\| = 1$, $\boldsymbol{w} \perp \boldsymbol{z}$ (i.e., $\boldsymbol{w}^*\boldsymbol{z} = 0$), and $\boldsymbol{x} = \sin(\theta)\boldsymbol{z} \exp(i\eta) + \cos(\theta)\boldsymbol{w}$. Then for g_i defined in (3),

$$\mathbb{E} g_i(\boldsymbol{x}) = h(\theta)\boldsymbol{x} + h'(\theta)\boldsymbol{d},$$

where $\mathbf{d} = \cos(\theta)\mathbf{z} \exp(i\eta) - \sin(\theta)\mathbf{w}$.

Lemma 3.2. For any $1 \le i \le m$ and $\Sigma_i = \sum_{1 \le i \le m, i \ne i} a_i a_i^*$,

$$\left\| \mathbb{E} T(\boldsymbol{x}) - m \,\mathbb{E} \left(\frac{1}{1 + \operatorname{tr}(\Sigma_i^{-1})} \Sigma_i^{-1} \right) \mathbb{E} g_i(\boldsymbol{x}) \right\| < Cn/m$$
(12)

$$\left\| \boldsymbol{z}^* \, \mathbb{E} \, T(\boldsymbol{x}) - m \boldsymbol{z}^* \, \mathbb{E} \left(\frac{1}{1 + \operatorname{tr}(\Sigma_i^{-1})} \Sigma_i^{-1} \right) \mathbb{E} \, g_i(\boldsymbol{x}) \right\| < C n \sqrt{n} / m$$
 (13)

Lemma 3.3. For g(x) defined in (3), there exists C > 0 such that

$$\Pr(\|g(x)\| > Ctm) < \exp(-t^2).$$

Lemma 3.4. There exists C > 0 such that for all $1 \le i \le n$,

$$\mathbb{E}[\|T(\boldsymbol{x}) - \mathbb{E}T(\boldsymbol{x})\|^2] < Cn/m, \text{ and } \operatorname{Var}[\boldsymbol{z}^*T(\boldsymbol{x})] < C/m.$$

We first prove Theorem 2.4, with the proofs of lemmas deferred.

Proof of Theorem 2.4. Applying the Chebyshev's inequality to Lemma 3.4, we have that with probability at least $1 - 2/\log n^2$, we have

$$||T(\boldsymbol{x}) - \mathbb{E}T(\boldsymbol{x})|| < C\sqrt{n}\log n/\sqrt{m}, ||\boldsymbol{z}^*T(\boldsymbol{x}) - \boldsymbol{z}^*\mathbb{E}T(\boldsymbol{x})|| < C\log n/\sqrt{m}.$$
(14)

In addition, $\mathbb{E}\left(\frac{1}{1+\operatorname{tr}(\Sigma_i^{-1})}\Sigma_i^{-1}\right)$ is a scalar matrix and (17) implies that with probability 1/2, the largest singular value and the smallest singular value of Σ_i are both in the order of 1/m, so there exists some c=O(1) such that its diagonal entries are larger than c/m.

Lemma 3.1 implies that angle between z^* and $g_i(x)$ satisfies

$$\frac{|\boldsymbol{z}^* \mathbb{E} g_i(\boldsymbol{x})|}{\|\mathbb{E} g_i(\boldsymbol{x})\|} = \sin\left(\theta(\boldsymbol{x}) + \tan^{-1}\frac{h'(\theta(\boldsymbol{x}))}{h(\theta(\boldsymbol{x}))}\right).$$

Combining it with $\|\mathbb{E} g_i(\boldsymbol{x})\| \ge 1$ (which follows from Lemma 3.1), $\mathbb{E}\left(\frac{1}{1+\operatorname{tr}(\Sigma_i^{-1})}\Sigma_i^{-1}\right) = \frac{c}{m}\mathbf{I}$ with c = o(1), (14), and Lemma 3.2,

$$\frac{|\boldsymbol{z}^*T(\boldsymbol{x})|}{\|T(\boldsymbol{x})\|} \ge \frac{c\sin\left(\theta(\boldsymbol{x}) + \tan^{-1}\frac{h'(\theta(\boldsymbol{x}))}{h(\theta(\boldsymbol{x}))}\right) - C\frac{\log n}{\sqrt{m}}}{c + C\frac{\sqrt{n}\log n}{\sqrt{m}}}.$$

Then Theorem 2.4 is proved by applying $\theta(T(\boldsymbol{x})) = \sin^{-1}\left(\frac{|\boldsymbol{z}^*T(\boldsymbol{x})|}{\|T(\boldsymbol{x})\|}\right)$.

3.1 Proof of Auxiliary Lemmas for Theorem 2.4

Proof of Lemma 3.1. The proof is based on the observation that $g_i(x)$ is the derivative of $|a_i^*x||a_i^*z|$. In particular, this work defines the derivatives of real valued functions over complex variables as follows: $\nabla f(x)$ is chosen such that

$$f(x + \Delta x) = f(x) + \operatorname{re}(\nabla f(x)^* \Delta x) + o(|\Delta x|).$$

Then we can define $G(\mathbf{x}) = \sum_{i=1}^{n} G_i(\mathbf{x})$ with $G_i(\mathbf{x}) = |\mathbf{a}_i^* \mathbf{x}|$. Then we have $g_i(\mathbf{x}) = \nabla G_i(\mathbf{x})$ and $g(\mathbf{x}) = \nabla G(\mathbf{x})$.

In addition, we can calculate $\mathbb{E} G_i(\boldsymbol{x})$. Since the expectation is invariant to unitary transformations of \boldsymbol{x} and \boldsymbol{z} and $\boldsymbol{\theta}(\boldsymbol{x}) = \sin^{-1}(\frac{\|\boldsymbol{x}^*\boldsymbol{z}\|}{\|\boldsymbol{x}\|\|\|\boldsymbol{z}\|})$, WLOG we may phase \boldsymbol{z} so that $\boldsymbol{x}^*\boldsymbol{z}$ is nonnegative and assume that $\boldsymbol{z} = (1, 0, \dots, 0)$ and $\boldsymbol{x} = (\sin(\theta), \cos(\theta), 0, \dots, 0)$. Then it is clear that

$$\mathbb{E}[G_i(\boldsymbol{x})] = \mathbb{E}_{[a_1, a_2] \sim CN(0, \mathbf{I})} \left[|a_1| |a_1 \sin \theta + a_2 \cos \theta| \right] = h(\theta).$$

Since $\mathbb{E}[G_i(\boldsymbol{x})]$ only depends on the $\theta(\boldsymbol{x})$ and $\|\boldsymbol{x}\|$, its derivative is only nonzero at two directions: \boldsymbol{x} and the direction where $\theta(\boldsymbol{x})$ changes most. Since the function G_i has the property $G_i(\boldsymbol{x} + t\boldsymbol{x}) = (1+t)G_i(\boldsymbol{x})$, we have

$$\boldsymbol{x}^* \nabla \mathbb{E}[G_i(\boldsymbol{x})] = \mathbb{E}[G_i(\boldsymbol{x})].$$

By definition, d is the direction where $\theta(x)$ changes most, that is, $d = \arg \max_{\|y\|=1, y \in \mathbb{C}^n} \frac{\theta(x+ty)-\theta(x)}{t}$, and $\theta(x+td) = \theta(x) + t + O(t^2)$. Combining it with $\|x+td\| = \|x\| + O(t^2)$, we have

$$d^*\nabla \mathbb{E}[G_i(\boldsymbol{x})] = h'(\theta)_{\theta = \theta(\boldsymbol{x})}.$$

Combining the above observations together, Lemma 3.1 is proved.

Proof of Lemma 3.2. The proof of Lemma 3.2 is based on an upper bound of $\|\Sigma^{-1}\|$ for $\Sigma = A^*A$. To start, we apply the result from [24, Theorem 1.1] that for any for any $n \times n$ complex normal matrix A,

$$\Pr\left(\sigma_{\min}(\mathbf{A}) \le t\sqrt{n}\right) < t. \tag{15}$$

For any $m \times n$ complex normal matrix \boldsymbol{A} , we denote its smallest singular value by $\sigma_{\min}(\boldsymbol{A})$. Since \boldsymbol{A} contains $\lfloor \frac{m}{n} \rfloor$ independent submatrices of size $n \times n$, and $\sigma_{\min}(\boldsymbol{A})$ is larger than the smallest singular value of any submatrix of \boldsymbol{A} , we have

$$\Pr\left(\sigma_{\min}(\mathbf{A}) \le t\sqrt{n}\right) < t^{\left\lfloor \frac{m}{n} \right\rfloor},\tag{16}$$

We may also apply the result from [10, Theorem II.13] that for any $m \times n$ matrix Γ that is i.i.d. sampled from real Gaussian distribution CN(0,1), we have

$$\Pr\left(\sqrt{m} + \sqrt{n} + t \ge \sigma_1(\Gamma) \ge \sigma_n(\Gamma) \ge \sqrt{m} - \sqrt{n} - t\right) > 1 - \exp(-t^2/2).$$

Combining it with $\sigma_n(\mathbf{A}) \geq \sigma_n(\operatorname{im}(\mathbf{A}))$ and $\sigma_1(\mathbf{A}) \leq \sigma_1(\operatorname{re}(\mathbf{A})) + \sigma_1(\operatorname{im}(\mathbf{A}))$,

$$\Pr\left\{\sigma_n(\mathbf{A}) \ge \frac{1}{\sqrt{2}}(\sqrt{m} - \sqrt{n} - t), \ \sigma_1(\mathbf{A}) \le \sqrt{2}(\sqrt{m} + \sqrt{n} + t)\right\} > 1 - 2\exp(-t^2/2).$$
 (17)

As a result, we have

$$\Pr\left(\sigma_{\min}(\mathbf{A}) \le t\right) \le \min\left(\frac{t^{\lfloor \frac{m}{n} \rfloor}}{\sqrt{n}}, 2\exp\left(-\frac{(\sqrt{m} - \sqrt{n} - t\sqrt{2})^2}{2}\right)\right)$$
(18)

$$\leq \begin{cases} \frac{t}{\sqrt{n}} \left\lfloor \frac{m}{n} \right\rfloor, & \text{if } t < \exp(-n) \\ 2\exp\left(-\frac{(\sqrt{m} - \sqrt{n} - t\sqrt{2})^2}{2}\right), & \text{if } t \geq \exp(-n). \end{cases}$$
(19)

Now let us estimate the upper bound of $\mathbb{E} \|\Sigma^{-1}\|^2$. Since $\|\Sigma^{-1}\| = \sigma_{\min}(A)^{-2}$, so

$$\mathbb{E} \|\Sigma^{-1}\|^{2} \leq \frac{8}{m^{2}} + \int_{t=1/m^{2}}^{\infty} \Pr(\|\Sigma^{-1}\|^{2} > t) \leq \frac{8}{m^{2}} + \int_{t=8/m^{2}}^{\infty} \Pr(\sigma_{\min}(\mathbf{A}) < \frac{1}{\sqrt{t}}) dt$$

$$\leq \frac{8}{m^{2}} + \int_{t=8/m^{2}}^{\exp(n/2)} 2 \exp\left(-\frac{(\sqrt{m} - \sqrt{n} - \sqrt{2/t})^{2}}{2}\right) dt + \int_{t=\exp(n/2)}^{\infty} \frac{1}{\sqrt{tn}} dt$$

$$\leq \frac{8}{m^{2}} + 2 \exp(n/2) \exp\left(-\frac{(\sqrt{m}/2 - \sqrt{n})^{2}}{2}\right) + \exp(-n/4) \leq \frac{C}{m^{2}},$$

where the last two steps uses the assumption that m > Cn and $n > C \log m$. In addition, for any fixed $n \times n$ matrix Σ , Hanson-Wright inequality [20]

$$\Pr\left(|\boldsymbol{a}_{i}^{*} \Sigma \boldsymbol{a}_{i} - \operatorname{tr}(\Sigma)| > t\right) \leq 2 \exp\left[-c \min\left(\frac{t^{2}}{\|\Sigma\|_{F}^{2}}, \frac{t}{\|\Sigma\|}\right)\right]$$

implies

$$\Pr\left(|\boldsymbol{a}_{i}^{*}\boldsymbol{\Sigma}\boldsymbol{a}_{i} - \operatorname{tr}(\boldsymbol{\Sigma})| > t\sqrt{n}\|\boldsymbol{\Sigma}\|\right) \leq 2\exp\left[-c\min(t^{2}, t\sqrt{n})\right]. \tag{20}$$

Applying the Sherman–Morrison formula.

$$T(\boldsymbol{x}) = \Sigma^{-1} \sum_{i=1}^{m} g_i(\boldsymbol{x}) = \sum_{i=1}^{m} [\Sigma_i^{-1} - \frac{\Sigma_i^{-1} \boldsymbol{a}_i \boldsymbol{a}_i^* \Sigma_i^{-1}}{1 + \boldsymbol{a}_i^* \Sigma_i^{-1} \boldsymbol{a}_i}] g_i(\boldsymbol{x}) = \sum_{i=1}^{m} \frac{1}{1 + \boldsymbol{a}_i^* \Sigma_i^{-1} \boldsymbol{a}_i} \Sigma_i^{-1} g_i(\boldsymbol{x}),$$

we have

$$\left\| \mathbb{E} T(\boldsymbol{x}) - \sum_{i=1}^{m} \mathbb{E} \left(\frac{1}{1 + \operatorname{tr}(\Sigma_{i}^{-1})} \Sigma_{i}^{-1} \right) \mathbb{E} g_{i}(\boldsymbol{x}) \right\| = m \left\| \mathbb{E} \left[\left(\frac{1}{1 + \boldsymbol{a}_{i}^{*} \Sigma_{i}^{-1} \boldsymbol{a}_{i}} - \frac{1}{1 + \operatorname{tr}(\Sigma_{i}^{-1})} \right) \Sigma_{i}^{-1} g_{i}(\boldsymbol{x}) \right] \right\|$$

$$\leq m \mathbb{E} \left\| \left(\frac{1}{1 + \boldsymbol{a}_{i}^{*} \Sigma_{i}^{-1} \boldsymbol{a}_{i}} - \frac{1}{1 + \operatorname{tr}(\Sigma_{i}^{-1})} \right) \Sigma_{i}^{-1} g_{i}(\boldsymbol{x}) \right\| \leq m \mathbb{E} \left\| \left(\boldsymbol{a}_{i}^{*} \Sigma_{i}^{-1} \boldsymbol{a}_{i} - \operatorname{tr}(\Sigma_{i}^{-1}) \right) \Sigma_{i}^{-1} g_{i}(\boldsymbol{x}) \right\|, \quad (21)$$

where the last inequality follows from the fact that

$$\left| \frac{1}{1 + \boldsymbol{a}_i^* \boldsymbol{\Sigma}_i^{-1} \boldsymbol{a}_i} - \frac{1}{1 + \operatorname{tr}(\boldsymbol{\Sigma}_i^{-1})} \right| \leq \left| \boldsymbol{a}_i^* \boldsymbol{\Sigma}_i^{-1} \boldsymbol{a}_i - \operatorname{tr}(\boldsymbol{\Sigma}_i^{-1}) \right|.$$

Applying [2, Proposition 2.2(1)], for any t > 1, with probability $1 - t^2 \exp(-t^2 + 1)$, $|\boldsymbol{a}_i^*\boldsymbol{z}| < t$ and with probability $1 - t^{2n} \exp(-(t^2 - 1)n)$, $||\boldsymbol{a}_i|| < t\sqrt{n}$, which means that with probability $1 - t^{2n} \exp(-(t^2 - 1)n) - t^2 \exp(-t^2 + 1)$, $||g_i(\boldsymbol{x})|| < t^2\sqrt{n}$. Combining it with the (20), the RHS of (21) can be estimated by

$$m \mathbb{E} \left\| \left(\boldsymbol{a}_{i}^{*} \boldsymbol{\Sigma}_{i}^{-1} \boldsymbol{a}_{i} - \operatorname{tr}(\boldsymbol{\Sigma}_{i}^{-1}) \right) \boldsymbol{\Sigma}_{i}^{-1} g_{i}(\boldsymbol{x}) \right\|$$

$$= m \mathbb{E}_{\{\boldsymbol{a}_{j}\}_{1 \leq j \leq m, j \neq i}} \left[\mathbb{E}_{\boldsymbol{a}_{i}} \left\| \left(\boldsymbol{a}_{i}^{*} \boldsymbol{\Sigma}_{i}^{-1} \boldsymbol{a}_{i} - \operatorname{tr}(\boldsymbol{\Sigma}_{i}^{-1}) \right) \boldsymbol{\Sigma}_{i}^{-1} g_{i}(\boldsymbol{x}) \right\| \right]$$

$$\leq Cnm \mathbb{E}_{\{\boldsymbol{a}_{j}\}_{1 \leq j \leq m, j \neq i}} \|\boldsymbol{\Sigma}_{i}^{-1}\|^{2}.$$

Combining it with (18), we have (12):

$$\left| \mathbb{E} T(\boldsymbol{x}) - \sum_{i=1}^{m} \mathbb{E} \left(\frac{1}{1 + \operatorname{tr}(\Sigma_{i}^{-1})} \Sigma_{i}^{-1} \right) \mathbb{E} g_{i}(\boldsymbol{x}) \right| < C.$$

The proof of (13) is similar to the proof of (12), with the estimation of $||g_i(\boldsymbol{x})||$ replaced by $|\boldsymbol{z}^*g_i(\boldsymbol{x})|$. For $|\boldsymbol{z}^*g_i(\boldsymbol{x})|$ we have

$$|oldsymbol{z}^*g_i(oldsymbol{x})| = \left|oldsymbol{z}^*rac{oldsymbol{a}_i^*oldsymbol{z}}{oldsymbol{a}_i^*oldsymbol{x}}a_ioldsymbol{a}_i^*oldsymbol{z}
ight| = |oldsymbol{a}_i^*oldsymbol{z}|^2,$$

and $\boldsymbol{a}_i^* \boldsymbol{z} \sim CN(0,1)$, so with probability at least $1 - 2\exp(-t^2/2)$, $|\boldsymbol{a}_i^* g_i(\boldsymbol{x})| < t^2$.

Proof of Lemma 3.3. Let $\operatorname{Sp}(\boldsymbol{x}, \boldsymbol{z})$ be the two-dimensional subspace spanned by \boldsymbol{x} and \boldsymbol{z} , and $\boldsymbol{P}_{\operatorname{Sp}(\boldsymbol{x}, \boldsymbol{z})^{\perp}} \in \mathbb{C}^{n \times n - 2}$ be a projector matrix to the n - 2-dimensional subspace orthogonal to $\operatorname{Sp}(\boldsymbol{x}, \boldsymbol{z})$, then

$$\boldsymbol{P}_{\mathrm{Sp}(\boldsymbol{x},\boldsymbol{z})^{\perp}}g(\boldsymbol{x}) = \sum_{i=1}^{m} |\boldsymbol{a}_{i}^{*}\boldsymbol{z}| \frac{\boldsymbol{a}_{i}^{*}\boldsymbol{x}}{|\boldsymbol{a}_{i}^{*}\boldsymbol{x}|} \boldsymbol{P}_{\mathrm{Sp}(\boldsymbol{x},\boldsymbol{z})^{\perp}}\boldsymbol{a}_{i},$$

where $P_{\mathrm{Sp}(x,z)^{\perp}}a_i \in \mathbb{C}^{n-2}$ is i.i.d. sampled from $CN(0,\mathbf{I})$ and is independent with respect to $|a_i^*z| \frac{a_i^*x}{|a_i^*x|}$. As a result, $P_{\mathrm{Sp}(x,z)^{\perp}}g(x) \in \mathbb{C}^{n-2}$ is a vector whose elements are i.i.d. sampled from $CN(0,\sum_{i=1}^m |a_i^*z|^2)$.

Applying Hansen-Wright inequality [20], we have

$$\Pr(\|\boldsymbol{P}_{\mathrm{Sp}(\boldsymbol{x}, \boldsymbol{z})^{\perp}} g(\boldsymbol{x})\|^2 > 2tn \sum_{i=1}^{m} |\boldsymbol{a}_i^* \boldsymbol{z}|^2) < \exp(-Cnt^2),$$

and

$$\|P_{\mathrm{Sp}(m{x},m{z})}g(m{x})\| \leq \sum_{i=1}^n \|P_{\mathrm{Sp}(m{x},m{z})}m{a}_im{a}_i^*m{z}\| \leq \sum_{i=1}^n \|P_{\mathrm{Sp}(m{x},m{z})}m{a}_i\|^2.$$

In addition, Berstein's inequality implies that there exists C > 0 such that

$$\Pr(\sum_{i=1}^{n} |\boldsymbol{a}_{i}^{*}\boldsymbol{z}|^{2} > Ct) < \exp(-t^{2}), \quad \Pr(\sum_{i=1}^{n} \|\boldsymbol{P}_{\mathrm{Sp}(\boldsymbol{x},\boldsymbol{z})}\boldsymbol{a}_{i}\|^{2} > Ct) < \exp(-t^{2}).$$
 (22)

Combining these estimations together with

$$||g(x)|| \le ||P_{\text{Sp}(x,z)}g(x)|| + ||P_{\text{Sp}(x,z)^{\perp}}g(x)||$$

the lemma is proved.

Proof of Lemma 3.4. First, we apply the following Lemma, which is a straightforward generalization of the Tensorization of variance theorem [25, Theorem 2.3] to the complex setting:

Lemma 3.5. For complex random variables X_1, \dots, X_n and $f: \mathbb{C}^n \to \mathbb{C}$, we have

$$\operatorname{Var}[f(X_1, \dots, X_n)] \leq \mathbb{E}\left[\sum_{i=1}^n \operatorname{Var}_i(f(X_1, \dots, X_n))\right],$$

where Var_i is the variance of f with respect to the variable X_i only, the remaining variables being kept fixed.

Proof. Applying Var[f] = Var[re(f)] + Var[im(f)] and the same argument as in the proof of [25, Theorem 2.3] for both the real and the imaginary part, the lemma is proved.

Applying Lemma 3.5, denote the variance when $\{a_i\}_{i\neq j}$ are fixed by

$$\operatorname{Var}_{i}(\boldsymbol{z}^{*}T(\boldsymbol{x})),$$

then we have

$$\operatorname{Var}(\boldsymbol{z}^*T(\boldsymbol{x})) \leq \mathbb{E} \sum_{j=1}^{m} [\operatorname{Var}_j(\boldsymbol{z}^*T(\boldsymbol{x}))]. \tag{23}$$

Then

$$\begin{aligned} & \operatorname{Var}_{j}(\boldsymbol{z}^{*}T(\boldsymbol{x})) \leq [\boldsymbol{z}^{*}\boldsymbol{\Sigma}^{-1}\sum_{i=1}^{m}g_{i}(\boldsymbol{x}) - \boldsymbol{z}^{*}\boldsymbol{\Sigma}_{i}^{-1}\sum_{i=1,i\neq j}^{m}g_{i}(\boldsymbol{x})]^{2} \\ &= \left[\boldsymbol{z}^{*}\boldsymbol{\Sigma}^{-1}g_{j}(\boldsymbol{x}) - (1 + \boldsymbol{a}_{j}^{*}\boldsymbol{\Sigma}_{j}^{-1}\boldsymbol{a}_{j})^{-1}\boldsymbol{z}^{*}\boldsymbol{\Sigma}_{j}^{-1}\boldsymbol{a}_{j}\boldsymbol{a}_{j}^{*}\boldsymbol{\Sigma}_{j}^{-1}\sum_{i=1,i\neq j}^{m}g_{i}(\boldsymbol{x})\right]^{2} \\ &\leq 2\left[\boldsymbol{z}^{*}\boldsymbol{\Sigma}^{-1}\boldsymbol{a}_{j}\frac{|\boldsymbol{a}_{j}^{*}\boldsymbol{z}|}{|\boldsymbol{a}_{j}^{*}\boldsymbol{x}|}\boldsymbol{a}_{j}^{*}\boldsymbol{x}\right]^{2} + 2\left[\boldsymbol{z}^{*}\boldsymbol{\Sigma}_{j}^{-1}\boldsymbol{a}_{j}\boldsymbol{a}_{j}^{*}\boldsymbol{\Sigma}_{j}^{-1}\sum_{i=1,i\neq j}^{m}g_{i}(\boldsymbol{x})\right]^{2} \\ &\leq 4\left[\boldsymbol{z}^{*}\boldsymbol{\Sigma}_{j}^{-1}\boldsymbol{a}_{j}\frac{|\boldsymbol{a}_{j}^{*}\boldsymbol{z}|}{|\boldsymbol{a}_{j}^{*}\boldsymbol{x}|}\boldsymbol{a}_{j}^{*}\boldsymbol{x}\right]^{2} + 4\left[\frac{1}{1 + \boldsymbol{a}_{j}^{*}\boldsymbol{\Sigma}_{j}^{-1}\boldsymbol{a}_{j}}\boldsymbol{z}^{*}\boldsymbol{\Sigma}_{j}^{-1}\boldsymbol{a}_{j}\boldsymbol{a}_{j}^{*}\boldsymbol{\Sigma}_{j}^{-1}\boldsymbol{a}_{j}\frac{|\boldsymbol{a}_{j}^{*}\boldsymbol{z}|}{|\boldsymbol{a}_{j}^{*}\boldsymbol{x}|}\boldsymbol{a}_{j}^{*}\boldsymbol{\Sigma}_{j}^{-1}\sum_{i=1,i\neq j}^{m}g_{i}(\boldsymbol{x})\right]^{2} \\ &\leq 8\left[\boldsymbol{z}^{*}\boldsymbol{\Sigma}_{j}^{-1}\boldsymbol{a}_{j}|\boldsymbol{a}_{j}^{*}\boldsymbol{z}|\right]^{2} + 2\left[\boldsymbol{z}^{*}\boldsymbol{\Sigma}_{j}^{-1}\boldsymbol{a}_{j}\boldsymbol{a}_{j}^{*}\boldsymbol{\Sigma}_{j}^{-1}\sum_{i=1,i\neq j}^{m}g_{i}(\boldsymbol{x})\right]^{2}. \end{aligned}$$

Consider that when $\{a_i\}_{1 \leq i \leq n, i \neq j}$ are fixed and $a_j \sim CN(0, 1)$, then $z^* \Sigma_j^{-1} a_j \sim CN(0, \|z^* \Sigma_j^{-1}\|^2)$, $a_j^* z \sim CN(0, \|z\|^2) = CN(0, 1)$, and $a_j^* \Sigma_j^{-1} \sum_{i=1, i \neq j}^m g_i(x) \sim CN(0, \|\Sigma_j^{-1} \sum_{i=1, i \neq j}^m g_i(x)\|^2)$, so

$$\mathbb{E} \operatorname{Var}_{j}(\boldsymbol{z}^{*}T(\boldsymbol{x})) \leq C \mathbb{E} \left[\|\boldsymbol{z}^{*}\boldsymbol{\Sigma}_{j}^{-1}\|^{2} + \|\boldsymbol{z}^{*}\boldsymbol{\Sigma}_{j}^{-1}\|^{2} \|\boldsymbol{\Sigma}_{j}^{-1} \sum_{i=1, i \neq j}^{m} g_{i}(\boldsymbol{x})\|^{2} \right]$$

$$\leq C \mathbb{E} \left[\|\boldsymbol{\Sigma}_{j}^{-1}\|^{2} + \|\boldsymbol{\Sigma}_{j}^{-1}\|^{4} \|\sum_{i=1, i \neq j}^{m} g_{i}(\boldsymbol{x})\|^{2} \right].$$

Combining it with the estimation of $\|\Sigma_j^{-1}\|$ in (18) and the estimation of $\|\sum_{1\leq i\leq m, i\neq j}^m g_i(\boldsymbol{x})\|$ in Lemma 3.3 (note that the estimation of $\|\sum_{1\leq i\leq m, i\neq j}^m g_i(\boldsymbol{x})\|$ is identical to the estimation of $\|g(\boldsymbol{x})\| = \|\sum_{1\leq i\leq m}^m g_i(\boldsymbol{x})\|$), we have

$$\mathbb{E} \operatorname{Var}_{j}(\boldsymbol{z}^{*}T(\boldsymbol{x})) < C/m^{2}.$$

Applying (23), we have $Var[z^*T(x)] < C/m$.

Similarly, we can prove the other inequality by showing that any vector e_i , whose *i*-th element is 1 and other elements are zero, $Var[e_i^*T(x)] < C/m$.

4 Simulations

This section aims to verify the result in Theorem 2.4. In particular, we would like to investigate whether empirically, $\theta(\mathbf{x})$ and $\theta(T(\mathbf{x}))$ have the relation predicted by Theorem 2.4 and its proof:

$$\theta(T(\boldsymbol{x})) \approx \theta(\boldsymbol{x}) + \tan^{-1} \frac{h'(\theta(\boldsymbol{x}))}{h(\theta(\boldsymbol{x}))}.$$
 (24)

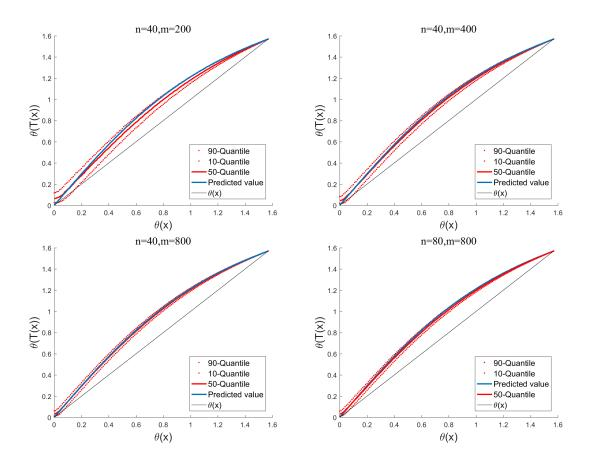


Figure 1: Comparison between the predicted and the empirical value of $\theta(T(\boldsymbol{x}))$, with various settings of (n, m).

For this purpose, we run simulations and compare the empirically observed $\theta(T(\boldsymbol{x}))$ and the predicted values. We run two simulations with different settings of n, m. For each setting and each $\theta(\boldsymbol{x})$, we repeat the alternating minimization algorithm randomly by 1000 times and visualize the 10%, 50%, 90% quantile of the observed $\theta(T(\boldsymbol{x}))$ in Figure 1, as well as the predicted value in (24). The figure clearly indicates that our predicted value is close to the empirical values, and as a result, $T(\theta(\boldsymbol{x})) > \theta(\boldsymbol{x})$ with high probability as long as $\theta(\boldsymbol{x})$ is not too small, which means that with high probability, the alternating minimization algorithm monotonically reduces the angle between the estimated and the underlying signal. In addition, the variance of the distribution of $\theta(T(\boldsymbol{x}))$ is shown to be on the order of $1/\sqrt{m}$.

5 Summary and Future Directions

This work analyzes the performance of the alternating minimization algorithm for phase retrieval. Theoretical analysis shows that the angle between the current iteration and the underlying signal is reduced at each iteration with high probability. Based on this observation, it is shown that alternating minimization in a batch setting with random initialization can recover the underlying signal as long as $m = O(n \log^5 n)$.

A future direction is the analysis of standard alternating minimization without the batch setting. Current work only analyzes the performance of phase retrieval per iteration, as discussed at the end of Section 2.5, it does not apply to the standard alternating minimization algorithm. We hope to find a way to uncouple the correlation between $\mathbf{x}^{(k)}$ and \mathbf{A} , to prove the conjecture that alternating minimization algorithm succeeds with m = O(n). It is also interesting to improve the probabilistic estimation in this work, for example, finding the exact value of C_0 and possibly remove the logarithmic factors from the current estimation.

6 Appendix

Proof of Lemma 2.3. Write it in terms of real variables, we have

$$h(\theta) = \mathbb{E}_{a_1, a_2, b_1, b_2 \sim N(0, 1)} \sqrt{a_1^2 + b_1^2} \sqrt{(a_1 \sin \theta + a_2 \cos \theta)^2 + (b_1 \sin \theta + b_2 \cos \theta)^2}$$
Using $(\sqrt{f(x)})'' = (\frac{1}{2}f(x)^{-1/2}f'(x))' = \frac{1}{2}f(x)^{-1/2}f''(x) - \frac{1}{4}f(x)^{-3/2}f'(x)^2$ and
$$[(a_1 \sin \theta + a_2 \cos \theta)^2 + (b_1 \sin \theta + b_2 \cos \theta)^2]'$$

$$= 2(a_1^2 - a_2^2 + b_1^2 - b_2^2)\sin \theta \cos \theta + 2(a_1a_2 + b_1b_2)(\cos^2 \theta - \sin^2 \theta)$$

$$[(a_1 \sin \theta + a_2 \cos \theta)^2 + (b_1 \sin \theta + b_2 \cos \theta)^2]''$$

$$= 2(a_1^2 - a_2^2 + b_1^2 - b_2^2)(\cos^2 \theta - \sin^2 \theta) - 8(a_1a_2 + b_1b_2)\cos \theta \sin \theta,$$

where

$$h''(\theta) = \mathbb{E} \frac{\sqrt{a_1^2 + b_1^2}}{[f(\theta)]^{\frac{3}{2}}} \Big[f(\theta) [(a_1^2 - a_2^2 + b_1^2 - b_2^2)(\cos^2 \theta - \sin^2 \theta) - 4(a_1 a_2 + b_1 b_2)\cos \theta \sin \theta]$$
$$- [(a_1^2 - a_2^2 + b_1^2 - b_2^2)\sin \theta \cos \theta + (a_1 a_2 + b_1 b_2)(\cos^2 \theta - \sin^2 \theta)]^2 \Big],$$

and

$$h''(0) = \mathbb{E} \frac{\sqrt{a_1^2 + b_1^2}}{[a_2^2 + b_2^2]^{\frac{3}{2}}} \Big[[a_2^2 + b_2^2][a_1^2 + b_1^2 - a_2^2 - b_2^2] - [a_1a_2 + b_1b_2]^2 \Big].$$

Using the fact that when $a_1^2 + b_1^2$ and $a_2^2 + b_2^2$ are fixed, then under this conditional distribution, $\mathbb{E}[a_1a_2 + b_1b_2]^2 = \frac{1}{2}[a_1^2 + b_1^2][a_2^2 + b_2^2]$, we have

$$h''(0) = \mathbb{E} \frac{\sqrt{a_1^2 + b_1^2}}{[a_2^2 + b_2^2]^{\frac{3}{2}}} \left[\frac{1}{2} [a_2^2 + b_2^2] [a_1^2 + b_1^2] - [a_2^2 + b_2^2]^2 \right]$$
$$= \mathbb{E} \frac{1}{2} [a_2^2 + b_2^2]^{-\frac{1}{2}} [a_1^2 + b_1^2]^{\frac{3}{2}} - \sqrt{a_1^2 + b_1^2} \sqrt{a_2^2 + b_2^2}.$$

Applying

$$\mathbb{E}(a_1^2 + b_1^2)^k = \frac{1}{\pi} \int_{x,y} (x^2 + y^2)^k e^{-x^2 - y^2} \, \mathrm{d}x \, \mathrm{d}y = 2 \int_{r=0}^{\infty} r^{2k+1} e^{-r^2} \, \mathrm{d}r = \int_{z=0}^{\infty} z^k e^{-z} \, \mathrm{d}z = \Gamma(k+1),$$

$$h''(0)=\frac{1}{2}\Gamma(\frac{1}{2})\Gamma(\frac{5}{2})-\Gamma(\frac{3}{2})^2=\frac{\pi}{8}>0.$$
 Using the fact that

$$h''(\varphi) = \frac{\mathrm{d}}{\mathrm{d}\theta} \mathbb{E} \sqrt{(-a_1 \sin \varphi + a_2 \cos \varphi)^2 + (-b_1 \sin \varphi + b_2 \cos \varphi)^2} \sqrt{(a_1 \sin \theta + a_2 \cos \theta)^2 + (b_1 \sin \theta + b_2 \cos \theta)^2} \Big|_{\theta=0}$$

and applying the same procedure as in the calculation of h''(0), we have

$$h''(\varphi) = \mathbb{E} \frac{\sqrt{(-a_1 \sin \varphi + a_2 \cos \varphi)^2 + (-b_1 \sin \varphi + b_2 \cos \varphi)^2}}{[a_2^2 + b_2^2]^{\frac{3}{2}}} \Big[[a_2^2 + b_2^2] [a_1^2 + b_1^2 - a_2^2 - b_2^2] - [a_1 a_2 + b_1 b_2]^2 \Big], \tag{25}$$

and as a special case,

$$h''(\frac{\pi}{2}) = \mathbb{E}\left[\frac{1}{2}[a_1^2 + b_1^2] - [a_2^2 + b_2^2]\right] = -\frac{1}{2}\Gamma(2) = -1.$$

Next, we will show that $h''(\theta)$ is well-defined and Lipschitz continuous. In fact, applying (25) and the fact that $(-a_1 \sin \varphi_1 + a_2 \cos \varphi_1)^2 - (-a_1 \sin \varphi_2 + a_2 \cos \varphi_2)^2 < |\varphi_1 - \varphi_2|^2 (a_1^2 + a_2^2)$,

$$\begin{split} |h''(\varphi_1) - h''(\varphi_2)| &\leq \mathbb{E} \left| \varphi_1 - \varphi_2 \right| \frac{\sqrt{a_1^2 + b_1^2} + \sqrt{a_2^2 + b_2^2}}{[a_2^2 + b_2^2]^{\frac{3}{2}}} \Big[[a_2^2 + b_2^2] [a_1^2 + b_1^2] + [a_2^2 + b_2^2]^2 + [a_1 a_2 + b_1 b_2]^2 \Big] \\ &\leq \mathbb{E} \left| \varphi_1 - \varphi_2 \right| \frac{\sqrt{a_1^2 + b_1^2} + \sqrt{a_2^2 + b_2^2}}{[a_2^2 + b_2^2]^{\frac{3}{2}}} \Big[\frac{3}{2} [a_2^2 + b_2^2] [a_1^2 + b_1^2] + [a_2^2 + b_2^2]^2 \Big]. \end{split}$$

Then we obtain the Lipschitz continuity of $h''(\theta)$ with Lipschitz factor given by

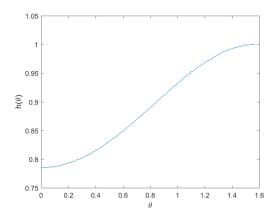
$$L = \mathbb{E} \frac{\sqrt{a_1^2 + b_1^2} + \sqrt{a_2^2 + b_2^2}}{[a_2^2 + b_2^2]^{\frac{3}{2}}} \left[\frac{3}{2} [a_2^2 + b_2^2] [a_1^2 + b_1^2] + [a_2^2 + b_2^2]^2 \right] = \frac{3}{2} \Gamma(\frac{1}{2}) \Gamma(\frac{5}{2}) + \Gamma(2).$$

Then to prove for all $0 < \theta < \pi/2$, $h'(\theta) \ge c \min(\theta, \pi/2 - \theta)$, it is sufficient to verify that

$$\min_{\frac{\pi}{16L} < \theta < \frac{\pi}{2} - \frac{1}{2L}} h'(\theta) > c \text{ for some } c > 0.$$
(26)

Since $h''(\pi/2) = -1$ and $h''(\theta)$ has a Lipschitz factor L, $h'(\theta)$ is also Lipschitz continuous with a Lipschitz factor $1 + \pi L$. Therefore, (26) can be verified by numerically by checking a few values of $h'(\theta)$ in the interval $\frac{\pi}{16L} < \theta < \frac{\pi}{2} - \frac{1}{2L}$. More specifically, it is sufficient to verify that for $\theta = \frac{\pi}{16L}, \frac{\pi}{16L} + \delta, \frac{\pi}{16L} + 2\delta, \cdots, \frac{\pi}{2} - \frac{1}{2L}, h'(\theta) > c + \delta/(1 + \pi L)$. Using a computer with $\delta = 1/10$, it is verified as shown in Figure 2.

Based on the Lipschitz continuity of $h'(\theta)$ we can verify the Lipschitz continuity of h in $[0, \pi/2]$. Using a similar procedure as above, we can show that there exists c' > 0 such that $\min_{0 \le \theta < \pi/2} h(\theta) < c'$, by checking a few functional values of $h(\theta)$ for $\theta \in [0, \pi/2]$.



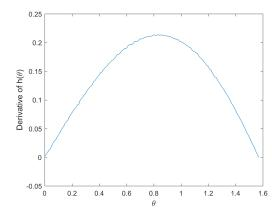


Figure 2: $h(\theta)$ and $h'(\theta)$, calculated from the average of 10^6 simulations.

To visualize Lemma 2.3, we randomly reproduce 10^6 samples of (a_1, a_2) , calculate the average values of $h(\theta)$ and $h'(\theta)$ and plot them in Figure 2. The right figure verifies that Lemma 2.3 holds. We remark that if a_1 and a_2 are sampled from real Gaussian distribution N(0,1), then $h(\theta) = \frac{1}{\pi}[2\theta \sin \theta + 2\cos \theta]$, but in the complex setting, the calculation is more complicated and there is no known explicit formula.

References

- [1] S. Bahmani and J. Romberg. Phase Retrieval Meets Statistical Learning Theory: A Flexible Convex Relaxation. In A. Singh and J. Zhu, editors, *Proceedings of the 20th International Conference on Artificial Intelligence and Statistics*, volume 54 of *Proceedings of Machine Learning Research*, pages 252–260, Fort Lauderdale, FL, USA, 20–22 Apr 2017. PMLR.
- [2] A. Barvinok. Math 710: Measure Concentration, 2005.
- [3] H. H. Bauschke, P. L. Combettes, and D. R. Luke. Hybrid projection—reflection method for phase retrieval. J. Opt. Soc. Am. A, 20(6):1025–1034, Jun 2003.
- [4] T. T. Cai, X. Li, and Z. Ma. Optimal rates of convergence for noisy sparse phase retrieval via thresholded wirtinger flow. *Ann. Statist.*, 44(5):2221–2251, 10 2016.
- [5] E. J. Candès and X. Li. Solving quadratic equations via phaselift when there are about as many equations as unknowns. *Foundations of Computational Mathematics*, 14(5):1017–1026, 2014.
- [6] E. J. Candès, X. Li, and M. Soltanolkotabi. Phase retrieval via wirtinger flow: Theory and algorithms. *IEEE Transactions on Information Theory*, 61(4):1985–2007, April 2015.
- [7] E. J. Candès, T. Strohmer, and V. Voroninski. Phaselift: Exact and stable signal recovery from magnitude measurements via convex programming. *Communications on Pure and Applied Mathematics*, 66(8):1241–1274, 2013.
- [8] A. Chai, M. Moscoso, and G. Papanicolaou. Array imaging using intensity-only measurements. *Inverse Problems*, 27(1):015005, 2011.

- [9] Y. Chen and E. Candes. Solving random quadratic systems of equations is nearly as easy as solving linear systems. In C. Cortes, N. D. Lawrence, D. D. Lee, M. Sugiyama, and R. Garnett, editors, *Advances in Neural Information Processing Systems 28*, pages 739–747. Curran Associates, Inc., 2015.
- [10] K. Davidson and S. Szarek. Local operator theory, random matrices and Banach spaces. In Lindenstrauss, editor, *Handbook on the Geometry of Banach spaces*, volume 1, pages 317–366. Elsevier Science, 2001.
- [11] J. R. Fienup. Reconstruction of an object from the modulus of its fourier transform. *Opt. Lett.*, 3(1):27–29, Jul 1978.
- [12] J. R. Fienup. Phase retrieval algorithms: a comparison. Appl. Opt., 21(15):2758–2769, Aug 1982.
- [13] R. W. Gerchberg and W. O. Saxton. A practical algorithm for the determination of the phase from image and diffraction plane pictures. *Optik (Jena)*, 35:237+, 1972.
- [14] T. Goldstein and C. Studer. PhaseMax: Convex Phase Retrieval via Basis Pursuit. 2016.
- [15] D. Gross, F. Krahmer, and R. Kueng. A partial derandomization of phaselift using spherical designs. *Journal of Fourier Analysis and Applications*, 21(2):229–266, 2015.
- [16] P. Hand and V. Voroninski. An Elementary Proof of Convex Phase Retrieval in the Natural Parameter Space via the Linear Program PhaseMax. 2016.
- [17] P. Hand and V. Voroninski. Corruption Robust Phase Retrieval via Linear Programming. dec 2016.
- [18] S. Marchesini, Y.-C. Tu, and H.-T. Wu. Alternating projection, ptychographic imaging and phase synchronization. *Applied and Computational Harmonic Analysis*, 41(3):815 851, 2016.
- [19] P. Netrapalli, P. Jain, and S. Sanghavi. Phase retrieval using alternating minimization. *IEEE Transactions on Signal Processing*, 63(18):4814–4826, Sept 2015.
- [20] M. Rudelson and R. Vershynin. Hanson-wright inequality and sub-gaussian concentration. *Electron. Commun. Probab.*, 18:9 pp., 2013.
- [21] Y. Shechtman, Y. C. Eldar, O. Cohen, H. N. Chapman, J. Miao, and M. Segev. Phase retrieval with application to optical imaging: A contemporary overview. *IEEE Signal Processing Magazine*, 32(3):87–109, May 2015.
- [22] M. Soltanolkotabi. Structured signal recovery from quadratic measurements: Breaking sample complexity barriers via nonconvex optimization. feb 2017.
- [23] J. Sun, Q. Qu, and J. Wright. A geometric analysis of phase retrieval. In 2016 IEEE International Symposium on Information Theory (ISIT), pages 2379–2383, July 2016.
- [24] T. Tao and V. Vu. Random matrices: the distribution of the smallest singular values. *Geometric and Functional Analysis*, 20(1):260–297, 2010.
- [25] R. van Handel. Probability in high dimension. Technical report, Princeton University, 2014.

- [26] I. Waldspurger. Phase retrieval with random gaussian sensing vectors by alternating projections. *IEEE Transactions on Information Theory*, 64(5):3301–3312, May 2018.
- [27] I. Waldspurger, A. d'Aspremont, and S. Mallat. Phase recovery, maxcut and complex semidefinite programming. *Mathematical Programming*, 149(1):47–81, 2015.
- [28] G. Wang and G. Giannakis. Solving random systems of quadratic equations via truncated generalized gradient flow. In D. D. Lee, M. Sugiyama, U. V. Luxburg, I. Guyon, and R. Garnett, editors, *Advances in Neural Information Processing Systems 29*, pages 568–576. Curran Associates, Inc., 2016.
- [29] H. Zhang, Y. Chi, and Y. Liang. Provable non-convex phase retrieval with outliers: Median truncated wirtinger flow. In *Proceedings of the 33rd International Conference on International Conference on Machine Learning Volume 48*, ICML'16, pages 1022–1031. JMLR.org, 2016.
- [30] H. Zhang and Y. Liang. Reshaped wirtinger flow for solving quadratic system of equations. In D. D. Lee, M. Sugiyama, U. V. Luxburg, I. Guyon, and R. Garnett, editors, Advances in Neural Information Processing Systems 29, pages 2622–2630. Curran Associates, Inc., 2016.