Leading Neutrons From Polarized Proton-Nucleus Collisions

B. Z. Kopeliovich^{a)}, I. K. Potashnikova^{b)} and Ivan Schmidt^{c)}

Departamento de Física, Universidad Técnica Federico Santa María; and Centro Científico-Tecnológico de Valparaíso; Casilla 110-V, Valparaíso, Chile

> ^{a)}Corresponding author: boris.kopeliovich@usm.cl ^{b)}irina.potashnikova@usm.cl ^{c)}ivan.schmidt@usm.cl

Abstract. Leading neutron production on protons is known to be subject to strong absorptive corrections, which have been under debate for a long time. On nuclear targets these corrections are significantly enhanced and push the partial cross sections of neutron production to the very periphery of the nucleus. As a result, the *A*-dependences of inclusive and diffractive neutron production turn out to be similar. The mechanism of π - a_1 interference, which successfully explained the observed single-spin asymmetry of neutrons in polarized pp interactions, is extended here to polarized *pA* collisions. Corrected for nuclear effects it explains quite well the magnitude and sign of the asymmetry A_N observed in inelastic events, resulting in a violent break up of the nucleus. However the excessive magnitude of A_N observed in the diffractive sample, remains a challenge.

NEUTRON PRODUCTION IN THE VICINITY OF PION POLE

Pions are known to have a large coupling with nucleons, therefore pion exchange is important in the processes with iso-spin flip, like $p \rightarrow n$. Measurements with polarized proton beams supply more detailed information about the interaction dynamic.

The process $p + p(A) \rightarrow n + X$, with a large fractional light-cone momentum, $z = p_n^+/p_p^+$, of neutrons produced in the proton beam direction, is known to be related to the iso-vector Reggeons (π , ρ , a_2 , a_1 , etc.) [1], as is illustrated in figure 1, where the amplitude squared and summed over the final states X (at a fixed invariant mass M_X) is expressed via the Reggeon-proton total cross section at the c.m. energy M_X .

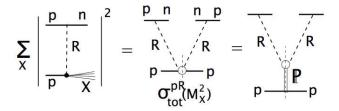


FIGURE 1. The cross section of neutron production is proportional to the total Reggeon-proton cross section, which at large M_X^2 is dominated by Pomeron exchange.

At high energies of colliders (RHIC, LHC) $M_X^2 = s(1-z)$ is so large (except at inaccessibly small 1-z), that the cross section $\sigma_{tat}^{pR}(M_X^2)$ is dominated by Pomeron exchange, as is illustrated in figure 1.

The couplings of iso-vector Reggeons with natural parity (ρ, a_2) to the proton are known to be predominantly spin-flip [2], so they can be neglected, because we are interested here in small transverse momenta of neutrons, $p_T \rightarrow 0$. Only unnatural parity Reggeons (π, a_1) , having large spin non-flip couplings contribute in the forward direction.

The pion term reads [1],

$$z \left. \frac{d\sigma^B(pA \to nX)}{dz \, dq_T^2} \right|_{\pi} = f_{\pi/p}(z, q_T, q_L) \, \sigma_{tot}^{\pi^+ A}(s' = M_X^2), \tag{1}$$

where $f_{\pi/p}(z, q_T, q_L)$ is the pion flux in the proton,

$$f_{\pi/p}(z, q_T, q_L) = |t| G_{\pi^+ pn}^2(t) |\eta_{\pi}(t)|^2 \left(\frac{\alpha'_{\pi}}{8}\right)^2 (1-z)^{1-2\alpha_{\pi}(t)}.$$
(2)

Here q_T is the neutron transverse momentum; $q_L = m_N(1-z)/\sqrt{z}$; $-t = q_L^2 + q_T^2/z$; and $G_{\pi^+pn}(t)$ is the effective π -N vertex function [3, 1].

The amplitude of the process includes both non-flip and spin-flip terms [1],

$$A_{p \to n}^{B}(\vec{q}, z) = \bar{\xi}_{n} \left[\sigma_{3} q_{L} + \frac{1}{\sqrt{z}} \vec{\sigma} \cdot \vec{q}_{T} \right] \xi_{p} \phi^{B}(q_{T}, z),$$
(3)

The superscript B here and in (1) means that this is the Born approximation, and then the higher order re-scattering corrections, usually called absorption, are ignored. The procedure of inclusion of the absorptive corrections on the amplitude level was developed in [1, 4]. First, the amplitude is Fourier transformed to impact parameter representation, where the absorptive effect is just a multiplicative suppression factor. Then the absorption corrected amplitude is Fourier transformed back to momentum representation. The effects of absorption turn out to be different for the nonflip and spin-flip terms in the amplitude. Here we skip the details of this procedure, which was described in detail in [1, 4, 5]. In accordance with the spin structure of the amplitude, the resulting cross section gets contributions from the non-flip and spin-flip terms,

$$z \left. \frac{d\sigma(pp \to nX)}{dz \, dq_T^2} \right|_{\pi} = \sigma_0^{\pi}(z, q_T) + \sigma_s^{\pi}(z, q_T) \,, \tag{4}$$

which were calculated in [1].

Leading neutrons from pA collisions

A natural extension of equation (1) to nuclear targets has the form,

$$z \frac{d\sigma(pA \to nX)}{dz \, dq_T^2 \, d^2 b_A} \bigg|_{\pi} = f_{\pi/p}(z, q_T) \frac{d\sigma_{tot}^{\pi A}(M_X^2)}{d^2 b_A} S_{NA}(b_A), \tag{5}$$

where b_A is the impact parameter of pA collision; $S_{NA}(b_A)$ is the additional nuclear absorption factor described below.

This expression can be interpreted as interaction of the projectile Fock component $|\pi^+n\rangle$ with the target, sharing the proton light-cone momentum in fractions z and (1 - z) respectively. While the pion interacts inelastically with the target, the spectator neutron has to remain intact, i.e. has to survive propagation through the nucleus.

The partial total pion-nucleus cross section in Eq. (5) can be evaluated in the Glauber approximation,

$$\frac{\sigma_{tot}^{\pi A}(M_X^2)}{d^2 b_A} \bigg|_{Gl} \approx 2 \operatorname{Re} \left\{ 1 - e^{-\frac{1}{2} \sigma_{tot}^{\pi N}(M_X^2) T_A(b_A)} \right\},$$
(6)

where $T_A(b_A) = \int_{-\infty}^{\infty} d\zeta \rho_A(b_A, \zeta)$, is the nuclear thickness function; $\rho_A(b_A, \zeta)$ is the nuclear density. Correspondingly, the neutron survival factor in (5) reads,

$$S_{NA}(b_A)\Big|_{Gl} \approx \frac{e^{-\sigma_{in}^{NN}(zs)T_A(b_A)} - e^{-\sigma_{in}^{DN}(s)T_A(b_A)}}{T_A(b_A)[\sigma_{in}^{PN}(s) - \sigma_{in}^{nN}(zs)]} \approx e^{-\sigma_{in}^{NN}(s)T_A(b_A)}.$$
(7)

The Gribov corrections [6] are also included implicitly in all our calculations. They are known to make the nuclear matter more transparent for propagation of hadrons [7, 8] and affect both factors in (5), suppressing $\sigma_{tot}^{\pi N}$ and increasing $S_{NA}(b_A)$. We calculate the Gribov corrections to all orders of multiple interactions by employing the dipole representation, as is described in [7, 8, 9, 10].

The specifics of measurements of forward neutrons in the PHENIX experiment was supplemented by the Beam-Beam Counters (BBC), detecting charged particles in two pseudo-rapidity intervals $3.0 < |\eta| < 3.9$. The results of measurements of forward neutrons are presented for different samples of events: (i) inclusive neutron production; (ii) neutrons associated with multi-particle production (one or both BBCs are fired); (iii) "might be" rapidity gap diffractive production of neutrons (both BBCs are vetoed).

If BBC are fired by multi-particle production, one should modify equation (5) replacing,

$$2\left[1 - e^{-\frac{1}{2}\sigma_{iot}^{\pi N}T_A(b_A)}\right] \Rightarrow 1 - e^{-\sigma_{in}^{\pi N}T_A(b_A)}$$
(8)

If BBC are vetoed, one can think about the diffractive channels $p + A \rightarrow n\pi^+ + A^*$, which escape detection in the BBC. Then instead of the total πA cross section in (5), one should be restricted to the elastic and quasi-elastic channels, replacing,

$$2\left[1 - e^{-\frac{1}{2}\sigma_{tot}^{\pi N}T_{A}(b_{A})}\right] \Rightarrow \left[1 - e^{-\frac{1}{2}\sigma_{tot}^{\pi N}T_{A}(b_{A})}\right]^{2} + \sigma_{el}^{\pi N}T_{A}(b_{A}) e^{-\sigma_{in}^{\pi N}T_{A}(b_{A})}$$
(9)

The results of Glauber model calculations, including Gribov corrections, of the partial cross sections for $pAu \rightarrow nX$ at $\sqrt{s} = 200$ GeV, are plotted in the left pane of figure 2. The upper and lower curves correspond to inclusive and diffractive production respectively. Apparently, strong absorption allows neutron production only on nuclear periphery.

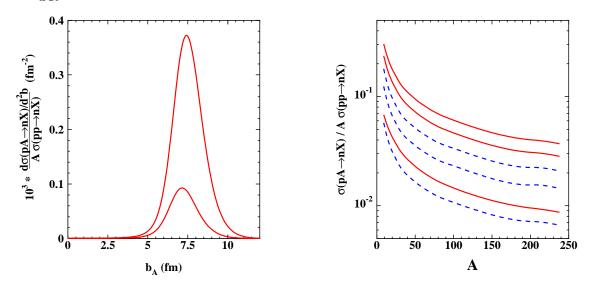


FIGURE 2. Left: Partial cross sections for inclusive (upper curve) and diffractive (bottom curve) neutron production in pAu collisions at $\sqrt{s} = 200 \text{ GeV}$. Right: b_A -integrated cross sections, normalized by the pp cross section of leading neutron production. The solid and dashed curves correspond to both pAu and pPb collisions at $\sqrt{s} = 200 \text{ GeV}$ respectively. The three curves in each set from top to bottom correspond to inclusive, inelastic and diffractive neutron production, respectively.

Single-spin asymmetry

A_N in polarized $pp \rightarrow nX$

Both spin amplitudes in equation (3) have the same phase factor, $\eta_{\pi}(t) = i - ctg [\pi \alpha_{\pi}(t)/2]$. Therefore, in spite of the presence of both spin-flip and non-flip amplitudes, no single-spin asymmetry associated with pion exchange is possible in the Born approximation. Even the inclusion of absorptive corrections leave the spin effects miserably small [11] compared to data [12, 13].

A plausible candidate to produce a sizeable spin asymmetry is a_1 meson exchange, since a_1 can be produced by pions diffractively. However, this axial-vector resonance is hardly visible in diffractive channels $\pi + p \rightarrow 3\pi + p$, which are dominated by $\pi\rho$ in the 1⁺S wave. The $\pi\rho$ invariant mass distribution forms a pronounced narrow peak at $M_{\pi\rho} \approx m_{a_1}$ (due to the Deck effect [14]). Although in the dispersion relation for the amplitude this channel corresponds to a cut, it can be represented as an effective pole \tilde{a}_1 [11]. In the crossed channel, $\pi\rho$ exchange corresponds to a Regge cut, with known intercept and slope of the Regge trajectory [11].

The expression for the single-spin asymmetry arising from π - \tilde{a}_1 interference was derived in [11] and has the form,

$$A_{N}^{(\pi-\tilde{a}_{1})}(q_{T},z) = q_{T} \frac{4m_{N} q_{L}}{|t|^{3/2}} (1-z)^{\alpha_{\pi}(t)-\alpha_{\tilde{a}_{1}}(t)} \frac{\operatorname{Im} \eta_{\pi}^{*}(t) \eta_{\tilde{a}_{1}}(t)}{|\eta_{\pi}(t)|^{2}} \left(\frac{d\sigma_{\pi p \to \tilde{a}_{1}p}(M_{X}^{2})/dt|_{t=0}}{d\sigma_{\pi p \to \pi p}(M_{X}^{2})/dt|_{t=0}}\right)^{1/2} \frac{g_{\tilde{a}_{1}}^{*}p_{n}}{g_{\pi^{+}pn}}.$$
(10)

The trajectory of the $\pi\rho$ Regge cut and the phase factor $\eta_{\tilde{a}_1}(t)$ are known from Regge phenomenology. The \tilde{a}_1NN coupling was evaluated in [11], based on PCAC and the second Weinberg sum rule, where the spectral functions of the vector and axial currents are represented by the ρ and the effective \tilde{a}_1 poles respectively. This leads to the following relations between the couplings,

$$\frac{g_{\tilde{a}_1NN}}{g_{\pi NN}} = \frac{m_{\tilde{a}_1}^2 f_{\pi}}{2m_N f_{\rho}} \approx \frac{1}{2},\tag{11}$$

where $f_{\pi} = 0.93m_{\pi}$ is the pion decay coupling; $f_{\rho} = \sqrt{2}m_{\rho}^2/\gamma_{\rho}$, and γ_{ρ} is the universal coupling, $\gamma_{\rho}^2/4\pi = 2.4$. The parameter-free calculations agree with the PHENIX data [12, 13], as is depicted in the left pane of figure 3.

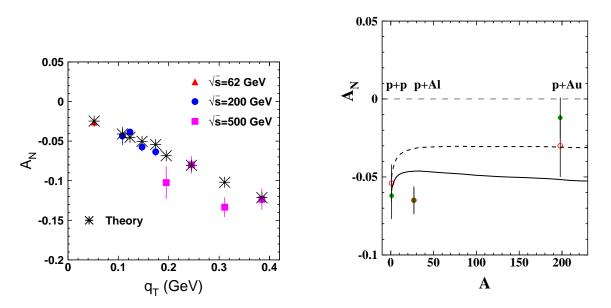


FIGURE 3. Left: Single-spin asymmetry A_N in polarized $pp \rightarrow nX$ at $\sqrt{s} = 200$ GeV vs neutron transverse momentum q_T . Data points from [12, 13] are self-explained, the stars show the results of the parameter-free calculations with proper kinematics [11]. Right: A_N in polarized $pA \rightarrow nX$ vs A at $\langle q_T \rangle = 0.115$ GeV and $\langle z \rangle = 0.75$. Full and open data points correspond to events with either both BBCs fired, or only one of them fired in the nuclear direction, respectively [15, 16, 17]. An attempt to model these two classes of events is presented by solid and dashed curves (see text).

A_N in polarized $pA \rightarrow nX$

The single-spin asymmetry on a nuclear target due to π - \tilde{a}_1 interference can be calculated with a modified equation (10), replacing

$$\frac{d\sigma_{\pi p \to \tilde{a}_1 p}(M_X^2)/dt|_{t=0}}{d\sigma_{\pi p \to \pi p}(M_X^2)/dt|_{t=0}} \Rightarrow \frac{d\sigma_{\pi A \to \tilde{a}_1 A}(M_X^2)/dt|_{t=0}}{d\sigma_{\pi A \to \pi A}(M_X^2)/dt|_{t=0}}$$
(12)

This replacement leads to the single-spin asymmetry, which can be presented in the form,

$$A_N^{pA \to nX} = A_N^{pp \to nX} \times \frac{R_1}{R_2} R_3, \tag{13}$$

where

$$R_{1} = \frac{1}{\sigma_{tot}^{\rho p}} \int d^{2}b \, e^{-\frac{1}{2}\sigma_{tot}^{\pi p}T_{A}(b)} \left[1 - e^{-\frac{1}{2}\sigma_{tot}^{\rho p}T_{A}(b)}\right] e^{-\frac{1}{2}\sigma_{tot}^{\rho p}T_{A}(b)},\tag{14}$$

represents the nuclear effects for coherent $\pi A \rightarrow \pi \rho A$;

$$R_{2} = \frac{2}{\sigma_{tot}^{\pi p}} \int d^{2}b \left[1 - e^{-\frac{1}{2}\sigma_{tot}^{\pi p}T_{A}(b)} \right] e^{-\frac{1}{2}\sigma_{tot}^{pp}T_{A}(b)},$$
(15)

is the nuclear factor for the denominator $\pi A \rightarrow \pi A$.

The factor $R_3 = \sigma_{tot}^{\pi A}/\sigma_{in}^{\pi A}$ takes into account the specific trigger on inelastic collisions, which fire both BBCs, otherwise it is fixed at $R_3 = 1$. The results corresponding to these two choices are plotted in the right pane of figure 3, by solid and dotted curves respectively. The difference of these two results reflects the big uncertainly in the physical interpretation of events with fired of vetoed BBCs. This can be improved by applying a detailed Monte-Carlo modelling. Nevertheless, our calculations reproduce reasonably well the results of measurements [15, 16, 17].

Summary

The previously developed methods of calculation of the cross section of leading neutron production in *pp* collisions, are extended to nuclear targets. The nuclear absorptive corrections are so strong that push the partial cross sections of leading neutron production to the very periphery of the nucleus. As a result, the *A*-dependences of inclusive and diffractive neutron production turn out to be similar.

The mechanism of π - a_1 interference, which successfully explained the observed single-spin asymmetry in polarized reaction $pp \rightarrow nX$, is extended to polarized pA collisions. Corrected for nuclear effects, it explains quite well the observed asymmetry A_N in inelastic events, when the nucleus violently breaks up. However, the large value and opposite sign of A_N observed in the diffractive sample, remains a challenge.

ACKNOWLEDGMENTS

We are thankful to Alexander Bazilevsky, Itaru Nakagawa and Minjung Kim for providing us with preliminary data and details of the measurements, as well as for numerous informative discussions. This work was supported in part by Fondecyt (Chile) grants 1130543, 1130549 and 1140842, by Proyecto Basal FB 0821 (Chile), and by CONICYT grant PIA ACT1406 (Chile).

REFERENCES

- [1] B. Z. Kopeliovich, I. K. Potashnikova, I. Schmidt and J. Soffer, Phys. Rev. D 78, 014031 (2008).
- [2] H. E. Haber and G. L. Kane, Nucl. Phys. B **129**, 429 (1977).
- [3] B. Kopeliovich, B. Povh and I. Potashnikova, Z. Phys. C 73, 125 (1996).
- [4] B. Z. Kopeliovich, I. K. Potashnikova, B. Povh and I. Schmidt, Phys. Rev. D 85, 114025 (2012).
- [5] B. Z. Kopeliovich, H. J. Pirner, I. K. Potashnikova, K. Reygers and I. Schmidt, Phys. Rev. D 91, 054030 (2015).
- [6] V. N. Gribov, Sov. Phys. JETP 29, 483 (1969) [Zh. Eksp. Teor. Fiz. 56, 892 (1969)].
- [7] B. Z. Kopeliovich, L. I. Lapidus and A. B. Zamolodchikov, JETP Lett. 33, 595 (1981) [Pisma Zh. Eksp. Teor. Fiz. 33, 612 (1981)].
- [8] B. Z. Kopeliovich, Phys. Rev. C 68, 044906 (2003).
- [9] B. Z. Kopeliovich, I. K. Potashnikova and I. Schmidt, Phys. Rev. C 73,034901 (2006).
- [10] B. Z. Kopeliovich, Int. J. Mod. Phys. A **31**, no. 28n29, 1645021 (2016).
- [11] B. Z. Kopeliovich, I. K. Potashnikova, I. Schmidt and J. Soffer, Phys. Rev. D 84, 114012 (2011).
- [12] A. Adare *et al.* [PHENIX Collaboration], Phys. Rev. D 88, 032006 (2013).
- [13] Y. Goto [PHENIX Collaboration], Phys. Part. Nucl. 45, 79 (2014).
- [14] R. T. Deck, Phys. Rev. Lett. **13**, 169 (1964).
- [15] A. Bazilevsky, a talk presented at the 6th International Workshop on High Energy Physics in the LHC Era, 6-12 January 2016, Valparaiso, Chile.
- [16] I. Nakagawa, a talk presented at the 5th International Conference on New Frontiers in Physics, 6-14 July 2016, Crete, Greece.
- [17] A. Bazilevsky," PHENIX recent results from polarized pp and pA collisions", presented at this conference.