NiCl₃ Monolayer: Dirac Spin-Gapless Semiconductor and Chern Insulator

Junjie He,[†] Xiao Li^{*,§}, Pengbo Lyu,[†] Petr Nachtigall^{*,†}

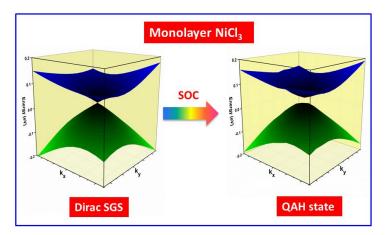
[†]Department of Physical and Macromolecular Chemistry, Faculty of Science, Charles University in Prague, 128 43 Prague 2, Czech Republic

[§]Department of Physics, University of Texas at Austin, Austin, TX, USA E-mail: <u>lixiao150@gmail.com</u>, <u>petr.nachtigall@natur.cuni.cz</u>

ABSTRACT

The great obstacle for practical applications of the quantum anomalous Hall (QAH) effect is the lack of suitable QAH materials (Chern insulators) with large non-trivial band gap, room-temperature magnetic order and high carrier mobility. The Nickle chloride (NiCl₃) monolayer characteristics are investigated herein using first-principles calculations. It is reported that NiCl₃ monolayers constitute a new class of Dirac materials with Dirac spin-gapless semiconducting and high-temperature ferromagnetism (~400K). Taking into account the spin-orbit coupling, the NiCl₃ monolayer becomes an intrinsic insulator with a large non-trivial band gap of ~24 meV, corresponding to an operating temperature as high as ~280K at which the quantum anomalous Hall effect could be observed. The calculated large non-trivial gap, high Curie temperature and single-spin Dirac states reported herein for the NiCl₃ monolayer lead us to propose that this material give a great promise for potential realization of a near-room temperature QAH effect and potential applications in spintronics. Last but not least the calculated Fermi velocities of Dirac fermion of about 4 × 10⁵ m/s indicate very high mobility in NiCl₃ monolayers.

KEYWORDS : 2D materials, Dirac cone, spin gapless semicondctor, density functional theory, Chern Insulator and Quantum anomalous Hall effect



TOC

1. Introduction

Chern insulator or Quantum anomalous Hall insulator is a novel topological phase of matter characterized by a finite Chern number and the spin-polarized helical edge electron states within the bulk band gap.¹ Without an external magnetic field, internal magnetic exchange interaction (ferromagnetic and antiferromagnetic order) can breaks time-reversal symmetry (TRS) together with opening a non-trivial spin-orbital coupling induced gap, giving rise to a quantized anomalous Hall conductivity.² The helical edge states are robust against defects and impurities and thus such materials are attractive for highly promising applications in low power consumption electronic and spintronics devices.² Introducing magnetic order in topological insulators (TIs) to break the TRS such as chromium-doped Bi₂Te₃,³ manganese doped HgTe quantum wells (QWs)⁴ etc. are therefore expected to be promising route for realizing the QAH effect. Very recently, the QAH effect have been observed experimentally in Cr doped topological insulator (Bi,Sb)₂Te₃ film⁵ in extremely low temperature (below 30 mK) due to a week magnetic coupling in doped Cr atoms and a small band gap. For practical applications it is crucial to search for QAH materials with the sizeable band gap, high Curie temperature (T_c) , as well as the high carrier mobility.⁶ Recently, a variety of QAH materials have been predicted by using impurities,^{3,4} adatoms,⁷ or chemical decorations⁸ of graphene-based and Bi-based materials, and also Metal-organic-framworks,^{9,10} interface structures¹¹,¹² and heterostructure materials (*i.e.* CrO₂/TiO₂, (Bi,Sb)₂Te₃/GdI₂, and double perovskites)^{13,14,15}. Most of these theoretically proposed materials for QHA effect show below the room-temperature T_c due to the week magnetic order or a small SOC-gap.

In recent years, spin-gapless semiconductors (SGSs), exhibiting a band gap in one of the spin channels and a zero band gap in the other, have received considerable attention due to their unique electronic properties and potential applications in novel spintronic devices.¹⁶ Dirac spin-gapless semiconductor (SGS) or Half semi-Dirac states, combining a single-spin massless Dirac fermions and half-semimetal with broken TRS, have been recently proposed for utilization of spin degree of electrons in Dirac materials.^{17,18,19,20} By spin-orbit coupling (SOC), the gap opening may trigger QAH isolator transition in only one spin channel, which have been predicted to be in a few system, such as transition-metal intercalatition into epitaxial graphene on SiC(0001),¹⁷ and CrO₂/TiO₂ herterstructure.¹⁴ The search for new member for Dirac SGS for realization of QAH effect is of great importance for both a fundamental interests and practical applications.

Transition metal trichlorides (TMHs), a family of layered materials with the general formula (TMCl₃) have novel electronic and magnetic properties.^{21,22,23,24,25} Among them, a relatively weakly interacting layers of a 3D RuCl₃ (dominated by van der Waals interactions) have been exfoliated into 2D materials from bulk phase recently ²⁶ and the first-principle calculation demonstrates the RuCl₃ monolayer is metallic. In particular, Zhou et. al.²⁷ have recently indicated that the mixed metal

chlorides (NiRuCl₆) are intrinsic half-metal antiferromagnets, which can lead towards the QAH effect in an antiferromagnetic order. Based on first principle calculations we found that the 2D NiCl₃ monolayer, as another member of TMH family, is intrinsic Dirac spin-gapless semiconductor with the high temperature ferromagnetism. When SOC is taken into account, a large gap opening is found to be 24 meV at the HSE06 level, giving rise to the quantum anomalous Hall states. We further confirm that the NiCl₃ monolayer has nontrivial topological Dirac-gap states characterized by a Chern number of C=-1 and chiral edge states. The physical origin of its QAH effect is due to both the intrinsic SOC and ferromagnetism of NiCl₃ monolayer. Our theoretical work leads us to proposal a pathway toward both the realization of a high temperature QAH effect and spintronics applications.

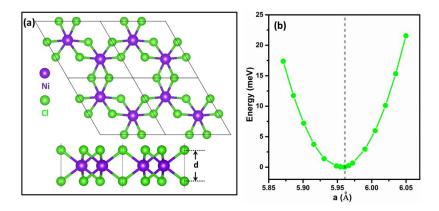


Figure 1: (a) The top and the side views of the optimized NiCl₃ monolayer. (b)Variation of total energy with the lattice constant.

3. Results and discussions

The structure of 2D NiCl₃ is shown in Figure 1a. Ni atoms form a 2d honeycomb lattice and each Ni atom bonded to six Cl atoms is in an octahedral environment. The dependence of total energy on the lattice constant of NiCl₃ monolayer is shown in Figure 1b. The lattice constant of 2D NiCl₃ is calculated to be 5.966 Å at the PBE level. The optimized bond length between Ni and Cl atoms d_{Ni-Cl} is

2.60 Å. The vertical distance between two halide planes is calculated to be 2.93 Å. The 2D Young's modulus for NiCl₃ monolayer is calculated as:¹⁷

$$Y_{2D} = A_0 \left(\frac{\partial^2 E}{\partial A^2}\right)_{A_0} = \frac{1}{2\sqrt{3}} \left(\frac{\partial^2 E}{\partial a^2}\right)_{a_0} \qquad , \tag{1}$$

where *E* is the total energy per unit cell of NiCl₃, *a* and *A* stand for the lattice constant and surface area, respectively. Thus calculated 2D Young's modulus (Figure 1b) is estimated to be 25 N/m for NiCl₃ monolayer, which is very close to the value obtained previously for V- and Cr-based Chloride^{23,24} and it is about 7% of the in-plane stiffness of the graphene (340 N/m). To further confirm the dynamic stability of NiCl₃ monolayers, its phonon spectra were calculated (Fig 2a). There is no negative frequency phonon in the whole Brillouin zone, indicating that the NiCl₃ monolayers are dynamically stable. Moreover, AIMD calculations carried out for 9 ps (with a time step of 3 fs) at 300K show clearly that the structure of NiCl₃ monolayer are nearly unchanged (Fig 2b), with the energy almost unchanged during the simulation, suggesting that the NiCl₃ monolayers are thermally stable at room temperature. Most importantly, the system remains magnetic throughout the simulation with an average magnetic moment of about 18 $\mu_{\rm B}$ supercell (2 $\mu_{\rm B}$ per unit cell) at 300 K, revealing that magnetic state of NiCl₃ is robust at the room temperature.

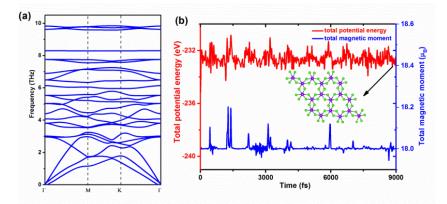


Figure 2: (a) Phonon band structures. (b) Total potential energy and total magnetic moment fluctuations of NiCl₃ as a function of simulation time (depicted in red and blue, respectively). The inset shows the corresponding structure after the simulation for 9 ps.

The NiCl₃ have spin-polarized ground states with a total magnetic moment of 2 μ_B per unit cell, corresponding to the d⁴↑³↓ spin configurations corresponding to Ni³⁺, which can be verified by the Bader charge analysis.²⁸ To determine the preferred magnetic ground state structures of NiCl₃ systems, the collinear FM and AFM states are considered. The FM states are the most stable magnetic configurations. The nearest-neighbor exchange-coupling parameters *J* (here the second and the third neighbor exchange-coupling are found to be one magnitude smaller than the nearest-neighbor) can be extracted by mapping the total energies of the systems with different magnetic structures to Ising model:

$$H_{spin} = -\sum_{i,j} J S_i \cdot S_j \qquad , \qquad (2)$$

where *S* is the net magnetic moment at the Ni site, *i* and *j* stand for the nearest Ni atoms. By mapping the DFT energies to the Heisenberg model, the *J* can be calculated based on the energy difference between ferromagnetic and antiferromagnetic order by using expression: $J = \Delta E/6S^2$. Calculated exchange coupling parameters of NiCl₃ is 89.6 meV.

The Curie temperature $T_{\rm C}$ is a key parameter for realization of the high temperature QAH effect and for spintronic applications. Based on the Weiss molecular-field theory (MFT), $T_{\rm C}$ can be simply estimated by following formula:

$$T_C = \frac{2zJS(S+1)}{3k_B} \qquad , \qquad (3)$$

where z = 3 is the number of nearest-neighboring Ni atoms in NiCl₃ monolayer, and k_B is the Boltzmann constant. Following Eq. (3) a Curie temperature of 520 K for NiCl₃ monolayer has been obtained. Because of the possible overestimation of T_C at the MFT level, MC simulations based on Ising model were also carried out. The MC simulation was performed on 80×80 2D honeycomb lattice using 10⁸ steps for each temperature. The specific heat capacity and magnetic moments are shown in Figure 3 as a function of temperature. It can be seen that the magnetic moment decrease to 0.8 μ_B at about 390 K and become 0 μ_B at 400 K. Therefore, the T_C value for NiCl₃ monolayers is estimated to be about 400 K. Such temperature is orders of magnitude higher than current experimental temperature for the experimentally observed QAH effect. We propose that the NiCl3 monolayers can be a potential candidate for the high temperature QAH effect in spintronic applications.

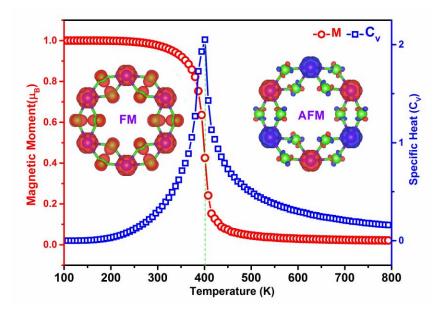


Figure 3: Variations of the average magnetic moment (red) and specific heat (blue) calculated for a NiCl₃ monolayer with respect to the temperature. Spin-polarized charge densities with spin directions for NiCl₃ are shown in insets (blue dotted areas depicts the spin up); iso-surface value of +/- 0.005 e/Å^3 shown.

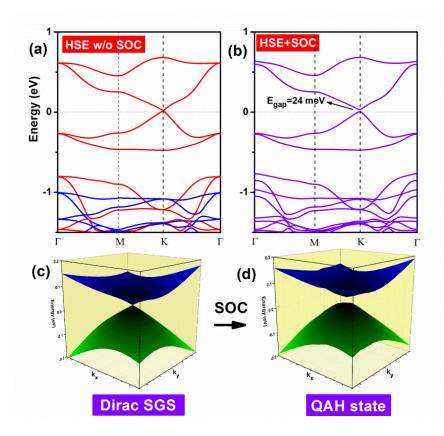


Figure 4: Band structures of 2D NiCl₃ (a) without SOC and (b) with SOC. The horizontal dotted lines indicate the Fermi level. The red and blue lines in (a) represent the spin up and spin down channels, respectively. The 3D band structures without(c) and with (d) SOC around the Fermi level in 2D k space are also presented.

The band structure of the NiCl₃ FM ground state is shown in Figure 4a. The spin-down channels of NiCl₃ possess a 4.09 eV band gap, whereas the spin-up shows a gapless semiconductor feature with a linear dispersion relation around the Fermi level. The spin-polarized massless Dirac fermions are found in the spin up channels of NiCl₃ at the high-symmetry K point of the Brillouin zone. The electronic structure of NiCl₃ show rather rare Dirac spin-gapless semiconductor, which can be used as a potential high-speed spin filter device. To further investigate the distribution of the linear dispersion relation in the Brillouin zone, the corresponding three dimensional band structure is also presented (Figure 4c).

The calculated Fermi velocities (v_F) of Dirac fermions are about 4×10^5 m/s for NiCl₃ monolayers, values that is approximately half of that found for graphene (8×10^5 m/s). The existence of spin-polarized Dirac fermions in one spin channel and large band gap in another channel constitute a great potential for applications in spintronics.

Dirac materials, such as graphene, silicone, germanene, etc. are characterized by Dirac states composed of *p*-orbitals with week spin-orbital coupling. Thus, SOC opens just a tiny gap, making them Z2 topological insulator with TRS protected edged states. However, the Dirac states of NiCl₃ are mainly derived from the Ni-*d* orbital. The larger SOC gap of Ni-*d* orbitals with the broken TRS may lead to Chern insulator and to the QAH effect. The SOC gap was calculated by relativistic HSE06+SOC calculations to be 24 meV (Figure 4), which sufficiently large for the QAH effect at the temperature smaller than 280 K. The Chern insulater states of in NiCl₃ monolayer can be confirmed by the non-zero Chern numbers (C) calculated from the *k*-space integral of the Berry curvature ($\Omega(\vec{k})$) of all the states below the Fermi level using the formula of Kubo:^{29,30,31}

$$C = \frac{1}{2\pi} \int_{BZ} \Omega(\vec{k}) d^2k \qquad (4)$$

$$\Omega(k) = \sum_{n < E_F} \sum_{m \neq n} 2 \operatorname{Im} \frac{\langle \psi_{n\bar{k}} | v_x | \psi_{n\bar{k}} \rangle \langle \psi_{n\bar{k}} | v_y | \psi_{n\bar{k}} \rangle}{\left(\varepsilon_{m\bar{k}} - \varepsilon_{n\bar{k}}\right)^2} \qquad .$$
(5)

 $\psi_{n\bar{k}}$ is the spinor Bloch wave function of band n with the corresponding eigenenergy $\varepsilon_{n\bar{k}}$. v_x and v_y are the i-th Cartesian components of velocity operator.

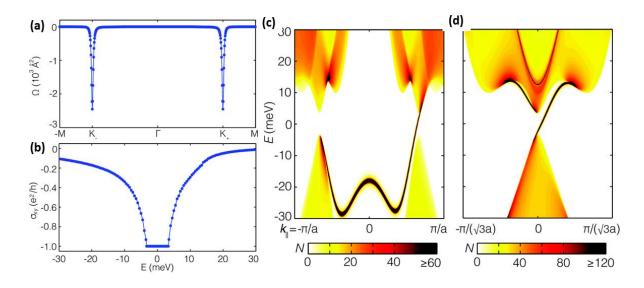


FIG. 5: (a) The distribution of the Berry curvature in momentum space for NiCl₃; (b) Anomalous Hall conductivity when the Fermi level is shifted around its original Fermi level; Calculated local density of states of edge states for (c) Zigzag and (d) armchair insulators. The edge states are calculated on the edge of a semi-infinite plane. The warmer colors (darker) represent higher local density of states at the edge.

The Berry curvature $\Omega(\bar{k})$ along the high-symmetry direction *M'-K-* Γ -*K'-M* shows two sharp spikes of the same sign located right at the *K* and *K'* points as shown in Fig 5a. By integrating the Berry curvature in the entire Brillouin zone, the calculated Chern number is C = -1 with a non-trivial topological states. As expected from the non-zero Chern number, the anomalous Hall conductivity shows a quantized charge Hall plateau of $\sigma_{xy} = Ce^2/h$ when the Fermi level is located in the insulating gap of the spin-up Dirac cone.

The existence of topologically protected chiral edge states is one of the most important consequences of the QAH state. To further reveal the nontrivial topological nature of NiCl₃ monolayer, we calculate the edge states of NiCl₃ monolayer with zigzag and armchair by Green's function based on

Wannier functions obtained from PBE calculations, which reduces the cost of calculation and do not change the topology of electronic structure, besides a smaller band of 7 meV. As shown in Fig. 5, the nontrivial edge states (dark line) connecting the valence and conduction bands cross the insulating gap of the Dirac cone. The appearance of only one chiral edge state is consistent with the calculated Chern number C = -1, confirming the nontrivial topological nature of NiCl₃ monolayer. Using 24 meV equivalent to 280 K as a rough estimate, the QAH effect in NiCl₃ is expected to be robust below 280 K. This is much higher than the QAH experimental temperature (<100 mK) for a Cr doped Bi₂Se₃ film.⁵ Furthermore, the FM ordering temperature as high as 400 K for NiCl₃ is large enough to retain the QAH phases in the above-mentioned temperature ranges. The single spin Dirac fermion mediated topological properties shows the NiCl₃ monolayer is the potential to generate the QAH effect.

Finally, the PDOS and orbital-projected band structure around Fermi level were calculated for NiCl₃ monolayer to gain insight into the origin of Chern insulator (Figure 6). The states near Fermi level have main contribution from the d_{xy} , d_{x}^{2-2} , d_{xz} and d_{yz} orbitals while the d_z^{2} orbital does not contribute significantly. Therefore only d_{xy} , $d_{x}^{2-2^{2}}$, d_{xz} and d_{yz} orbitals are presented in the orbital-projected band structure comparing HSE and HSE+SOC levels. Without SOC, the states of fermi level are mainly contributed by the mixed d_{xy} , and d_{xz} orbitals, while only a little weight of both d_{yz} and $d_{x}^{2-2^{2}}$ orbitals contributes to the states near the Fermi level. When the SOC is considered, the gap opens but the states around Fermi level are dominated by the contribution mainly from d_{yz} orbital. The d_{yz} orbital between CB and VB bands is clearly separated each other as Dirac point as shown in Fig. 6b, opening the global energy gap. The separation plays a key role in the reversal of d_{xz} and d_{yz} , leading to the Chern insulator in NiCl₃ monolayer. Such changing of orbital weight for *d* states is similar with the previously reported antiferromagnetic Chern insulator NiRuCl₆ sheet.²⁷

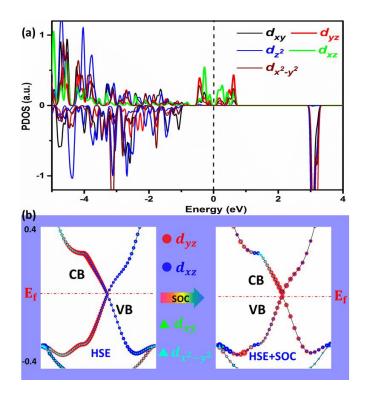


Figure 6: (a) The PDOS of Ni atoms calculated at HSE06 level. (b) The evolution of orbitalresolved band structures of NiCl3 monolayer without and with SOC.

4. Conclusions

The DFT calculations were used in a systematic investigation of the stability, and electronic and magnetic structures of NiCl₃ monolayers. The phonon calculations and ab initio molecular dynamics simulations suggest that single layers of NiCl₃ are dynamically ad thermally stable.. The NiCl₃ monolayers show the Dirac spin-gapless semiconducting characteristics and a high-temperature ferromagnetism. The Monte Carlo simulations based on the Ising model demonstrate that the Curie temperature of NiCl₃ monolayer is estimated to be as high as 400 K. In addition, a Fermi velocity (v_F) in NiCl₃ monolayer is calculated to be 4×10^5 m/s, which is comparable to graphene (8×10^5 m/s). Taking spin-orbit coupling into account, the NiCl₃ monolayer becomes an intrinsic quantum anomalous Hall insulator with a large non-trivial band gap of about 24 meV, corresponding to an operating

temperature of 280K. The large non-trivial gap, high Curie temperature and single-spin Dirac states for NiCl₃ monolayers give a rise to great expectation for both the realization of near room temperature QAH effect and potential application in spintronics.

Methods and computational details

All calculations were performed using the Vienna *ab initio* simulation package (VASP)^{32,33} within the generalized gradient approximation, using the Perdew-Burke-Ernzerhof (PBE) exchangecorrelation functional.³⁴ Interactions between electrons and nuclei were described by the projectoraugmented wave (PAW) method. The criteria of energy and atom force convergence were set to 10^{-6} eV and 0.001 eV/Å, respectively. A plane-wave kinetic energy cutoff of 500 eV was employed. The vacuum space of 15 Å along the NiCl₃ normal was adopted for calculations on monolayers. The Brillouin zone (BZ) was sampled using $15 \times 15 \times 1$ Gamma-centered Monkhorst-Pack grids for the calculations of relaxation and electronic structures. All electronic structure of the 2D NiCl₃ is employed the hybrid HSE06 functional. Furthermore, to exam the thermal stability of the NiCl₃, the *ab initio* molecular dynamics (AIMD) simulations at 300 K in a canonical ensemble are performed using the Nosé heat bath approach. A $3 \times 3 \times 1$ supercell of NiCl₃ monolayer was used in MD simulations. The phonon frequencies were calculated using a finite displacement approach as implemented in the PHONOPY code, in which a $2 \times 2 \times 1$ supercell and a displacement of 0.01 Å from the equilibrium atomic positions are employed.^{35,36} The electronic properties of the NiCl₃ monolayer obtained by VASP have been further reproduced by QUANTUM ESPRESSO package³⁷, with the norm-conserving pseudopotentials from the PS library³⁸ and a 120 Ry plane wave cutoff. Based on the Wannier functions obtained from the first-principles calculations in QUANTUM ESPRESSO,^{39,40,41} we construct the edge

Green's function of the semi-infinite NiCl₃ monolayer. The edge spectral density of states, computed by the edge Green's function, shows the energy dispersion of edge states.⁴² Berry curvature and the anomalous Hall conductivity are also calculated by Wannier interpolation.³⁶

Acknowledgments

This work was funded by the Czech Science Foundation Grant No. P106/12/G015 (Centre of Excellence). The calculations were partially performed at MetaCentrum and CERIT-SC computational facilities (MSM/LM 2010005 and OP VaVpI CZ. 1.05/3.2.00/08.0144). J.H. and P.L. acknowledge support from STARS Scholarship of Faculty of Science, Charles University in Prague.

References

¹ Haldane, F. D. M. Phys. Rev. Lett. **1988**, 61(18), 2015.

² Halperin, B. I. *Phys. Rev. B* **1982**, *25*(4), 2185.

³ Yu, R.; Zhang, W.; Zhang, H. J.; Zhang, S. C.; Dai, X.; Fang, Z. Science, 2010, 329(5987), 61-64.

⁴ Liu, C. X.; Qi, X. L.; Dai, X.; Fang, Z.; Zhang, S. C. Phys. Rev. Lett. 2008, 101(14), 146802.

⁵ Chang, C. Z.; Zhang, J.; Feng, X.; Shen, J.; Zhang, Z.; Guo, M.; Ji, Z. Q. *Science* **2013**, *340*(6129), 167-170.

⁶ Weng, H.; Yu, R.; Hu, X.; Dai, X.; Fang, Z. Advances in Physics 2015, 64(3), 227-282.

⁷ Zhang, H.; Lazo, C.; Blügel, S.; Heinze, S.; Mokrousov, Y. Phys. Rev. Lett. 2012, 108(5), 056802.

⁸ Wu, S. C.; Shan, G.; Yan, B. *Phys. Rev. Lett.* **2014**, *113*(25), 256401.

⁹ Dong, L.; Kim, Y; Er, D.; Rappe, A. M.; Shenoy, V. B. Phys. Rev. Lett. 2016, 116(9), 096601.

- ¹⁰ Wang, Z. F.; Liu, Z.; Liu, F. Phys. Rev. Lett. 2013, 110(19), 196801.
- ¹¹ Fu, H.; Liu, Z.; Lian, C.; Zhang, J.; Li, H.; Sun, J. T.; Meng, S. Phys. Rev. B 2016, 94(3), 035427.

¹² Garrity, K. F.; Vanderbilt, D. Phys. Rev. B 2014, 90(12), 121103.

- ¹³ Cook, A. M.; Paramekanti, A. Phys. Rev. Lett. 2014, 113(7), 077203.
- ¹⁴ Cai, T.; Li, X.; Wang, F.; Ju, S.; Feng, J. and Gong, C. D. Nano Lett. 2015, 15(10), 6434-6439.
- ¹⁵ Xu, G.; Wang, J.; Felser, C.; Qi, X. L.; Zhang, S. C. Nano Lett. 2015, 15(3), 2019-2023.
- ¹⁶ Wang, X. L. Phys. Rev. Lett. 2008, 100(15), 156404.
- ¹⁷ Pardo, V.; Pickett, W. E. *Phys. Rev. Lett.* **2009**, *102*(16), 166803.
- ¹⁸ Ishizuka, H.; Motome, Y. Phys. Rev. Lett. **2012**, 109(23), 237207.
- ¹⁹ Li, Y.; West, D.; Huang, H.; Li, J.; Zhang, S. B.; Duan, W. Phys. Rev. B **2015**, 92(20), 201403.
- ²⁰ Wang, X. L. arXiv preprint arXiv: **2016**,1607.06057.
- ²¹ McGuire, M. A.; Dixit, H.; Cooper V. R.; Sales, B. C. Chem. Mater., 2015, 27(2), 612-620.
- ²² Hillebrecht, H.; Schmidt, P. J.; Rotter, H. W.; Thiele, G.; Zönnchen, P.; Bengel H.; Whangbo, M. H. *J. Alloy. Compd.*, **1997**, *246*(1), 70-79.
- ²³ Hulliger, F. Springer Science & Business Media. **2012**
- ²⁴ He, J.; Ma, S.; Lyu, P.; Nachtigall, P. J. Mater. Chem. C 2016, 4(13), 2518-2526.
- ²⁵ Zhang, W. B.; Qu, Q.; Zhu, P.; Lam, C. H. J. Mater. Chem. C 2015, 3(48), 12457-12468.
- ²⁶ Miró, P.; Audiffred, M. Heine, T. Chem. Soc. Rev., 2014, 43(18), 6537-6554.

²⁷ Zhou, P.; Sun, C. Q.; Sun, L. Z. Two Dimensions Antiferromagnetic Chern Insulator NiRuCl₆. *Nano Lett.* **2016**, **DOI:** 10.1021/acs.nanolett.6b02701.

²⁸ Henkelman, G.; Arnaldsson, A.; J'lonsson, H. Comput. Mater. Sci. 2006, 36, 354 – 360.

²⁹ Thouless, D. J.; Kohmoto, M.; Nightingale, M. P.; Den Nijs, M. Phys. Rev. Lett. 1982, 49(6), 405.

³⁰ Yao, Y.; Kleinman, L.; MacDonald, A. H.; Sinova, J.; Jungwirth, T.; Wang, D. S.; Niu, Q. *Phys. Rev. Lett.* **2004**, *92*(3), 037204.

³¹ Xiao, D.; Chang, M. C.; Niu, Q. Rev. Mod. Phys. 2010, 82(3), 1959.

³² Kresse, G.; Jürgen, H. Phys. Rev. B 1993, 47(1), 558.

³³ Kresse, G.; Joubert, D. Phys. Rev. B **1999**, 59, 1758.

³⁴ Perdew, J. P.; Burke K.; Ernzerhof, M. Phys. Rev. Lett. 1996, 77, 3865..

³⁵ Parlinski, K.; Li, Z. Q.; Kawazoe, Y. Phys. Rev. Lett., 1997,78, 4063.

³⁶ Togo, A.; Oba, F.; Tanaka, I. *Phys. Rev. B* **2008**, *78*(13), 134106.

³⁷ Giannozzi, P. et al., J. Phys.: Condens. Matter **2009**, *21*, 395502; <u>http://www.quantum-espresso.org.</u>

³⁸ Pseudopotentials are available at http://qe-forge.org/gf/project/pslibrary.

³⁹ Marzari, N.; Vanderbilt, D. Phys. Rev. B 1997, 56(20), 12847.

⁴⁰ Mostofi, A.; Yates, J. R.; Lee, Y.-S.; Souza, I.; Vanderbilt, D.; Marzari, N. Comput. Phys. Commun. **2008**,178, 685.

⁴¹ Mostofi, A. A.; Yates, J. R.; Pizzi, G.; Lee, Y. S.; Souza, I.; Vanderbilt, D., & Marzari, N. Comput. Phys. Commun. **2014**, *185*(8), 2309-2310. ⁴² Sancho, M. L.; Sancho, J. L.; Rubio, J. J. Phys. F: Met. Phys. **1984**, *14*(5), 1205.