High order flow harmonics of identified hadrons in 2.76 A TeV Pb+Pb collisions

Hao-jie Xu,¹ Zhuopeng Li,¹ and Huichao Song^{1, 2, 3, *}

¹Department of Physics and State Key Laboratory of Nuclear Physics and Technology, Peking University, Beijing 100871, China

²Collaborative Innovation Center of Quantum Matter, Beijing 100871, China

³Center for High Energy Physics, Peking University, Beijing 100871, China

(Dated: March 7, 2022)

Using iEBE-VISHNU hybrid model with the AMPT initial conditions, we study the higher order flow harmonics of identified hadrons in 2.76 A TeV Pb+Pb collisions. Comparison with the recent ALICE measurements at 20-30% centrality shows that our calculations nicely describe the data below 2 GeV, especially for the v_2 , v_3 and v_4 mass-orderings among pions, kaons and protons. We also extended the calculations to other centrality bins, which presents similar mass-ordering patterns for these flow harmonics as the ones observed at 20-30% centrality. In the later part of this article, we explore the development of v_n mass ordering/splitting during the hadronic evolution through the comparison runs from iEBE-VISHNU hybrid model and pure hydrodynamics with different decoupling temperatures.

PACS numbers: 25.75.Ld, 25.75.Gz, 24.10.Nz

I. INTRODUCTION

It is widely believed that the quark-gluon plasma (QGP) has been created in relativistic heavy ion collisions at Relativistic Heavy Ion Collider (RHIC) and the Large Hadron Collider (LHC) [1-4]. The observation of strong collective flow and the successful description from hydrodynamics reveal that the QGP is strongly coupled and behaves as an almost perfect liquid [2-4]. With the development of viscous hydrodynamics and the related hybrid models, the elliptic flow, triangular flow and other higher order flow harmonics have been widely used to study and extract the transport properties of the QGP [5–22]. These higher order flow harmonics also reveal that the created QGP fireball strongly fluctuates event by event, which finally transforms into final state correlations of the produced hadrons after the collective expansion [20–31]. Meanwhile, other flow measurements. such as v_n in ultra-central collisions [32], the distributions of event-by-event flow harmonics [33], the correlations between flow angles [34], and the correlations between flow harmonics of different order [35, 36] etc., provide more information on the initial state fluctuations, which help to constrain the initial conditions of hydrodynamic simulation for a precise extraction of the QGP transport properties.

Besides these flow data of all charged hadrons, the elliptic flow of identified hadrons have also been extensively measured and studied at RHIC and the LHC [12, 37–44]. As a typical feather of the collective expansion, the mass ordering of elliptic flow among various hadron species has been observed in different colliding systems [37–41], which reflects the information of the hadronic evolution after the phase transition. Recently, the ALICE collaboration has measured the higher order flow harmonics of identified hadrons in ultra-central and semicentral Pb+Pb collisions at $\sqrt{s_{NN}} = 2.76$ TeV [45], which showed that $v_3(p_T)$ and $v_4(p_T)$ present similar mass ordering patterns among pions, kaons and protons as observed in the elliptic flow. It is thus the right time to systematically study these new flow measurements with sophisticated model calculations. In this paper, we will implement iEBE-VISHNU hybrid model that couples 2+1d viscous hydrodynamics to the hadron cascade model, together with the fluctuating AMPT initial conditions, to calculate $v_2(p_T)$, $v_3(p_T)$ and $v_4(p_T)$ of pions, kaons and protons in 2.76 A TeV Pb+Pb collisions. We will compare our model calculations with the recent ALICE measurements at 20-30% centrality and make predictions for other centrality bins. In the later part of this article, we will explore the development of v_n mass orderings/splittings during the hadronic evolution through the comparison runs from iEBE-VISHNU and from pure hydrodynamics decoupled at different temperatures.

II. SETUP

iEBE-VISHNU [46] is an event-by-event version of VISHNU hybrid model [47] which combines (2+1)dimensional viscous hydrodynamics (VISH2+1) [10, 48] to describe the QGP expansion with the hadron cascade model (UrQMD) [49, 50] to simulate the evolution of the hadronic matter. The transition between the macroscopic and microscopic approaches is determined by a switching temperature T_{sw} , which is set to 165MeV as used in Ref. [12, 42, 43]. For the hydrodynamic simulations, we input an equation of state (EoS) s95p-PCE constructed from combing the lattice EoS for the QGP phase with a partially chemical equilibrium EoS for the hadron resonance gas phase [51, 52].

In the published version of iEBE-VISHNU [46], the initial entropy density (energy density) profiles are generated from either MC-Glauber or MC-KLN model [53, 54].

^{*} Huichao Song: huichaosong@pku.edu.cn

- iEBE-VISHNU 10² П ALICE 10 10-20% 20-30% 30-40% 40-50% 10 (a) (b) (d) 0 0.5 1 1.5 0.5 1.5 0.5 1.5 0.5 1.5 2 1 1 1 $p_{_{T}}$ (GeV)

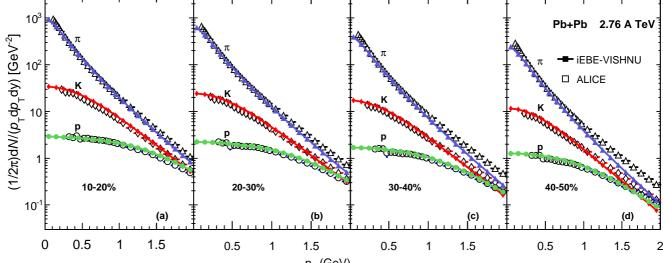
FIG. 1. (Color online) p_T -spectra of pions, kaons and protons in 2.76 A TeV Pb+Pb collisions at 10-20%, 20-30%, 30-40%and 40-50% centralities. The experimental data are taken from the ALICE paper [63], and the theoretical curves are calculated from iEBE-VISHNU with AMPT initial conditions.

Although, with these two initial conditions, the hybrid model simulations successfully describe the elliptic flow of all charged and identified hadrons at RHIC and the LHC [12, 42-44], they fail to simultaneously fit all the flow harmonics v_n (n=2-5) with one constant η/s and other fine tuned parameters [55, 56]. Recently, Ref. [57] has shown that, with the fluctuating initial conditions generated from AMPT, event-by-event viscous hydrodynamics (VISH2+1) could nicely describe the integrated and differential flow harmonics v_2 , v_3 , v_4 and v_5 of all charge hadrons in 2.76 A TeV Pb+Pb collisions. Following that paper [57], we implement a string melting AMPT model (version 2.21) 1 to generate the needed initial conditions. We assume the system reaches thermalization at the hydrodynamic starting time τ_0 . The corresponding initial energy density profiles in the transverses plane are constructed from the deposed energies of produced partons from AMPT (within space-time rapidity $|\eta_s| < 1$) with a Gaussian smearing [57, 59]:

$$\epsilon(x,y) = K \sum_{i} \frac{E_i^*}{2\pi\sigma^2 \tau_0 \Delta \eta_s} \exp\left(-\frac{(x-x_i)^2 + (y-y_i)^2}{2\sigma^2}\right)$$
(1)

where σ is the Gaussian smearing factor, E_i^* is the Lorentz invariant energy of the produced partons and Kis an additional normalization factor. Here, we neglect the initial flow 2 because one can not precisely construct both initial flow and initial energy density for (2+1)d hydrodynamics with an exact boost invariance from the (3+1)-d AMPT simulations without such boost invariance. We thus truncate the total produced partons of AMPT within $|\eta_s| < 1$ ($\Delta \eta_s = 2$) and then construct the needed boost invariant initial energy density profiles in the transverse plane according to Eq. (1).

In the following calculations, the hydrodynamic starting time τ_0 is set to 0.4 fm/c with the normalization factor K slightly tuned around 1 to fit the multiplicity and p_T spectra of all charged hadrons in the most central Pb+Pb collisions. We also find that, with the Gaussian smearing parameter and the specific shear viscosity respectively tuned to $\sigma = 0.6$ fm and $\eta/s = 0.08$, iEBE-VISHNU with AMPT initial conditions could simultaneously fit the differential flow harmonics $v_2(p_T)$, $v_3(p_T)$ and $v_4(p_T)$ of all charged hadrons at various centralities, especially from semi-central to semi-peripheral Pb+Pb collisions. For simplicity, we neglect the bulk viscosity, net baryon density, and heat conductivity as most of the hydrodynamics and hybrid model calculations at the LHC energies [18, 20–22, 42, 43]. Following Ref. [60], the differential flow harmonics of identified hadrons are calculated with the Q-cumulant methods [60-62] with a pseudo-rapidity gap $|\Delta \eta| > 0$.



¹ Following [58], the related parameters in AMPT are set as: Lund string fragmentation parameters a = 0.5 and b = 0.9, strong coupling constant $\alpha = 0.33$, and the screening mass $\mu = 3.2 \text{fm}^-$

 $^{^2}$ Using (3+1)-d ideal hydrodynamics, Pang and his collaborators

have demonstrated that initial flow from AMPT does not significantly influence the soft hadron data like the p_T -spectra and the elliptic flow [59].

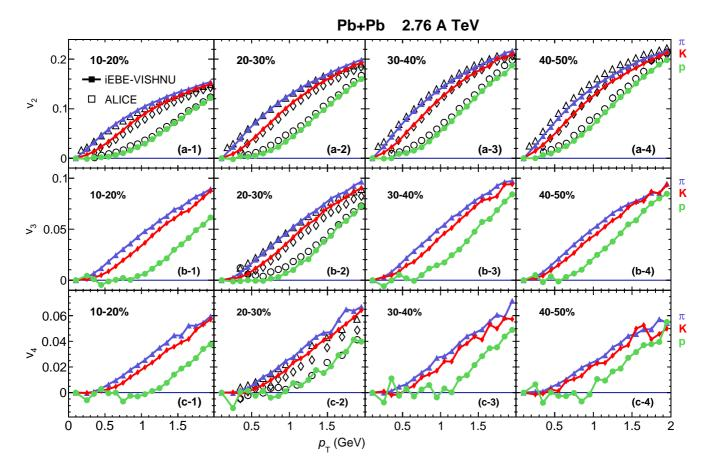


FIG. 2. (Color online) $v_n(p_T)$ (n = 2, 3, 4) of pions, kaons and protons in 2.76 A TeV Pb+Pb collisions at 10 - 20%, 20 - 30%, 30 - 40% and 40 - 50% centralities. The experimental data are from ALICE [41, 45], and the theoretical curves are calculated from iEBE-VISHNU with AMPT initial conditions.

III. RESULTS AND DISCUSSIONS

Fig. 1 shows the p_T -spectra of pions, kaons and protons in 2.76 A TeV Pb-Pb collisions at 10 - 20%, 20 - 30%, 30-40% and 40-50% centralities. After tuning the starting time τ_0 to 0.4 fm/c, iEBE-VISHNU with AMPT initial conditions nicely fits the ALICE data, especially for the slope of the p_T -spectra of various hadron species, which indicates that iEBE-VISHNU generates a proper amount of radial flow during its QGP and hadronic expansion. We have also noticed that the p_T -spectra of pions in our model calculations are slightly below the experiment data at 30-40% and 40-50% centralities because iEBE-VISHNU with AMPT initial conditions under-predicts the multiplicity of all charged hadrons in semi-peripheral and peripheral collisions ³. Fig. 2 shows the differential flow harmonics $v_2(p_T)$, $v_3(p_T)$ and $v_4(p_T)$ of pions, kaons and protons in 2.76 A TeV Pb-Pb collisions. The ALICE $v_2(p_T)$ data at 10-20%, 20-30% and 30-40% and 40-50% centralities are measured with the scalar product method with a pseudorapidity cut $|\Delta \eta| > 0.9$ [41]. The $v_3(p_T)$ and $v_4(p_T)$ data at 20-30% centrality bin are also from ALICE, but measured with the Q-cumulant method ($|\Delta \eta| > 0$). The theoretical curves are calculated from iEBE-VISHNU with AMPT initial conditions and the parameter sets described in Sec. II. Since this paper aims to study and predict the higher order flow harmonics of identified hadrons for the ALICE experiment, we calculate $v_n(p_T)$ from iEBE-VISHNU simulations with the Q-cumulant method

 $^{^3}$ Instead of using the empirical formula of AMPT to cut the centrality as used in [57, 58] (which gives better descriptions of the centrality-dependent soft hadron data with the typical AMPT parameter sets), we define the centrality bins from the distributions

of initial entropy, which leads to the slight under-predictions of multiplicity, spectra of all charged hadrons for semi-peripheral and peripheral collisions. Since the related effects on the differential flow are pretty small, we do not further fine-tuning the typical parameters inside AMPT [58] to achieve better descriptions for the centrality dependent multiplicity and spectra, but leave it to the future study.

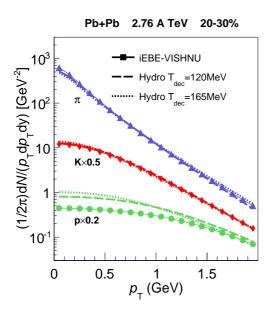


FIG. 3. (Color online) p_T -spectra of pions, kaons and protons in 2.76 A TeV Pb+Pb collisions at 20 - 30% centrality, calculated from iEBE-VISHNU and from VISH2+1 with $T_{dec} = 165$ MeV and $T_{dec} = 120$ MeV.

with a zero pseudorapidity cut $(|\Delta \eta| > 0)$ following Ref. [45].

For 20-30% centrality, these ALICE data in Fig. 2 show that $v_3(p_T)$ and $v_4(p_T)$ present similar mass orderings among pions, kaons and protons as the v_2 mass ordering once observed in different colliding systems at RHIC and the LHC⁴. With η/s and σ fine tuned to fit $v_n(p_T)$ of all charged hadrons, iEBE-VISHNU with AMPT initial conditions nicely describes $v_2(p_T)$, $v_3(p_T)$ and $v_4(p_T)$ of identified hadrons at 20-30% centrality, especially for the mass ordering among pions, kaons and protons. In Fig. 2, we also predict $v_3(p_T)$ and $v_4(p_T)$ of pions, kaons and protons at 10 - 20%, 30 - 40%, and 40 - 50% centrality bins, which show similar mass orderings patterns as calculated/measured at 20-30% centrality ⁵.

To explore in depth the development of flow anisotropy and its distribution among various hadron species during the hadronic evolution, we further calculate the p_T spectra and differential flow harmonics of identified hadrons

at 20-30% centrality with three comparison runs, using the same AMPT initial conditions and parameter sets: (1) / (2) viscous hydrodynamics simulations + resonance decays, with the decoupling temperature set to $T_{dec} = 165 \text{ MeV} / T_{dec} = 120 \text{ MeV}, (3) \text{ iebe-vishnu}$ simulations that combines viscous hydrodynamics with the UrQMD hadronic afterburner, which are the same simulations as presented in Fig. 1 and Fig. 2 for 20-30% centrality. Please note that $T_{dec} = 165$ MeV is also the switching temperature between the macroscopic and microscopic approaches in the iEBE-VISHNU simulations. With $T_{dec} = 165$ MeV, we therefore eliminate the hadronic evolution in the hydrodynamic simulations and concentrate on the flow developed in the QGP phase. For the hydrodynamic simulations with $T_{dec} = 120 \text{ MeV}$, the hadronic matter below T_c expands like a fluid, which keeps the local thermal equilibrium till the kinetic freezeout. Meanwhile, the specially constructed equation of state s95p-PCE maintains the partially chemical equilibrium of the system during the hadronic evolution. In contrast, iEBE-VISHNU below T_{sw} simulates the microscopic expansion of a hadron resonance gas with both scatter-

Fig. 3 shows that, for pure hydrodynamic simulations with EoS s95p-PCE, the calculated spectra of pions and kaons are not sensitive to the decoupling temperature T_{dec} , both of which are almost overlap with the counterparts from iEBE-VISHNU. The spectra of protons from hydrodynamic simulations become flatter as T_{dec} decreased from 165 MeV to 120 MeV, indicating the development of additional radial flow during the hadronic fluid expansion. The UrQMD hadronic evolution below T_{sw} also build up additional radial flow. Meanwhile, the baryon antibaryon annihilations tend to eat-up the (anti-)protons at lower- p_T . With these two factors, iEBE-VISHNU obtains a flatter and lower p_T spectra of protons when compared with the ones from pure hydrodynamic simulations.

ings and decays, which quickly evolves out of equilibrium

and finally becomes free-streaming hadrons in the very

late stage of evolution.

Fig. 4 presents the differential flow harmomics $v_2(p_T)$, $v_3(p_T)$ and $v_4(p_T)$ of identified hadrons in 20-30% Pb+Pb collisions, calculated from viscous hydrodynamics with $T_{dec} = 165 \text{ MeV}$ and $T_{dec} = 120 \text{ MeV}$, and from iEBE-VISHNU. In each panel, the theoretical calculations are respectively compared with the ALICE data. The iEBE-VISHNU results in the right panels are exactly the same as the corresponding ones shown in Fig.2, which nicely fit the ALICE data of pions, kaons and protons at 20-30% centrality. In contrast, pure hydrodynamics simulations without hadronic evolution $(T_{dec} = 165 \text{ MeV},$ left panels) under-predict the pion's v_2 , v_3 v_4 due to the insufficient flow anisotropy development in the QGP phase. Meanwhile, the smaller radial flow there (indicated by Fig. 3) also leads to smaller mass-splittings between pions and protons for different flow harmonics. With T_{dec} decreased to 120 MeV, the hydrodynamics simulations (middle panels) roughly fit the ALICE data for pions and show enhanced the mass-splittings between

⁴ The ALICE collaboration has also measured $v_n(p_T)$ of identified hadrons in ultra-central collisions at 0-1% centrality, which show similar mass ordering patterns as 20-30% centrality.

⁵ The flow harmonics in ultra-central collisions are very computational expansive for iEBE-VISHNU simulations. Previous studies have also shown that integrated v_n (n=2, 3, 4, 5, 6) of all charged hadrons can not be simultaneously fitted without further considering the effects from bulk viscosity, nucleon-nucleon correlations in the initial state, etc. [64]. Therefore, we will not further explore $v_n(p_T)$ of identified hadron at 0-1% centrality as already measured by ALICE in our current investigations.

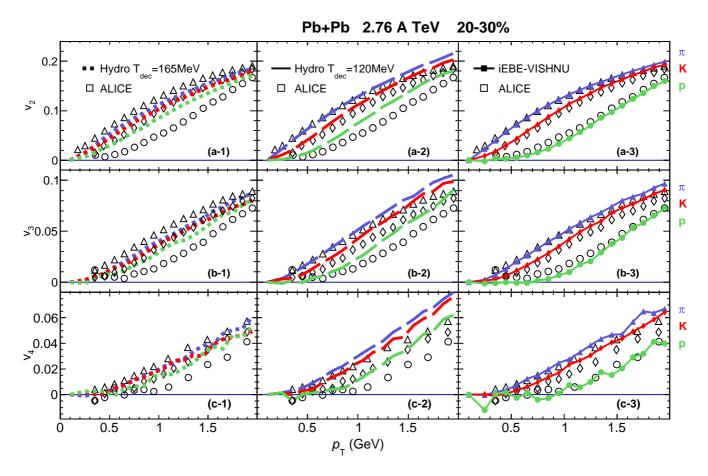


FIG. 4. (Color online) $v_n(p_T)$ (n = 2, 3, 4) of pions, kaons and protons in 2.76 A TeV Pb+Pb collisions at 20 - 30% centrality, calculated from VISH2+1 with $T_{dec} = 165$ MeV (left panels) and $T_{dec} = 120$ MeV (middle panels) and from iEBE-VISHNU (right panels).

pions and protons for v_2 , v_3 and v_4 due to the additional collective flow developed in the hadronic stage. However, the mass-splittings are still under-predicted when compared with the ALICE data since $v_2(p_T)$, $v_3(p_T)$ and $v_4(p_T)$ of protons are still well above the experimental data. Such situation is similar to the case of elliptic flow as found in Ref. [65], which showed that, although pure hydrodynamics could nicely fit many soft hadron data of all charged hadrons and pions, the elliptic flow of protons below 2 GeV are still over predicted in central and semi-central Pb+Pb collisions. A later calculations from VISHNU hybrid model [42] pointed out that the hadronic scatterings in the UrQMD evolution rebalance the generation of radial and elliptic flow, leading to improved descriptions of the proton v_2 as well as the mass-splitting of v_2 between pions and protons. The comparison runs in Fig. 4 here demonstrate that microscopic hadronic scatterings in iEBE-VISHNU are also important for the nice fit of $v_3(p_T)$ and $v_4(p_T)$ of protons, which leads to an improved description of the mass-splitting between pions and protons for these higher order flow harmonics.

IV. SUMMARY

Using the event-by-event VISHNU hybrid model iEBE-VISHNU that couples 2+1-d viscous hydrodynamics to the hadron cascade model UrQMD, together with the fluctuating AMPT initial conditions, we studied the p_T spectra, differential flow harmonics $v_2(p_T)$, $v_3(p_T)$ and $v_4(p_T)$ of identified hadrons in 2.76 A TeV Pb+Pb collisions. With fine tuned parameters, our model calculations nicely described the ALICE data at 20-30% centrality, especially for the mass-orderings among pions, kaons and protons. We also predicted the higher order flow harmonics of identified hadrons at other centrality bins, which showed a similar mass-ordering pattern as measured/calculated at 20-30% centrality.

We explore the development of v_n mass orderings/splittings during the hadronic evolution through the comparison runs from *iEBE-VISHNU* simulations and from pure hydrodynamic simulations decoupled at different temperatures. We found that, in pure hydrodynamics, the additional radial flow developed in the fluid-like hadronic phase could enhance mass splitting between pions and protons for all v_n (n=2, 3, 4). However, the protons data are still over-predicted there. In contrast, the microscopic hadronic scatterings in *iEBE-VISHNU* rebalance the generation of radial and anisotropy flow, leading to nice descriptions of the v_2 , v_3 and v_4 data for pions, kaons and protons.

At last, we would like to remind the interested readers that the past research on elliptic flow [42] has showed, although VISHNU hybrid model improves the description of elliptic flow for pions, kaons and protons from most central to semi-central collisions, it still slightly under-predicts the proton v_2 in semi-peripheral collisions. Further investigations on strange and multistrange hadrons [43, 44, 66] also showed that VISHNU simulations can not correctly reproduce all the v_2 mass orderings among various stable hadrons, especially for the mass ordering between protons and Lambdas. Currently, the ALICE collaboration only release the measurement of higher order flow harmonics of pions, kaons and protons in ultra-central (0-1%) and semi-central (20-30%) Pb+Pb

- I. Arsene et al. (BRAHMS Collaboration), Nucl. Phys. A757, 1 (2005); B. B. Back et al. (PHOBOS Collaboration), *ibid.*, p. 28; J. Adams et al. (STAR Collaboration), *ibid.*, p. 102; K. Adcox et al. (PHENIX Collaboration), *ibid.*, p. 184.
- M. Gyulassy, in Structure and dynamics of elementary matter, edited by W. Greiner et al., NATO science series II: Mathematics, physics and chemistry, Vol. 166 (Kluwer Academic, Dordrecht, 2004), p. 159-182 [arXiv:nuclth/0403032]; M. Gyulassy and L. McLerran, Nucl. Phys. A750, 30 (2005); E. V. Shuryak, *ibid.*, p. 64.
- [3] B. Muller and J. L. Nagle, Ann. Rev. Nucl. Part. Sci. 56, 93 (2006); B. Muller, J. Schukraft and B. Wyslouch, Ann. Rev. Nucl. Part. Sci. 62, 361 (2012).
- [4] P. Huovinen, in *Quark Gluon Plasma 3*, edited by R. C. Hwa and X. N. Wang (World Scientific, Singapore, 2004), p. 600 [nucl-th/0305064]; P. F. Kolb and U. Heinz, *ibid.*, p. 634 [nucl-th/0305084].
- [5] P. Romatschke, Int. J. Mod. Phys. E 19, 1 (2010).
- [6] U. Heinz and R. Snellings, Annu. Rev. Nucl. Part. Sci. 63, 123 (2013).
- [7] C. Gale, S. Jeon and B. Schenke, Int. J. Mod. Phys. A 28, 1340011 (2013).
- [8] H. Song, Nucl. Phys. A 904-905, 114c
 (2013),arXiv:1210.5778 [nucl-th]; Pramana 84, 703
 (2015).
- [9] P. Romatschke and U. Romatschke, Phys. Rev. Lett. 99, 172301 (2007); M. Luzum and P. Romatschke, Phys. Rev. C 78, 034915 (2008).
- [10] H. Song and U. Heinz, Phys. Lett. B658, 279 (2008);
 Phys. Rev. C 77, 064901 (2008); Phys. Rev. C 78, 024902 (2008).
- [11] K. Dusling and D. Teaney, Phys. Rev. C 77, 034905 (2008).
- [12] H. Song, S. A. Bass, U. Heinz, T. Hirano and C. Shen, Phys. Rev. Lett. **106**, 192301 (2011); Phys. Rev. C **83**, 054910 (2011).

collisions at $\sqrt{s_{NN}} = 2.76$ A TeV. In fact, extending the current measurements to various centrality bins and collision energies, and even to rarely produced strange and muti-strange hadrons will further test our model calculations, broadening our knowledge on the hot and evolving hadronic matter after the QCD phase transition.

ACKNOWLEDGMENTS

We thank R. S. Bhalerao, L. Pang and X. Zhu for valuable discussions. This work is supported by the NSFC and the MOST under grant Nos.11435001 and 2015CB856900. H. X. is partially supported by China Postdoctoral Science Foundation with grant No. 2015M580908. We gratefully acknowledge the extensive computing resources provided to us by Supercomputing Center of Chinese Academy of Science (SCCAS) and Tianhe-1A from the National Supercomputing Center in Tianjin, China.

- [13] H. Niemi, G. S. Denicol, P. Huovinen, E. Molnar and D. H. Rischke, Phys. Rev. Lett. **106**, 212302 (2011); Phys. Rev. C **86**, 014909 (2012).
- [14] H. Song and U. W. Heinz, Phys. Rev. C 81, 024905 (2010); Nucl. Phys. A 830, 467C (2009).
- [15] P. Bozek, Phys. Rev. C 81, 034909 (2010).
- [16] K. Dusling and T. Sch?fer, Phys. Rev. C 85, 044909 (2012).
- [17] J. Noronha-Hostler, G. S. Denicol, J. Noronha, R. P. G. Andrade and F. Grassi, Phys. Rev. C 88, 044916 (2013).
- [18] S. Ryu, J.-F. Paquet, C. Shen, G. S. Denicol, B. Schenke, S. Jeon and C. Gale, Phys. Rev. Lett. **115**, no. 13, 132301 (2015).
- [19] I. A. Karpenko, P. Huovinen, H. Petersen and M. Bleicher, Phys. Rev. C 91, no. 6, 064901 (2015).
- [20] B. Schenke, S. Jeon and C. Gale, Phys. Rev. Lett. 106, 042301 (2011); Phys. Rev. C 85, 024901 (2012).
- [21] C. Gale, S. Jeon, B. Schenke, P. Tribedy and R. Venugopalan, Phys. Rev. Lett. **110**, 012302 (2013).
- [22] H. Niemi, K. J. Eskola and R. Paatelainen, arXiv:1505.02677 [hep-ph].
- [23] H. Petersen, G. Y. Qin, S. A. Bass and B. Muller, Phys. Rev. C 82, 041901 (2010).
- [24] G. Y. Qin, H. Petersen, S. A. Bass and B. Muller, Phys. Rev. C 82, 064903 (2010).
- [25] H. Holopainen, H. Niemi and K. J. Eskola, Phys. Rev. C 83, 034901 (2011).
- [26] Z. Qiu and U. Heinz, Phys. Rev. C 84, 024911 (2011).
- [27] M. Luzum and H. Petersen, arXiv:1312.5503 [nucl-th].
- [28] K. Aamodt *et al.* [ALICE Collaboration], Phys. Rev. Lett. **107**, 032301 (2011); K. Aamodt *et al.* [ALICE Collaboration], Phys. Lett. B **708**, 249 (2012).
- [29] G. Aad *et al.* [ATLAS Collaboration], Phys. Rev. C 86, 014907 (2012).
- [30] A. Adare *et al.* [PHENIX Collaboration], Phys. Rev. Lett. **107**, 252301 (2011).

- [31] L. Adamczyk *et al.* [STAR Collaboration], Phys. Rev. C 88, 014904 (2013).
- [32] M. Luzum and J. Y. Ollitrault, Nucl. Phys. A 904-905, 377c (2013).
- [33] G. Aad *et al.* [ATLAS Collaboration], JHEP **1311**, 183 (2013).
- [34] G. Aad *et al.* [ATLAS Collaboration], Phys. Rev. C 90, no. 2, 024905 (2014).
- [35] G. Aad *et al.* [ATLAS Collaboration], Phys. Rev. C 92, no. 3, 034903 (2015).
- [36] Y. Zhou [ALICE Collaboration], arXiv:1512.05397 [nuclex].
- [37] J. Adams *et al.* [STAR Collaboration], Phys. Rev. Lett. 92, 052302 (2004).
- [38] S. S. Adler *et al.* [PHENIX Collaboration], Phys. Rev. Lett. **91**, 182301 (2003).
- [39] J. Adams *et al.* [STAR Collaboration], Phys. Rev. Lett. 95, 122301 (2005).
- [40] B. I. Abelev *et al.* [STAR Collaboration], Phys. Rev. C 75, 054906 (2007).
- [41] B. B. Abelev *et al.* [ALICE Collaboration], JHEP **1506**, 190 (2015).
- [42] H. Song, S. Bass and U. W. Heinz, Phys. Rev. C 89, no. 3, 034919 (2014).
- [43] X. Zhu, F. Meng, H. Song and Y. X. Liu, Phys. Rev. C 91, no. 3, 034904 (2015).
- [44] X. Zhu and H. Song, J. Phys. Conf. Ser. 668, no. 1, 012080 (2016).
- [45] N. Mohanmmadi, talk at Quark Matter 2015.
- [46] C. Shen, Z. Qiu, H. Song, J. Bernhard, S. Bass and U. Heinz, Comput. Phys. Commun. 199, 61 (2016).
- [47] H. Song, S. A. Bass and U. Heinz, Phys. Rev. C 83, 024912 (2011).

- [48] H. Song, Ph.D Thesis, The Ohio State University (August 2009), arXiv:0908.3656 [nucl-th].
- [49] S. A. Bass et al., Prog. Part. Nucl. Phys. 41, 255 (1998).
- [50] M. Bleicher et al., J. Phys. G 25, 1859 (1999).
- [51] P. Huovinen and P. Petreczky, Nucl. Phys. A 837, 26 (2010).
- [52] C. Shen, U. Heinz, P. Huovinen and H. Song, Phys. Rev. C 82, 054904 (2010).
- [53] H. J. Drescher and Y. Nara, Phys. Rev. C 75, 034905 (2007); Phys. Rev. C 76, 041903(R) (2007).
- [54] T. Hirano and Y. Nara, Phys. Rev. C 79, 064904 (2009);
 T. Hirano, P. Huovinen and Y. Nara, Phys. Rev. C 83, 021902 (2011).
- [55] Z. Qiu and U. Heinz, Phys. Lett. B **717**, 261 (2012).
- [56] C. Shen, Ph.D Thesis, The Ohio State University (August 2015).
- [57] R. S. Bhalerao, A. Jaiswal and S. Pal, Phys. Rev. C 92, no. 1, 014903 (2015).
- [58] J. Xu and C. M. Ko, Phys. Rev. C 83, 034904 (2011).
- [59] L. Pang, Q. Wang and X. -N. Wang, Phys. Rev. C 86, 024911 (2012).
- [60] Y. Zhou, X. Zhu, P. Li and H. Song, Phys. Rev. C 91, 064908 (2015).
- [61] A. Bilandzic, R. Snellings and S. Voloshin, Phys. Rev. C 83, 044913 (2011).
- [62] A. Bilandzic, C. H. Christensen, K. Gulbrandsen, A. Hansen and Y. Zhou, Phys. Rev. C 89, no. 6, 064904 (2014).
- [63] B. Abelev *et al.* [ALICE Collaboration], Phys. Rev. C 88, 044910 (2013).
- [64] G. S. Denicol, C. Gale, S. Jeon, J.-F. Paquet and B. Schenke, arXiv:1406.7792 [nucl-th].
- [65] C. Shen, U. Heinz, P. Huovinen and H. Song, Phys. Rev. C 84, 044903 (2011).
- [66] U. W. Heinz and J. Liu, arXiv:1512.08276 [nucl-th].