Interactive Evolution of Multiple Water-Ice Reservoirs on Mars: Insights from Hydrogen Isotope Compositions

Hiroyuki Kurokawa^{a,b*}, Tomohiro Usui^c, Masahiko Sato^{d,e}

^aEarth-Life Science Institute, Tokyo Institute of Technology, 2-12-1 Ookayama, Meguro-ku, Tokyo 152-8550, Japan

^bDepartment of Physics, Nagoya University, Furo-cho, Chikusa-ku, Nagoya, Aichi 464-8602, Japan

^cDepartment of Earth and Planetary Sciences, Tokyo Institute of Technology, 2-12-1 Ookayama, Meguro-ku, Tokyo 152-8551, Japan

^dGeological Survey of Japan, National Institute of Advanced Industrial Science and Technology, Central 7, 1-1-1 Higashi, Tsukuba, Ibaraki 305-8567, Japan

^eDepartment of Environmental Changes, Kyushu University, 744 Motooka, Nishi-ku, Fukuoka 819-0395, Japan

Abstract

Remote sensing data from orbiter missions have proposed that ground ice may currently exist on Mars, although the volume is still uncertain. Recent analyses of Martian meteorites have suggested that the water reservoirs have at least three distinct hydrogen isotope compositions (D/H ratios): primordial and high D/H ratios, which are approximately the same and six times that of ocean water on Earth, respectively, and a newly identified intermediate D/H ratio, which is approximately two to three times higher than that in ocean water on Earth. We calculate the evolution of the D/H ratios and the volumes of the water reservoirs on Mars by modeling the exchange of hydrogen isotopes between multiple water reservoirs and the atmospheric escape. The D/H ratio is slightly higher in the topmost thin surface-ice layer than that in the atmosphere because of isotopic fractionation by sublimation, whereas the water-ice reservoir just below the exchangeable topmost surface layer retains the intermediate D/H signature found in Martian meteorites.

^{*} Corresponding author (email: hiro.kurokawa@elsi.jp)

We propose two possible models for constraining the volume of the ground ice considering the observed D/H ratios and geomorphological estimates of Paleo-oceans. The first assumes that the atmospheric loss is dominated by the Jeans escape. In this case, the volume of ground ice should be larger than the total volume of the observable surface ice that mainly occurs as polar layered ice deposits. The other model assumes diffusion-limited atmospheric loss in which the interactive evolution of the multiple water reservoirs naturally accounts for the observed D/H ratios. In this scenario, a large volume of ground ice does not necessarily exist currently on Mars as opposed to the perspective view proposed on the basis of recent orbiter missions.

Keywords: Mars, water, ice, isotope, atmospheric escape

1. Introduction

Mars currently has a cold and dry surface environment, and relatively small amounts of water ice have been observed at the polar caps (Jakosky & Phillips, 2001; Christensen, 2006). The cold conditions on Mars have likely occurred since the end of the Noachian (~3.5 Ga, Hartmann & Neukum, 2001), as indicated by the decreased rates of erosion caused by running surface water and the formation of U-shaped valleys caused by ice since that time (Jakosky & Phillips, 2001). However, geomorphological evidence such as ancient valley networks and deltas requires repeated episodes of liquid water runoff in the Noachian period (e.g., Hynek et al., 2010; Di Achille & Hynek, 2010). Moreover, the Hesperian outflow channels suggest a large total volume of water (e.g., Carr & Head, 2015).

The current reservoir of surface water occurs mainly as polar layered deposits (PLD), although the total volume of this reservoir is significantly smaller than the estimated volume of the Paleo-oceans (e.g., Kurokawa et al., 2014). An increasing amount of evidence obtained by the Mars Odyssey Gamma Ray Spectrometer (Boynton et al., 2002, 2007) and the Mars Express radar sounder (Mouginot et al., 2012) suggests the presence of additional reservoirs of water in the form of ground ice at middle to high latitudes. The presence of recurring slope lineae (McEwen et al., 2014) in a wide range of regions including low-latitudes implies that water exchange is ongoing between the atmosphere and the underground cryosphere.

The hydrogen isotope ratio (D/H) in a water reservoir reflects the evolutionary history of the water in the reservoir. Kurokawa et al. (2014) suggested that the volume of the subsurface ice might exceed that of the PLD. The evolution of the total volume of the water reservoirs was determined on the basis of the D/H ratios found in Martian meteorites, whereby the Martian water reservoirs were treated as a single reservoir with a uniform D/H ratio. However, multiple near-surface water reservoirs with different D/H ratios have been recently been proposed (Fig. 1 and Table 1). As a result of isotope fractionation during the atmospheric escape, a relatively high mean δD ($\delta D = [(D/H)_{sample}/(D/H)_{reference} - 1] \times$

1000, using standard mean ocean water as a reference) value ($\delta D \simeq 5000\%$) has been determined for water in the Martian atmosphere through telescope observations (Owen et al., 1988; Krasnopolsky et al., 1997; Novak et al., 2011; Villanueva et al., 2015; Krasnopolsky, 2015; Aoki et al., 2015) and through Mars rover explorations (Webster et al., 2013). Analyses of hydrogen isotopes in geochemically enriched Martian meteorites (Shergotty, Los Angeles, LAR 06319, and GRV 020090) have shown that surficial water reservoirs have similarly high δD values, indicating that exchange occurs between the water in the reservoirs and the atmosphere (Greenwood et al., 2008; Usui et al., 2012; Hu et al., 2014). Intermediate δD values ($\delta D \approx 1000-2000$ %) have been detected in surficial water reservoirs through ion microprobe analyses of matrix glasses in Martian meteorites (Usui et al., 2015). These intermediate δD values are distinct from the high δD values detected in magmatic water. A similar intermediate δD value ($\delta D \simeq 2000\%$) was detected in 3.5 Ga mudstone recently analyzed by the *Curiosity* rover (Mahaffy et al., 2015). Usui et al. (2015) suggested that the reservoir of water with an intermediate D/H ratio could be ground ice or hydrated crust distributed throughout Mars. These measurements indicate that different surface and subsurface water reservoirs on Mars currently have different D/H ratios caused by the various evolutionary histories of the reservoirs. Strong local anisotropies and seasonal variability of the atmospheric D/H ratio (Villanueva et al., 2015) may support the presence of multiple water reservoirs with different D/H ratios.

Exchange among multiple water reservoirs has been assessed in some theoretical studies. Montmessin et al. (2005) used three-dimensional global circulation calculations, considering isotope fractionation in sublimation processes, to demonstrate that the D/H ratio in the atmosphere is approximately 15% lower than that in the permanent ice cap. Fisher (2007) showed that the D/H ratio is higher in atmospheric water vapor than that in the surface ice because of fractionation during atmospheric escape and sublimation. The results of these studies and the increasing amount of evidence for the presence of multiple water reservoirs with different D/H ratios suggest the importance of studying the evolution of Martian water, taking into consideration the existence of multiple water reservoirs. In the present study, we examine the evolution of the D/H ratios and volumes of Martian water reservoirs during the post-Noachian cold stages (3.5 Ga to the present) by using a new multi-water-reservoir model that uses geochemical constraints determined from the hydrogen isotope compositions found for the identified Martian water reservoirs.

We explain the numerical multi-water-reservoir model and provide analytical solutions for steady state conditions in Section 2. In Section 3, by using the steady state solution, we assess the D/H ratios of current Martian water-ice reservoirs. The evolution of the D/H ratios is calculated, and the current volumes of water-ice reservoirs on Mars are estimated in Section 4. Finally, the evolution of the D/H ratios and the volumes of water reservoirs through Martian history is discussed in Section 5.

2. Model

2.1. Formulation

We calculated the long-term evolution of the Martian water reservoirs by using a multi-reservoir-box model based on the model of Fisher (2007). The evolution of the D/H ratios and the volumes of water in the atmosphere and water ice were calculated in our model (Fig. 2). Seasonal and local variations were neglected for simplification. Because we focused on long-term evolution based on atmospheric escape, we treated annually and globally averaged states in this study. The ice was divided into the topmost exchangeable ice and unexchangeable ice. Water is photolyzed into hydrogen and oxygen and is lost from the atmosphere through atmospheric escape at an escape rate Φ . Water is exchanged between the exchangeable ice and the atmosphere by sublimation (i.e., from the ice to the atmosphere) and desublimation (i.e., from the atmosphere to the ice); both processes together are called simply as sublimation. The sublimation rates are ε_V for atmosphere to ice transfer and $\varepsilon_{i,e}$ for ice to atmosphere transfer. Water is supplied to the exchangeable ice from the unexchangeable ice at the supply rate ε_i . This supply rate does not necessarily denote the actual supply rate but includes the permeation of the topmost ice into the subsurface ice. Molecular diffusion, hydrothermal activity, volcanism, and impacts are possible mechanisms of the permeation. The isotopic fractionation of hydrogen is considered by using fractionation factors for atmospheric escape f and sublimation from the atmosphere to the ice α .

The time derivatives of the volumes of water vapor q_v , exchangeable water ice $q_{i,e}$, and unexchangeable water ice q_i are given by

$$\frac{\mathrm{d}q_{\mathrm{v}}}{\mathrm{d}t} = -\Phi + \varepsilon_{\mathrm{i,e}} - \varepsilon_{\mathrm{v}}, (1)$$
$$\frac{\mathrm{d}q_{\mathrm{i,e}}}{\mathrm{d}t} = -\varepsilon_{\mathrm{i,e}} + \varepsilon_{\mathrm{v}} + \varepsilon_{\mathrm{i}}, (2)$$
$$\frac{\mathrm{d}q_{\mathrm{i}}}{\mathrm{d}t} = -\varepsilon_{\mathrm{i}}. (3)$$

and

The time derivatives of the D/H ratios of the water vapor a_V , exchangeable water ice $a_{i,e}$, and unexchangeable water ice a_i are given by

$$\frac{\mathrm{d}}{\mathrm{d}t}(q_{\mathrm{v}}a_{\mathrm{v}}) = -f\Phi a_{\mathrm{v}} + \varepsilon_{\mathrm{i},\mathrm{e}}a_{\mathrm{i},\mathrm{e}} - \alpha\varepsilon_{\mathrm{v}}a_{\mathrm{v}}, (4)$$
$$\frac{\mathrm{d}}{\mathrm{d}t}(q_{\mathrm{i},\mathrm{e}}a_{\mathrm{i},\mathrm{e}}) = -\varepsilon_{\mathrm{i},\mathrm{e}}a_{\mathrm{i},\mathrm{e}} + \alpha\varepsilon_{\mathrm{v}}a_{\mathrm{v}} + \varepsilon_{\mathrm{i}}a_{\mathrm{i}}, (5)$$

and

$$\frac{\mathrm{d}a_{\mathrm{i}}}{\mathrm{d}t} = 0.\,(6)$$

The δD values of water vapor, exchangeable water ice, and unexchangeable water ice are represented by δD_V , $\delta D_{i,e}$, and δD_i , respectively. It should be noted that our treatment of deuterium exchange shown in Eqs. 4 and 5 is based on Eq. 16 in a study by Fisher (2007) with some modifications. The volume of water vapor q_V was determined from the saturated vapor pressure of water. Thus, volume q_V is expected to be constant. We can therefore assume that the right side of Eq. 1 is zero, i.e.,

$$\Phi = \varepsilon_{i.e} - \varepsilon_{V.} (7)$$

The volume of exchangeable ice $q_{i,e}$ is determined from the permeable thickness of H₂O molecules in the atmosphere, which depends on a permeation mechanism such as molecular diffusion, hydrothermal activity, volcanism, and impacts. The thickness was assumed to be constant in our model. Thus, in Eq. 2,

$$\varepsilon_{i,e} = \varepsilon_V + \varepsilon_{i}.$$
 (8)

The water reservoir evolution was determined by using Eqs. 1–8 in Section 4.

2.2. Steady state solutions

As will be shown in Sections 3 and 4, the D/H ratio of the water vapor a_V is in a steady state with the D/H ratio of the exchangeable ice, which changes over time. In the steady state, the right side of Eq. 4 is zero, i.e.,

$$-f\Phi a_{\rm V} + \varepsilon_{\rm i,e}a_{\rm i,e} - \alpha\varepsilon_{\rm V}a_{\rm V} = 0.$$
(9)

Combining Eqs. 7 and 9 allows the relationship between the D/H ratios of the atmosphere and the exchangeable ice to be given by

$$\frac{a_{\rm v}}{a_{\rm i,e}} = \frac{(\varepsilon_{\rm i,e}/\Phi)}{\alpha(\varepsilon_{\rm i,e}/\Phi) - (\alpha - f)}.$$
 (10)

The timescale $\tau_{\rm V}$ required to realize Eq. 10 is

$$\tau_{\rm v} \sim \frac{a_{\rm v}}{{\rm d}a_{\rm v}/{\rm d}t} = \frac{q_{\rm v}}{(\alpha - f)\Phi + (\frac{a_{\rm i,e}}{a_{\rm v}} - \alpha)\varepsilon_{\rm i,e}}.$$
(11)

The timescale required is substantially shorter than the geological timescale because of the small volume of water vapor q_V in which the water column height is ~10 µm. The D/H ratio of the exchangeable ice $a_{i,e}$ will be assessed by using Eq. 10 in Section 3.

The D/H ratio of the exchangeable ice $a_{i,e}$ also has an asymptotic steady state. Assuming that the time derivatives of both a_V and $a_{i,e}$ in Eqs. 4 and 5 are zero, the steady state is given by

$$\frac{a_{i,e}}{a_i} = \frac{\alpha(\varepsilon_{i,e}/\Phi) - (\alpha - f)}{f(\varepsilon_{i,e}/\Phi)}.$$
 (12)

Although the steady state relationship between the atmospheric D/H ratio and the exchangeable ice D/H ratio (Eq. 10) is obtained in a short time, that between the D/H ratios of exchangeable and unexchangeable ice (Eq. 12) requires a considerably longer time for establishment because the volume of the exchangeable ice is orders of magnitude greater than the volume of water vapor. Therefore, a steady state is not always reached between the exchangeable and unexchangeable ice. The evolution of the D/H ratio of the exchangeable ice is analyzed using Eq. 12 in Section 4.

2.3. Volumes and fluxes

We assumed that the precipitable water column height q_V is 10 µm (Smith, 2002; Fisher, 2007). Although q_V should vary with the planetary obliquity that chaotically oscillates over geological time (Fisher, 2007; Laskar et al., 2004), it does not affect the relationship between the D/H ratios of atmospheric and exchangeable water reservoirs under the steady state condition (Eq. 10).

The volume of the exchangeable ice $q_{i,e}$ depends on the permeation mechanism; thus, it was treated as a free parameter in our model. For example, considering the diffusion of semi-heavy water (HDO) molecules in water ice, where the diffusion coefficient is $\sim 10^{-14} \text{ m}^2 \text{ s}^{-1}$ (Kuhn & Thurkauf, 1958; Montmessin et al., 2005), the estimated permeable thickness is $\sim 10 \text{ m}$ in 1 Gyr. The permeable thickness can be larger if another permeation mechanism such as hydrothermal activity, volcanism, or impact is included. We used $q_{i,e} = 10 \text{ m}$ global equivalent layer (GEL) as a reference value, where 1 m GEL corresponds to $1.4 \times 10^{14} \text{ m}^3$ (Kurokawa et al., 2014). These assumptions give the maximum permeable thickness for molecular diffusion. The volume of the unexchangeable ice q_i did not explicitly appear in our calculations, although it should be sufficiently large for balancing the loss of exchangeable ice.

Water vapor in the atmosphere can become photochemically dissociated to escape as hydrogen and oxygen; the amount of hydrogen escaping is assumed to be regulated by the loss of oxygen (Liu & Donahue, 1976). Lammer et al. (2003a) estimated that the total amount of oxygen lost through atmospheric escape over the last 3.5 Gyr is equivalent to 24–58 m GEL water (14 – 34 m GEL in the original paper, in which a different conversion factor is used; see Kurokawa et al., 2014, for details). We used the total loss of 24 m GEL as a reference value. The time dependence of the escape rate was taken from the exponential fit of the escape rate determined by Lammer et al. (2003a), which is given by $\Phi \propto \exp[-1.646 \times (t/1 \text{ Gyr})]$, where t is time. This value was considered to be the minimum estimate because the oxygen produced through the dissociation of water vapor can also be consumed through the oxidation of surface material (Lammer et al., 2003b; Kurokawa et al., 2014). The minimum escape rate is later referred to as $\Phi = \Phi_{\min}(t)$. The sublimation rate

 $\varepsilon_{i,e}$ is estimated in Section 3, and the sublimation rate of $\varepsilon_{i,e} = \Phi + 10 \ \mu m \ yr^{-1}$ is used in Section 4.

2.4. Fractionation factors

The fractionation factor for atmospheric escape f depends on time because the escape regime and rate change over time. For the current Martian condition, f was estimated to be 0.016 according to a photochemical model calibrated by observations (Krasnopolsky et al., 1998; Krasnopolsky, 2000). However, fractionation factors in ancient times are poorly constrained. Thus, we estimated the value of f as 3.5 Ga by following the procedures described below.

The net fractionation factor f is the product of two fractionation processes: fractionation caused by H and D having different escape rates and that between H₂ and H₂O. The latter has been estimated to be 0.41 (Krasnopolsky & Feldman, 2001). The former fractionation factor depends on the escape regime of hydrogen. The hydrogen escape is dictated by a combination of the escape rate from the exobase to space and the diffusion rate from the homopause to the exobase. If the diffusion rate is higher than the escape rate, the escape rate limits the hydrogen loss. This regime typically occurs under current Martian conditions (e.g., Lammer et al., 2008). However, if the escape rate is higher than the diffusion rate, the diffusion rate limits the hydrogen loss. Hydrogen loss from Earth is currently limited by this mechanism (e.g., Greenberg et al., 1993). The escape regime of hydrogen in the ancient Martian condition is uncertain because it depends on the solar ultraviolet (UV) and Martian atmospheric conditions at the time such that a higher UV flux results in a higher escape rate, whereas a higher hydrogen mixing ratio at the homopause results in a higher diffusion rate. Therefore, we estimated the fractionation factor between H and D during the atmospheric escape for the two escape regimes of Jeans escape-limited and diffusion-limited.

First, we considered the case in which hydrogen loss is limited by the Jeans escape rate from the exobase. The Jeans escape formula (Jeans, 1925) is given by

$$w_{\rm J} = (1+\lambda)e^{-\lambda} \left(\frac{k_{\rm B}T_{\rm exo}}{2\pi m}\right)^{\frac{1}{2}}, (13)$$

where $\lambda = m g r_{exo} / (k_B T_{exo})$, w_J is the Jeans velocity, k_B is the Boltzmann constant, m is the mass of the particle, g is the gravitational acceleration at the exobase, r_{exo} is the distance of the exobase from the center of the planet, and T_{exo} is the exospheric temperature. Given that T_{exo} is ≈ 800 K and r_{exo} is $\approx r_{Mars} + 800$ km (calculated for 3.8 Ga, Tian et al., 2009, where r_{Mars} is the Martian radius), the former fractionation factor is estimated to be $w_J(D)/w_J(H) \simeq 0.26$. Therefore, the net fractionation factor f is $\simeq 0.26 \times$ $0.41 \simeq 0.11$ at 3.8 Ga. Tian et al. (2009) did not provide T_{exo} and r_{exo} at 3.5 Ga; therefore, we used f = 0.11 as an estimate for the fractionation factor at 3.5 Ga in our model. It should be noted that the net fractionation factor for current Martian conditions (f = 0.016) was not derived from Eq. 13 because nonthermal escape rather than the Jeans escape of atomic deuterium is the dominant mechanism of the deuterium loss for such conditions (Krasnopolsky et al., 1998). Although the nonthermal escape rate of deuterium is poorly understood for early Mars, thermal escape would be more efficient than that under current Martian conditions. Therefore, we considered f = 0.016-0.11 for the Jeans escape-limited case. A detailed modeling of the upper atmosphere and nonthermal escape is needed for more accurate estimation of the fractionation factor.

Second, we estimated the fractionation factor in the case in which the hydrogen loss was limited by the diffusion rate of hydrogen from the homopause to the exobase. The fractionation factor for the diffusion-limited escape f_{dif} of species 1 and 2 is given by

$$f_{\rm dif} = rac{b_2(m_{\rm a} - m_2)}{b_1(m_{\rm a} - m_1)}$$
, (14)

where m_a is the atmospheric mean mass, m_i is the mass of species *i*, and b_i is the binary diffusion parameter for *i* in atmosphere (Mandt et al., 2009). The ratio of the binary diffusion coefficients was estimated as (e.g., Genda & Ikoma, 2008)

$$\frac{b_{\rm D}}{b_{\rm H}} = \sqrt{\left(\frac{m_{\rm a} + m_{\rm D}}{m_{\rm a} \times m_{\rm D}}\right) / \left(\frac{m_{\rm a} + m_{\rm H}}{m_{\rm a} \times m_{\rm H}}\right). (15)}$$

The net fractionation can be $f \approx 0.41 \times 0.70 \approx 0.29$ for H and D or $0.41 \times 0.81 \approx 0.33$ for H₂ and HD. We considered f = 0.29-0.33 and adapted f = 0.33 as the maximum estimate for fractionation induced by diffusion-limited escape. In summary, we used the fractionation factors for hydrogen loss of f = 0.016, with f = 0.11 for the Jeans escape-limited case, and f = 0.33 for the diffusion-limited case in the following sections.

The fractionation factor for sublimation α depends on the sublimation processes occurring. Direct deposition does not lead to fractionation ($\alpha = 1$), whereas α for equilibrium frosting and precipitation has been estimated to be 1.35 (Fisher et al., 2008). Three-dimensional global circulation calculations have shown that the atmospheric D/H ratio is 15% smaller than the ice D/H ratio (Montmessin et al., 2005), which corresponds to a mean fractionation factor $\alpha \simeq 1/0.85 \simeq 1.18$. Therefore, we used the range $\alpha = 1-1.35$ for the sublimation fractionation factor in our model.

3. D/H ratios of the atmospheric and exchangeable ice reservoirs under steady state conditions

In this section, we assess the D/H ratio of the exchangeable ice $a_{i,e}$, which is related to the observed D/H ratio of the Martian atmosphere a_V through sublimation, by using our steady state model (Eq. 10). By using the model, $a_V/a_{i,e}$ was found to negatively correlate with $\varepsilon_{i,e}/\Phi$ (Fig. 3). The asymptotic value of $a_V/a_{i,e}$ is α^{-1} for a large $\varepsilon_{i,e}/\Phi$, as shown by Eq. 10. When $\varepsilon_{i,e}/\Phi = 1$, Eq. 10 gives $a_V/a_{i,e} = f^{-1}$, which agrees with the analytical solution for the atmospheric isotope ratio determined from the balance between supply and escape (Yung et al., 1988; Jakosky et al., 1994).

The actual value of $\varepsilon_{i,e}/\Phi$ is estimated in two different ways: from the observed changes in the column density of the water vapor and from the saturated vapor pressure of water. As Fisher (2007) stated, the annual change in the precipitable water column height (~10 µm yr⁻¹) gives an estimated sublimation rate of $\varepsilon_{i,e} \sim 10^{16} \text{ m}^{-2} \text{ s}^{-1}$. Given the escape rate of hydrogen at $\Phi = 1.6 \times 10^{12} \text{ m}^{-2} \text{ s}^{-1}$ (Yung et al., 1988), we estimated $\varepsilon_{i,e}/\Phi \sim 10^4$. However, the saturated vapor pressure of water p_{SW} at the mean diurnal temperature at the poles, T = 150 K (Carr, 2007), was determined to be $p_{SW} \sim 10^{-5} \text{ Pa}$ (Murphy & Koop, 2005). The sublimation rate was estimated to be $\varepsilon_{i,e} \sim p_{SW} / (m_{H20} v_{th}) \sim p_{SW} / (m_{H20} k_B T)^{1/2} \sim 10^{18} \text{ m}^{-2} \text{ s}^{-1}$, where v_{th} is the thermal velocity of the water vapor. This gives $\varepsilon_{i,e}/\Phi \sim 10^6$. Therefore, our two different approaches provided a probable $\varepsilon_{i,e}/\Phi$

value range of ~10⁴⁻⁶. These estimated values are sufficiently high for resulting in $a_V/a_{i,e} \sim \alpha^{-1}$.

The $a_V/a_{i,e}$ ratio is governed by fractionation during sublimation rather than that during escape, which means that the D/H ratio in the exchangeable ice is higher than that in the water vapor in the atmosphere. The calculated value is $a_V/a_{i,e} \simeq \alpha^{-1} \simeq 0.7-1$ ($\alpha = 1-1.35$). This steady state is reached in a short time, $\tau_V \sim q_V/\varepsilon_{i,e} < 1$ yr (Eq. 11). Thus, the Martian ice able to be exchanged with the atmosphere is expected to have a D/H ratio of α times that of the atmospheric D/H ratio.

By using the observed mean $\delta D_V \simeq 5000\%$ shown in Fig. 1 (Owen et al., 1988; Novak et al., 2011; Webster et al., 2013), our steady-state model gave $\delta D_{i,e} \simeq 5000-7100\%$, which is consistent with the maximum δD value of $\delta D \simeq 6000\%$ found in Martian meteorites (Usui et al., 2012; Hu et al., 2014) as shown in Fig. 1 and Table 1. This result supports the hypothesis that the high δD signatures in Martian meteorites reflect the existence of exchangeable water reservoirs on Mars (e.g., Watson et al., 1994; Boctor et al., 2003). Hydrogen isotope analyses performed by the *Curiosity* rover using the tunable laser spectrometer of the Sample Analysis at Mars investigation suite also showed that the D/H ratio is slightly higher in the Rocknest fines, at $\delta D = 5880\%$ than in the atmosphere, at $\delta D = 4950\%$, Webster et al., 2013) as shown in Fig. 1. This result is consistent with sublimation equilibrium occurrence.

The reservoir of the intermediate D/H ratio ($\delta D = 1000-2000\%$; Fig. 1 and Table 1) detected in glassy phases in Martian meteorites (Usui et al., 2015) is not water ice exchangeable with the atmosphere because $\delta D_{i,e}$ should be higher than δD_V ($\simeq 5000\%$) in such ice. Thus, this reservoir could be unexchangeable ice buried under the topmost exchangeable ice (Fig. 2).

4. Evolution of water reservoirs during the post-Noachian cold stages (**3.5** Ga to the present)

4.1. Constraints from D/H analyses of meteorites, telescope observations, and rover explorations

In this section, the evolution of the D/H ratios and volumes of the water reservoirs during the cold stages (3.5 Ga to the present) are calculated to assess the volume of the Martian ground ice. The evolution history is constrained from measurements of the D/H ratios of the water reservoirs (Fig. 1 and Table 1). The initial D/H ratio of the water in the

near-surface reservoirs is identical to the D/H ratio of the Martian mantle ($\delta D = 275\%$; Usui et al., 2012), which was determined from melt inclusions found in the Martian meteorite Y-980459 (shergottite). Isotope analyses of the Martian meteorite ALH 84001, which has a crystallization age of 4.1 Gyr (Bouvier et al., 2009; Lapen et al., 2010), allowed the D/H ratio to be determined for 4.1 Ga (1200–3000‰, Boctor et al., 2003; Greenwood et al., 2008). This δD value could represent the δD value for the bulk of the Paleo-ocean because efficient mixing owing to a high degree of water mobility is expected to have occurred in that era (e.g., Hynek et al., 2010; Di Achille & Hynek, 2010). Once the Martian surface environment changed to its current cold state, the frozen near-surface water reservoirs likely had heterogeneous D/H ratios because of the reduced water mobility at low temperature. The exchangeable and unexchangeable ice likely evolved in different ways. The D/H ratio of the exchangeable ice is comparable to or slightly higher than the D/H ratio of the atmosphere ($\delta D \approx 5000\%$, Owen et al., 1988; Novak et al., 2011; Webster et al., 2013) as mentioned in Section 3. Moreover, the unexchangeable ice could have an intermediate D/H ratio of 1000–2000‰ (Usui et al., 2015) as also mentioned in Section 3.

In our model, the initial δD values of the water vapor δD_V , the exchangeable ice $\delta D_{i,e}$, and the unexchangeable δD_i were assumed to be 1000–2000‰. Although δD_V and $\delta D_{i,e}$ evolved owing to atmospheric escape and sublimation, δD_i remained constant over time. The present volumes of the water-ice reservoirs can satisfy these observed D/H ratios.

4.2. Evolution of the D/H ratios of near-surface water reservoirs

D/H ratios of the water reservoirs are used to constrain the volume of the reservoirs. We first show the manner in which the D/H ratios evolve depending on the parameter (f, a, ϕ , $q_{i,e}$). A typical case for the evolution of δD values with f = 0.016, a = 1.18, and initial $\delta D = 1000\%$ is shown in Fig. 4. The δD values were found to increase more slowly over time because the escape rate ϕ decreases over time. The steady state of $a_V/a_{i,e}$ was reached in a considerably shorter timescale than that required for the changes in $a_{i,e}$, as mentioned in Section 3. Thus, $a_V/a_{i,e}$ was determined to always be at the steady state (Eq. 10), with $a_{i,e}/a_V \simeq a = 1.18$. As $\delta D_{i,e}$ increased in time, δD_V also increased because of the steady state relationship. The $a_V/a_{i,e}$ ratio was at the steady state in all of our evolutionary calculations.

The dependence of $\delta D_{i,e}$ on the fractionation factors f and α is shown in Fig. 5. The results depended moderately on f and slightly on α . A larger f resulted in a smaller $\delta D_{i,e}$, as expected, owing to inefficient fractionation occurring through the atmospheric escape. For the parameter set shown in Fig. 5, the Jeans escape-limited cases (f = 0.016 and f = 0.11) gave $\delta D_{i,e}$ values comparable to or slightly higher than 5000‰. Although the actual

volume of the exchangeable ice $q_{i,e}$ and the actual escape rate Φ were unknown, the D/H ratios calculated from the realistic parameter set were consistent with the δD range determined from analyses of Martian meteorites and from evolved water in Rocknest fines observed by the *Curiosity* rover (Usui et al., 2012; Webster et al., 2013) as shown in Fig. 1. Our model results were consistent with these constraints. On the contrary, the $\delta D_{i,e}$ value was lower than 5000‰ in the diffusion-limited case (f = 0.33).

The interactive evolution of multiple water reservoirs yielded an asymptotic upper limit of exchangeable ice D/H ratio. The evolution of $\delta D_{i,e}$ with an artificially increased escape rate Φ is shown in Fig. 6 for the diffusion-limited case (f = 0.33). The time evolution of $a_{i,e}$ showed asymptotic behavior as Φ increased. The asymptotic value corresponds to the steady state of $a_{i,e}$ with a_i given by Eq. 12 and is approximated as $a_{i,e}/a_i \sim \alpha/f$. In Fig. 6, the upper limit is $\delta D_{i,e} \simeq 5000\%$ for f = 0.33 and $\alpha = 1$, which means that $\delta D_{i,e} = 5000\%$ might be realized without dependence on the escaped volume of water if the volume is sufficiently large. It should be noted that the $a_{i,e}$ value of the upper limit depends on parameters a_i , f, and α . The upper limit is substantially higher in the Jeans escape-limited case (f = 0.016-0.11). If we assume f = 0.11 and $\alpha = 1.18$, the asymptotic value of $\delta D_{i,e}$ is $\simeq 20000\%$.

4.3. Constraints on near-surface ice volume

The volumes of the exchangeable and unexchangeable ice, $q_{i,e}$ and q_i , are constrained by using the D/H ratios. We determined that the results should satisfy $\delta D_{i,e} = 5000\%$, considering the representative δD values detected for Martian meteorites (Fig. 1). The $\delta D_{i,e}$ value might be higher if the δD of $\approx 6000\%$, obtained from the evolved water in Rocknest fines by *Curiosity* (Webster et al., 2013), represents the typical isotopic composition of the water ice. Our model predicted that the $\delta D_{i,e}$ is comparable to or slightly higher than the δD_{v} ($\approx 5000\%$). The actual value of $\delta D_{i,e}$ is uncertain; thus, we selected $\delta D_{i,e} = 5000\%$, which is a commonly used value.

The parameter space in which $\delta D_{i,e} = 5000\%$ was satisfied for f = 0.016, 0.11, and 0.33, was shown in Fig. 7. The range shown in each panel of the figure was caused mostly by uncertainty in the initial δD of 1000–2000‰. The D/H ratios of the atmosphere and exchangeable ice in the $\delta D = 2000\%$ case were 1.5 times higher than the initial δD value of 1000‰. This result means that the escaped volume of water required for $\delta D_{i,e} = 5000\%$ is 1/1.5 times smaller. However, $\alpha (= 1-1.35)$ was found to have little effect on the ranges (Fig. 5). A larger $q_{i,e}$, larger f, or smaller α requires a larger escaping volume q_{loss} . The

required water loss for f = 0.33 (Fig. 7c) does not have an upper limit because the asymptotic upper limit of $\delta D_{i,e}$ is 5000% for $\alpha = 1$ and the initial δD of 1000% (Fig. 6).

First, the Jeans escape-limited case (f = 0.016-0.11) was considered (Fig. 7a and Fig. 7b). We determined $q_{i,e}$ and q_i by comparing our results for the f = 0.016 and f = 0.11 cases with the geomorphological estimates for the Paleo-oceans. Estimates of the oceanic volume vary from 100 m GEL to 690 m GEL (Head et al., 1999; Carr & Head, 2003; Di Achille & Hynek, 2010). The topographies providing these estimates have various crater-retention ages. It is uncertain whether this represents the evolution of the volume or that of the form (liquid water or solid ice) of the near-surface water reservoir. Here, we regarded the variation in the estimates to be the uncertainty in the volume of the Paleo-ocean.

The minimum estimated $q_{i,e}$ and q_i values are given by the minimum estimated for the Paleo-ocean. We used 100 m GEL (Head et al., 1999) as the total volume ($q_{i,e} + q_i + q_{loss}$) in Figs. 7a and 7b. The vertical axis is q_{loss} as a function of $q_{i,e}$. The difference between the volume of the Paleo-ocean and q_{loss} corresponds to q_i . Using $q_{i,e} = 10$ m GEL, the permeable volume for molecular diffusion, gave $q_{loss} \approx 20-26$ m GEL for f = 0.016-0.11. In this case, unexchangeable ice with $q_i \approx 64-70$ m GEL should be present. The total volume of ice, $q_{i,e} + q_i \approx 74-80$ m GEL, is then larger than the current volume of the detected PLD of 20-30 m GEL (Zuber et al., 1998; Plaut et al., 2007). The difference, 44-60 m GEL, may correspond to the volume of the ground ice. If we assume that $q_{i,e}$ is ≈ 30 m GEL, q_{loss} is ≈ 70 m GEL, in which case there would currently be no unexchangeable ice. The exchangeable volume of ≈ 30 m GEL is comparable to the total volume of the PLD. Not enough molecular diffusion occurs for the volume predicted, and thus another permeation mechanism is required.

Substantially larger estimates of up to 690 m GEL have been found for the Paleoocean in some geomorphological studies (Carr & Head, 2003; Di Achille & Hynek, 2010). Using these larger estimates for the Paleo-ocean gives a total ice volume $(q_{i,e} + q_i)$ that is distinctly larger than the PLD, which indicates that the excess ice could be in the ground.

Second, the diffusion-limited case (f = 0.29-0.33) was considered (Fig. 7c). The interactive evolution of multiple water reservoirs yielded an asymptotic upper limit of the $\delta D_{i,e}$ value (Fig. 6) of 5000‰, which corresponds to the asymptotic upper limit for f = 0.33, $\alpha = 1$, and $\delta D_i = 1000$ ‰. If the escaped volume is sufficiently large, $\delta D_{i,e} = 5000$ ‰ is satisfied independently from the escape volume. Thus, no constraints on the upper limit of the escape volume are provided. Although the value of the upper limit depends on the parameters, we suggest the possibility that $\delta D_{i,e} = 5000$ ‰ is a natural consequence of multi-reservoir behavior if the atmospheric escape is dominated by diffusion. Ground ice does not necessarily exist in such a case.

In summary, our results indicate two different possibilities depending on the dominant escape regime. In the Jeans escape-limited case (f = 0.016-0.11), a comparison of our results with the minimum estimates for the Paleo-ocean suggests that the volume of ground ice present is larger than that of the PLD and/or an unknown permeation mechanism may have occurred. Using larger estimates for the Paleo-ocean suggests that a large amount of ice is present in the ground regardless of the exchangeable volume. However, ground ice does not necessarily exist currently on Mars in the diffusion-limited case (f = 0.29-0.33). The high $\delta D_{i,e}$ value ($\simeq 5000\%$) may correspond to an asymptotic upper limit of the D/H ratio caused by the interactive evolution of the multiple reservoirs.

5. Discussion

5.1. Evolution of water reservoirs through Martian history

The surficial water of early Mars is expected to have had a homogeneous D/H ratio because of the high degree of mobility of the liquid water that would have been present. In contrast, we assumed that the hydrogen isotope compositions of the water-ice reservoirs heterogeneously evolved more recently (\sim 3.5 Ga to present) because Mars was cold in that period. This scenario was suggested by the results of recent analyses of Martian meteorites (Usui et al., 2015) and *in situ* measurements of Hesperian mudstone (Mahaffy et al., 2015). Only the topmost ice layer can currently act as a reservoir exchangeable with the atmosphere.

A summary of the evolution of the D/H ratios of the Martian near-surface water reservoirs and the evolution of the total volume through Martian history, calculated by using the multi-reservoir model presented here and a previously published one-reservoir model (Kurokawa et al., 2014), is shown in Fig. 8. The volume was calculated from the volume of the Paleo-ocean (100–690 m GEL) and the δD value (1000–2000‰). The current volume was calculated by using the multi-reservoir model assuming that f = 0.016-0.33, and the initial volume was calculated by using the one-reservoir model (Kurokawa et al., 2014).

Two different scenarios are proposed depending on the dominant escape regime. If the hydrogen loss is Jeans escape-limited (f = 0.016-0.11), the surficial D/H ratio ($\delta D_{i,e} \approx$ 5000‰) is satisfied by a relatively small amount of escape. Thus, a large amount of ground ice may currently exist on Mars. If the atmospheric escape is diffusion-limited (f = 0.29-0.33), the surficial D/H ratio may be a result of the asymptotic upper limit of the surficial D/H ratio. In this case, a large amount of ground ice does not necessarily exist on Mars today. Therefore, it is crucial to constrain the dominant escape regime and the fractionation factor by detailed modeling of the escape processes.

5.2. Possible permeation mechanisms

Hydrothermal activity, volcanism, and impacts are possible mechanisms of permeation in addition to molecular diffusion. From the geological record, Craddock & Greeley (2009) estimated the minimum volume of water degassed between the Noachian and Amazonian periods to be $\simeq 1 \times 10^{18}$ kg ($\simeq 10$ m GEL). Mixing of the outgassed water would contribute to the permeable volume of this amount. Degassing during the pre-Noachian period might have had a more significant impact, although this cannot be estimated from the geological record.

Impacts of asteroids and comets induce hydrothermal activity, which contributes to the mixing of surface water ice. Newsom et al. (1980) estimated that the total volume of impact melt sheets on Mars is greater than 60 m GEL and that the maximum ratio of total steam to melt sheet is 23%. The permeable volume caused by this hydrothermal activity can be estimated as ≈ 10 m GEL. The volume might be greater if hydrothermal circulation is considered.

The young age of the PLD, $10^{-1}-10^2$ Ma, estimated from its morphology (Christensen, 2006), suggests that the PLD actively sublimated or melted within the geological timescale. This would contribute to the mixing of the hydrogen isotope composition of the PLD. The discovery of recurring slope lineae in many regions (McEwen et al., 2014) may indicate that partial melting of the ground-ice sheet may induce effective permeation.

5.3. Validity of the estimate of escape-induced fractionation factor

Jeans escape is assumed for the escape regime of hydrogen and deuterium to estimate the fractionation factor induced by atmospheric escape at 3.5 Ga. The validity of the assumption is discussed in this subsection. Because the escape parameter λ at the exobase would be sufficiently small for hydrogen ($\lambda = 1.5$) and deuterium $\lambda = 3.0$, the escape regime might be the hydrodynamic regime if hydrogen and deuterium are the dominant species at the exobase. However, these species are relatively minor at the exobase in the case considered in this study. We assumed the escape rate to be $\Phi = 5.4 \times 10^{27} \text{ s}^{-1}$ at 3.5 Ga (Lammer et al., 2003a) in our minimum escape model. Given the Jeans escape velocity of hydrogen $w_J(H) = 5.8 \times 10^4 \text{ cm}^{-3}$. In comparison, the total number density at the exobase is estimated to be $8.8 \times 10^4 \text{ cm}^{-3}$. In comparison, the total number density at the exobase is $\sim 10^9 \text{ cm}^{-3}$ (e.g., Yung et al., 1988). Thus, hydrogen is a minor

component at the exobase even for an ~ 10 times larger escape rate. The thermal escape regime of a CO₂-dominated atmosphere after 3.8 Ga is a Jeans escape rather than a hydrodynamic escape (Tian et al., 2009). Therefore, the Jeans escape is valid in the case considered in the present study.

6. Conclusions

We calculated the evolution of the reservoir volumes and the D/H ratios by using a multi-reservoir model that considered atmospheric escape and sublimation. The D/H ratio of the topmost exchangeable ice is determined to be comparable to or slightly higher than the atmospheric D/H ratio owing to sublimation-induced isotope fractionation. This result supports the inference that the intermediate- δ D reservoir is unexchangeable ice in the ground. We found that the escape regime is a dominant factor in determining a possible scenario. If the hydrogen loss is Jeans escape-limited, a comparison of our results with the geomorphological estimates of Paleo-oceans suggests that the topmost high D/H ice is mixed with a certain volume of subsurface ice over geological timescales and/or that the total volume of ground ice is larger than that of the polar layered ice deposits. However, if the atmospheric escape is diffusion-limited, the observed surficial D/H ratio, which is approximately six times that of the ocean water on Earth, may correspond to the asymptotic upper limit caused by the interactive evolution of multiple water reservoirs. In such a case, a large volume of ground ice does not necessarily exist currently on Mars.

Acknowledgments

We thank Kosuke Kurosawa for input on asteroid impacts and the members of Mars Science Team of Tokyo Tech for fruitful discussions. This manuscript benefited from constructive comments from anonymous reviewers and the editor, Audrey Bouvier. This work was supported by Grants-in-Aid from the Japanese Ministry of Education, Culture, Sports, Science and Technology (MEXT) (23244027, 23103005 and 26800272). HK was supported by JSPS KAKENHI (Grant No. 15J09448).

References

Aoki, S., Nakagawa, H., Sagawa, H., Giuranna, M., Sindoni, G., Aronica, A. and Kasaba, Y. (2015) Seasonal variation of the HDO/H2O ratio in the atmosphere of Mars at the middle of northern spring and beginning of northern summer. Icarus 260, 7-22.

Boctor, N. Z., Alexander, C. M. O., Wang, J. and Hauri, E. (2003) The sources of water in Martian meteorites: clues from hydrogen isotopes. Geochim. Cosmochim. Acta 67, 3971-3989.

Bouvier, A., Blichert-Toft, J. and Albarède, F. (2009) Martian meteorite chronology and the evolution of the interior of Mars. Earth Planet. Sci. Lett. 280, 285-295.

Boynton, W. V., Feldman, W. C., Squyres, S. W., Prettyman, T. H., Brückner, J., Evans, L. G., Reedy, R. C., Starr, R., Arnold, J. R., Drake, D. M., Englert, P. A. J., Metzger, A. E., Mitrofanov, I., Trombka, J. I., d'Uston, C., Wänke, H., Gasnault, O., Hamara, D. K., Janes, D. M., Marcialis, R. L., Maurice, S., Mikheeva, I., Taylor, G. J., Tokar, R. and Shinohara, C. (2002) Distribution of Hydrogen in the Near Surface of Mars: Evidence for Subsurface Ice Deposits. Science 297, 81-85.

Boynton, W. V., Taylor, G. J., Evans, L. G., Reedy, R. C., Starr, R., Janes, D. M., Kerry, K. E., Drake, D. M., Kim, K. J., Williams, R. M. S., Crombie, M. K., Dohm, J. M., Baker, V., Metzger, A. E., Karunatillake, S., Keller, J. M., Newsom, H. E., Arnold, J. R., Brückner, J., Englert, P. A. J., Gasnault, O., Sprague, A. L., Mitrofanov, I., Squyres, S. W., Trombka, J. I., d'Uston, L., Wänke, H. and Hamara, D. K. (2007) Concentration of H, Si, Cl, K, Fe, and Th in the low- and mid-latitude regions of Mars. J. Geophys. Res. 112, 12.

Carr, M. H. (2007) The Surface of Mars. Cambridge University Press.

Carr, M. H. and Head, J. W. III (2003) Oceans on Mars: An assessment of the observational evidence and possible fate. J. Geophys. Res. 108, 5042.

Carr, M. H. and Head, J. W. (2015) Martian surface/near-surface water inventory: Sources, sinks, and changes with time. Geophys. Res. Lett. 42, 726-732.

Christensen, P. R. (2006) Water at the Poles and in Permafrost Regions of Mars. Elements 2, 151-155.

Craddock, R. A. and Greeley, R. (2009) Minimum estimates of the amount and timing of gases released into the martian atmosphere from volcanic eruptions. Icarus 204, 512-526.

Di Achille, G. and Hynek, B. M. (2010) Ancient ocean on Mars supported by global distribution of deltas and valleys. Nature Geosci. 3, 459-463.

Fisher, D. A. (2007) Mars' water isotope (D/H) history in the strata of the North Polar Cap: Inferences about the water cycle. Icarus, 187, 430-441.

Fisher, D., Novak, R. and Mumma, M. J. (2008) D/H ratio during the northern polar summer and what the Phoenix mission might measure. J. Geophys. Res. 113, E00A15, doi:10.1029/2007JE002972.

Genda, H. and Ikoma, M. (2008) Origin of the ocean on the Earth: Early evolution of water D/H in a hydrogen-rich atmosphere. Icarus 194, 42-52.

Greenberg, J. M., Mendoza-Gómez, C. X. and Pirronello, V. (1993) The Chemistry of Life's Origins. NATO Advanced Science Institutes (ASI) Series C, 416.

Greenwood, J. P., Itoh, S., Sakamoto, N., Vicenzi, E. P. and Yurimoto, H. (2008) Hydrogen isotope evidence for loss of water from Mars through time. Geophys. Res. Lett. 35, 5203.

Hartmann, W. K. and Neukum, G. (2001) Cratering Chronology and the Evolution of Mars. Space Sci. Rev. 96, 165.

Head, J. W., III, Hiesinger, H., Ivanov, M. A., Kreslavsky, M. A., Pratt, S. and Thomson, B. J. (1999) Possible Ancient Oceans on Mars: Evidence from Mars Orbiter Laser Altimeter Data. Science 286, 2134-2137.

Hu, S., Lin, Y., Zhang, J., Hao, J., Feng, L., Xu, L., Yang, W. and Yang, J. (2014) NanoSIMS analyses of apatite and melt inclusions in the GRV 020090 Martian meteorite: Hydrogen isotope evidence for recent past underground hydrothermal activity on Mars. Geochim. Cosmochim. Acta 140. 321-333.

Hynek, B. M., Beach, M. and Hoke, M. R. T. (2010) Updated global map of Martian valley networks and implications for climate and hydrologic processes. J. Geophys. Res. 115, E09008, doi:10.1029/2009JE003548.

Jakosky, B. M. and Phillips, R. J. (2001) Mars' volatile and climate history. Nature 412, 237-244.

Jakosky, B. M., Pepin, R. O., Johnson, R. E. and Fox, J. L. (1994) Mars atmospheric loss and isotopic fractionation by solar-wind-induced sputtering and photochemical escape. Icarus, 111, 271-288.

Jeans, J. H. 1925. The Dynamical Theory of Gases. 4th ed. Cambridge U. Press.

Jiang, Y., Hsu, W. 2012. Petrogenesis of Grove Mountains 020090: An enriched "lherzolitic" shergottite. Meteor. Planet. Sci. 47, 1-17.

Krasnopolsky, V. (2000) NOTE On the Deuterium Abundance on Mars and Some Related Problems. Icarus 148, 597-602.

Krasnopolsky, V. A. (2015) Variations of the HDO/H₂O ratio in the martian atmosphere and loss of water from Mars. Icarus 257, 377-386.

Krasnopolsky, V. A. and Feldman, P. D. (2001) Detection of Molecular Hydrogen in the Atmosphere of Mars. Science 294, 1914-1917.

Krasnopolsky, V. A., Bjoraker, G. L., Mumma, M. J. and Jennings, D. E. (1997) High-resolution spectroscopy of Mars at 3.7 and 8 μ m: A sensitive search for H₂O₂, H₂CO, HCl, and CH₄, and detection of HDO. J. Geophys. Res. 102, 6525-6534.

Krasnopolsky, V. A., Mumma, M. J. and Randall Gladstone, G. (1998) Detection of Atomic Deuterium in the Upper Atmosphere of Mars. Science 280, 1576-1580.

Kuhn, W. and Thurkauf, M. (1958) Isotope separation in freezing water and diffusion constants D and ¹⁸O in ice. Helv. Chim. Acta. 41, 938-971. (in German).

Kurokawa, H., Sato, M., Ushioda, M., Matsuyama, T., Moriwaki, R., Dohm, J. M. and Usui, T. (2014) Evolution of water reservoirs on Mars: Constraints from hydrogen isotopes in martian meteorites. Earth. Planet. Sci. Lett., 394, 179-185.

Lammer, H., Kasting, J. F., Chassefière, E., Johnson, R. E., Kulikov, Y. N. and Tian, F. (2008) Atmospheric Escape and Evolution of Terrestrial Planets and Satellites. Space Sci. Rev. 139, 399-436.

Lammer, H., Kolb, C., Penz, T., Amerstorfer, U. V., Biernat, H. K. and Bodiselitsch, B. (2003a). Estimation of the past and present Martian water-ice reservoirs by isotopic constraints on exchange between the atmosphere and the surface. Internatl. J. Astrobiol. 2, 195-202.

Lammer, H., Lichtenegger, H. I. M., Kolb, C., Ribas, I., Guinan, E. F., Abart, R. and Bauer, S. J. (2003b) Loss of water from Mars: Implications for the oxidation of the soil. Icarus 165, 9-25.

Lapen, T. J., Righter, M., Brandon, A. D., Debaille, V., Beard, B. L., Shafer, J. T. and Peslier, A. H. (2010) A Younger Age for ALH 84001 and Its Geochemical Link to Shergottite Sources in Mars. Science 328, 347-351.

Laskar, J., Correia, A. C. M., Gastineau, M., Joutel, F., Levrard, B. and Robutel, P. (2004) Long term evolution and chaotic diffusion of the insolation quantities of Mars. Icarus 170, 343-364. Liu, S. C. and Donahue, T. M. (1976) The Regulation of Hydrogen and Oxygen Escape from Mars. Icarus 28, 231-246.

Mahaffy, P. R., Webster, C. R., Stern, J. C., Brunner, A. E., Atreya, S. K., Conrad, P. G., Domagal-Goldman, S., Eigenbrode, J. L., Flesch, G. J., Christensen, L. E., Franz, H. B., Freissinet, C., Glavin, D. P., Grotzinger, J. P., Jones, J. H., Leshin, L. A., Malespin, C., McAdam, A. C., Ming, D. W., Navarro-Gonzalez, R., Niles, P. B., Owen, T., Pavlov, A. A., Steele, A., Trainer, M. G., Williford, K. H., Wray, J. J. and the MSL Team (2015) The imprint of atmospheric evolution in the D/H of Hesperian clay minerals on Mars. Science 347, 412-414. doi: 10.1126/science.1260291.

Mandt, K. E., Waite, J. H., Lewis, W., Magee, B., Bell, J., Lunine, J., Mousis, O. and Cordier, D. (2009) Isotopic evolution of the major constituents of Titan's atmosphere based on Cassini data. Planet. Space Sci. 57, 1917-1930.

McEwen, A. S., Dundas, C. M., Mattson, S. S., Toigo, A. D., Ojha, L., Wray, J. J., Chojnacki, M., Byrne, S., Murchie, S. L. and Thomas, N. (2014) Recurring slope lineae in equatorial regions of Mars. Nature Geosci. 7, 53-58.

Montmessin, F., Fouchet, T. and Forget, F. (2005) Modeling the annual cycle of HDO in the Martian atmosphere. J. Geophys. Res. 110, E03006, doi:10.1029/2004JE002357.

Mouginot, J., Pommerol, A., Beck, P., Kofman, W. and Clifford, S. M. (2012) Dielectric map of the Martian northern hemisphere and the nature of plain filling materials. Geophys. Res. Lett. 39, 2202.

Murphy, D. M. and Koop, T. (2005) Review of the vapour pressures of ice and supercooled water for atmospheric applications. Q. J. R. Meteorol. Soc. 131, 1539-1565.

Newsom, H. E. (1980) Hydrothermal Alteration of Impact Melt Sheets with Implications for Mars. Icarus 44, 207-216.

Novak, R. E., Mumma, M. J. and Villanueva, G. L. (2011) Measurement of the isotopic signatures of water on Mars; Implications for studying methane. Planet. Space Sci. 59, 163-168.

Nyquist, L. E., Bogard, D. D., Shih, C. -Y., Greshake, A., Stöffler, D. and Eugster, O. (2001) Ages and geologic histories of Martian meteorites. Space Sci. Rev. 96, 105-164.

Owen, T., Maillard, J. P., de Bergh, C. and Lutz, B. L. (1988) Deuterium on Mars: The abundance of HDO and the value of D/H. Science 240, 1767-1770.

Plaut, J. J., Picardi, G., Safaeinili, A., Ivanov, A. B., Milkovich, S. M., Cicchetti, A., Kofman, W., Mouginot, J., Farrell, W. M., Phillips, R. J., Clifford, S. M., Frigeri, A., Orosei, R., Federico, C., Williams, I. P., Gurnett, D. A., Nielsen, E., Hagfors, T., Heggy, E.,

Stofan, E. R., Plettemeier, D., Watters, T. R., Leuschen, C. J. and Edenhofer, P. (2007) Subsurface Radar Sounding of the South Polar Layered Deposits of Mars. Science 316, 92-95.

Shafer, J. T., Brandon, A. D., Lapen, T. J., Righter, M., Peslier, A. H. and Beard, B. L. (2010) Trace element systematics and ¹⁴⁷Sm-¹⁴³Nd and ¹⁷⁶Lu-¹⁷⁶Hf ages of Larkman Nunatak 06319: closed-system fractional crystallization of an enriched shergottite magma. Geochim. Cosmochim. Acta 74, 7307-7328.

Shih, C. Y., Nyquist, L. E., Reese, Y. and Misawa, K. (2005) Rb-Sr and Sm-Nd dating of olivine-phyric shergottite Yamato 980459: petrogenesis of depleted shergottites. Antarct. Meteor. Res. 18, 46-65.

Smith, M. D. 2002. The annual cycle of water vapor on Mars as observed by the Thermal Emission Spectrometer. J. Geophys. Res. 107 (E11), doi:10.1029/2001JE001522. 5115.

Tian, F., Kasting, J. F. and Solomon, S. C. (2009) Thermal escape of carbon from the early Martian atmosphere. Geophys. Res. Lett. 36, L02205, doi:10.1029/2008GL036513.

Usui, T., Alexander, C. M. O., Wang, J., Simon, J. I. and Jones, J. H. (2012) Origin of water and mantle–crust interactions on Mars inferred from hydrogen isotopes and volatile element abundances of olivine-hosted melt inclusions of primitive shergottites. Earth Planet. Sci. Lett. 357, 119-129.

Usui, T., Alexander, C. M. O., Wang, J., Simon, J. I. and Jones, J. H. (2015) Meteoritic evidence for a previously unrecognized hydrogen reservoir on Mars. Earth Planet. Sci. Lett. 410, 140-151.

Villanueva, G. L., Mumma, M. J., Novak, R. E., Käufl, H. U., Hartogh, P., Encrenaz, T., Tokunaga, A., Khayat, A. and Smith, M. D. (2015) Strong water isotopic anomalies in the Martian atmosphere: Probing current and ancient reservoirs. Science 348, 218-221.

Watson, L. L., Hutcheon, I. D., Epstein, S. and Stolper, E. M. (1994) Water on Mars: Clues from deuterium/hydrogen and water contents of hydrous phases in SNC meteorites. Science 265, 86-90.

Webster, C. R., Mahaffy, P. R., Flesch, G. J., Niles, P. B., Jones, J. H., Leshin, L. A., Atreya, S. K., Stern, J. C., Christensen, L. E., Owen, T., Franz, H., Pepin, R. O., Steele, A. and the MSL Science Team (2013) Isotope Ratios of H, C, and O in CO₂ and H₂O of the Martian Atmosphere. Science 341, 260-263.

Yung, Y. L., Wen, J. S., Pinto, J. P., Pierce, K. K., Allen, M. and Paulson, S. (1988) HDO in the Martian Atmosphere: Implications for the Abundance of Crustal Water. Icarus 76, 146-159.

Zuber, M. T., Smith, D. E., Solomon, S. C., Abshire, J. B., Afzal, R. S., Aharonson, O., Fishbaugh, K., Ford, P. G., Frey, H. V., Garvin, J. B., Head, J. W., Ivanov, A. B., Johnson, C. L., Muhleman, D. O., Neumann, G. A., Pettengill, G. H., Phillips, R. J., Sun, X., Zwally, H. J., Banerdt, W. B. and Duxbury, T. C. (1998) Observations of the North Polar Region of Mars from the Mars Orbiter Laser Altimeter. Science 282, 2053-2060.

| Meteorite | Date | Phase | δD [‰] |
|-------------|-----------------------|------------------|-------------------|
| Shergotty | 0.17 Ga ^a | apatite | 4600 ^f |
| Los Angeles | 0.17 Ga ^a | apatite | 4300 ^f |
| GRV 020090 | 0.19 Ga ^b | melt inclusion | 6000 ^g |
| LAR 06319 | 0.19 Ga ^c | melt inclusion | 5100 ^h |
| LAR 06319 | 0.19 Ga ^c | groundmass glass | 2100 ⁱ |
| EETA79001 | 0.17 Ga ^a | groundmass glass | 1500 ⁱ |
| Y-980459 | 0.47 Ga^{d} | groundmass glass | 1600 ⁱ |
| Y-980459 | 0.47 Ga^{d} | melt inclusion | 275 ^h |
| ALH 84001 | 4.1 Ga ^e | carbonate | 1200 ^j |
| ALH 84001 | 4.1 Ga ^e | apatite | 3000 ^f |

Table 1: Martian meteorites and their hydrogen isotope ratios.

^aNyquist et al. (2001)

^bJiang & Hsu (2012)

^cShafer et al. (2010)

^dShih et al. (2005)

^eBouvier et al. (2009); Lapen et al. (2010)

fGreenwood et al. (2008)

^gHu et al. (2014)

^hUsui et al. (2012)

ⁱUsui et al. (2015)

^jBoctor et al. (2003)

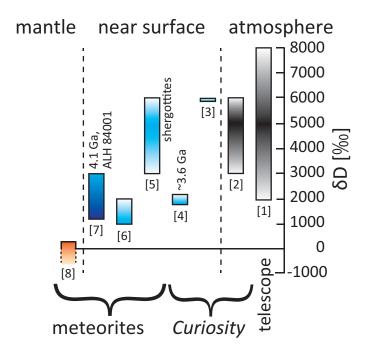


Figure 1: Hydrogen isotope compositions of Martian water reservoirs including the atmosphere, near-surface ice, and mantle. The data are from [1] telescope observations of atmospheric deuterium hydrogen isotope ratios (D/H; Owen et al., 1988; Krasnopolsky et al., 1997; Novak et al., 2011; Villanueva et al., 2015; Krasnopolsky, 2015; Aoki et al., 2015), [2] measurements of the atmosphere and [3] soil by the *Curiosity* rover (Webster et al., 2013), [4] measurements of ~3.6 Ga mudstone by the *Curiosity* rover (Mahaffy et al., 2015), [5] analyses of melt inclusions in enriched shergottites originating in the crust (Usui et al., 2012; Hu et al., 2014), [6] analyses of matrix glasses in Martian meteorites suggestive of an independent subsurface hydrogen reservoir as ground ice or hydrated crust (Usui et al., 2015), [7] analyses of carbonate and apatite in ALH 84001 (Boctor et al., 2003; Greenwood et al., 2008), and [8] analyses of melt inclusions in a depleted Martian meteorite originating in the mantle (Usui et al., 2012). Bars denote errors or data ranges.

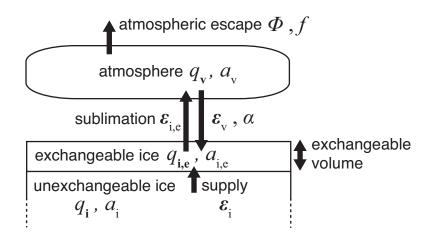


Figure 2: Schematic diagram of our model of the evolution of near-surface water reservoirs through the cold stages on Mars.

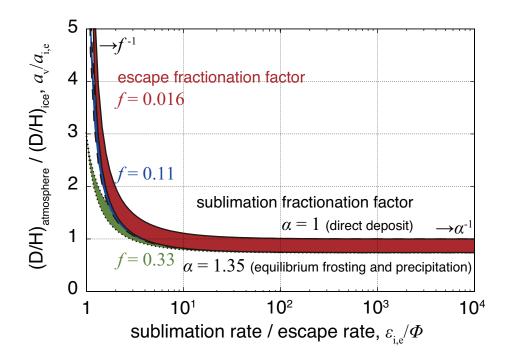


Figure 3: D/H ratios of the water in the atmosphere and exchangeable ice $(a_V/a_{i,e})$ as functions of the ratio of the sublimation rate to the escape rate $(\varepsilon_{i,e}/\Phi)$ calculated by using our steady state model. The escape fractionation factor is f = 0.016 (red, solid lines) for the current conditions on Mars, f = 0.11 (blue, dashed lines) for the escape-limited case at 3.5 Ga, and f = 0.33 (green, dotted lines) for the diffusion-limited case at 3.5 Ga. The range of each solution (the widths of the red, blue, and green lines) corresponds to the range of the sublimation factor $\alpha = 1-1.35$ obtained for direct deposition or frosting and precipitation under equilibrium conditions.

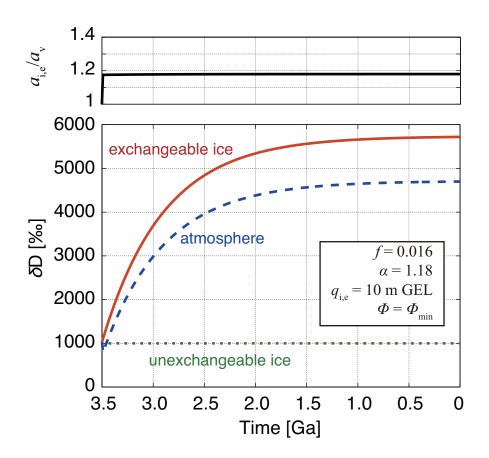


Figure 4: Lower panel: Evolution of hydrogen isotope ratios of water in the atmosphere (blue, dashed line), exchangeable ice (red, solid line), and unexchangeable ice (green, dotted line) for f = 0.016, $\alpha = 1.18$, $q_{i,e} = 10$ m GEL, and $\Phi = \Phi_{min}$. Upper panel: Evolution of the ratio of $a_{i,e}$ to a_V .

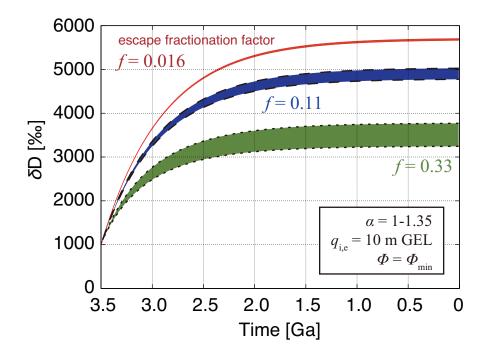


Figure 5: Dependence of the evolution of the hydrogen isotope ratio of the exchangeable ice on the fractionation factors f and α . Results are shown for f = 0.016 (red, solid lines), f = 0.11 (blue, dashed lines), and f = 0.33 (green, dotted lines). The range of each result is dependent on α ; a higher D/H is found at a lower α .

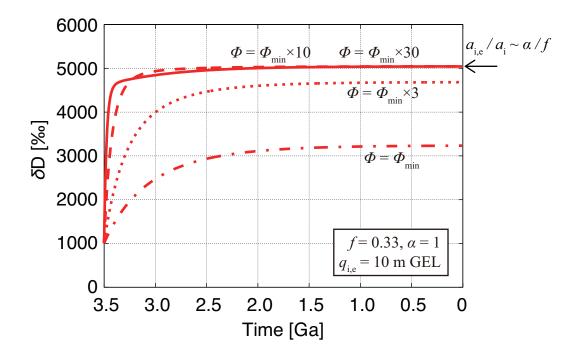


Figure 6: Asymptotic behavior of the evolution of the hydrogen isotope ratio of the exchangeable ice for f = 0.33, $\alpha = 1$, and $q_{i,e} = 10$ m GEL. The escape rates are $\Phi = \Phi_{\min} \times 1$ (dashed and dotted lines), $\Phi_{\min} \times 3$ (dotted lines), $\Phi_{\min} \times 10$ (dashed lines), and $\Phi_{\min} \times 30$ (solid lines).

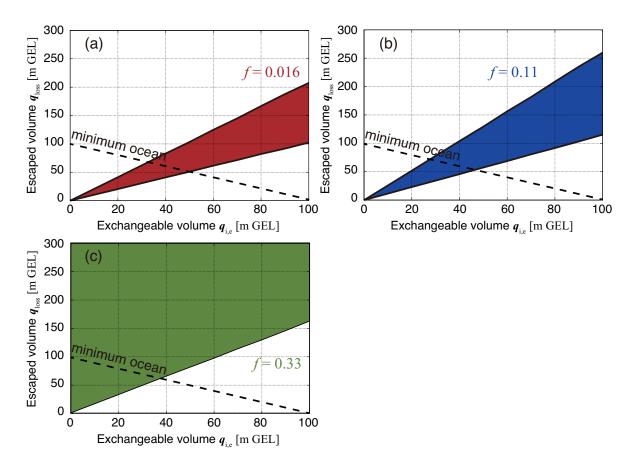


Figure 7: Escaped volume required to give $\delta D = 5000\%$ for the exchangeable ice as a function of the assumed exchangeable volume. Results are shown for (a) f = 0.016, (b) f = 0.11, and (c) f = 0.33. In each panel, the required water loss is plotted along the vertical axis as a function of the exchangeable volume plotted along the horizontal axis. The range of the escaped volume along the vertical axis is caused by the ranges of the initial δD (1000–2000‰) and α (= 1–1.35). The dashed lines are the minimum of geomorphological estimates for the Paleo-oceans (Head et al., 1999; Carr & Head, 2003; Di Achille & Hynek, 2010).

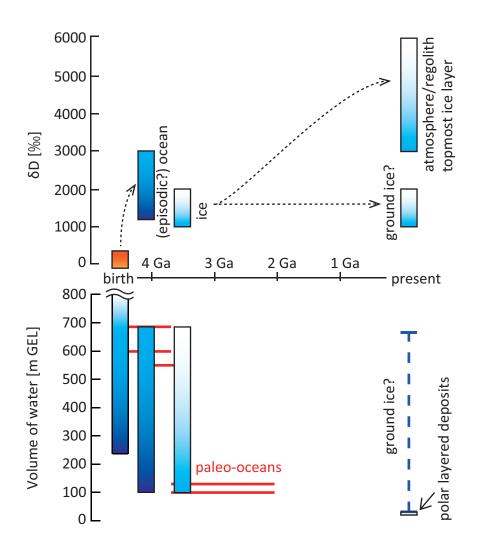


Figure 8: Upper panel: Evolution of the hydrogen isotope compositions of Martian water reservoirs. The data sources are the same as those used Fig. 1. Lower panel: Evolution of the volume of the Martian near-surface water. The data used are geomorphological estimates for the Paleo-oceans (Head et al., 1999; Carr & Head, 2003; Di Achille & Hynek, 2010) and the volume of the polar layered deposits (PLD; Zuber et al., 1998; Plaut et al., 2007).