Kadomtsev-Petviashvili (KP) Burgers equation in dusty negative ion plasmas: Evolution of dust-ion acoustic shocks

A. N. Dev¹, J. Sarmah², M. K. Deka³, A. P. Misra⁴ and N. C. Adhikary^{5, #}

¹Department of Science and Humanities, College of Science and Technology, RUB, Bhutan

²Department of Mathematics, R. G. Baruah College, Guwahati-781025, Assam

⁴Department of Mathematics, Siksha Bhavana, Visva-Bharati University, Santiniketan-731 235, India.

⁵Physical Sciences Division, Institute of Advanced Study in Science and Technology, Vigyan Path, Paschim Boragaon, Garchuk, Guwahati – 781035, Assam, India.

Corresponding authors e-mail: nirab_iasst@yahoo.co.in; Ph. No: +91 99540-77133

Abstract: We study the nonlinear propagation of dust-ion acoustic (DIA) solitary waves in an unmagnetized dusty plasma which consists of electrons, both positive and negative ions and negatively charged immobile dust grains. Starting from a set of hydrodynamic equations with the ion thermal pressures and ion kinematic viscosities included, and using a standard reductive perturbation method, the Kadomtsev-Petviashivili Burgers (KPB) equation is derived, which governs the evolution of DIA shocks. A stationary solution of the KPB equation is obtained and its properties are analysed with different plasma number densities, ion temperatures and masses. It is shown that a transition from shocks with negative potential to positive one occurs depending on the negative ion concentration in the plasma and the obliqueness of propagation of DIA waves.

PACS Numbers: 52.27.Lw, 52.35.Fp, 52.35.Tc

1. Introduction

In the last few decades, numerous investigations have been made on the study of nonlinear waves and structures in low-temperature dusty plasmas as the presence of extremely massive charged dust particles plays a vital role in understanding the electrostatic disturbances in space plasma environments [1-3] as well as laboratory plasma devices [4,5]. It has been pointed out that the static charged dust grains can drastically modify the existing response of electrostatic wave spectra in dusty plasmas [4–11]. On the other hand, depending upon whether the dust grains are static or mobile, there appear new types of electrostatic waves including solitary or shock waves in plasmas. Shukla and Silin first theoretically [12] investigated the existence of low-frequency dust-ion acoustic (DIA) waves (with phase speed much smaller than the electron thermal speed and larger than the ion thermal speed) in a three-component dusty plasma. Later, this DIA wave was experimentally observed by Barkan *et al* using a dusty plasma device [13].

The Korteweg-de Vries (KdV) equation, which governs the evolution of solitary waves, was first derived by Washimi and Tanuiti in a normal two-component plasma [14] using a reductive perturbation technique. It has been reported that multi-component plasmas in presence of sufficient amount of negative ions can support both compressive and rarefactive KdV solitons [15]. Furthermore, the properties of DIA solitary waves and shocks as observed in laboratory dusty plasmas are well explained by the modified KdV and KdV–Burgers (KdVB) equations [5,11,16,17].

³Centre of Plasma Physics, Tepesia, Sonapur, Kamrup, Assam, India

In the novel work of Shukla [17], the DIA shocks and holes were described by the KdVB equation in presence of ion kinematic viscosity in dusty plasmas. In a similar work, Rahman *et al* [18] studied the characteristics of dust-acoustic (DA) shocks in a adiabatic dusty plasma. It has been confirmed that the presence of negative ions in dusty plasmas also plays an important role in many aspects including charging of dust particles. Such negative ions in plasmas can also lead to the formation of rarefactive DIA solitons [5].

It is well known that in a nonlinear dispersive media shock waves are formed due to an interplay between the nonlinearity (causing wave steepening) and dissipation (e.g., caused by viscosity, collisions, wave particle interaction, etc.) [19-22]. However, when a medium exhibits both dispersive and dissipative properties, the propagation characteristics of small-amplitude perturbations can be adequately described by KdVB (in one-dimension) or KPB (in two or three dimensios) equations. Many powerful methods have been established and developed to study these nonlinear equations by using standard reductive perturbation method, but one-dimensional form of expression cannot explain the complete picture of the solitary waves formed in nature. In 1970, Kadomtsev and Petviashvilli [23] proposed a multi-dimensional dispersive wave equation to study the stability of one soliton solution of the KdV equation under the influence of weak transverse perturbations. This KP equation is a partial differential equation to describe the nonlinear wave motion in more than one dimension and till then the KP equation has been considerably used in describing the nonlinear plasma dynamics.

In a theoretical study, Duan [24] had considered transverse perturbations and studied the propagation of DA solitary waves in an un-magnetized plasma in the framework of KP equation. Gill *et al.* [25] analyzed the properties of KP solitons in plasmas with two temperature ions and reported the formation of both the rarefactive and compressive solitons. In a similar study, Masood *et al* [26] reported the formation of two-dimensional nonplanar electrostatic shocks in an un-magnetized asymmetric pair-ion plasma and found that the kinematic viscosity enhances the shock strength. In an another work, Dorranian *et al.* [27], derived a KP equation using reductive perturbation method and studied the effects of nonthermal ions on the solitons in a dusty plasma. They also showed that the formation of compressive and rarefactive solitary waves are strongly dependent on the number density and temperature of nonthermal ions. Furthermore, KP equations for nonlinear DIA waves in dusty plasmas with warm ions as well as in pair-ion plasmas were investigated [28, 29].

In this work, we investigate the nonlinear propagation of DIA waves in a dusty plasma with a pair of ions. Using the standard reductive perturbation technique, a KPB equation is derived which governs the dynamics of DIA shocks. The effects of distinct ion temperatures, plasma number densities as well as the kinematic viscosities of ion fluids on the properties of DIA shocks are discussed.

2. Theoretical formulation

We consider the propagation of DIA waves in a multi-component dusty plasma consisting of inertialess electrons, a pair of singly charged inertial ions and immobile negatively charged dust particles. At equilibrium, the overall charge neutrality condition reads $n_{e0} = n_{p0} - n_{n0} - n_{d0}z_d$, where n_{j0} is the equilibrium number density of j-th species particle, z_{d0} is the number of electrons residing on the dust grain surface and e is the elementary charge. The dynamics of electrons and ions can be expressed by the following set of hydrodynamic equations:

$$\frac{\partial n_j}{\partial t} + \nabla . \left(n_j \vec{v}_j \right) = 0 \tag{1}$$

where n_j , v_j , and m_j , respectively, denote the number density, fluid velocity, and mass of *j*-species ions with $q_{p(n)} = e(-e)$ for positive (negative) ions. In Eq. (2), we have used the adiabatic equation of state for ions, i.e., $P_j/P_{j0} = (n_j/n_{j0})^{\gamma} = N_j^{\gamma}$, where $P_{j0} = n_{j0}\kappa_B T_j$, $\gamma = \frac{5}{3}$ for three dimensional geometry of the system and T_j is the particle's thermodynamic temperature. The inertialess electron density is given by the Boltzmann distribution

$$n_e = n_{e0} \exp\left(\frac{e\varphi}{\kappa_B T}\right) \tag{3}$$

Where φ is the electrostatic potential and κ_B is the Boltzmann constant and finally the Poisson's equation given by

$$\nabla^2 \varphi = -4\pi e \left(n_p - Z_d n_d - n_n - n_e \right) \tag{4}$$

We normalize the Eqs. (1)-(4) according to $\phi = \frac{e\varphi}{k_B T_e} \Leftrightarrow \varphi = \frac{k_B T_e}{e} \phi$, $N_j = \frac{n_j}{n_{j0}}$, $V_j = \frac{v_j}{C_s}$; where

 $C_s = \sqrt{\frac{\kappa_B T_e}{m_n}}$ is the DIA speed. The space and time variables are normalized by the Debye length

$$\lambda_{D} = \left(\frac{k_{B}T_{e}}{4\pi n_{n0}e^{2}}\right)^{1/2} \text{ and the inverse of the negative-ion plasma frequency, } \omega_{pn} = \left(\frac{4\pi n_{n0}e^{2}}{m_{n}}\right)^{1/2}$$

respectively where $\omega_{pn}\lambda_d = C_s$. Furthermore, $\rho_j = \frac{\mu_j}{\omega_{pn}\lambda_D^2}$ is the non-dimensional ion kinematic viscosity.

Thus, Eqs. (1) to (3) can be recast as

$$\left(\frac{\partial}{\partial\tau} + \vec{V_n} \cdot \nabla\right) \vec{V_n} = \nabla \phi - \frac{5}{3} \sigma_n \frac{\nabla N_n}{N_n^{\frac{1}{3}}} + \rho_n \nabla^2 \left(\vec{V_n}\right)$$
(8)

$$\nabla^2 \phi = \left(\mu_e \exp(\phi) + N_n - \mu_p N_p - \mu_d\right) \tag{9}$$

where $\mu_e = \frac{n_{e0}}{n_{n_0}}$, $\mu_p = \frac{n_{p0}}{n_{n0}}$, $\mu_d = \frac{n_{d0}z_d}{n_{n0}}$, $m = \frac{m_n}{m_p}$, $\sigma_p = \frac{T_p}{T_e}$, $\sigma_n = \frac{T_n}{T_e}$

3. Derivation of KP-Burgers Equation

In order to derive the KPB equation from Eqs. (4) to (9) we use the reductive perturbation technique with the stretched coordinates:

$$\xi = \varepsilon^{\frac{1}{2}} (x - \lambda t), \ \eta = \varepsilon y, \ \zeta = \varepsilon z, \ \tau = \varepsilon^{\frac{3}{2}} t, \ \rho_j = \varepsilon^{\frac{1}{2}} \rho_{j0}$$

where ε is a smallness parameter measuring the weakness of the perturbation and λ is the wave phase speed (normalized by C_s). The dependent physical variables, namely n_d , u_d , z_d and ϕ are expanded in powers of ε as

$$N_{j} = 1 + \varepsilon N_{j}^{(1)} + \varepsilon^{2} N_{j}^{(2)} + \varepsilon^{3} N_{j}^{(3)} + \dots$$

$$V_{jx} = \varepsilon V_{jx}^{(1)} + \varepsilon^{2} V_{jx}^{(2)} + \varepsilon^{3} V_{jx}^{(3)} + \dots$$

$$V_{jy,z} = \varepsilon^{\frac{3}{2}} V_{jy,z}^{(1)} + \varepsilon^{\frac{5}{2}} V_{jy,z}^{(2)} + \varepsilon^{\frac{7}{2}} V_{jy,z}^{(3)} + \dots$$

$$\phi = \varepsilon \phi^{(1)} + \varepsilon^{2} \phi^{(2)} + \varepsilon^{3} \phi^{(3)} + \dots$$
(10)

In what follows, we substitute the stretched coordinates and the expansions (10) into Eqs. (5) to (9), and equate the coefficients of different powers of ε .

In the lowest order of ε , *i.e.*, $\left(\varepsilon^{\frac{3}{2}}\right)$ we get the first-order quantities:

$$V_p^{(1)} = \frac{\lambda m}{\left(\lambda^2 - \frac{5}{3}m\sigma_p\right)}\phi^{(1)} \implies V_p^{(1)} = \alpha_1\lambda\phi^{(1)} \tag{12}$$

$$N_{n}^{(1)} = \frac{-\phi^{(1)}}{\left(\lambda^{2} - \frac{5}{3}\sigma_{n}\right)} \implies N_{n}^{(1)} = -\alpha_{2}\phi^{(1)}$$
(13)

$$V_n^{(1)} = \frac{-\phi^{(1)}\lambda}{\left(\lambda^2 - \frac{5}{3}\sigma_n\right)} \Longrightarrow V_p^{(1)} = -\alpha_2\lambda\phi^{(1)}$$
(14)

together with the dispersion relation

with

 $\left(\lambda^2 - \frac{5}{3}m\sigma_p\right), \quad \alpha_2 = \left(\lambda^2 - \frac{5}{3}\sigma_n\right) \quad \text{and} \quad S = \left(\frac{-\frac{1}{3}\mu_e m\sigma_p + 1}{3}\right)^+ \left(\frac{-\frac{1}{3}\mu_e \sigma_n + \mu_p}{3}\right)$ From the coefficients of the next higher order of σ_n i.e. $\left(\sigma_n^{5/2}\right)$ we have

From the coefficients of the next higher-order of ε , i.e., $\left(\varepsilon^{\frac{5}{2}}\right)$ we have

and

Finally, substituting the values from Eqs. (11) to (15) into Eqs. (16) to (22) and eliminating the $N_n^{(2)}$, $N_p^{(2)}$, $V_n^{(2)}$, $N_p^{(2)}$, $N_p^{(2)}$ and $\varphi^{(2)}$ we obtain the required KPB equation as

$$\frac{\partial}{\partial\xi} \left[\frac{\partial \phi^{(1)}}{\partial\tau} + A \phi^{(1)} \frac{\partial \phi^{(1)}}{\partial\xi} + B \frac{\partial^3 \phi^{(1)}}{\partial\xi^3} - C \frac{\partial^2 \phi^{(1)}}{\partial\xi^2} \right] + D \left(\frac{\partial^2 \phi^{(1)}}{\partial\eta^2} + \frac{\partial^2 \phi^{(1)}}{\partial\zeta^2} \right) = 0 - \dots (23)$$

where the coefficients of nonlinearity and dispersion are, respectively, A and B. The coefficients C and D appear due to the ion kinematic viscosities and the transverse perturbations respectively. These are given by

$$A = \left[\frac{\mu_p \left(3\lambda^2 - 5\sigma_n\right) \left(8\lambda^2 \alpha_1^2 + m\alpha_1\right) - \left(3\lambda^2 - 5m\sigma_p\right) \left\{ \left(8\lambda^2 \alpha_2^2 + \alpha_2\right) - 3\mu_e \left(3\lambda^2 - 5\sigma_n\right) \right\}}{6 \left\{\alpha_2 \lambda \left(3\lambda^2 - 5m\sigma_p\right) + \alpha_1 \lambda \mu_p \left(3\lambda^2 - 5\sigma_n\right) \right\}}\right]$$
$$B = \left[\frac{\left(3\lambda^2 - 5\sigma_n\right) \left(3\lambda^2 - 5m\sigma_p\right)}{2 \left\{\alpha_2 \lambda \left(3\lambda^2 - 5m\sigma_p\right) + \alpha_1 \lambda \mu_p \left(3\lambda^2 - 5\sigma_n\right) \right\}}\right],$$

$$C = \left[\frac{\alpha_2 \rho_{n0} \lambda \left(3\lambda^2 - 5m\sigma_p\right) + \mu_p \rho_{p0} \alpha_1 \lambda \left(3\lambda^2 - 5\sigma_n\right)}{2 \left\{\alpha_2 \lambda \left(3\lambda^2 - 5m\sigma_p\right) + \alpha_1 \lambda \mu_p \left(3\lambda^2 - 5\sigma_n\right)\right\}}\right],$$
$$D = \left[\frac{\left(5\sigma_n \alpha_2 + 3\right) \left(3\lambda^2 - 5m\sigma_p\right) + \mu_p m \left(5\sigma_p \alpha_1 + 3\right) \left(3\lambda^2 - 5\sigma_n\right)}{2 \left\{\alpha_2 \lambda \left(3\lambda^2 - 5m\sigma_p\right) + \alpha_1 \lambda \mu_p \left(3\lambda^2 - 5\sigma_n\right)\right\}}\right].$$

Equation (23) governs the evolution of small-amplitude DIA shocks in dusty pair-ion plasmas. A travelling wave solution of the KPB equation (23) can readily be obtained. To this end we use the transformation $\chi = (l\xi + m\eta + n\zeta - U\tau)$, where *l*, *m*, *n* are the direction cosines along the *x*, *y*, *z* axes and let $\phi^{(1)}(\xi, \eta, \zeta, \tau) = \psi(\chi)$. Thus, from Eq. (23) one obtains

We now apply the *tanh*-method in which we define $z = \tanh(\chi), \psi(\chi) = w(z)$. Then Eq. (24) becomes

$$\left(1-z^{2}\right)^{2}l^{4}\frac{d^{2}w}{dz^{2}}-\left(2l^{4}z+\frac{C}{B}l^{2}\right)\left(1-z^{2}\right)\frac{dw}{dz}+\frac{Al^{2}}{2B^{2}}w^{2}-\left(Dl^{2}+Ul-D\right)w=0$$
----- (25)

For the series solution of Eq. (25) we assume $w(z) = \sum_{r=0}^{\infty} a_r z^{\delta+r}$ and then the leading order analysis of finite terms gives r = 2 and $\delta = 0$ so that w(z) becomes

$$w(z) = a_0 + a_1 z + a_2 z^2$$

Now, substituting the value of w(z) in Eq. (25), one can obtain the values of a_0 , a_1 , a_2 as

$$a_{0} = \frac{\left\{ \left(Dl^{2} + Ul - D \right) + 12Bl^{4} \right\}}{Al^{4}}, \ a_{1} = -\frac{12Cl}{5B}, \ a_{2} = -\frac{12Bl^{2}}{A}$$

Thus, a required solution of Eq. (23) is given by

where C = 10Bl and $(Dl^2 + Ul - D) = 24Bl^4$.

4. Results and discussion

In this section we numerically examine the nonlinear wave speed λ , the coefficients of the KPB equation as well as shock profile (26) with a set of parameters that are representative of laboratory and space plasmas. Typical plasma parameters are considered as $m_{p0}=m_{n0}=40\times1.6^{-27}$ kg, $n_{e0}=3.8\times10^{14}$ m⁻³, $n_{p0}=5.4\times10^{14}$ m⁻³, $n_{n0}=0.3\times10^{14}$ m⁻³, $n_{d0}=1.2\times10^{10}$ m⁻³, $z_{d0}=1.5\times10^{4}$ e, $T_e=1$ eV, $T_p=T_n=0.1$ eV [5, 30].

In Fig. 1 the nonlinear wave speed λ [Here we consider only the fast wave corresponding to the '+' sign in Eq. (15), as in most laboratory situations slow waves (corresponding to the '-' sign) do

not favour the formation of solitary waves or shocks. Also, with the negative sign, λ varies as S/μ_c , *i.e.*, phase speed λ remains almost constant with the density ratio] is plotted against the density ratio μ_e for different values of m, σ_p (~ σ_n) and μ_d . It is found that the value of λ decreases with increasing values of μ_e and always larger than the DIA speed. It is also found that the ion mass ratio 'm' has an important effect on the wave speed λ . As the mass ratio increases an enhancement of the wave speed is seen to occur. However, the normalised dust density μ_d reduces the wave speed for the same plasma parameters.

Next, we investigate interplay among the coefficients of the KPB equation (23) with various dusty plasma parameters. In the sub figure 2(a) the variation of the nonlinear coefficient A with the electron to negative ion density ratio (μ_e) is shown for different values of m, σ_p and μ_d . The solid, dashed, dotted and dash-dotted lines, respectively, correspond to m = 1, $\sigma_p = \sigma_n = 0.07$, $\mu_d = 6$; m = 1.1, $\mu_p = \mu_n = 0.07$, $\mu_d = 6$; m = 1, $\sigma_p = 0.5$; $\sigma_n = 0.07$, $\mu_d = 6$ and m = 1, $\sigma_p = \sigma_n = 0.07$, $\mu_d = 5$. It is clear that the nonlinear coefficient A always increases with μ_e and also with increasing the ion mass ratio; but decreases when μ_d is reduced (dash-dot line). The sub figure 2(b) shows the variation of the dispersive coefficient B with μ_e for different values of m, σ_p and μ_d . This shows that the dispersive coefficient B with μ_e for different values of m, σ_p and μ_d . This shows that the dispersive coefficient C also increases with μ_e and also with decreases as μ_d reduces (dash-dot line), [See Fig. 2(c)]. As shown in the sub figure 2(d), the transverse coefficient D decrease with μ_e and μ_d but increases with increasing values of m.

Figure 3 shows the profile of the DIA shocks for different plasma parameters. The (a)left and (b) right panels exhibit profiles with negative and positive potentials for a fixed value of the direction cosine l = 0.3 and other plasma parameters are as m = 1, $\sigma_p = \sigma_n = 0.07$, $\mu_d = 6$ and U = 10. From the figure, it is seen that the transition from shocks with negative potential to positive one occurs at $\mu_e \ge 2.2$. However, for a fixed $\mu_e = 2.2$ and others as m = 1, $\sigma_p = \sigma_n = 0.07$, $\mu_d = 6$ and U = 10, the transition from shocks with positive potential to negative one occurs at l < 0.3. In the left panel (a), the solid line (red) shows the shock profile corresponds to the plasma parameters m = 1, $\sigma_p = \sigma_n =$ 0.07, $\mu_d = 6$; $\mu_e = 1.6$. The shock amplitude decreases for reduction of both μ_e (indicated by the dashed line) and μ_d (thick line). On the other hand, shock amplitude increases for increasing both σ_p (dotted line) and m (dash-dotted line). However, as shown in the right panel (b), the solid line shows the shock profile correspond to the parameter values $\mu_e = 3$, m = 1, $\sigma_p = \sigma_n = 0.07$, $\mu_d = 6$. Here the shock amplitude increases with enhancement of μ_e (dashed line) and with reduction of μ_d (thick line). But shock amplitude decreases with enhancement of both σ_p (dotted line) and m (dashed-dot line).

5. Conclusion

We have investigated the nonlinear propagation of DIA shocks in an un-magnetized dusty negative ion plasma. Using the standard reductive perturbation technique, a KP-Burgers equation is derived which governs the dynamics of small-amplitude DIA shocks in dusty pair-ion plasmas. It is shown that the different magnitudes of ion temperatures, mass and number density of both the ions, electron density, dust particle charge together play a crucial role in the formation of DIA shocks in multi-component dusty plasmas. It is also found that there is a critical density of electron to negative ion density ratio for which a transition of shocks with negative potential to positive one occurs. On the other hand, dust density, charge and ion temperature controls the amplitude of the shock profiles.

References

- 1. Horanyi M and Mendis D A 1985 Astrophys J. 294 357.
- 2. Goertz C K 1989 Rev. Geophys. 27 271.
- 3. Whipple E C, Northrop T G and Mendis D A 1985 J. Geophys. Res. 90 7405.

- 4. Barkan A, D'Angelo N, Merlino R L 1994 Phys. Rev. Lett. 73 3093.
- 5. Adhikary N C, Deka M K and Bailung H 2009 Phys Plasmas 16 063701.
- 6. Misra A P, Chowdhury A R and Chowdhury K R 2004 Phys. Lett. A 323 110.
- 7. Misra A P, Chowdhury K R and Chowdhury A R 2007 Phys. Plasmas 14 012110.
- 8. Saini N S and Kourakis I 2008 Phys. Plasmas 15 123701.
- 9. Mamun A A 2008 Phys Lett. A 372 4610.
- 10. Mamun A A, Cairns R A and Shukla P K 2009 Phys Lett. A 373 2355.
- 11. Gill T S, Bains A S, Saini N S and Bedi C 2010 Phys Lett. A 374 3210.
- 12. Shukla P K and Silin V P 1992 Phys. Scripta 45 508.
- 13. Barkan A, D'Angelo N, Merlino R L 1996 Planet. Space Sci. 44 239.
- 14. Washimi H and Taniuti T 1966 Phys. Rev. Lett. 17 996.
- 15. Das G C and S. G. Tagare S G 1975 Plasma Phys. 17 1025.
- 16. Nakamura Y, Bailung H, Shukla P K 1999 Phys. Rev. Lett. 83 1602.
- 17. Shukla P K 2000 Phys. Plasmas 7 1044.
- 18. Rahman A, Sayed F and Mamun A A 2007 Phys. Plasmas 14 034503.
- 19. Xue J K 2003 Eur. Phy. J. D 26 211.
- 20. Adhikary N C 2012 Phys. Lett. A 376 1460.
- 21. Misra A P, Adhikary N C and Shukla P K 2012 Phys Rev. E 86 056406.
- 22. Mamun A A and M.S. Zobaer M S 2014 Phys Plasmas 21 022101.
- 23. Kadomtsev B B and Petviashvili V I 1970 Sov. Phys. Dokl. 15 539.
- 24. Duan W S 2001 Phys. Plasmas 8 3583.
- 25. Gill T S, Saini N S and Harvinder K 2006 Chaos Soliton. Fract. 28 1106.
- 26. Masood W and Rizvi H 2012 Phys Plasmas 19 012119.
- 27. Dorranian D and Sabetkar A 2012 Phys. Plasmas 19 013702.
- 28. El-Wakil S A, Abulwafa E M, El-Shewy E K, Gomaa H and Abd-El-Hamid H M 2013 Astrophys Space Sci **346** 141.
- 29. Rehman H U 2013 Chin. Phys. B 22 035202
- 30. Adhikary N C, Bailung H, Pal A R, Chutia J and Nakamura Y 2007 Phys Plasmas 14 103705.

Figure Captions:

Figure 1: The nonlinear wave speed λ (fast wave, considering the '+' sign) is plotted against the density ratio μ_e for different values of m, σ_p (~ σ_n) and μ_d as in the figure. The value of λ is seen to decrease with increasing values of μ_e and always larger than the dust-acoustic speed.

Figure 2: The variations of the nonlinear and dispersive coefficients (a) A, (b) B, (c) C and (d) D with respect to μ_e are shown for different values of *m*, σ_p and μ_d . The values of B and D remain almost unaltered with σ_p .

In sub figure (a), the solid, dashed, dotted and dash-dotted lines, respectively, correspond to m = 1, $\sigma_p = \sigma_n = 0.07$, $\mu_d = 6$; m = 1.1, $\mu_p = \mu_n = 0.07$, $\mu_d = 6$; m = 1, $\sigma_p = 0.5$; $\sigma_n = 0.07$, $\mu_d = 6$ and m = 1, $\sigma_p = \sigma_n = 0.07$, $\mu_d = 5$.

In sub figure (b), the solid, dashed and dash-dotted lines, respectively, correspond to m = 1, $\sigma_p = \sigma_n = 0.07$, $\mu_d = 6$; m = 2, $\sigma_p = \sigma_n = 0.07$, $\mu_d = 6$ and m = 1, $\sigma_p = \sigma_n = 0.07$, $\mu_d = 2$.

In sub figure (c), the solid, dashed, dotted and dash-dotted lines, respectively, correspond to m = 1, $\sigma_p = \sigma_n = 0.07$, $\mu_d = 6$; m = 1.1, $\sigma_p = \sigma_n = 0.07$, $\mu_d = 6$; m = 1, $\sigma_p = 0.5$, $\sigma_n = 0.07$, $\mu_d = 6$ and m = 1, $\sigma_p = \sigma_n = 0.07$, $\mu_d = 5$ with $\rho_{p0} = 0.2$ and $\rho_{n0} = 0.01$.

In sub figure (d), the solid, dashed and dash-dotted lines, respectively, correspond to m = 1, $\sigma_p = \sigma_n = 0.07$, $\mu_d = 6$; m = 2, $\sigma_p = \sigma_n = 0.07$, $\mu_d = 6$ and m = 1, $\sigma_p = \sigma_n = 0.07$, $\mu_d = 2$.

Figure 3: The profiles of the dust-acoustic shocks with (a) negative and (b) positive potentials are shown. For example, for a fixed l = 0.3 and others as m = 1, $\sigma_p = \sigma_n = 0.07$, $\mu_d = 6$ and U = 10, the transition from shocks with negative potential to positive one occurs at $\mu_e \ge 2.2$.

However, for a fixed $\mu e = 2.2$ and others as m = 1, $\sigma_p = \sigma_n = 0.07$, $\mu_d = 6$ and U = 10, the transition from shocks with positive potential to negative one occurs at l < 0.3.

In the left panel (a), the solid, dashed, dotted, dash-dotted and the thick lines, respectively, correspond to the variations with μ_e , σ_p , m and μ_d with the parameter values $\mu_e = 1.5$, m = 1, $\sigma_p = \sigma_n = 0.07$, $\mu_d = 6$; $\mu_e = 1.6$, m = 1, $\sigma_p = \sigma_n = 0.07$, $\mu_d = 6$; $\mu_e = 1.5$, m = 1, $\sigma_p = 0.2$; $\sigma_n = 0.07$, $\mu_d = 6$; $\mu_e = 1.5$, m = 1.1, $\sigma_p = \sigma_n = 0.07$, $\mu_d = 6$ and $\mu_e = 1.5$, m = 1, $\sigma_p = \sigma_n = 0.07$, $\mu_d = 5$. The other fixed values are l = 0.3 and U = 10.

In the right panel (b), the solid, dashed, dotted, dash-dotted and the thick lines, respectively, correspond to the variations with μ_e , σ_p , m and μ_d with the parameter values $\mu_e = 3$, m = 1, $\sigma_p = \sigma_n = 0.07$, $\mu_d = 6$; $\mu_e = 3.2$, m = 1, $\sigma_p = \sigma_n = 0.07$, $\mu_d = 6$; $\mu_e = 3$, m = 1, $\sigma_p = 0.2$; $\sigma_n = 0.07$, $\mu_d = 6$; $\mu_e = 3$, m = 1.02, $\sigma_p = \sigma_n = 0.07$, $\mu_d = 6$ and $\mu_e = 3$, m = 1, $\sigma_p = \sigma_n = 0.07$, $\mu_d = 5$. The other fixed values are l = 0.3 and U = 10.

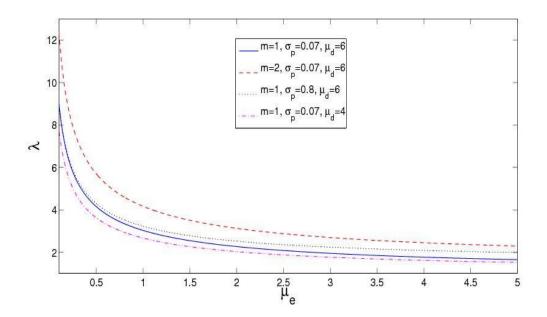


Fig.1

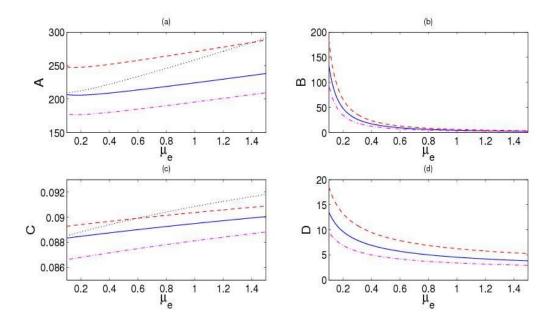


Fig.2

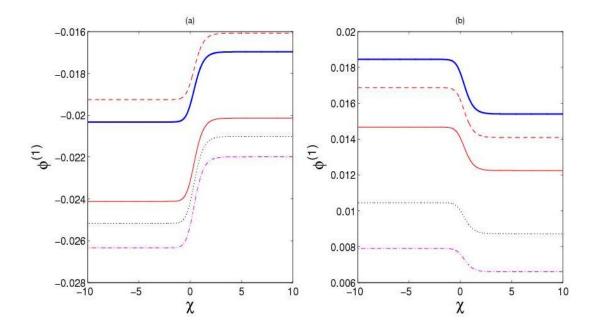


Fig.3