Perturbative QCD analysis of the Bjorken sum rule *

A.V. Kotikov and B.G. Shaikhatdenov Joint Institute for Nuclear Research, Russia

August 26, 2024

Abstract

We study the polarized Bjorken sum rule at low momentum transfer squared $Q^2 \leq 3$ GeV² in the twist-two approximation and to the next-to-next-to-leading order accuracy.

1 Introduction

The spin structure of a nucleon is one of the most interesting problems to be resolved within the framework of (nonperturbative) Quantum Chromodynamics (QCD). In particular, the singlet part $\Sigma(x, Q^2)$ of the parton distribution functions

$$\Sigma(x, Q^2) = \sum_{i=1}^{f} f_a(x, Q^2),$$

where f is a number of active quarks, is intensively studied, because there is strong disagreement between the experimental data for its first Mellin moment and corresponding theoretical predictions. This disagreement is usually called a spin crisis (see, for example, reviews in [1]).

Here we consider only the non-singlet (NS) part, which the fundamental Bjorken sum rule (BSR) holds for [2]

$$\Gamma_1^{p-n}(Q^2) = \int_0^1 \left[g_1^p(x,Q^2) - g_1^n(x,Q^2) \right] dx.$$

It deals with the first moment (n = 1) of NS part of the structure function (SF) $g_1(x, Q^2)$. For the case n = 1, the corresponding anomalous dimension of Wilson operators is zero and all the Q^2 -dependence of $\Gamma_1^{p-n}(Q^2)$ is encoded in the coefficient function.

Usually, BSR is represented in the form

$$\Gamma_1^{p-n}(Q^2) = \frac{g_A}{6} E_{NS}(Q^2) + \sum_{i=2}^{\infty} \frac{\mu_{2i}^{p-n}(Q^2)}{Q^{2i-2}},$$

where the first term in the r.h.s. is a twist-two part and the second one is a contribution of higher twists (HTs).

At high Q^2 values the experiment data for $\Gamma_1^{p-n}(Q^2)$ and the theoretical predictions [1] are well compatible with each other. Here we will focus on low Q^2 values, at which there presently exist the very precise CLAS [3, 4] and SLAC [5] experimental data for BSR. On the other hand, there also is a great progress in theoretical calculations: recently, the terms $\sim \alpha_s^4$ are evaluated in [6].

^{*}The work was supported by RFBR grant No.10-02-01259-a



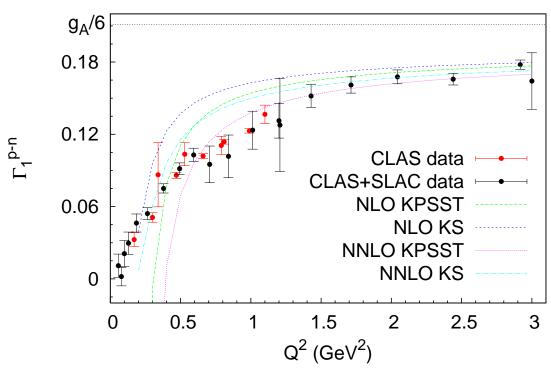


Figure 1: (color online). CLAS [3, 4] and SLAC [5] experimental data for BSR and $Q^2 \leq 3$ GeV². The curves represent theoretical predictions obtained in the analyzes carried out by two groups: Khandramai, Pasechnik, Shirkov, Solovtsova, and Teryaev (KPSST) [7] and Kotikov and Shaikhatdenov (KS).

2 Basic formulae

In our analysis we will mostly follow the analyses done by the Dubna-Gomel group [7, 8]. We try, however, to resum the twist-two part with the purpose of reducing a contribution coming from the HT terms.

Indeed, there is an interplay

- between HTs and higher orders of perturbative QCD corrections (see, for example, [9], where the SF xF_3 was analyzed).
- between HTs and resummations in the twist-two part (see, for example, application of the Grunberg approach [10] in [11] to the study of SFs F_2 and F_L)

The twist-two part of BSR has the following form (see, for example, [7])

$$E_{NS}(Q^2) = 1 - 4\Delta(Q^2),$$
 (1)

where the term $\Delta(Q^2)$ looks like

$$\Delta(Q^2) = a_s(Q^2) \left(1 + \sum_{k=1}^{\infty} C_k a_s^k(Q^2) \right) \quad \left(a_s(Q^2) = \frac{\alpha_s(Q^2)}{4\pi} \right) \,. \tag{2}$$

The first three coefficients C_1 , C_2 and C_3 are already known (see [6, 12] and references therein).

We will replace the above representation (2) by the following one

$$E_{NS}(Q^2) = \frac{1}{1 + 4\tilde{\Delta}(Q^2)},$$
(3)

where

$$\tilde{\Delta}(Q^2) = a_s(Q^2) \left(1 + \sum_{k=1}^{\infty} \tilde{C}_k a_s^k(Q^2) \right)$$
(4)

and \tilde{C}_k can be obtained from the known C_k :

 $\tilde{C}_1 = C_1 + 4, \quad \tilde{C}_2 = C_2 + 8C_1 + 16, \quad \tilde{C}_2 = C_3 + 8C_2 + 4C_1^1 + 48C_1 + 64.$ (5)

The reason behind this transformation is as follows: the CLAS experimental data [3, 4] demonstrate that $\Gamma_1^{p-n}(Q^2 \to 0) \to 0$. Therefore, in the case when the HT corrections produce small contributions at $Q^2 \to 0^{-1}$ we see that

$$E_{NS}(Q^2 \to 0) \to 0.$$
(6)

Since the strong coupling constant $a_s(Q^2 \to \Lambda^2) \to \infty$, it is seen that the form (3) behaves much like the CLAS experimental data. Indeed,

$$E_{NS}(Q^2 \to \Lambda^2) = \frac{1}{1 + 4\tilde{\Delta}(Q^2 \to \Lambda^2)} \to 0.$$
⁽⁷⁾

As $\Lambda^2_{QCD} \sim 0.01$ is rather small, one can conclude that the above representation (7) agrees with experiment at very low Q^2 values.

Note, however, that we have a very small coefficients of $\Delta(Q^2)$ and $\tilde{\Delta}(Q^2)$. Thus, for small but nonzero Q^2 values the above representations (1) and (2) lead to similar results (see Fig. 1, where we restricted our consideration to the next-to-next-to-leading order (NNLO) accuracy). As is seen in Fig. 1, the theoretical predictions are not too close to the shape of the experimental data.

3 Grunberg approach

At $Q^2 \sim 0$, the value of the strong coupling constant is very large. Thus, in our approach it is better to avoid the usage of series like

$$\sum_{k=1}^{\infty} C_k a_s^k(Q^2) \,, \tag{8}$$

as in Eqs. (2) and (4).

Instead, it is convenient to use the Grunberg method of effective charges [10], i.e. to consider the variables $\Delta(Q^2)$ and $\tilde{\Delta}(Q^2)$ as new effective "coupling constants"², which have the following properties:

• shifted arguments

$$Q^2 \to Q^2/D_k, \quad Q^2 \to Q^2/\tilde{D}_k$$
 (9)

for the variables $\Delta(Q^2)$ and $\tilde{\Delta}(Q^2)$, respectively, with

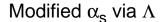
$$D_k = e^{C_1/\beta_0}, \quad \tilde{D}_k = e^{\tilde{C}_1/\beta_0},$$
 (10)

which are in turn responsible for the vanishing of the coefficients C_1 and \tilde{C}_1 in a series similar to (8). Moreover, these shifted arguments (9) provide also a strong reduction in the magnitudes of the coefficients C_k and \tilde{C}_k $(k \ge 2)$.

• new β_i $(i \ge 2)$ coefficients of the corresponding β -functions, which are responsible for the vanishing of the coefficients C_k and \tilde{C}_k $(k \ge 2)$.

¹It is for sure questionable, but in the KPSST analysis [7] $\mu_4 \sim 0$ at the next-to-next-to-leading order (N³LO) accuracy.

 $^{^{2}}$ A similar application can be found in the recent paper [13].



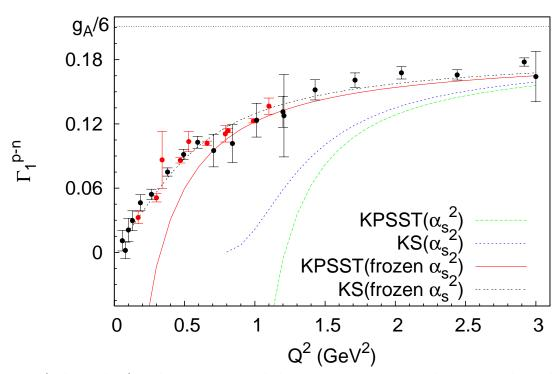


Figure 2: (color online). The experimental data are as in Fig.1. The curves show theoretical predictions based on Eqs. (1) and (3), which is called a KPSST-like analysis [7] and a KS one, respectively. For all cases the Grunberg approach [10] is used with a standard coupling constant and with a "frozen" one, when a = 1.5.

However, a straightforward application of the Grunberg approach to the variables $\Delta(Q^2)$ and $\tilde{\Delta}(Q^2)$ is not as convenient, because the coefficients C_1 and \tilde{C}_1 are positive and the Q^2 values are very small. It is in contrast with its direct applications, where the coefficients C_1 and \tilde{C}_1 are negative [14] and/or the Q^2 values are not so small [11, 15].

So, the new arguments Q^2/D_k and Q^2/\tilde{D}_k have now very small values and, as a result, we have to use the Grunberg approach associated with something else. One of the ways is to use a so-called "frozen" coupling constant.

4 "Frozen" coupling constant

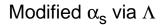
We introduce freezing of the coupling constant by altering its argument $Q^2 \rightarrow Q_a^2 = Q^2 + aM_\rho^2$, where M_ρ is a ρ -meson mass and a is some free parameter (usually, a = 1 was used. See, for example, [16]).

Thus, in the formulae of the previous sections the following replacement should be done (a list of references can be found in [17]):

$$a_s(Q^2) \to a_{fr}(Q^2) \equiv a_s(Q^2 + aM_{\rho}^2)$$
 (11)

In the analyzes given below we restrict ourselves to the next-to-leading order (NLO) (i.e. α_s^2) approximation. The consideration of two even higher order corrections is in progress.

The cases with a = 1.5 and a = 2 are shown in Figs. 2 and 3, respectively. It is seen that the best agreement with experimental data is achieved in the case of representation



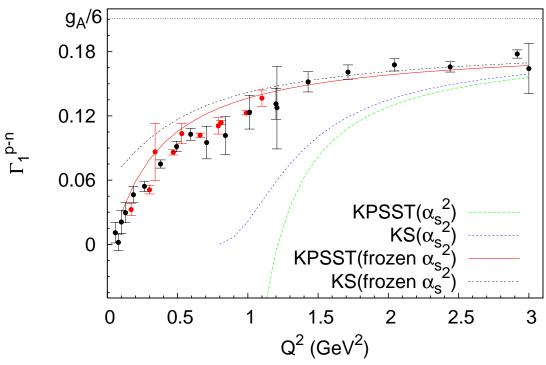


Figure 3: (color online). As in Fig 2 but a = 2.

(3) and a = 1.5. Also, the standard form (1) and theoretical predictions obtained with a = 2 are well consistent with each other.

In contrast with the analyzes carried out with a standard coupling constant (see Fig. 1), we observe that the shape of theoretical predictions and the form of experimental data are close enough to each other at small Q^2 values.

5 Conclusion

The analysis of the Bjorken sum rule performed within the framework of perturbative QCD is presented at low Q^2 . It features the following important steps:

- The new form (3) for the twist-two part was used. It is compatible with the observation $E_{NS}(Q^2 \to 0) \to 0$, coming from the experimental data (if HTs are negligible).
- The application of the Grunberg method of effective charges [10] in a combination with a "frozen" coupling constant provides good agreement with experimental data, though with a slightly larger freezing parameter $(1.5M_{\rho}^2)$ instead of M_{ρ}^2).³

Further elaborations to be undertaken include taking into account the α_s^2 and α_s^3 corrections to our analysis, as well as the study of HT corrections and their correlations with a freezing parameter a (in front of M_{ρ}^2). We also plan to add to our analysis an analytic coupling constant [18], which has no the Landau pole and leads usually to the results, which are similar to those obtained in the case of the "frozen" coupling constant [17, 19].

A.V.K. thanks the Organizing Committee of 20th International Symposium on Spin Physics (SPIN2012) for invitation and support.

³It seems that the value of the parameter a depends on the order of perturbation theory. We plan to study this dependence in our forthcoming investigations.

References

- M. Anselmino, A. Efremov and E. Leader, Phys. Rept. 261, 1 (1995); S. E. Kuhn, J. -P. Chen and E. Leader, Prog. Part. Nucl. Phys. 63, 1 (2009).
- [2] J. D. Bjorken, Phys. Rev. 148, 1467 (1966); Phys. Rev. D 1, 1376 (1970).
- [3] CLAS Collaboration: K. V. Dharmawardane *et al.*, Phys. Lett. B **641**, 11 (2006);
 P. E. Bosted *et al.*, Phys. Rev. C **75**, 035203 (2007); Y. Prok *et al.*, Phys. Lett. B **672**, 12 (2009);
- [4] CLAS Collaboration: M. Amarian *et al.*, Phys. Rev. Lett. **89**, 242301 (2002); Phys. Rev. Lett. **92**, 022301 (2004); R. Fatemi *et al.*, Phys. Rev. Lett. **91**, 222002 (2003); A. Deur *et al.*, Phys. Rev. Lett. **93**, 212001 (2004).
- [5] K. Abe *et al.* [E154 Collaboration], Phys. Rev. Lett. **79**, 26 (1997); P. L. Anthony *et al.* [E155 Collaboration], Phys. Lett. B **493**, 19 (2000).
- [6] P. A. Baikov, K. G. Chetyrkin and J. H. Kuhn, Phys. Rev. Lett. 104, 132004 (2010).
- [7] V. L. Khandramai *et al.*, Phys. Lett. B **706**, 340 (2012).
- [8] R. S. Pasechnik *et al.*, Phys. Rev. D 81, 016010 (2010); Phys. Rev. D 82, 076007 (2010); Phys. Rev. D 78, 071902 (2008).
- [9] A. L. Kataev *et al.*, Phys. Lett. B **388**, 179 (1996); Phys. Lett. B **417**, 374 (1998).
- [10] G. Grunberg, Phys. Lett. B 95, 70 (1980); Phys. Rev. D 29, 2315 (1984).
- [11] G. Parente, A. V. Kotikov and V. G. Krivokhizhin, Phys. Lett. B 333, 190 (1994).
 A. V. Kotikov, G. Parente and J. Sanchez Guillen, Z. Phys. C 58, 465 (1993).
- [12] S. A. Larin and J. A. M. Vermaseren, Phys. Lett. B 259, 345 (1991).
- [13] D. V. Shirkov, arXiv:1208.2103 [hep-th].
- [14] A. V. Kotikov, Phys. Lett. B **338**, 349 (1994) [JETP Lett. **59**, 1 (1995)].
- [15] D. I. Kazakov and A. V. Kotikov, Nucl. Phys. B 307, 721 (1988) [Erratum-ibid. B 345, 299 (1990)]; Yad. Fiz. 46, 1767 (1987); A. V. Kotikov, Sov. J. Nucl. Phys. 49, 1068 (1989).
- [16] B. Badelek, J. Kwiecinski and A. Stasto, Z. Phys. C 74, 297 (1997).
- [17] A. V. Kotikov, A. V. Lipatov and N. P. Zotov, J. Exp. Theor. Phys. 101, 811 (2005).
- [18] D. V. Shirkov and I. L. Solovtsov, Phys. Rev. Lett. **79**, 1209 (1997).
- [19] G. Cvetic *et al.*, Phys. Lett. B **679**, 350 (2009); A. V. Kotikov, V. G. Krivokhizhin and B. G. Shaikhatdenov, Phys. Atom. Nucl. **75**, 507 (2012); A. V. Kotikov and B. G. Shaikhatdenov, arXiv:1212.4582 [hep-ph].