Description of heavy deformed nuclei within the pseudo-SU(3) shell model

Gabriela Popa¹ and Ana Georgieva²

¹Ohio University Zanesville, Zanesville, OH 44906, USA ²Bulgarian Academy of Science, Sofia, Bulgaria

E-mail: popag@ohio.edu

Abstract. We present a review of the pseudo-SU(3) shell model and its application to heavy deformed nuclei. The model have been applied to describe the low energy spectra, B(E2) and B(M1) values. A systematic study of each part of the interaction within the Hamiltonian was carried out. The study leads us to a consistent method of choosing the parameters in the model. A systematic application of the model for a sequence of rare earth nuclei demonstrates that an overarching symmetry can be used to predict the onset of deformation as manifested through low-lying collective bands. The scheme utilizes an overarching sp(4,R) algebraic framework.

1. Introduction

Over the past years many calculations were carried out by using the SU(3) shell model and the pseudo-SU(3) symmetry. Ongoing improvements and innovations in experimental techniques (4π detectors, radioactive beams, etc.) anticipate the identification of additional new phenomena in the near future, and more information about the existing ones. However, it is commonly accepted that the nuclear shell model should be able to address most of these issues and provide answers. The problem is that most shell-model theories are limited by the large dimensions of the required model spaces, which increases unmanageably with the number of nucleons A. Furthermore, more microscopic calculations are needed exactly in the region of heavy nuclei, in the mass range $A \geq 100$.

Having this problem, it is essential to take full advantage of symmetries, those that are exact, as well as those which are only partially fulfilled. The selection rules that are associated with such symmetries generate, respectively, weakly coupled and disconnected subspaces of the full space and this allows for a significant reduction in the dimensionality of the model space. The symmetry used here is the pseudo-spin symmetry.

A shell model theory for heavy nuclei requires a severe truncation of the model space. To reproduce the essential physics found in the low-energy states of a large space in a smaller one, we have to select the basis states relative to those parts of the interaction that dominate the low-energy structure. Nuclear physics supports the view that the nuclear effective interaction appropriate to low-energy excitations must have a strong correlation with the pairing and quadrupole-quadrupole interactions. The $Q \cdot Q$ interaction, which dominates for near midshell nuclei, is known to introduce deformation and led to the introduction of the SU(3) shell model. This led also to a very natural way to truncate large model spaces, namely to consider few basis states in correspondence with the eigenvalue of $Q \cdot Q$ operator. Based on the early contribution of Bohr and Mottelson[1], Elliott[2] developed an SU(3) symmetry truncation for light ds-shell nuclei. Raju, Draayer, and Hecht[3] developed a pseudo-SU(3) scheme for heavy nuclei. Ground and gamma band rotational structure of deformed nuclei were described in 1984 by Draayer and Weeks[4], in the framework of the pseudo-SU(3) model by using only one SU(3) irreducible representation (irrep), the one corresponding to the highest deformation, and considering the abnormal parity spaces to seniority zero configurations. The fits to the available data were very accurate ($|E_{exp} - E_{thy} \leq 25keV$). In this small space the ground and the gamma (K=2) bands were very well described, as well as the inter-band and intra-band B(E2) strengths. The model used the mathematical and computational advances made by Draayer and Williams[5], Akiyama and Draayer[6], Draayer, Weeks, and Hecht[7], and Draayer and Rosensteel[8].

Using mathematical and computational developments to the pseudo-SU(3) model, Castaños, Draayer, and Leschber improved it further to accommodate an increased model space, taking into consideration several protons and neutrons SU(3) irreps, as well as the total coupled representation in 1987[9, 10]. In this version, many bands can be calculated and as well the B(E2) and B(M1) transitions values within and between bands. Strong B(M1) transitions were predicted first in various Gadolinium, Erbium, Uranium, and Plutonium isotopes using the pseudo-SU(3) model in 1987[9]. Naqvi and Draayer introduced a shell-model operator for Kband splitting in [11]. The K^2 operator is used to resolve multiple occurrences of L-values in SU(3) representations. In 1994, Bahri and Draayer completed an improved code for faster calculations[12]. Later the effects of paring interaction on the K-band mixing were studied[13, 14] by Trotelnier, Bahri, Escher and Draayer within the framework of the pseudo-SU(3) model.

Considering such larger spaces with an SU(3) Hamiltonian plus proton and neutron single particle energies, and pairing interactions, an extended version of the model was applied[15, 16] to describe the low-lying energy structure and electromagnetic transitions probabilities of eveneven nuclei in the rare-earth region.

The purpose of this work is to show that by using a realistic Hamiltonian based on proton and neutron single-particle energies, $Q \cdot Q$, and pairing interactions we can find systematically a set of parameters[16], in the chosen model space, to obtain a good agreement with the experiment in the even-even heavy nuclei. We are also studying the effect of each term in the Hamiltonian plus the rotor terms, namely J^2 , K^2 , and Q_3 , on the energy spectra. The parameters of the rotor terms are fixed as the result of this study.

The role of these parameters is further revealed in a systematic study of the behavior of first excited $K^{\pi} = 0_2^+$, and $K^{\pi} = 2^+$ bands in deformed even-even nuclei of the rare-earth region. The nuclei are ordered in F-spin multiplets of a Sp(4,R) classification scheme [17]. The energy levels of the ground band (g.b.) $J = 2_1^+$, first excited $J^{\pi} = 0_{K^{\pi}=0_2^+}^+$, $J^{\pi} = 2_{K^{\pi}=2_1^+}^+$ states of nuclei that belong to the $F_0 = 0 = 1/2(N^{\pi} - N^{\nu})$ multiplet (where N^{π} and N^{ν} are the number of valence proton and neutron pairs) are plotted in Fig. 3. The energies of the same set of levels for nuclei belonging to the $F_0 = 1$ multiplet are plotted in Fig. 4. Nuclei which belong to the $F_0 = 0$ multiplet have equal numbers of valence proton and neutron pairs, and those which belong to the $F_0 = 1$ multiplet vary by two pairs of protons. With such an investigation[18], we provide a microscopic interpretation of the complex and varying behavior of these collective excitations, by applying the algebraic shell model with pseudo SU(3) symmetry.

In the next section, the structure of the basis states is defined. An example is given for ¹⁵⁶Gd nucleus. The Hamiltonian is described in detail in section 3. The results of the analysis are explained in section 4. Also further applications of the model are presented.

2. Basis states

NT.

Building the many-body basis of the pseudo-SU(3) model relies on the proton-neutron degrees of freedom, pseudo-spin symmetry and group theoretical methods. The construction of the basis states starts with the deformed Nilsson single-particle levels for protons and neutrons, which are filled from the lowest energy upward, for a specific deformation parameter β for the corresponding nucleus. The completely filled shells are frozen and the remaining levels are taken into consideration. For heavy nuclei, the valence protons and neutrons fill different major shells. For a given nucleus there are two open shells (one for protons, one for neutron), each of them comprised of a set of normal and unique parity levels. The normal parity space is partitioned into pseudo SU(3) irreps, and the unique parity space is spanned by configurations of identical particles in a single j shell. It was shown that the seniority coupled scheme is appropriate for a description of the unique parity configuration[7]. Thus the low-energy structure of the normal parity part of the space will be dominated by a few irreps of pseudo SU(3). In the abnormal(unique) parity parts of the proton and neutron shells was shown that the configuration with low seniority are the most important ones, since those with high seniority are not favored (the pairing gap is large compared to the spacing of low-lying rotational bands.)

In this way, the occupation numbers of the normal (N) and unique (U)(also called intruder) parity states are determined for protons (π) and neutrons (ν) , n_{π}^{N} , n_{π}^{U} , n_{ν}^{N} , n_{ν}^{U} . For example, for ¹⁵⁶Gd, $n_{\pi}^{N} = 8$ in $\tilde{\eta}_{\pi} = 3$, and $n_{\nu}^{N} = 6$ in $\tilde{\eta}_{\pi} = 4$ with degeneracies $\Omega_{\pi} = 20$ and $\Omega_{\nu} = 30$. Here, $\tilde{\eta}_{\pi}[\nu]$, represent the pseudo associated numbers. For 8 protons in $\tilde{\eta}_{\pi} = 3$ and 6 neutrons in $\tilde{\eta}_{\nu} = 4$ there are 32 possible SU(3) irreps in the proton space and 48 possible irreps in the neutron space, for proton and neutron pseudo-spin equal to zero. The corresponding irreps are ordered in descending C_2 value and the first 6 proton and 5 neutron irreps are chosen, that are given in Table 1. The direct products of these proton and neutron irreps give a large set of

$(\lambda_{\pi},\mu_{\pi})$	C_2	$ (\lambda_{ u},\mu_{ u}) $	C_2
(10,4)	198	(18,0)	378
(12,0)	180	(15,3)	333
(0, 12)	180	(12,6)	306
(8,5)	168	(13,4)	288
$(5,\!8)$	168	(14,2)	276
(9,3)	153		

Table 1. The SU(3) irreps for protons and neutrons corresponding to the largest C_2 in ${}^{156}Gd$.

possible strong coupled irreps from which we have selected the first 30 with the largest C_2 values. These irreps are given in Table 2. The many-particle states of n_{α} nucleons in a shell ($\alpha = \pi$ or ν) belong to the totally antisymmetric irreps $\{1^{n_{\alpha}}\}$ of the unitary group of $\Omega_{\alpha}^{N} = (\eta_{\alpha} + 1)(\eta_{\alpha} + 2)$ dimension. A complete classification of the basis states uses the quantum numbers following from subgroups of the unitary group.

$$\begin{cases} 1^{n_{\alpha}^{N}} \} & \{f_{\alpha}\} \quad \{f_{\alpha}\} \quad \gamma_{\alpha} \ (\lambda_{\alpha}, \mu_{\alpha}) \quad \tilde{S}_{\alpha} \quad K_{\alpha} \tilde{L}_{\alpha} \qquad J_{\alpha}^{N} \\ U(\Omega_{\alpha}^{N}) \supset U(\Omega_{\alpha}^{N}/2) \times U(2) \supset SU(3) \times SU(2) \supset SO(3) \times SU(2) \supset SU_{J}(2),$$
(1)

Above each group are given the quantum numbers that characterize its irreps with K_{α} and γ_{α} the multiplicity label of the indicated reduction. The eigenstates $|\psi_{\alpha}\rangle$ of the Hamiltonian (2) are written as linear combination of the strong-coupled basis:

$$|\psi_{\alpha}\rangle = \sum_{i} C_{i}^{\alpha} |\phi_{i}\rangle \tag{2}$$

$$|\phi_i\rangle = |\{n_{\pi}[f_{\pi}](\lambda_{\pi}, \mu_{\pi}), S_{\pi}; n_{\nu}[f_{\nu}](\lambda_{\nu}, \mu_{\nu}), S_{\nu}\}\rho(\lambda, \mu)KL \ S; JM \rangle,$$
(3)

with two multiplicity labels: ρ that counts the number of times the irrep (λ, μ) occurs in the direct product $(\lambda_{\pi}, \mu_{\pi})(\lambda_{\nu}, \mu_{\nu})$ and K classifies the different occurrences of the orbital angular momentum L in (λ, μ) .

$(\lambda_{\pi},\mu_{\pi})$	$(\lambda_{ u},\mu_{ u})$	total (λ, μ)							
(10,4)	(18,0)	(28,4)	(26,5)	(27,3)	(24,6)				
(10,4)	(15,3)	(25,7)	(26,5)	(27,3)	(28,1)	(23, 8)	(24,6)		
(10, 4)	(12,6)	(22,10)	$(23,\!8)$	(24,6)	(20, 11)				
(10, 4)	(13,4)	$(23,\!8)$	$(24,\!6)$						
(10, 4)	(14,2)	(24,6)							
(12,0)	(18,0)	(30,0)	(28,1)						
(12,0)	(15,3)	(27,3)							
(12,0)	(12,6)	$(24,\!6)$							
(8,5)	(18,0)	(26,5)	(24,6)						
(8,5)	(15,3)	$(23,\!8)$	(24,6)						
$(5,\!8)$	(18,0)	(23, 8)							

Table 2. The first 30 pseudo SU(3) irreps used in the description of ${}^{156}Gd$ bands.

3. Model Interaction

We studied in detail the effect of each term of the Hamiltonian on the energy spectra. The relative strength of each term in the interaction affects not only the energy spectra, but also the strength of the B(E2) and B(M1) transitions among those states. The Hamiltonian consists of quadrupole-quadrupole $(Q \cdot Q)$, proton (π) and neutron (ν) single particle energies $(H_{sp}^{\pi} + H_{sp}^{\nu})$, proton and neutron pairing $(H_{P}^{\pi} \text{ and } H_{P}^{\nu})$, as well as the rotor part (H_{ROT}) .

$$H = \chi Q \cdot Q + H_{sp}^{\pi} + H_{sp}^{\nu} - G_{\pi} H_P^{\pi} - G_{\nu} H_P^{\nu} + H_{ROT}$$
(4)

where

$$H_{ROT} = aJ^2 + bK_J^2 + c_3C_3 + a_{sym}C_2 \tag{5}$$

 C_2 and C_3 terms are the second and third order Casimir invariants of SU(3), which are related to the deformation of the nucleus. J^2 is the total angular momentum operator, and K_J^2 is the K-band splitting operator(resolving the multiple occurrences of the same angular momentum within an SU(3) irrep). The single particle energies are calculated in the standard way:

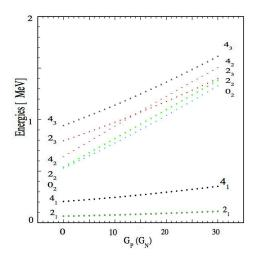
$$H_{sp}^{\sigma} = H_0 + c\hat{l}\hat{s} + d\hat{l}^2 = H_{OSC} - \hbar\bar{\omega}_0\kappa(2\hat{l}.\hat{s} + \mu\hat{l}^2)$$
(6)

where $\sigma = \pi$ or ν , H_0 is the spherical oscillator for which SU(3) is an exact symmetry, and the constants values are taken from [19]. For ¹⁵⁶Gd the $\hbar\omega_0 = 41$ MeV $\times A^{-1/3} = 7.616 MeV$ is the oscillator constant for the equivalent spherical nucleus and the constants κ and μ have the values [19]: $\kappa_{\pi} = 0.06370$, $\kappa_{\nu} = 0.60$, $\mu_{\pi} = 0.06370$, $\mu_{\nu} = 0.42$

4. Results and conclusions

We studied the contribution of each term in the total Hamiltonian eq. (4) by varying the strength of each interaction and plotting the energy of the first few states of angular momentum K = 0, 2, 4, 6, 8, and 1. In Figure 1 we present the energy values of few states of total angular

momentum J = 0, 2, and 4 versus the strength of the proton and neutron paring. In the calculation, the strength of the proton and neutron paring is set the same and varied. The paring interaction is important to get the correct relative value of the states in the $K = 0^+_2$ band, versus the ground band. It is also important to get the relative ordering of the band head of the $K = 2^+$ band versus the ground and $K = 0^+_2$ bands.



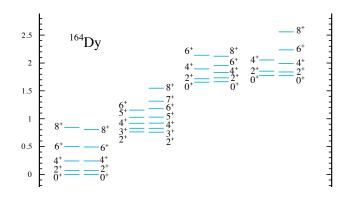


Figure 2. The energy values in MeV, in the first four bands in ¹⁶⁴Dy. The first one is the ground band, the second one is the $K = 2^+$ band, the third and fourth are the $K = 0^+_2$, and $K = 0^+_3$ bands. In the left hand side are given the experimental values[20], and in the right the calculated ones.

Figure 1. The energy values (in MeV) of the few three states of total angular momentum J = 0, 2, 4, versus the strength of the proton and neutron paring in ¹⁵⁶Gd.

After varying one interaction strength at a time and studying the effect of each interaction on the energy levels and B(E2) transitions, we fixed the values for pairing $(G_{\pi} = 21/A, G_{\nu} = 17/A)$, as well as for the quadrupole-quadrupole interaction strength ($\chi = 35A^{-5/3}$)[16]. The details of the study will be given elsewhere. The interaction strengths of the rotor terms were varied to give a best fit to the the band heads of the first excited $K^{\pi} = 0^+$, $K^{\pi} = 2^+$ and $K^{\pi} = 1^+$ bands, as well as the moment of inertia of the g.s. band. Explicitly, the term proportional to K_J^2 breaks the SU(3) degeneracy of the different K bands, the J^2 term represents a small correction to fine tune the moment of inertia, and the last term, C_2 , is introduced to distinguish between SU(3) irreps with λ and μ both even from the others with one or both odd, hence fine tuning the energy of the first excited $K^{\pi} = 1^+$ state.

With parameters fixed, the Hamiltonian is diagonalized. As an example, the energy values for the first four energy bands in ¹⁶⁴Dy are given in Figure 2. In the left hand side are given the experimental values[20], and in the right the calculated ones. Within this framework, the splitting and mixing of the pseudo-SU(3) irreps are generated by the proton and neutron single particle terms $(H_{sp}^{\pi/\nu})$ and the pairing interactions. This mixing plays an important role in the reproduction of the behavior of the low-lying collective states in deformed nuclei [18].

This approach was employed for a systematic investigation of the experimental energies of the $J^{\pi} = 2_{g.s}^+$, $J^{\pi} = 0_{K^{\pi}=0_2^+}^+$, and $J^{\pi} = 2_{K^{\pi}=2_1^+}^+$ states in the deformed nuclei from the $F_0 = 0$ and $F_0 = 1$ multiplets of the rare earths, which are shown in Fig.3 and Fig. 4, where the rather irregular behavior of the band-heads of the first excited bands is quite obvious. The calculated energies in the framework of pseudo-SU(3) model, with above described fit of the respective parameter strengths, are compared to the experimental values in Tables 3 and 4. We calculated also all the states with $J \leq 8$ within these three bands. The obtained results are in

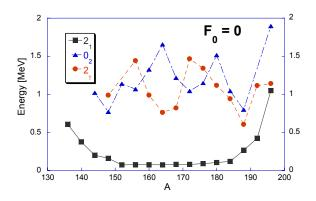


Figure 3. The experimental energy values [20] of the $J^{\pi} = 2_1^+$, $J^{\pi} = 0_{K^{\pi}=0_2^+}^+$, and $J^{\pi} = 2_{K=2_1^+}^+$ states in a sequence of nuclei for which the numbers of valence protons and neutrons are the same, $(F_0 = 0)$.

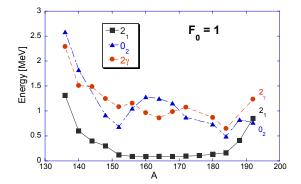


Figure 4. The experimental energy values [20] of the $J^{\pi} = 2^+_1$, $J^{\pi} = 0^+_{K^{\pi}=0^+_2}$, and $J^{\pi} = 2^+_{K=2^+_1}$ states in a sequence of nuclei for which the difference in the numbers of valence proton and neutron pairs is two, $(F_0 = 1)$.

Table 3. Energy values for the $J^{\pi} = 2_1^+$, first excited $J^{\pi} = 0_{k^{\pi}=0_2^+}^+$ and $J^{\pi} = 2_{K^{\pi}=2_1^+}^+$ states for seven nuclei in the $F_0 = 0$ multiplet. The experimental values [20] are given in parenthesis. The numbers of valence proton and neutron pairs are given in the second and third columns. The resulted fitted parameters of the rotor part of the Hamiltonian are given in the fourth to seventh columns.

nucleus	N^{π}	N^{ν}	a	b	a_s	a_3	$E(2_1)$	$E(0^+_{K=0^+_2})$	$E(2^+_{K^\pi=2^+_1})$
						$^{\times}$ 10 ⁻⁴	Th. (Exp.) $[MeV]$	Th. (Exp.) [MeV]	Th. (Exp.) [MeV]
$^{152}\mathrm{Nd}$	5	5	0.000	0.00	0.0000	2.57	0.082(0.073)	1.14(1.14)	1.31(1.38)
$^{156}\mathrm{Sm}$	6	6	0.000	0.55	0.0000	2.59	0.078(0.076)	1.07(1.07)	1.45(1.47)
$^{160}\mathrm{Gd}$	$\overline{7}$	7	0.001	0.15	0.0034	1.93	0.085(0.075)	1.33(1.33)	0.99(0.82)
$^{164}\mathrm{Dy}$	8	8	-0.001	0.04	0.0008	0.65	0.073(0.073)	1.67(1.66)	0.76(0.76)
$^{168}\mathrm{Er}$	9	9	-0.002	0.02	0.0008	0.75	0.089(0.080)	1.21(1.22)	0.81(0.82)
172 Yb	10	10	-0.001	0.12	0.0010	0.31	0.081(0.078)	1.04(1.04)	1.49(1.47)
$^{176}\mathrm{Hf}$	11	11	-0.007	0.30	0.0060	0.43	0.178(0.088)	1.15(1.15)	1.26

very good agreement with experiment [18, 20]. The main reason for obtaining the position of each collective band with respect to each other, as well as of each level within the band is the specific content of the obtained SU(3) irreps into the collective states, which is related to their deformations. For nuclei from Table 3, in the middle of the shell, the ground and the γ band belong to the same (λ, μ) with $\lambda > \mu$. At the limits of the deformed region the ground band states have oblate deformation $(\lambda < \mu)$ and the $K^{\pi} = 0^+_2$ and the $K^{\pi} = 2^+_1$ bands are mixed in the same SU(3) irrep [18]. The analysis for nuclei from Table 4 is under investigation.

The correct description of collective properties of first excited $K^{\pi} = 0_2^+$, and $K^{\pi} = 2^+$ states is a result of representation mixing and state deformation induced by the model Hamiltonian. This study shows that pseudo-spin zero neutron and proton configurations with relatively few pseudo-

nucleus	N^{π}	N^{ν}	a	b	a_s	a_3	$E(2_{1})$	$E(0^+_{K=0^+_2})$	$E(2^+_{K^{\pi}=2^+_1})$
						\times 10^{-4}	Th. (Exp.) [MeV]	Th. (Exp.) [MeV]	Th. (Exp.) [MeV]
$^{156}\mathrm{Gd}$	7	5	0.001	0.10	0.0014	1.36	0.094(0.089)	1.06(1.05)	1.14 (1.15)
160 Dy	8	6	0.003	0.16	0.0004	0.94	0.092(0.087)	1.30(1.28)	0.99(0.97)
$^{168}\mathrm{Yb}$	10	8	0.00	0.01	0.0010	0.51	0.088(0.088)	1.16(1.15)	0.98(0.98)
$^{172}\mathrm{Hf}$	11	9	0.00	0.00	0.0000	0.51	0.119(0.095)	0.87(0.87)	1.08(1.07)

Table 4. Same as in Table 3 for four nuclei with $F_0 = 1$.

SU(3) irreps with largest C2 values suffices to yield good agreement with known experimental energies.

In the presented applications of the pseudo-SU(3) model, we achieved a good description of the complex behavior of a series of heavy deformed nuclei using a small configuration space. We are working on further analyzing the effect of the different components of the interaction in the Hamiltonian, on the strength of the transition probabilities. Also, the size of the model space will be further investigated. Work in progress is on expanding the study to other groups of nuclei related to one another by an over-arching F-type symmetry.

Acknowledgments

This work is an appreciation of the numerous contributions of J. P. Draayer and his collaborators to the deeper understanding from symmetry principles of the nuclear structure, and the inspiration he provided in this way to the authors. We also acknowledge the support from the Bulgarian National Foundation (DID-02/16) and the Bulgarian-Rumanian agreement (DNTS-02/21), the U.S. National Science Foundation (PHY-0904874), Department of Energy (DE-SC0005248), and the Southeastern Universities Research Association.

References

- [1] Bohr A and Mottelson B R 1953 Mat. Fys. Medd. 27 16
- [2] Elliott J P 1958 Proc. Roy. Soc. (London) A 245 128, 562
- [3] Raju R D, Draayer J P, and Hecht K T 1973 Nucl. Phys. A 202 433
- [4] Draayer J P and Weeks K J 1984 Annals of Phys. 156 41
- [5] Draayer J P and Williams S A 1968 Nucl. Phys. A 129 647-665
- [6] Akiyama Y and Draayer J P 1973 Comp. Phys. Comm. 5 405-515
- [7] Draayer J P, Weeks K J, and Hecht K T 1982 Nucl. Phys. A 381 1
- [8] Draayer J P and Rosensteel G 1982 Nucl. Phys. A 386 189-199
- [9] Castaños O, Draayer J P, and Leschber Y 1987 Nucl. Phys. A 473 494-508
- [10] Castaños O, Draayer J P, and Leschber Y 1987 Ann. of Phys. 180 290
- [11] Naqvi H A and Draayer J P 1990 Nucl. Phys. A 516 351-364, 536 297-308
- [12] Bahri C and Draayer J P 1994 Comp. Phys. Comm. 83 59-94
- [13] Trotelnier D, Bahri C, and Draayer J P 1995 Nucl. Phys. A 589 75
- [14] Trotelnier D, Bahri C, Escher J, Draayer J P 1995 Z. Phys. A 354 125-134
- [15] Beuschel T, Hirsch J G, and Draayer J P 2000 Phys. Rev. C 61 54307
- [16] Popa G, Hirsch J G, and Draayer J P 2000 Phys. Rev. C 62 064313
- [17] Drenska S, Georgieva A, Gueorguiev V, Roussev R, and Raychev P 1995 Phys. Rev. C 52 1853
- [18] Popa G, Georgieva A, and Draayer J P 2004 Phys. Rev. C 69 064307
- [19] Ring P and Schuck P 1979 The Nuclear Many-Body Problem (Berlin: Springer)
- [20] Firestone R B and Shirley V S 1996 Table of Isotopes, Vol. I, 8-th ed. (Wiley, New York) Vol. II