Induced mirror symmetry breaking via template-controlled copolymerization: theoretical insights

Celia Blanco^{1,*} and David Hochberg^{1,†}

¹Centro de Astrobiología (CSIC-INTA), Carretera Ajalvir Kilómetro 4, 28850 Torrejón de Ardoz, Madrid, Spain

A chemical equilibrium model of template-controlled copolymerization is presented for describing the outcome of the experimental induced desymmetrization scenarios recently proposed by Lahav and coworkers.

It is an empirical fact that mirror symmetry is broken in all known biological systems, where processes crucial for life such as replication, imply chiral supramolecular structures, sharing the same chiral sign (homochirality). These chiral structures are proteins, composed of aminoacids almost exclusively found as the left-handed enantiomers (S), also DNA, and RNA polymers and sugars with chiral building blocks composed by right-handed (R) monocarbohydrates.

One scenario for the transition from prebiotic racemic chemistry to chiral biology suggests that homochiral peptides must have appeared before the onset of the primeval enzymes [1-5]. However, the polymerization of racemic mixtures (1:1 proportions) of monomers in ideal solutions typically yields chains composed of random sequences of both the left and right handed repeat units following a binomial distribution [6]. This statistical problem has been overcome recently by the experimental demonstration of the generation of amphiphilic peptides of homochiral sequence, that is, of a single chirality, from racemic compositions. This route consists of two steps: (1) the formation of racemic parallel or anti-parallel β -sheets either in aqueous solution or in 3-D crystals [7] during the polymerization of racemic hydrophobic α -amino acids followed by (2) an enantioselective controlled polymerization reaction [8–14] (Fig. 1). This process leads to racemic or mirror-symmetric mixtures of isotactic oligopeptides where the chains are composed from amino acid residues of a single handedness. Furthermore, when racemic mixtures of different amino acid species were polymerized, isotactic co-peptides of homochiral sequence were generated. Here a host or majority species (R_0, S_0) , together with a given number m of minority amino acid species $(R_1, S_1), (R_2, S_2), \dots, (R_m, S_m)$ (supplied with lesser abundance) were employed. The guest (S) and (R) molecules are enantioselectively incorporated into the chains of the (S) and (R) peptides, respectively, however the former are *stochastically* distributed within the homochiral chains. As a combined result of these two effects, the sequence of the co-peptide S and R chains will differ from each other, resulting in non-racemic mixtures of co-peptide polymer chains: *non-enantiomeric pairs* of chains are thus formed. By considering the sequences of these peptide chains, a statistical departure from the racemic composition of the library of the peptide chains is created which varies with chain length N and with the relative concentrations of the host/guest monomers used in the polymerization [9, 10]. The mechanism has some features in common with the

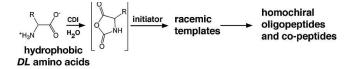


FIG. 1: The scheme proposed in Ref. [7] leading to regio-enantioselection within racemic β -sheet templates.

scenarios proposed by Green[15], Eschenmoser[16] and Siegel[17] in which a limited supply of material results in a stochastic mirror symmetry breaking process.

To address the general scenario for the generation of libraries of diastereoisomeric mixtures of peptides in accord with that proposed in Ref.[9], consider a model with a host amino acid species and m guest amino acids. We assume as given the prior formation of the initial templates or β -sheets, and are concerned exclusively with the subsequent random polymerization reactions (step (2)). The underlying nonlinear template control is implicit throughout the discussion.

We consider stepwise additions and dissociations of single monomers from one end of the (co)polymer chain, considered as a strand within the β -sheet. It is reasonable to regard the β -sheet in equilibrium with the free monomer pool[18].

^{*}Electronic address: blancodtc@cab.inta-csic.es

[†]Electronic address: hochbergd@cab.inta-csic.es

^[18] Reports a stochastic simulation of two concurrent processes: 1) an irreversible condensation of activated amino acids and 2) reversible formation of racemic β -sheets of alternating homochiral strands, treated as a one-dimensional problem. These architectures lead to the

From detailed balance, each individual monomer attachment or dissociation reaction is in equilibrium. This holds for closed equilibrium systems in which the free monomers are depleted/replenished by the templated polymerization. Then we can compute the equilibrium concentrations of all the (co)-polymers in terms of equilibrium constants K_i and the free monomer concentrations. The equilibrium concentration of an S-type copolymer chain of length $n_0 + n_1 + n_2 + \dots + n_m = N$ made up of n_j molecules S_j is given by $p_{n_0,n_1,\dots,n_m}^S = (K_0 s_0)^{n_0} (K_1 s_1)^{n_1} \dots (K_m s_m)^{n_m} / K_0$, where $s_j = [S_j]$ [19]. Similarly for the concentration of an *R*-type copolymer chain of length $n'_0 + n'_1 + n'_2 + \dots + n'_m = N$ made up of n'_j molecules R_j : $p^R_{n'_0,n'_1,...,n'_m} = (K_0r_0)^{n'_0}(K_1r_1)^{n'_1}...(K_mr_m)^{n'_m}/K_0$, where $r_j = [R_j]$. The number of different S-type copolymers of length l with n_j molecules of type S_j is given by the multinomial

coefficient. Hence the total concentration of the S-type copolymers of length l is given by

$$p_l^S = \sum_{n_0+n_1+\ldots+n_m=l} \binom{l}{n_0, n_1, \ldots, n_m} p_{n_0, n_1, \ldots, n_m}^S = \frac{1}{K_0} (K_0 s_0 + K_1 s_1 + \ldots + K_m s_m)^l,$$
(1)

which follows from the multinomial theorem [20]. We calculate the number of each type S_i of S-monomer present in the S-copolymer of length equal to l, for any $0 \le j \le m$:

$$s_j(p_l^S) = \sum_{n_0+n_1+\ldots+n_m=l} \binom{l}{n_0, n_1, \ldots, n_m} n_j p_{n_0, n_1, \ldots, n_m}^S = s_j \frac{\partial}{\partial s_j} p_l^S = \frac{K_j}{K_0} s_j l (K_0 s_0 + K_1 s_1 + \ldots + K_m s_m)^{l-1} (2)$$

Then we need to know the total amount of the S-type monomers bound within the S-type copolymers, from the dimer on up to a maximum chain length N. Using Eq.2 for the *jth* type of amino acid, this is given by

$$s_j(p_{Tot}^S) = \sum_{l=2}^N s_j(p_l^S) \to \frac{K_j}{K_0} s_j \frac{a(2-a)}{(1-a)^2},$$
(3)

the final expression holds in the limit $N \to \infty$ provided that $a = (K_0 s_0 + K_1 s_1 + ... + K_m s_m) < 1$. This must be the case, otherwise the system would contain an infinite number of molecules [19]. Similar considerations hold for the *R*-sector, and the total amount of *R* monomers inside *R* type copolymers for the *jth* amino acid, is given by $r_j(p_{Tot}^R) = \frac{K_j}{K_0} r_j \frac{b(2-b)}{(1-b)^2}$ where $b = (K_0 r_0 + K_1 r_1 + ... + K_m r_m) < 1$. From this we obtain the mass balance equations which hold for both enantiomers of the host and guest amino acids, and is our key result:

$$s_j + \frac{K_j}{K_0} s_j \frac{a(2-a)}{(1-a)^2} = s_{jtot}, \qquad r_j + \frac{K_j}{K_0} r_j \frac{b(2-b)}{(1-b)^2} = r_{jtot}.$$
(4)

These equations express the fact that each type of enantiomer is either free, or is else bound inside a (co)polymer strand within the template.

The problem then consists in the following: given the total concentrations of all the m + 1 enantiomers $\{s_{j_{tot}}, r_{j_{tot}}\}_{j=0}^{m}$, and the K_i we calculate the free monomer concentrations $\{s_j, r_j\}_{j=0}^{m}$ from solving Eqs. (5). Denote by $s_{0_{tot}} + \ldots + s_{m_{tot}} + r_{0_{tot}} + \ldots + r_{m_{tot}} = c_{tot}$ the total system concentration. From the solutions we can calculate e.g., the equilibrium concentrations of homochiral copolymers of any specific sequence or composition as well as the resultant enantiomeric excess for homochiral chains of length l composed of the host (majority) amino acid: $ee_l = \frac{(r_0)^l - (s_0)^l}{(r_0)^l + (s_0)^l}$. When there are no guest aminoacids, i.e., for m = 0, and when the majority species is supplied in racemic proportions s_{0tot} : $r_{0tot} = 1$: 1, then ee_l must be zero: there will be no mirror symmetry breaking. So we turn to the scenario of Ref[9] and consider the influence of a single guest species, m = 1 being sufficient for our purposes.

We first use our mass balance equations to calculate ee_l for the same initial compositions of the monomers as reported in [9]. This is shown in top of Fig. 2. We consider a single equilibrium constant $K_0 = K_1 = K = 1M^{-1}$ for sake of simplicity, and the total system concentration, $c_{tot} = 1M$. The enantiomeric excess increases when increasing the amount of guest species s'_{tot} , obtaining a maximal symmetry breaking for the case shown with equal amounts of majority and minority S-molecules: $s_{tot} = s'_{tot}$. In the limit as $s'_{tot} \to 0$ we tend towards a racemic situation, so decreasing the amount of the minority or guest species is equivalent to approaching the racemic state, manifested through ever smaller values of ee_l for fixed l (top to bottom sequence of curves). The ee_l increases monotonically with the chain length l in all cases. The behavior of the ee_l demonstrates quite well the induced symmetry breaking mechanism proposed in Ref. [9].

formation of chiral peptides whose isotacticity increases with length.

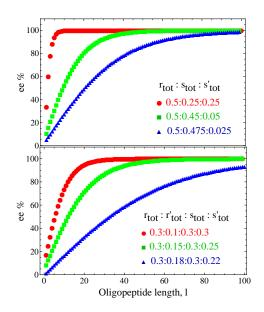


FIG. 2: Calculated *ee* values versus chain length *l* from solving Eqs. (5). Top: non-racemic host $r_{tot} > s_{tot}$ and one guest aminoacid s'_{tot} (m = 1) and three monomer starting compositions (in moles) $r_{tot} : s_{tot} : s'_{tot} = 0.5 : 0.25 : 0.25$ (filled circles), 0.5 : 0.45 : 0.05 (squares) and 0.5 : 0.475 : 0.025 (triangles) for the equilibrium constant $K = 1M^{-1}$ and the total monomer concentration $c_{tot} = 1M$. Compare to Fig. 13 of Ref.[9]. Bottom: racemic host $r_{tot} = s_{tot}$ and m = 1 guest r'_{tot}, s'_{tot} . Starting compositions $r_{tot} : r'_{tot} : s'_{tot} : s'_{tot} : s'_{tot} = 0.3 : 0.1 : 0.3 : 0.3$ (filled circles), 0.3 : 0.15 : 0.3 : 0.25 (squares) and 0.3 : 0.18 : 0.3 : 0.22 (triangles) for four monomers.

The solutions of the mass balance equations (5) can be used to evaluate the average chain lengths as functions of initial monomer compositions and the equilibrium constants. The average chain lengths of the S-type copolymers $\langle l_S \rangle$, composed of random sequences of the S_j type monomers, and that of the R-type copolymers $\langle l_R \rangle$ composed of random sequences of the R_j type monomers, are derived in the Supplementary Information. Results for the m = 1 three monomer cases are shown there in Table I. There is a marked increase in the average chain length when increasing K, we moreover observe how the average chain length corresponding to each monomer species increases when increasing its own starting proportion. In the case of additives of only one handedness (three monomer case) and for the different compositions considered ($r_{tot} : s_{tot} : s'_{tot} = 0.5 : 0.25 : 0.25 : 0.45 : 0.05, 0.5 : 0.475 : 0.025$) the average chain length for the S-type copolymers and the R-type polymers will be the same. This follows since K is the same for both monomer types and the amount of S-type and R-type molecules in the starting compositions is the same, $r_{tot} = s_{tot} + s'_{tot}$, so the average chain length must be the same: $\langle l_S \rangle = \langle l_R \rangle$.

By a further example, we carry out an analysis for the case of one guest m = 1 and all four enantiomers, treating a majority species R, S in strictly racemic proportions and a single guest amino acid R', S' in various relative proportions. We solve Eq. (5) and then calculate ee_l for the different chain lengths l for three different starting monomer compositions. In Fig. 2 (bottom) we show the results obtained from calculating ee_l for $K = 1M^{-1}$ and $c_{tot} = 1M$. The behavior is qualitatively similar to that previously commented, the greater the relative disproportion of the minority species r'_{tot}, s'_{tot} , the greater is the enantiomeric excess. Values for the average chain lengths are calculated for four molecules, with the abundances $r_{tot} : r'_{tot} : s_{tot} : s'_{tot} = 0.3 : 0.1 : 0.3 : 0.3$ and $r_{tot} : r'_{tot} : s_{tot} : s'_{tot} = 0.3, 0.14, 0.3 : 0.26$, and are displayed in Table II in Supplementary Information, where other choices for the K_i and c_{tot} are employed (see Tables III-VI).

In summary, we consider a multinomial sample space for the distribution of equilibrium concentrations of homochiral copolymers formed via template control. We deduce mass balance equations for the enantiomers of the individual amino acid species, and their solutions are used to evaluate the sequence-dependent copolymer concentrations, in terms of the total species concentrations. Measurable quantities signalling the degree of mirror symmetry breaking such as the *ee* and average chain lengths are evaluated. This approach provides a quantitative basis for the template-controlled induced desymmetrization mechanisms advocated by Lahav and coworkers [8–14].

We are indebted to Meir Lahav for suggesting a mathematical approach to this problem. CB has a Calvo Rodés scholarship from INTA. DH acknowledges a grant AYA2009-13920-C02-01 from the MICINN and forms part of the

- [1] J. Bada and S. Miller, Biosystems 20, 21 (1987).
- [2] V. Avetisov, V. Goldanskii, and V. Kuzmin, Dokl. Akad. Nauk USSR 115, 282 (1985).
- [3] V. Goldanskii, V. Avetisov, and V. Kuzmin, FEBS Lett. 207, 181 (1986).
- [4] V. Avetisov and V. Goldanskii, Proc. Natl. Acad. Sci. USA 93, 11435 (1996).
- [5] L. Orgel, Nature **358**, 203 (1992).
- [6] A. Guijarro and M. Yus, The Origin of Chirality in the Molecules of Life (RSC Publishing, Cambridge, 2009), 1st ed.
- [7] I. Weissbuch, R. Illos, G. Bolbach, and M. Lahav, Acc. Chem. Res. 42, 1128 (2009).
- [8] H. Zepik, E. Shavit, M. Tang, T. Jensen, K. Kjaer, G. Bolbach, L. Leiserowitz, I. Weissbuch, and M. Lahav, Science 295, 1266 (2002).
- [9] J. Nery, G. Bolbach, I. Weissbuch, and M. Lahav, Chem. Eur. J. 11, 3039 (2005).
- [10] J. Nery, R. Eliash, G. Bolbach, I. Weissbuch, and M. Lahav, Chirality 19, 612 (2007).
- [11] I. Rubinstein, R. Eliash, G. Bolbach, I. Weissbuch, and M. Lahav, Angew. Chem. Int. Ed. 46, 3710 (2007).
- [12] I. Rubinstein, G. Clodic, G. Bolbach, I. Weissbuch, and M. Lahav, Chem. Eur. J. 14, 10999 (2008).
- [13] R. Illos, F. Bisogno, G. Clodic, G. Bolbach, I. Weissbuch, and M. Lahav, J. Am. Chem. Soc. 130, 8651 (2008).
- [14] R. Illos, G. Clodic, G. Bolbach, I. Weissbuch, and M. Lahav, Orig. Life Evol. Biosph. 40, 51 (2010).
- [15] M. M. Green and B. A. Garetz, Tetrahedron Letters 25, 2831 (1984).
- [16] M. Bolli, R.Micura, and A. Eschenmoser, Chem. Biol. 4, 309 (1997).
- [17] J. Siegel, Chirality 10, 24 (1998).
- [18] N. Wagner, B. Rubinov, and G. Ashkenasy, ChemPhysChem 12, 2771 (2011).
- [19] A. Markvoort, H. ten Eikelder, P. Hilbers, T. de Greef, and E. Meijer, Nat. Commun. (2011).
- [20] Tech. Rep., National Institute of Standards and Technology, http://dlmf.nist.gov/26 (technical report).

I. β -SHEET CONTROLLED COPOLYMERIZATION

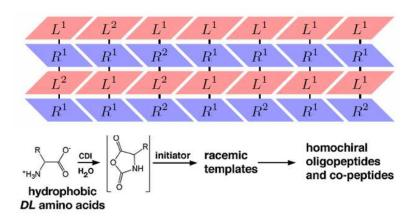


FIG. 3: Regio-enantios election within racemic β -sheet templates.

The proposed regio-enantioselection within racemic beta sheets is graphically illustrated by Fig 3. For sake of simplicity, we consider a host majority species (L_1, R_1) and a minority guest species (L_2, R_2) of amino acids both provided in ideally racemic proportions. The amino acids of a given handedness attach to sites of the same chirality within the growing beta sheet leading to the polymerization of oligomer strands of a single chirality, in the alternating fashion as depicted. The vertical line segments denote hydrogen bonds between adjacent strands. Since the polymerization in any given strand is random and the guest molecules are less abundant than the hosts, the former will attach in a random fashion, leading to independent uncorrelated random sequences in each strand. The overall effect leads to non-enantiomeric pairs of chiral copolymers, so mirror symmetry is broken in a stochastic manner.

II. AVERAGE CHAIN LENGTHS

We can calculate the average copolymer chain lengths as functions of initial monomer compositions s_{jtot} , r_{jtot} , for the *jth* species, $0 \le j \le m$, and the equilibrium constants K_j , using the solutions of our mass balance equations:

$$s_j + \frac{K_j}{K_0} s_j \frac{a(2-a)}{(1-a)^2} = s_{jtot}, \qquad r_j + \frac{K_j}{K_0} r_j \frac{b(2-b)}{(1-b)^2} = r_{jtot}, \tag{5}$$

where $a = K_0 s_0 + K_1 s_1 + \ldots + K_m s_m < 1$ and $b = K_0 r_0 + K_1 r_1 + \ldots + K_m r_m < 1$.

The ensemble-averaged chain lengths afford an alternative measure of the degree of mirror symmetry breaking resulting from the desymmetrization process discussed in [9]. There are a number of relevant and interesting averages one can define and calculate. The average chain lengths, starting from the dimers, of the S-type copolymers, composed of random sequences of the S_j type monomers, and that of the B type copolymers composed of random sequences of the S_j type monomers, and

that of the R-type copolymers composed of random sequences of the R_j type monomers are given by:

$$< l_S >= \frac{\sum_{l=2}^{N} (s_0(p_l^S) + s_1(p_l^S) + \dots + s_m(p_l^S))}{\sum_{l=2}^{N} p_l^S} \to \frac{(s_0 + \frac{K_1}{K_0} s_1 + \dots + \frac{K_m}{K_0} s_m) \frac{a(2-a)}{(1-a)^2}}{\frac{a^2}{(1-a)K_0}} = \frac{2-a}{1-a},\tag{6}$$

$$< l_R >= \frac{\sum_{l=2}^{N} (r_0(p_l^R) + r_1(p_l^R) + \dots + r_m(p_l^R))}{\sum_{l=2}^{N} p_l^R} \to \frac{(r_0 + \frac{K_1}{K_0} r_1 + \dots + \frac{K_m}{K_0} r_m) \frac{b(2-b)}{(1-b)K_0}}{\frac{b^2}{(1-b)K_0}} = \frac{2-b}{1-b},\tag{7}$$

respectively. We also obtain an expression for the average length of the polymer chains composed exclusively by the S_j or R_j monomers for a given fixed amino acid type j:

$$< l_{S}^{s_{j}} >= \frac{\sum_{l=2}^{N} s_{j}(p_{l}^{S(s_{j})})}{\sum_{l=2}^{N} p_{l}^{S(s_{j})}} = \frac{\sum_{l=2}^{N} \frac{K_{j}}{K_{0}} s_{j} l(K_{j}s_{j})^{l-1}}{\sum_{l=2}^{N} \frac{(K_{j}s_{j})^{l}}{K_{0}}} \to \frac{\frac{(s_{j}K_{j})^{2}(2-K_{j}s_{j})}{(1-K_{j}s_{j})^{2}}}{\frac{(K_{j}s_{j})^{2}}{(1-K_{j}s_{j})}} = \frac{2-K_{j}s_{j}}{1-K_{j}s_{j}},$$
(8)

TABLE I: Average chain lengths for the three different starting compositions as a function of K for $c_{tot} = 1M$

	r_{to}	$t:s_{tot}:$	$s'_{tot} = 0.$	5:0.25	: 0.25	r_{tot}	$: s_{tot}:$	$s_{tot}' = 0.$	5:0.45	: 0.05	r_{tot}	$: s_{tot} : s_{tot}$	$t_{tot} = 0.5$: 0.475	: 0.025
$K(M^{-1})$	< l >	$< l_S >$	$< l_R >$	$< l_S^s >$	$< l_S^{s'} >$	< l >	$< l_S >$	$< l_R >$	$< l_S^s >$	$< l_S^{s'} >$	< l >	$< l_S >$	$< l_R >$	$< l_S^s >$	$< l_S^{s'} >$
1	2.37	2.37	2.37	2.15	2.15	2.37	2.37	2.37	2.32	2.03	2.37	2.37	2.37	2.34	2.01
5	3.16	3.16	3.16	2.37	2.37	3.16	3.16	3.16	2.93	2.06	3.16	3.16	3.16	3.04	2.03
10	3.79	3.79	3.79	2.47	2.47	3.79	3.79	3.79	3.37	2.07	3.79	3.79	3.79	3.56	2.03
50	6.52	6.52	6.52	2.69	2.69	6.52	6.52	6.52	4.80	2.09	6.52	6.52	6.52	5.51	2.04
100	8.59	8.59	8.59	2.77	2.77	8.59	8.59	8.59	5.57	2.10	8.59	8.59	8.59	6.71	2.05
500	17.32	17.32	17.32	2.88	2.88	17.32	17.32	17.32	7.44	2.10	17.32	17.32	17.32	10.24	2.05
1000	23.87	23.87	23.87	2.92	2.92	23.87	23.87	23.87	8.18	2.11	23.87	23.87	23.87	11.92	2.05

TABLE II: Average chain lengths for the two different starting compositions as a function of K for $c_{tot} = 1M$

		$r_{tot}: r$	$s'_{tot}: s_{tot}$	$: s'_{tot} =$	0.3:0.1:	$r_{tot}: r'_{tot}: s_{tot}: s'_{tot} = 0.3: 0.14: 0.3: 0.26$								
$K(M^{-1})$	< l >	$< l_S >$	$< l_R >$	$< l_S^s >$	$< l_{S}^{s'} >$	$< l_R^r >$	$< l_R^{r'} >$	< l >	$< l_S >$	$< l_R >$	$< l_S^s >$	$< l_{S}^{s'} >$	$< l_R^r >$	$< l_R^{r'} >$
1	2.38	2.42	2.31	2.17	2.17	2.21	2.06	2.37	2.40	2.33	2.18	2.15	2.20	2.08
5	3.18	3.30	3.00	2.40	2.40	2.60	2.14	3.16	3.25	3.07	2.42	2.35	2.54	2.20
10	3.82	4.00	3.56	2.50	2.50	2.84	2.18	3.80	3.92	3.66	2.54	2.43	2.74	2.25
50	6.57	7.00	6.00	2.71	2.71	3.50	2.25	6.54	6.82	6.22	2.80	2.62	3.23	2.35
100	8.64	9.26	7.84	2.78	2.78	3.78	2.27	8.61	9.00	8.15	2.88	2.68	3.42	2.38
500	17.41	18.83	15.65	2.89	2.89	4.32	2.30	17.35	18.24	16.34	3.02	2.78	3.76	2.42
1000	24.00	26.00	21.50	2.92	2.92	4.49	2.31	23.91	25.17	22.48	3.06	2.80	3.86	2.44

$$< l_R^{r_j} >= \frac{\sum_{l=2}^N r_j(p_l^{R(r_j)})}{\sum_{l=2}^N p_l^{R(r_j)}} = \frac{\sum_{l=2}^N \frac{K_j}{K_0} r_j l(K_j r_j)^{l-1}}{\sum_{l=2}^N \frac{(K_j r_j)^l}{K_0}} \to \frac{\frac{(r_j K_j)^2 (2-K_j r_j)}{(1-K_j r_j)^2}}{\frac{(K_j r_j)^2}{(1-K_j r_j)}} = \frac{2-K_j r_j}{1-K_j r_j}.$$
(9)

To complete the list, we can calculate the chain length averaged over all the copolymers in the system:

$$= \frac{\sum_{l=2}^{N} (s_0(p_l^S) + s_1(p_l^S) + \ldots + s_m(p_l^S) + r_0(p_l^R) + r_1(p_l^R) + \ldots + r_m(p_l^R))}{\sum_{l=2}^{N} (p_l^S + p_l^R)}$$

$$\rightarrow \frac{(s_0 + \frac{K_1}{K_0} s_1 + \ldots + \frac{K_m}{K_0} s_m) \frac{a(2-a)}{(1-a)^2} + (r_0 + \frac{K_1}{K_0} r_1 + \ldots + \frac{K_m}{K_0} r_m) \frac{b(2-b)}{(1-b)^2}}{\frac{a^2}{(1-a)K_0} + \frac{b^2}{(1-b)K_0}}$$

$$= \frac{a^2(2-a)(1-b)^2 + b^2(2-b)(1-a)^2}{a^2(1-b)^2(1-a) + b^2(1-b)(1-a)^2}.$$
(10)

The right-hand most expressions (\rightarrow) hold in the limit of $N \rightarrow \infty$ and for a < 1 and b < 1.

In the following, we first consider the simplest case of m = 1 guest and equal equilibrium constants $K_0 = K_1 = K$. In the case of additives of only one handedness (chiral additives, $r_{tot}: s_{tot}: s_{tot}'$), and for the three different cases considered in the Communication (0.5:0.25:0.25,0.5:0.45:0.05 and 0.5:0.475:0.025) the average chain length for the S-type copolymers and the R-type polymers will be the same, see Table I. This follows since the equilibrium constant is the same for both monomer types and the amount of S-type and R-type molecules in the starting compositions is the same $r_{tot} = s_{tot} + s'_{tot}$, so the total average chain length must be the same: $\langle l_S \rangle = \langle l_R \rangle = \langle l \rangle$. In the particular case of $r_{tot} : s_{tot} : s'_{tot} = 0.5 : 0.25 : 0.25$, that is, for the same starting amounts $s_{tot} = s'_{tot}$, the average length for the chains exclusively composed of S or S' is the also same: $\langle l_S \rangle = \langle l_S \rangle = \langle l_S \rangle$ (fifth and sixth columns in Table I). We can appreciate a clear increase in the average chain length when increasing K (top to bottom rows), we observe moreover that the

average chain length corresponding to each monomer species increases when increasing its starting proportion; see Table I, from left to right in the groups.

In the particular case of $r_{tot}: r'_{tot}: s_{tot}: s'_{tot} = 0.3: 0.1: 0.3: 0.3$, that is the same starting amounts of r, s and s', the average chain length for the chains exclusively composed of s or s' is the same, $\langle l_S^s \rangle = \langle l_S^s' \rangle$. Numerical results for the cases $r_{tot}: r'_{tot}: s_{tot}: s'_{tot} = 0.3: 0.1: 0.3: 0.3$ and $r_{tot}: r'_{tot}: s'_{tot} = 0.3, 0.14, 0.3: 0.26$ are shown in Table II. We consider the effect of different equilibrium constants $K_0 \neq K_1$ and a much smaller total system concentration $c_{tot} = 10^{-3}M$ in Table

III. The dependence on varying c_{tot} for fixed but distinct equilibrium constants $K_0 \neq K_1$ is displayed in Table IV. These should be compared to the previous Table I, since they refer to the same starting monomer compositions as used in that Table. Finally Tables V and VI have been calculated for the same starting compositions as Table II and can be compared with the latter.

TABLE III: Average chain lengths for the three different starting compositions as a function of K_0 for $K_1 = K_0/2$ and $c_{tot} = 10^{-3}M$

	r_{to}	$t:s_{tot}:$	$s_{tot}' = 0$.5:0.25	: 0.25	r_{to}	$t:s_{tot}:$	$s_{tot}' = 0$.5:0.45	: 0.05	r_{tot}	$: s_{tot} : s$	$'_{tot} = 0.5$: 0.475	: 0.025
$K_0(M^{-1})$	< l >	$< l_S >$	$\cdot < l_R >$	$\cdot < l_S^s >$	$\cdot < l_S^{s'}$ >	> < l >	$< l_S >$	$< l_R >$	$< l_{S}^{s} >$	$< l_S^{s'} >$	< l >	$< l_S >$	$< l_R >$	$< l_S^s >$	$l_S^{s'} > l_S^{s'}$
1	2.00	2.00	2.00	2.00	2.00	2.00	2.00	2.00	2.00	2.00	2.00	2.00	2.00	2.00	2.00
10	2.00	2.00	2.00	2.00	2.00	2.00	2.00	2.00	2.00	2.00	2.00	2.00	2.00	2.00	2.00
100	2.04	2.04	2.05	2.02	2.01	2.05	2.05	2.05	2.04	2.00	2.05	2.05	2.05	2.04	2.00
1000	2.34	2.31	2.37	2.17	2.10	2.36	2.36	2.37	2.32	2.02	2.36	2.36	2.37	2.34	2.00
10000	3.76	3.73	3.79	2.51	2.42	3.79	3.78	3.80	3.40	2.06	3.79	3.79	3.79	3.58	2.03
100000	8.57	8.56	8.59	2.78	2.75	8.59	8.58	8.59	5.60	2.10	8.59	8.59	8.59	6.73	2.04

TABLE IV: Average chain lengths for the three different starting compositions as a function of c_{tot} for $K_0 = 100000$ and $K_1 = K_0/2$

	$r_{tot}: s_{tot}: s'_{tot} = 0.5: 0.25: 0.25$						$r_{tot}: s_{tot}: s'_{tot} = 0.5: 0.45: 0.05$					$r_{tot}: s_{tot}: s'_{tot} = 0.5: 0.475: 0.025$				
$c_{tot}(M)$	< l >	$< l_S >$	$< l_R >$	$< l_S^s >$	$< l_S^{s'} >$	< l >	$< l_S >$	$< l_R >$	$< l_S^s >$	$< l_S^{s'} >$	< l >	$< l_S >$	$< l_R >$	$< l_S^s >$	$< l_S^{s'} >$	
10^{-5}	2.34	2.31	2.37	2.17	2.10	2.36	2.36	2.36	2.32	2.02	2.36	2.36	2.37	2.34	2.01	
10^{-4}	3.76	3.73	3.79	2.51	2.42	3.79	3.78	3.79	3.40	2.06	3.79	3.79	3.79	3.58	2.03	
10^{-3}	8.57	8.56	8.59	2.78	2.75	8.59	8.58	8.59	5.60	2.09	8.59	8.59	8.59	6.73	2.04	
10^{-2}	23.86	23.86	23.87	2.92	2.91	23.87	23.86	23.87	8.18	2.11	23.87	23.87	23.87	11.93	2.05	
10^{-1}	72.21	72.21	72.21	2.97	2.97	72.22	72.22	72.21	9.88	2.11	72.24	72.27	72.21	16.79	2.05	

TABLE V: Average chain lengths for the two different starting compositions as a function of K_0 for $K_1 = K_0/2$ and $c_{tot} = 10^{-3}M$

		$r_{tot}: r$	$r_{tot}': s_{tot}$	$: s_{tot}' =$	$r_{tot}: r'_{tot}: s_{tot}: s'_{tot} = 0.3: 0.14: 0.3: 0.26$									
$K_0(M^{-1})$	< l >	$< l_S >$	$< l_R >$	$< l_S^s >$	$< l_S^{s'} >$	$< l_R^r >$	$< l_R^{r'} >$	< l >	$< l_S >$	$< l_R >$	$< l_S^s >$	$< l_S^{s'} >$	$< l_R^r >$	$< l_R^{r'} >$
1	2.00	2.00	2.00	2.00	2.00	2.00	2.00	2.00	2.00	2.00	2.00	2.00	2.00	2.00
10	2.00	2.00	2.00	2.00	2.00	2.00	2.00	2.00	2.00	2.00	2.00	2.00	2.00	2.00
100	2.04	2.04	2.03	2.03	2.01	2.03	2.00	2.04	2.04	2.04	2.03	2.01	2.03	2.00
1000	2.33	2.36	2.28	2.19	2.12	2.22	2.04	2.33	2.35	2.30	2.20	2.10	2.22	2.05
10000	3.77	3.94	3.53	2.53	2.45	2.88	2.16	3.75	3.86	3.61	2.58	2.40	2.78	2.22
100000	8.62	9.23	7.83	2.80	2.77	3.81	2.27	8.58	8.79	8.13	2.89	2.67	3.44	2.37

TABLE VI: Average chain lengths for the two different starting compositions as a function of c_{tot} for $K_0 = 100000$ and $K_1 = K_0/2$

		$r_{tot}: r$	$r_{tot}': s_{tot}$	$: s_{tot}' =$	$r_{tot}: r'_{tot}: s_{tot}: s'_{tot} = 0.3: 0.14: 0.3: 0.26$									
$c_{tot}(M)$	< l >	$< l_S >$	$< l_R >$	$< l_S^s >$	$< l_S^{s'} >$	$< l_R^r >$	$< l_R^{r'} >$	< l >	$< l_S >$	$< l_R >$	$< l_S^s >$	$< l_S^{s'} >$	$< l_R^r >$	$< l_R^{r'} >$
10^{-5}	2.33	2.36	2.28	2.19	2.12	2.22	2.04	2.33	2.35	2.30	2.20	2.10	2.22	2.05
10^{-4}	3.77	3.94	3.53	2.53	2.45	2.88	2.16	3.75	3.86	3.61	2.58	2.40	2.78	2.22
10^{-3}	8.62	9.23	7.83	2.79	2.77	3.81	2.26	8.58	8.97	8.13	2.89	2.67	3.44	2.37
10^{-2}	23.99	25.99	21.50	2.92	2.92	4.49	2.31	23.90	25.16	22.48	3.06	2.80	3.86	2.43
10^{-1}	72.58	78.96	64.75	2.97	2.97	4.82	2.33	72.34	76.33	67.83	3.12	2.85	4.05	2.46